# Classification of Visualization Types and Perspectives in Patents

Junaid Ahmed Ghauri<sup>1[0000-0001-9248-5444]</sup>, Eric Müller-Budack<sup>1,2[0000-0002-6802-1241]</sup>, and Ralph Ewerth<sup>1,2[0000-0003-0918-6297]</sup>

<sup>1</sup> TIB – Leibniz Information Centre for Science and Technology, Hannover, Germany <sup>2</sup> L3S Research Center, Leibniz University, Hannover, Germany

Abstract. Due to the swift growth of patent applications each year, information and multimedia retrieval approaches that facilitate patent exploration and retrieval are of utmost importance. Different types of visualizations (e.g., graphs, technical drawings) and perspectives (e.g., side view, perspective) are used to visualize details of innovations in patents. The classification of these images enables a more efficient search and allows for further analysis. So far, datasets for image type classification miss some important visualization types for patents. Furthermore, related work does not make use of recent deep learning approaches including transformers. In this paper, we adopt state-of-the-art deep learning methods for the classification of visualization types and perspectives in patent images. We extend the CLEF-IP dataset for image type classification in patents to ten classes and provide manual ground truth annotations. In addition, we derive a set of hierarchical classes from a dataset that provides weakly-labeled data for image perspectives. Experimental results have demonstrated the feasibility of the proposed approaches. Source code, models, and dataset will be made publicly available<sup>3</sup>.

Keywords: image classification in patents · deep learning.

#### 1 Introduction

Patents are legal documents that represent intellectual property to exclude others from making, using, or selling inventions. The number of patent applications submitted to patent organizations like *WIPO* (World Intellectual Property Organization), *EPO* (European Patent Office), and *USPTO* (United States Patent and Trademark Office) is rapidly rising. For example, the *WIPO* received more than three million patent applications in 2021<sup>4</sup>. Details of the inventions proposed in patents are typically presented using text and images [14]. Different visualization types are used to efficiently convey information, e.g., block diagrams, graphs, and technical drawings [9]. In some cases, technical drawings are illustrated in more than one perspective (e.g., top or front view) to depict details [32]. Novel information and multimedia retrieval methods are necessary to

<sup>&</sup>lt;sup>3</sup> https://github.com/TIBHannover/PatentImageClassification

<sup>&</sup>lt;sup>4</sup> https://www.wipo.int/en/ipfactsandfigures/patents

2 Ghauri et al.

facilitate the search and exploration of patents, e.g., to allow human assessors to find relevant patents, evaluate the novelty, or find possible plagiarisms [14,11].

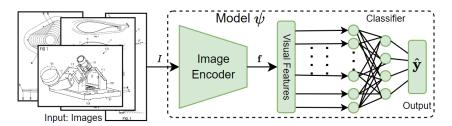
According to a recent survey paper on patent analysis [14], there has been a lot of progress in tasks like patent retrieval [24,35,30,23] and patent image classification [9,32,15] due to the advancements in deep learning. We mainly focus on image classification since visualizations contain important information about patents [14,5,11]. However, patents can depict various visualization types that require specific information extraction techniques, e.g. for tables [21,20,4,27] or structured diagrams [12,16,31,8]. So far, there have been some approaches for image type classification in scientific documents [19,10] but the application domain and images differ in terms of style, structure, etc. compared to patent images. For patents specifically, Jiang et al. [9] suggested a deep learning model for image type classification and applied it to the *CLEF-IP 2011 dataset* [23]. However, existing datasets [23,9,15] on image type classification contain different classes that miss some important types used in patents. The image perspective is another important aspect since it helps to analyze technical aspects of the same drawing from different viewing angles. To the best of our knowledge, there is only one approach for the classification of image perspectives [32] which only considers textual information from captions to determine the perspective of the associated image. Overall, works for visualization type and perspective classification have not leveraged recent deep learning approaches [29,34,26,25] that have achieved tremendous progress in various image classification tasks. In particular, visionlanguage models such as CLIP (Contrastive Language-Image Pretraining) [25] have achieved impressive results in many downstream applications.

In this paper, we address the aforementioned limitations. Our contributions can be summarized as follows: (1) We present approaches that adopt state-ofthe-art methods from computer vision [6,34,26,29,25] for patent image type and perspective classification. (2) We extend the CLEF-IP dataset [23,9] with the class of *block circuit* as this can depict important technological innovations along with manual annotations to provide all ground-truth labels.(3) We extracted perspective class labels from dataset by Wei et al. [32] that uses textual descriptions for perspective detection. We also identified a class hierarchy with three levels of complexities and 2, 4, and 7 perspective classes, respectively. (4) We conduct an in-depth analysis of the proposed approaches on the datasets created for visualization type and perspective classification. Overall, we achieved promising results and provide strong baselines based on state-of-the-art approaches.

The rest of the paper is organized as follows. Section 2 describes the proposed approach and architecture for image type and perspective classification in patents. The experimental setup, dataset, and results are reported in Section 3. Section 4 concludes the paper and outlines potential future research directions.

## 2 Image Type and Perspective Classification in Patents

This section describes our proposed approaches for visualization type and perspective classification in patents. For these two individual tasks, the goal is to find



**Fig. 1.** Pipeline for patent image classification including visual feature extraction and classification using a multi-layer perceptron (MLP) for the respective classes.

models  $\psi(I) \to y$  that predict the correct class y for a given image I. In general, we follow the pipeline illustrated in Figure 1. In the first step, we use deep learning models to extract visual features  $\mathbf{f}$  from patent images. Unlike related work, we also consider recent vision-language models such as CLIP [25]. Second, we use a multilayer perceptron (MLP) to predict the probabilities  $\hat{\mathbf{y}} = \langle \hat{y}_1, \hat{y}_2, \dots, \hat{y}_c \rangle$  for the c classes of the given task. In the following, two approaches based on recent convolutional neural networks (CNNs, Section 2.1) and the vision-language transformer CLIP [25] (Section 2.2) are described.

#### 2.1 Patent Classification using CNN Models

We selected four CNNs (notation in bold), i.e., **ResNet**-50 [6], **RegNet**Y-16GF [26], **EfficientNetV2-M** [29], and **ResNeXt**-101(64×4d) [34], which have been proven to produce promising results in image classification tasks, as backbones to extract features **f**. We use the official implementations and set the number of neurons in the last fully-connected layer to the number of classes *c* for the given task. During training, we finetune the weights of the *entire network* using the cross-entropy loss between the one-hot encoded ground-truth vector  $\mathbf{y} = \langle y_1, y_2, \ldots, y_c \rangle$  and the predicted probabilities  $\hat{\mathbf{y}}$ . Finetuning the entire network including the image encoder typically provides better results than solely training a classifier since features specific to patent images can be learned [7,18].

#### 2.2 Patent Classification using CLIP

To compare the CNN-based approach to recent vision-language models, we apply CLIP [25] that has achieved promising results in many downstream applications. We use the vision transformer (ViT-B/32) [3] of CLIP to extract the visual features **f** from the input images. Since finetuning of transformers requires much more data [17,18], we decided to freeze the weights of the image encoder during training. Instead, we use a multi-layer perceptron (MLP) comprising three fully-connected layers with 256, 128, and 64 neurons to learn a feature representation for patent images. Finally, we apply another fully-connected layer to predict the probabilities  $\hat{\mathbf{y}}$  for c classes. As for the CNN models (Section 2.1), we use the cross-entropy loss between the ground truth and predictions to optimize the MLP. In the remainder of this paper, this model is denoted as CLIP + MLP.

4 Ghauri et al.

]

				Perspective Type	Train	Val	Test	$C_2$	$C_4$	$C_7$
Image Type	Train	Val	Test	• Perspective View	6140	150	150	$\checkmark$	$\checkmark$	$\checkmark$
Block Circuit	450	50	100	• Non-Perspective	18470	900	900	$\checkmark$	Х	X
Chemical	5362	595	112	• Left-Right	4767	300	300	×	$\checkmark$	$\times$
Drawing	5009	556	274	• Left	2407	150	150	×	×	$\checkmark$
Flowchart	279	31	102	• Right	2360	150	150	×	×	$\checkmark$
Genesequence	5385	598	24	• Bottom-Top	6060	300	300	Х	$\checkmark$	×
Graph	1497	166	193	• Bottom	2800	150	150	×	×	$\checkmark$
Maths	5355	595	126	• Top	3260	150	150	×	×	$\checkmark$
Program	5016	557	26	• Front-Rear	7643	300	300	Х	$\checkmark$	$\times$
Symbol	1421	157	17	• Front	5184	150	150	Х	×	$\checkmark$
Table	4952	550	66	• Rear	2459	150	150	×	×	$\checkmark$

**Table 1.** Statistics for the extended CLEF-IP 2011 (left) and USPTO-PIP dataset with different granularities (right) for two  $(C_2)$ , four  $(C_4)$ , and seven classes  $(C_7)$ .

# 3 Experimental Setup and Results

In this section, we present the experimental setup (Section 3.1) and results for visualization type (Section 3.2) and perspective classification (Section 3.3).

#### 3.1 Experimental Setup

In the following, we provide details on the datasets for visualization type and perspective classification, evaluation metrics, and implementation.

Extended CLEF-IP 2011 Dataset: We use the 2011 benchmark dataset of CLEF-IP [23] for visualization type classification. However, it does not cover block and circuit diagrams, which are an important type of visualization frequently used in patents. We added this category as a tenth class and collected images by query-ing EPO's publication server (https://data.epo.org/publication-server/). Finally, we manually annotated images depicting block and circuit diagrams. The dataset statistics are provided in Table 1 (left).

USPTO-PIP Dataset: For the perspective classification task, we used the dataset presented by Wei et al. [32] based on patents collected from the USPTO. In this dataset, meta information including image perspectives has been automatically extracted from captions. We processed the data to extract the most common (more than 1000 samples) perspective labels (e.g., *left view, perspective*) and identified a class taxonomy (Table 1, right) covering 2, 4, and 7 classes. We utilize this information to compile the *USPTO-PIP* dataset for patent image perspective (PIP) classification from images.

*Evaluation Metric:* According to related work on image classification [3,36,33,2], we use top-1 accuracy as a metric for evaluation. To account for the different number of test samples for image types, we compute the macro-average.

Model

Table 2. Performance of different models on the extended CLEF-IP dataset for image type classification (left) as well as the USPTO-PIP dataset for perspective classification on different granularities (right) with two  $(C_2)$ , four  $(C_4)$ , and seven classes  $(C_7)$ .

Model	Accuracy %		
ResNet [6]	81.60		ResNet [6]
EfficientNetV2 [29]	83.61		EfficientNetV2 [29]
ResNeXt [34]	85.01		ResNeXt [34]
RegNet [26]	80.20	]	RegNet [26]
CLIP $[25] + MLP$	82.44	]	CLIP [25] + MLP
		-	
Block Circuit - 83.7 1 9.2	3.1 0 3.1 0 0	0 0 Pers	pective - 64.3 5.7 0.7 5

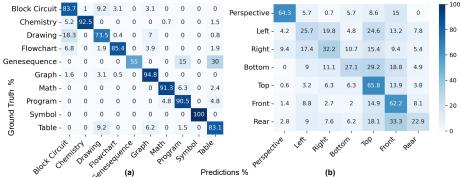


Fig. 2. Confusion matrices [%] for patent image type (a) and perspective classification for seven classes  $(C_7, b)$  using the *ResNeXt* model [34].

Implementation Details: Models are trained for 200 epochs with batch size 32 using the respective training data for a given task (Table 1) and Adaptive Moment Estimation (Adam) [13] with a learning rate of  $10^{-3}$ . We choose the best model according to the loss of the validation data for evaluation.

#### 3.2 **Results for Visualization Type Classification**

We compared the models presented in Section 2 on the test data of the Extended CLEF-IP 2011 Dataset. According to Table 2 (left), finetuned CNNs like ResNeXt [34] and EfficientNetV2 [29] are superior to CLIP [25]+MLP which only finetunes an MLP for classification. However, CLIP [25] + MLP can be finetuned much faster and with little resources while outperforming two CNN models (ResNet [6], ReqNet [26]). Overall, the ResNeXt model achieves the highest accuracy (85%). The confusion matrix in Figure 2(a) provides an overview of its performance for the individual image types. Wrong classification results can mainly be explained by the visual similarities of examples between two classes. For example, as shown in Figure 3(a) and (b), *drawings* are mostly confused

 $C_7$ 

36.91

41.01

34.80

Accuracy %

 $C_4$ 

58.20

66.90

92.71 68.30 42.8887.70 62.50

87.15 59.75 33.40

 $C_2$ 

88.80

90.92

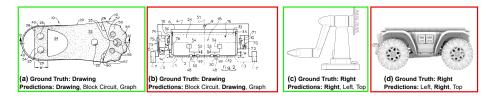


Fig. 3. Examples for correct (green) and wrong (red) top-1 predictions.

with *block and circuit diagrams* that share similar visual elements. However, the correct prediction in these cases is within the top-2 predictions.

#### 3.3 Results for Perspective Classification

Results for patent image perspective classification are reported in Table 2 (right). As we mentioned earlier, we consider three granularity levels with like two  $(C_2)$ , four  $(C_4)$ , and seven classes  $(C_7)$ . Overall, the same conclusion can be drawn for perspective type classification (Section 3.2). Again, the best results are achieved by *ResNeXt* [34] for all three granularity levels. The confusion matrix in Figure 2(b) shows that most mistakes are made for classes that belong to the same parent class (e.g., *left* vs. *right* side views) and thus are expected to be more similar, as also illustrated in Figure 3(c) and (d). Comparing both tasks, image perspective classification on the finest granularity is much more challenging than image type classification due to the high similarity of classes.

#### 4 Conclusion

In this paper, we presented approaches based on recent deep learning models including CNNs and vision-language transformers for the classification of visualization types and perspectives in patents. For this purpose, we first processed and extended available datasets from the related work for training and evaluation. In our experiments, we achieved promising results in particular using CNN-based models that outperform transformers with fixed weights in the image encoder for both tasks. We specifically observed problems distinguishing classes with similar visual attributes. Particularly, the classification of similar image perspectives (e.g., *left* and *right* side view) is very challenging. For future work, we aim to explore more efficient finetuning techniques for vision-language models such as prompt learning [37,38,1] or parameter-efficient finetuning [28,7,22] of the entire network. Moreover, it is worth investigating hierarchy-aware models or multi-head classifiers to leverage the taxonomy of image perspectives.

### Acknowledgment

Part of this work is financially supported by the BMBF (Federal Ministry of Education and Research, Germany) project "ExpResViP" (project no: 01IO2004A). We also like to thank our colleague Sushil Awale (TIB) for his valuable feedback.

### References

- Chen, G., Yao, W., Song, X., Li, X., Rao, Y., Zhang, K.: Plot: Prompt learning with optimal transport for vision-language models. In: The Eleventh International Conference on Learning Representations (2023)
- Chen, X., Wang, X., Changpinyo, S., Piergiovanni, A.J., Padlewski, P., Salz, D., Goodman, S., Grycner, A., Mustafa, B., Beyer, L., Kolesnikov, A., Puigcerver, J., Ding, N., Rong, K., Akbari, H., Mishra, G., Xue, L., Thapliyal, A., Bradbury, J., Kuo, W., Seyedhosseini, M., Jia, C., Ayan, B.K., Riquelme, C., Steiner, A., Angelova, A., Zhai, X., Houlsby, N., Soricut, R.: Pali: A jointly-scaled multilingual language-image model. CoRR abs/2209.06794 (2022). https://doi.org/ 10.48550/arXiv.2209.06794, https://doi.org/10.48550/arXiv.2209.06794
- Dosovitskiy, A., Beyer, L., Kolesnikov, A., Weissenborn, D., Zhai, X., Unterthiner, T., Dehghani, M., Minderer, M., Heigold, G., Gelly, S., Uszkoreit, J., Houlsby, N.: An image is worth 16x16 words: Transformers for image recognition at scale. In: 9th International Conference on Learning Representations, ICLR 2021, Virtual Event, Austria, May 3-7, 2021. OpenReview.net (2021), https://openreview.net/ forum?id=YicbFdNTTy
- Gralinski, F., Stanislawek, T., Wróblewska, A., Lipinski, D., Kaliska, A., Rosalska, P., Topolski, B., Biecek, P.: Kleister: A novel task for information extraction involving long documents with complex layout. CoRR abs/2003.02356 (2020), https://arxiv.org/abs/2003.02356
- Hanbury, A., Bhatti, N., Lupu, M., Mörzinger, R.: Patent image retrieval: a survey. In: Proceedings of the 4th Workshop on Patent Information Retrieval, PaIR '11, Glasgow, Scotland, UK, October 24, 2011. pp. 3–8. ACM (2011). https://doi. org/10.1145/2064975.2064979, https://doi.org/10.1145/2064975.2064979
- He, K., Zhang, X., Ren, S., Sun, J.: Deep residual learning for image recognition. In: 2016 IEEE Conference on Computer Vision and Pattern Recognition, CVPR 2016, Las Vegas, NV, USA, June 27-30, 2016. pp. 770–778. IEEE Computer Society (2016). https://doi.org/10.1109/CVPR.2016.90, https://doi.org/10. 1109/CVPR.2016.90
- Houlsby, N., Giurgiu, A., Jastrzebski, S., Morrone, B., de Laroussilhe, Q., Gesmundo, A., Attariyan, M., Gelly, S.: Parameter-efficient transfer learning for NLP. In: Proceedings of the 36th International Conference on Machine Learning, ICML 2019, 9-15 June 2019, Long Beach, California, USA. Proceedings of Machine Learning Research, vol. 97, pp. 2790–2799. PMLR (2019)
- Hu, X., Zhang, L., Liu, J., Fan, J., You, Y., Wu, Y.: GPTR: gestaltperception transformer for diagram object detection. CoRR abs/2212.14232 (2022). https://doi.org/10.48550/arXiv.2212.14232, https://doi.org/10. 48550/arXiv.2212.14232
- Jiang, S., Luo, J., Pava, G.R., Hu, J., Magee, C.L.: A convolutional neural network-based patent image retrieval method for design ideation. International Design Engineering Technical Conferences and Computers and Information in Engineering Conference, vol. Volume 9: 40th Computers and Information in Engineering Conference (CIE) (08 2020). https://doi.org/10.1115/DETC2020-22048, https://doi.org/10.1115/DETC2020-22048, v009T09A039
- Jobin, K.V., Mondal, A., Jawahar, C.V.: Docfigure: A dataset for scientific document figure classification. In: 13th IAPR International Workshop on Graphics Recognition, GREC@ICDAR 2019, Sydney, Australia, September 22-25, 2019. pp. 74-79. IEEE (2019). https://doi.org/10.1109/ICDARW.2019.00018, https: //doi.org/10.1109/ICDARW.2019.00018

- 8 Ghauri et al.
- Joho, H., Azzopardi, L., Vanderbauwhede, W.: A survey of patent users: an analysis of tasks, behavior, search functionality and system requirements. In: Information Interaction in Context Symposium, IIiX 2010, New Brunswick, NJ, USA, August 18-21, 2010. pp. 13–24. ACM (2010). https://doi.org/10.1145/1840784. 1840789, https://doi.org/10.1145/1840784.1840789
- Kembhavi, A., Salvato, M., Kolve, E., Seo, M.J., Hajishirzi, H., Farhadi, A.: A diagram is worth a dozen images. In: Computer Vision ECCV 2016 14th European Conference, Amsterdam, The Netherlands, October 11-14, 2016, Proceedings, Part IV. Lecture Notes in Computer Science, vol. 9908, pp. 235-251. Springer (2016). https://doi.org/10.1007/978-3-319-46493-0\_15, https://doi.org/10.1007/978-3-319-46493-0\_15
- Kingma, D.P., Ba, J.: Adam: A method for stochastic optimization. In: 3rd International Conference on Learning Representations, ICLR 2015, San Diego, CA, USA, May 7-9, 2015, Conference Track Proceedings (2015), http://arxiv.org/ abs/1412.6980
- 14. Krestel, R., Chikkamath, R., Hewel, C., Risch, J.: A survey on deep learning for patent analysis. World Patent Information 65, 102035 (2021). https://doi.org/https://doi.org/10.1016/j.wpi.2021.102035, https://www.sciencedirect.com/science/article/pii/S017221902100017X
- Kucer, M., Oyen, D., Castorena, J., Wu, J.: Deeppatent: Large scale patent drawing recognition and retrieval. In: IEEE/CVF Winter Conference on Applications of Computer Vision, WACV 2022, Waikoloa, HI, USA, January 3-8, 2022. pp. 557– 566. IEEE (2022). https://doi.org/10.1109/WACV51458.2022.00063, https:// doi.org/10.1109/WACV51458.2022.00063
- Lee, K., Joshi, M., Turc, I., Hu, H., Liu, F., Eisenschlos, J., Khandelwal, U., Shaw, P., Chang, M., Toutanova, K.: Pix2struct: Screenshot parsing as pretraining for visual language understanding. CoRR abs/2210.03347 (2022). https://doi.org/ 10.48550/arXiv.2210.03347, https://doi.org/10.48550/arXiv.2210.03347
- Li, X.L., Liang, P.: Prefix-tuning: Optimizing continuous prompts for generation. In: Proceedings of the 59th Annual Meeting of the Association for Computational Linguistics and the 11th International Joint Conference on Natural Language Processing, ACL/IJCNLP 2021, (Volume 1: Long Papers), Virtual Event, August 1-6, 2021. pp. 4582–4597. Association for Computational Linguistics (2021)
- Lian, D., Zhou, D., Feng, J., Wang, X.: Scaling & shifting your features: A new baseline for efficient model tuning. In: NeurIPS (2022)
- Morris, D., Müller-Budack, E., Ewerth, R.: Slideimages: A dataset for educational image classification. In: Advances in Information Retrieval - 42nd European Conference on IR Research, ECIR 2020, Lisbon, Portugal, April 14-17, 2020, Proceedings, Part II. Lecture Notes in Computer Science, vol. 12036, pp. 289– 296. Springer (2020). https://doi.org/10.1007/978-3-030-45442-5\_36, https: //doi.org/10.1007/978-3-030-45442-5\_36
- Nazir, D., Hashmi, K.A., Pagani, A., Liwicki, M., Stricker, D., Afzal, M.Z.: Hybridtabnet: Towards better table detection in scanned document images. Applied Sciences 11(18) (2021). https://doi.org/10.3390/app11188396, https://www.mdpi.com/2076-3417/11/18/8396
- Paliwal, S.S., D, V., Rahul, R., Sharma, M., Vig, L.: Tablenet: Deep learning model for end-to-end table detection and tabular data extraction from scanned document images. In: 2019 International Conference on Document Analysis and Recognition, ICDAR 2019, Sydney, Australia, September 20-25, 2019. pp. 128–

133. IEEE (2019). https://doi.org/10.1109/ICDAR.2019.00029, https://doi.org/10.1109/ICDAR.2019.00029

- 22. Pan, J., Lin, Z., Zhu, X., Shao, J., Li, H.: St-adapter: Parameter-efficient imageto-video transfer learning. In: NeurIPS (2022)
- Piroi, F., Lupu, M., Hanbury, A., Zenz, V.: CLEF-IP 2011: Retrieval in the intellectual property domain. In: CLEF 2011 Labs and Workshop, Notebook Papers, 19-22 September 2011, Amsterdam, The Netherlands. CEUR Workshop Proceedings, vol. 1177. CEUR-WS.org (2011), https://ceur-ws.org/Vol-1177/ CLEF2011wn-CLEF-IP-PiroiEt2011.pdf
- Pustu-Iren, K., eu, Bruns, G., Ewerth, R.: A multimodal approach for semantic patent image retrieval. In: Workshop on Patent Text Mining and Semantic Technologies (PatentSemTech) (2021)
- 25. Radford, A., Kim, J.W., Hallacy, C., Ramesh, A., Goh, G., Agarwal, S., Sastry, G., Askell, A., Mishkin, P., Clark, J., Krueger, G., Sutskever, I.: Learning transferable visual models from natural language supervision. In: Proceedings of the 38th International Conference on Machine Learning, ICML 2021, 18-24 July 2021, Virtual Event. Proceedings of Machine Learning Research, vol. 139, pp. 8748–8763. PMLR (2021), http://proceedings.mlr.press/v139/radford21a.html
- Radosavovic, I., Kosaraju, R.P., Girshick, R.B., He, K., Dollár, P.: Designing network design spaces. In: 2020 IEEE/CVF Conference on Computer Vision and Pattern Recognition, CVPR 2020, Seattle, WA, USA, June 13-19, 2020. pp. 10425-10433. Computer Vision Foundation / IEEE (2020). https://doi.org/10.1109/CVPR42600.2020.01044, https://openaccess.thecvf.com/content\_CVPR\_2020/html/Radosavovic\_Designing\_Network\_Design\_Spaces\_CVPR\_2020\_paper.html
- Schreiber, S., Agne, S., Wolf, I., Dengel, A., Ahmed, S.: Deepdesrt: Deep learning for detection and structure recognition of tables in document images. In: 2017 14th IAPR International Conference on Document Analysis and Recognition (ICDAR). vol. 01, pp. 1162–1167 (2017). https://doi.org/10.1109/ICDAR.2017.192
- Sung, Y.L., Cho, J., Bansal, M.: Vl-adapter: Parameter-efficient transfer learning for vision-and-language tasks. In: Proceedings of the IEEE/CVF Conference on Computer Vision and Pattern Recognition (CVPR). pp. 5227–5237 (June 2022)
- Tan, M., Le, Q.V.: Efficientnetv2: Smaller models and faster training. In: Proceedings of the 38th International Conference on Machine Learning, ICML 2021, 18-24 July 2021, Virtual Event. vol. 139, pp. 10096–10106. PMLR (2021)
- 30. Vrochidis, S., Moumtzidou, A., Kompatsiaris, I.: Concept-based patent image retrieval. World Patent Information 34(4), 292-303 (2012). https://doi.org/https://doi.org/10.1016/j.wpi.2012.07.002, https: //www.sciencedirect.com/science/article/pii/S0172219012000853
- Wang, S., Zhang, L., Luo, X., Yang, Y., Hu, X., Liu, J.: Rl-csdia: Representation learning of computer science diagrams. CoRR abs/2103.05900 (2021), https: //arxiv.org/abs/2103.05900
- 32. Wei, X., Wu, J., Ajayi, K., Oyen, D.: Visual descriptor extraction from patent figure captions: a case study of data efficiency between bilstm and transformer. In: JCDL '22: The ACM/IEEE Joint Conference on Digital Libraries in 2022, Cologne, Germany, June 20 24, 2022. p. 20. ACM (2022). https://doi.org/10. 1145/3529372.3533299, https://doi.org/10.1145/3529372.3533299
- 33. Wortsman, M., Ilharco, G., Gadre, S.Y., Roelofs, R., Lopes, R.G., Morcos, A.S., Namkoong, H., Farhadi, A., Carmon, Y., Kornblith, S., Schmidt, L.: Model soups: averaging weights of multiple fine-tuned models improves accuracy without increasing inference time. In: International Conference on Machine Learning, ICML

10 Ghauri et al.

2022, 17-23 July 2022, Baltimore, Maryland, USA. Proceedings of Machine Learning Research, vol. 162, pp. 23965-23998. PMLR (2022), https://proceedings.mlr.press/v162/wortsman22a.html

- Xie, S., Girshick, R.B., Dollár, P., Tu, Z., He, K.: Aggregated residual transformations for deep neural networks. In: 2017 IEEE Conference on Computer Vision and Pattern Recognition, CVPR 2017, Honolulu, HI, USA, July 21-26, 2017. pp. 5987– 5995. IEEE Computer Society (2017). https://doi.org/10.1109/CVPR.2017.634, https://doi.org/10.1109/CVPR.2017.634
- 35. Yang, L., Gong, M., Asari, V.K.: Diagram image retrieval and analysis: Challenges and opportunities. In: 2020 IEEE/CVF Conference on Computer Vision and Pattern Recognition, CVPR Workshops 2020, Seattle, WA, USA, June 14-19, 2020. pp. 685-698. Computer Vision Foundation / IEEE (2020). https://doi.org/10.1109/CVPRW50498.2020.00098, https://openaccess. thecvf.com/content\_CVPRW\_2020/html/w8/Yang\_Diagram\_Image\_Retrieval\_ and\_Analysis\_Challenges\_and\_Opportunities\_CVPRW\_2020\_paper.html
- Yu, J., Wang, Z., Vasudevan, V., Yeung, L., Seyedhosseini, M., Wu, Y.: Coca: Contrastive captioners are image-text foundation models. CoRR abs/2205.01917 (2022). https://doi.org/10.48550/arXiv.2205.01917, https://doi.org/10. 48550/arXiv.2205.01917
- Zhou, K., Yang, J., Loy, C.C., Liu, Z.: Conditional prompt learning for visionlanguage models. 2022 IEEE/CVF Conference on Computer Vision and Pattern Recognition (CVPR) pp. 16795–16804 (2022)
- Zhou, K., Yang, J., Loy, C.C., Liu, Z.: Learning to prompt for vision-language models. Int. J. Comput. Vis. 130(9), 2337–2348 (2022)