# Time-Dependent Shipment Options and Shipment Fees for E-Commerce Fulfillment Centers

Uta Mohring

Rotman School of Management, University of Toronto, Canada, uta.mohring@rotman.utoronto.ca

Melvin Drent, Ivo Adan, Willem van Jaarsveld

Eindhoven University of Technology, the Netherlands, {m.drent, i.adan, w.l.v.jaarsveld}@tue.nl

Problem Definition: Fulfilling online orders faster becomes more and more important. To that end, ecommerce companies increasingly offer same-day shipment services. However, companies may overpromise their shipment services when the offered shipment options and corresponding fees are not aligned with the ability to fulfill these orders, leading to delayed orders and customer dissatisfaction. Indeed, fulfillment centers responsible for collecting and shipping online orders may not be able to hand over the orders to the parcel delivery company upon the agreed deadlines. Thus, the offered shipment options and corresponding fees should be adapted based on the time remaining for the fulfillment center to collect and ship these orders. Methodology/Results: We build a parsimonious model of a stochastic e-commerce fulfillment center offering time-dependent shipment options and corresponding fees to utility-maximizing customers that arrive according to a Poisson process. For this time-dependent policy, we present an exact analysis based on the underlying periodic Markov chain as well as monotonicity results for the optimal time-dependent shipment fee structure. We then propose a simple time-dependent shipment policy with an attractive two-level fee structure, and study it alongside two benchmarks that are prevalent in practice. Both benchmarks rely on static, time-independent fees for the offered shipment options, but differ in whether they stop offering sameday shipment after a certain cutoff time. Our numerical analysis indicates that including such a cutoff point under static shipment fees increases profits significantly, and that moving to time-dependent shipment fees increases profits by another substantial amount.

Managerial Implications: E-commerce companies should better manage online demands for same-day or next-day shipment with the available capacity in the fulfillment centers responsible for collecting and shipping those orders. Our time-dependent policy provides these companies with an easily implementable mechanism to do so.

Key words: Pricing, shipment options, e-commerce, Markov chains, demand management

# 1. Introduction

Given the fast growth of e-commerce, fulfilling online orders faster and cheaper becomes more relevant than ever. In that respect, e-commerce companies increasingly promise same-day shipment. Same-day shipment is a powerful marketing tool to attract and retain customers. The ability to offer quick and convenient delivery options may differentiate a company from its competitors and increase customer loyalty (Cui et al. 2020). Nowadays, customers place orders in the afternoon or evening, and expect these products to be shipped immediately so that they arrive the next day (Vanheusden et al. 2022). In dense urban areas, customers even expect those products to be delivered on the same day, especially grocery and retail products (Klapp et al. 2018, Voccia et al. 2019, Ulmer 2020). From an operational perspective, however, fulfilling the promise of same-day shipment is challenging, especially as the end of the day is nearing and the window for same-day shipment becomes tighter. Hence, same-day shipment requires a well-coordinated effort between marketing and operations to ensure a smooth and efficient order fulfillment process.

Companies that sell their products online, both business-to-business and business-to-consumer, typically fulfill these orders from so-called fulfillment centers. In these centers, orders are picked from the shelves and subsequently prepared for shipment. At fixed predefined deadlines, typically at the end of the day, these orders are consolidated into large batches and handed over to the external parcel delivery company responsible for the actual delivery of the products (e.g. FedEx or UPS). Meeting these strict deadlines is crucial for the fulfillment process as missing a delivery vehicle by only a few minutes may result in a delay to the customer of at least one day (Doerr and Gue 2013, Ceven and Gue 2017). In their pursuit of offering increasingly faster service, e-commerce companies might run the risk that they over-promise their shipment services. Indeed, the fulfillment center may not be able to keep up with the inflow of orders that require same-day shipment and need to be ready before the set deadline. This risk is particularly high when companies charge only flat fees for the different shipment options. Under such flat fees, customers cannot be incentivized to choose next-day shipment over same-day shipment when the operations in the fulfillment center would require so.

As a natural mitigation strategy to the risk described above, e-commerce companies may want to introduce a time- and fulfillment center load-based dynamic shipment policy. Under such a dynamic shipment policy, the offered shipment options and the corresponding shipment fees can be used as levers to better balance the inflow of orders that require same-day and next-day shipment with the available capacity and remaining time to do so. While such a dynamic shipment policy has merit from an operational perspective, it may be perceived as unfair by customers (Klein et al. 2019) and is arguably difficult to implement from a marketing point of view. As customers are rather sensitive to small price changes (Acimovic and Graves 2017), static shipment options and corresponding fees that depend only on the remaining time to the set deadline seem to be more appropriate and promising as well (Campbell and Savelsbergh 2006, Agatz et al. 2013). Such well-targeted time-dependent shipment options and fees have the potential to influence customers' shipment preferences in order to balance the overall workload and increase the capacity utilization in fulfillment centers, very much akin to a dynamic shipment policy but without eliciting perceptions of unfairness among customers. In this paper, we analyze such time-dependent shipment options and shipment fees for ecommerce fulfillment centers. We do so in the context of products for which the shipment options and shipment fees mostly influence the consumer's decision to choose same-day or next-day shipment, and not so much the actual decision to buy the specific product. This makes sense when companies expect little competition or when customers are loyal to the specific products and/or companies. For these settings, we study the potential of time-dependent shipment options and fees in managing the distribution of customers demanding same-day or next-day shipment. When ecommerce companies operate such time-dependent shipment policies, they need to decide for each moment in time which shipment options they offer as well as the fees that correspond with these shipment options. We study precisely these decisions. Because of its practical appeal, we focus on so-called cutoff-based shipment options under which we offer same-day and next-day shipment to all customers placing their orders until a certain cutoff point; customers ordering after the cutoff point will then only be offered next-day shipment (Mohring et al. 2023). Given the cutoff point decision, shipment fees need to be set for each moment in time. Thus, the following interrelated questions arise:

1. Cutoff-based shipment options: Until what moment in time should same-day shipment still be offered to customers?

- 2. Shipment fees: How much should the shipment fees be?
- 3. Differentiated fees: When and how should the shipment fees be adapted over time?

We build a parsimonious model that provides answers to the questions posed above. We consider a multi-period model, where each period ends with a deadline upon which orders that are due for shipment in that period need to be handed over to the parcel delivery company. Throughout each such period, online customers arrive according to a Poisson process. Customers that complete their online transaction before the cutoff point are offered the choice between same-day or nextday shipment together with their corresponding fees (or, equivalently, express shipment or regular shipment). We assume that customers make this choice by trading off the utility that they derive from both shipment options. Customers that arrive after the cutoff point cannot choose same-day shipment, and hence their products are handed over to the parcel company upon the next deadline at the end of the following period. The processing capacity of the fulfillment center within each period is randomly distributed. If the available capacity is insufficient to process all orders due for shipment in a given period, then these orders are said to be late and carried over for shipment in the subsequent period. We are interested in finding the optimal time-dependent shipment options and fees such that the long-run average profit consisting of revenue minus costs for late orders is maximized. By developing a discrete-time Markov chain model for the steady-state analysis of stochastic e-fulfillment centers described above, we are able to provide closed-form expressions for

the relevant performance measures as well as structural properties of the optimal time-dependent shipment policy.

The main contribution of this paper is threefold:

1. We are the first to study time-dependent shipment options and fees for stochastic fulfillment centers. We present an exact analysis of the steady-state performance measures for this system based on the underlying discrete-time periodic Markov chain model.

2. We show that the optimal time-dependent shipment policy exhibits intuitive structure: The fee for express shipment increases as the time until the deadline of the current period decreases.

3. Motivated by its practical appeal, we numerically study a simple instance of our timedependent shipment policy that switches between shipment fees only once. We compare this simple time-dependent approach with two benchmark policies that are prevalent in practice. Both benchmark approaches rely on static, time-independent fees for both shipment options, but differ in whether they include a cutoff point for the same-day shipment option or not and how they set the fees. Our numerical analysis indicates that (i) including such a cutoff point under static shipment fees increases profits substantially, and that additionally (ii) moving to time-dependent shipment fees, i.e. our approach, increases profits by another considerable margin. Thus, e-commerce companies may derive substantial benefits from introducing static time-dependent shipment fees.

The remainder of this paper is structured as follows: Section 2 gives an overview of related literature. Section 3 provides the formal problem description and introduces the Markov chain model. Furthermore, we establish analytical properties and a simple instance of the time-dependent shipment policy. Section 4 presents the numerical study, and concluding remarks are given in Section 5.

### 2. Literature review

Comprehensive literature reviews on e-commerce fulfillment are provided by Agatz et al. (2008) and Boysen et al. (2019). Agatz et al. (2008) address operational issues along the physical distribution processes (purchasing, warehousing, delivery, and sales) in e-commerce fulfillment, and Boysen et al. (2019) study warehousing systems for e-commerce fulfillment centers. Our research is related to two main research streams in e-commerce literature: Demand management in last-mile delivery and shipment strategies in warehousing.

#### 2.1. Demand management in last-mile delivery

Demand management in last-mile delivery can be seen as planning the assortment of delivery service options to maximize overall profit, and its main dimensions are service offering and service pricing. While service offering refers to the question which service options to offer, service pricing investigates how to set the prices of the offered service options to steer customers' preferences and choice behavior (Waßmuth et al. 2023). Most papers in this research stream provide *dynamic offering* or *dynamic pricing* approaches, which determine the offered service options and the associated prices depending on the current system state and expectations about future events whenever a new customer arrives. A recent literature review is provided by Waßmuth et al. (2023).

In contrast, differentiated offering and differentiated pricing approaches, which set service options and associated prices for different customer groups in advance based on forecast data (Agatz et al. 2013) have received much less attention. The few papers that consider differentiated service offering focus on the spatial dimension and study the problem of selecting the set of time slots offered in each delivery zip code subject to a service level constraint (Agatz et al. 2011, Cleophas and Ehmke 2014, Hernandez et al. 2017). Stroh et al. (2022) are the first to address temporal differentiated service offering. The authors investigate the timing and composition of vehicle dispatches in same-day delivery systems. Based on the introduced model and the derived optimal dispatching policies, they answer various system-design questions, e.g., how large the vehicle fleet and the service area should be. Klein et al. (2019) study the differentiated time slot pricing problem of an e-grocer which offers a predefined set of time slots every day and determines the price for each time slot in each delivery zip code prior to order arrival. The authors present a mixed integer programming formulation of the problem with routing constraints to explicitly incorporate the anticipated delivery costs.

In contrast to this paper, current research focuses on dynamic service offering and pricing. There are only a few papers on temporal differentiated service offering and pricing, which all are limited to last-mile delivery applications. We appear to be the first to study the effects of demand management decisions on order processing in e-commerce fulfillment centers.

# 2.2. Shipment strategies in warehousing

Literature on shipment strategies in warehousing covers shipment assignment in networks with multiple e-fulfillment centers (Xu et al. 2009, Acimovic and Graves 2015, Jasin and Sinha 2015), joint product pricing and shipment assignment (Lei et al. 2018), joint product framing and shipment assignment (Lei et al. 2022), shipment consolidation (Wei et al. 2021), and order dispatching for shipment (Klapp et al. 2018). Most related to our research are the papers on shipment pricing and time-dependent shipment options.

Shipment pricing The variety of shipment pricing policies of e-tailers can be divided into three categories (Becerril-Arreola et al. 2013): (1) unconditional free shipment (the retailer absorbs the shipping costs of all orders), (2) contingent free shipment (the retailer only absorbs the shipping costs of those orders exceeding a predefined threshold), and (3) shipment fee (the customers absorb the shipping cost). Contingent free shipment is found to be the most effective policy in terms of

increasing e-tailers' revenues (Lewis 2006, Lewis et al. 2006). Leng and Becerril-Arreola (2010) and Becerril-Arreola et al. (2013) investigate whether, when and how contingent free shipment boosts e-tailers' revenues. The value of offering a membership-based free shipment policy (customers pay an upfront fee and enjoy free-shipment throughout the subscription period) as a supplement to the aforementioned policies is discussed by Fang et al. (2021) and Sun et al. (2022).

Furthermore, Gümüş et al. (2013) study price partitioning decisions of an e-tailer regarding shipment fees by analyzing the following policies: One presents customers with a price that is partitioned into the product price and the shipment fee, the other offers free shipment by a nonpartitioned price where the product price already includes the shipping cost. Jiang et al. (2013) derive nonlinear mixed-integer programming models to simultaneously optimize product prices and shipment-fee schedules for single- and multi-product orders.

In contrast to our paper, current research focuses on the effects of shipment pricing policies on customers' purchasing behavior and e-tailers' revenue. There are no policies that offer multiple shipment options in terms of delivery time, such as same-day and next-day shipment, and charge differentiated fees for these shipment options.

**Time-dependent shipment options** The idea of time-dependent shipment options is to offer differentiated shipment conditions throughout the day, such that the offered shipment option depends on the moment in time when the customer places an order.

Doerr and Gue (2013) consider the order fulfillment process in a distribution center, where orders arrive and are picked and prepared for shipment continuously throughout the day, but shipments leave only at specific times at the end of the day. The authors propose a novel performance metric, called *Next Scheduled Deadline* (NSD), to better reflect this deadline-orientation of the order fulfillment process in the system performance of the distribution center. NSD measures the fraction of orders targeted for a particular deadline (truck departure), that are ready by that deadline. An order is targeted for a particular deadline if it arrives before the cutoff point associated with this deadline. NSD is a meaningful performance metric for the service quality perceived by customers, implicitly installs time-dependent shipment options offered to customers, and motivates workers to accelerate the operating speed when it matters most, so just before the deadline. Focusing on the latter dimension of NSD, Doerr and Gue (2013) investigate how to steer the cutoff point and the percentage of NSD in order to improve worker motivation.

The dimension of NSD as a performance metric for service quality and the related time-dependent shipment options are discussed by Ceven and Gue (2017), MacCarthy et al. (2019) and Mohring et al. (2023): Ceven and Gue (2017) study wave picking policies in distribution centers operating against daily deadlines and derive the optimal number and timing of wave releases in terms of NSD. MacCarthy et al. (2019) investigate the fulfillment process of buy-online-pickup-in-store retail services, where online orders are fulfilled in conventional retail stores whilst also serving walk-in customers. The online orders are promised to be ready for pickup in store after a specific time later the same day if they have been placed until a predefined cutoff point. The authors derive best performance frontiers for single-wave and multi-wave order picking and determine the optimal number and timing of picking waves and the minimum picking rate needed to guarantee a target value of NSD. Mohring et al. (2023) investigate order fulfillment in warehouses that operate against predefined deadlines and offer differentiated shipment options to customers depending on whether they arrive until or after a certain cutoff point. The authors show the benefit of offering cutoffbased shipment options and study how to set the cutoff point appropriately to meet customer expectations in terms of order response time and service level while taking different types of service level measurement and the characteristics of the order fulfillment process into account.

Current research is limited to order fulfillment settings where only a single shipment option is available to the customer at a time. There is a lack of research regarding time-dependent shipment menus from which the customer selects his/her preferred option as well as the related question of charging differentiated fees in order to influence customers' shipment preferences towards the shipment option preferred from the operational perspective. Our paper addresses this research gap.

# 3. Model and analysis

In Section 3.1, we introduce our e-commerce fulfillment center. In Section 3.2, this system is formally modeled as a discrete-time Markov chain. We establish analytical properties for the timedependent shipment policy in Section 3.3 and propose a simple instance of the time-dependent shipment policy in Section 3.4.

#### 3.1. Problem description

We investigate a stylized stochastic e-commerce fulfillment center with time-dependent shipment options and shipment prices. In the following, we provide a formal description of the order fulfillment process, the time-dependent shipment policy, and the customer choice model.

**Order fulfillment** We consider the order fulfillment process of a company operating its own warehouse but outsourcing the deliveries to a dedicated parcel delivery company. Order fulfillment starts with receiving orders from the customers. Customer orders arrive continuously throughout the day and are released for order fulfillment after some preparatory administrative steps. By this, the continuous inflow of customer orders transforms into a discrete-time order income for the actual order fulfillment process. Order fulfillment in warehouses incorporates picking, consolidating, and packing products and preparing parcels for shipment (De Koster et al. 2007). These

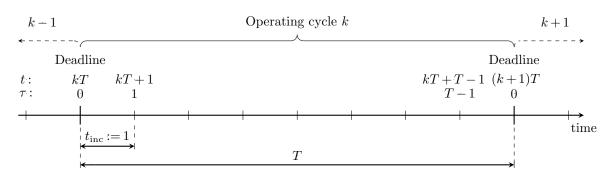


Figure 1 Representation of the time line and corresponding notation for the e-commerce fulfillment center.

steps are organized in small batches, and discrete-time modeling of the order fulfillment process is appropriate.

The order fulfillment process ends with handing over the parcels to the parcel delivery company, which consolidates the parcels to large transportation batches for delivery depending on their destinations. Parcel delivery companies have fixed daily delivery schedules with predefined vehicle departure times. Hence, the order fulfillment process in the warehouse operates against fixed predefined deadlines. Meeting these deadlines is crucial as missing a vehicle departure by only a few minutes may result in a delay to the customer of at least one day (Doerr and Gue 2013, Ceven and Gue 2017). These recurring deadlines subdivide the discrete-time axis  $t \in \mathbb{N}_0$  into buckets, e.g. one day, which we call operating cycles. Operating cycles consist of T time periods each and are indexed by  $k \in \mathbb{N}_0$ . Operating cycle k corresponds to the time periods  $\{kT, kT+1, \ldots, kT+T-1\}$ . It starts at deadline kT and ends immediately before reaching the subsequent deadline (k + 1)T(cf. Figure 1). For each time  $t \in \mathbb{N}_0$ , the corresponding operating cycle is

$$k = \left\lfloor \frac{t}{T} \right\rfloor,\tag{1}$$

and the age  $\tau$  within operating period k is obtained as:

$$\tau = t \mod T. \tag{2}$$

The random customer demand  $D_t$  arriving at time  $t \in \mathbb{N}_0$  gives the number of orders that are released for order fulfillment at time t. The random variables  $D_t$ ,  $t \in \mathbb{N}_0$  are i.i.d., specified by the Poisson-distributed customer demand per time interval D with expected customer demand volume  $\lambda$ :

$$D_t \sim D \sim \operatorname{Poi}(\lambda).$$
 (3)

The random processing capacity  $B_t$  provided at time  $t \in \mathbb{N}_0$  determines the system's capability of fulfilling these orders. It gives the number of orders that can be completely processed at time t. The random variables  $B_t, t \in \mathbb{N}_0$  are i.i.d., specified by the discrete generally-distributed processing capacity per time interval B:

$$B_t \sim B.$$
 (4)

The processing capacity  $B_t$  and the customer demand  $D_t$  are independent of each other, and the system utilization is below 1; the utilization  $\rho$  is calculated as the ratio of the expected customer demand  $\mathbb{E}[D]$  and the expected processing capacity  $\mathbb{E}[B]$ :

$$\rho = \frac{\mathbb{E}[D]}{\mathbb{E}[B]}.$$
(5)

For ease of reference, Table 1 lists the notation introduced above, as well as the notation introduced in the remainder of this section.

	Table 1         Parameters of the e-commer	
	Name	Remark
Time	e axis	
t	Time	$t \in \mathbb{N}_0$
$t_{\rm inc}$	Duration of each time interval (discretization interval)	$t_{ m inc} := 1$
T	Duration of each operating cycle	$T \in \mathbb{N}$
k	Operating cycle	$k =  t/T  \in \mathbb{N}_0$
au	Age of operating cycle	$ au = t \mod T$
Orde	r fulfillment	
D	Customer demand per time interval	Generic random variable w. support $\mathbb{N}_0$
$D_t$	Customer demand at time $t$	$D_t \sim D$
B	Processing capacity per time interval	Generic random variable w. support $\mathbb{N}_0$
$B_t$	Processing capacity at time $t$	$B_t \sim B$
ho	Utilization	$\rho = \mathbb{E}[D] / \mathbb{E}[B]$
$E_{\tau}$	Order income for express shipment at age $\tau$	Generic random variable w. support $\mathbb{N}_0$
$E_t$	Order income for express shipment at time $t$	$E_t \sim E_{\tau}$ with $\tau = t \mod T$
$R_{\tau}$	Order income for regular shipment at age $\tau$	Generic random variable w. support $\mathbb{N}_0$
$R_t$	Order income for regular shipment at time $t$	$R_t \sim R_\tau$ with $\tau = t \mod T$
Ship	ment policy	
$\overline{p}$	Regular price	$\overline{p} \in \mathbb{R}$
$ au_C$	Cutoff point	$\tau_C \in \{0, 1, \dots, T-1\}$
$f_t$	Shipment fee for express shipment at time t	$f_t = f_{\tau}$ with $\tau = t \mod T$
$f_{\tau}$	Shipment fee for express shipment at age $\tau$	$\forall \tau \in \{0, 1, \dots, T-1\} : f_{\tau} \in \mathbb{R}$
Cust	omer choice	
U	Additional utility derived by arbitrary customer from express shipment instead of regular shipment	random variable w. support $[U_{\min}, U_{\max}]$
$U_{\min}$	Minimum utility derived from express shipment	$U_{\min} \in \mathbb{R}_{>0}$
$U_{\rm max}$	Maximum utility derived from express shipment	$U_{\max} \in [\bar{U}_{\min}, \infty)$
w(p)	Fraction of customers choosing express shipment at	$w: \mathbb{R} \to [0,1]$
~ /	price $p$	- · .

 Table 1
 Parameters of the e-commerce fulfillment center.

Shipment policy Two shipment options are potentially available to customers: (1) Express shipment and (2) regular shipment. In particular, consider a customer arriving at time t, and let  $k = \lfloor t/T \rfloor$ . Then, the two service options correspond to (1) order dispatch at the next deadline after t, i.e., at time (k + 1)T, and (2) order dispatch at the second deadline after t, i.e., at time (k+2)T. So, if the operating cycle equals one day, i.e., T = 24 hours, express shipment corresponds to same-day shipment and delivery to the customer the next day, and regular shipment means next-day shipment and delivery to the customer the day after the next. Regular shipment is always available for the customers, whereas express shipment is only available when  $\tau = t \mod T \leq \tau_C$ , where  $\tau_C$  is the cutoff point for offering the express shipment option.

Irrespective of the selected service option, customers pay the regular price  $\overline{p}$  that would in online settings be listed as the *product price*. Additionally, they pay a shipment fee f that depends on the selected service option. Regular shipment comes with a zero shipment fee, as is common in online retailing. For express shipment, there is a non-zero shipment fee to reduce the proportion of customers choosing this service option. This is reasonable as customers are often indifferent between faster and slower fulfillment, but sensitive to small price changes (Campbell and Savelsbergh 2006, Acimovic and Graves 2017). Thus, for express shipment, customers pay a higher price consisting of the regular price  $\overline{p}$  and a time-dependent shipment fee  $f_t$ . The shipment fee depends on the age  $\tau$  of the operating cycle, such that  $f_t = f_{\tau}$  with  $\tau = t \mod T$ .

Note that express shipment is only available when  $\tau \leq \tau_C$ , thus the shipment policy consists of the cutoff point  $\tau_C$  and the shipment fees  $f_{\tau}$  for  $\tau \in \{0, 1, \ldots, \tau_C\}$ . Our model in principle allows for each age  $\tau$  to have a unique shipment fee, but in Section 3.4, we propose a policy with a simpler structure that may be easier for customers to understand and accept.

**Customer choice** For modeling customer choice, the main quantity of interest is the utility that an arbitrary customer derives from express shipment compared to regular shipment. This quantity is modeled as a random variable, that will be denoted by U. For ease of exposition, we assume U to be uniformly distributed on  $[U_{\min}, U_{\max}]$ . Further, to enable us to focus on analyzing the choice between express and regular shipment, we assume that the  $D_t$  customers that arrive at time t want to buy the product. (In particular, customers in  $D_t$  derive a utility  $v \in \mathbb{R}$  from owning the product, and  $v \geq \bar{p}$ . Thus, the customers' utility derived from service options express and regular shipment is v + U and v, respectively.)

In each operating cycle, all customers arriving until the cutoff point  $\tau_C$  have the choice between express and regular shipment. The customers choose the available service option that maximizes their utility. Recall that the price for regular and express shipment is  $\bar{p}$  and  $p = \bar{p} + f_{\tau}$ , respectively. Consequently, the proportion w of customers choosing express shipment depends on the price for express shipment p as follows:

$$w(p) = \begin{cases} \mathbb{P}(U > p - \bar{p}) & \text{if } p \in [U_{\min} + \bar{p}, U_{\max} + \bar{p}] \\ 1 & \text{if } p \le U_{\min} + \bar{p} \\ 0 & \text{if } p \ge U_{\max} + \bar{p}. \end{cases}$$
(6)

Note that  $\mathbb{P}(U > p - \bar{p}) = 1 - \frac{p - \bar{p} - U_{\min}}{U_{\max} - U_{\min}}$  for  $p \in [U_{\min} + \bar{p}, U_{\max} + \bar{p}]$ . All customers arriving after the cutoff point  $\tau_C$  do not have a choice and always receive regular shipment.

#### 3.2. Model

We introduce a discrete-time Markov chain model for steady-state analysis of e-commerce fulfillment centers with time-dependent shipment options and shipment fees. In the following, we provide the discrete-time Markov chain formulation (cf. Section 3.2.1) and derive formulas for several performance measures (cf. Section 3.2.2).

**3.2.1.** Discrete-time Markov chain For  $t \in \mathbb{N}_0$ , let  $\mathbf{X}_t$  be the order backlog of the fulfillment center

$$\mathbf{X}_t = \begin{pmatrix} X_t^C & X_t^\Sigma \end{pmatrix}. \tag{7}$$

Here,  $X_t^C$  specifies the number of unprocessed orders at time t that are due by the deadline immediately after the <u>c</u>urrent operating cycle or that are already too late at time t. Recall that the current operating cycle is  $k = \lfloor t/T \rfloor$ , and the deadline after the current operating cycle occurs at  $(k+1)T = (\lfloor t/T \rfloor + 1)T$ . Also,  $X_t^{\Sigma}$  specifies the *total* number of unprocessed orders at time t, i.e., the sum of the orders due by (k+1)T, the orders due by (k+2)T, and the orders that are already too late. The dynamics of the order backlog and the corresponding transition probabilities depend on the age  $\tau$  of the current operating cycle. So, the state of the underlying periodic Markov chain is given by  $(\mathbf{X}_t, \tau)$  with  $\tau = t \mod T$ .

The customer demand  $D_t \sim D$  released for order fulfillment at time t subdivides into the order income for express shipment  $E_t$  and the order income for regular shipment  $R_t$ , which are independent of each other. This choice depends on the shipment fee  $f_t$  charged for express shipment at time t: In line with our introduced shipment policy, we adopt a static pricing policy that sets  $f_t = f_{\tau}$ , where  $\tau = t \mod T$ . That is, the fee depends only on the age  $\tau$  of the operating cycle. We follow the same predictable fee pattern every operating cycle. Then, we have  $E_t \sim E_{\tau}$  and  $R_t \sim R_{\tau}$ , where

$$E_{\tau} \sim \operatorname{Poi}\left(\lambda w(\bar{p} + f_{\tau})\right)$$
  

$$R_{\tau} \sim \operatorname{Poi}\left(\lambda(1 - w(\bar{p} + f_{\tau}))\right),$$
(8)

for  $\tau \leq \tau_c$  and  $w(\cdot)$  given by (6). For  $\tau > \tau_c$ , we have  $E_{\tau} = 0$  and  $R_{\tau} = D_t$ .

The processing capacity  $B_t \sim B$  provided for order fulfillment at time t is initially used to process the orders  $X_t^C$  and the order income for express shipment  $E_t$  released at time t. Any remaining processing capacity is used to process further orders or remains unused in case the system runs idle.

Accordingly, the dynamics for  $X_t^{\Sigma}$  are straightforward: We have  $X_{t+1}^{\Sigma} = (X_t^{\Sigma} + E_t + R_t - B_t)^+$ , where  $(x)^+$  denotes  $\max(x, 0)$ . For the dynamics of  $X_t^C$  consider any time t and let  $\tau = t \mod T$ . If  $\tau < T - 1$ , then any orders  $X_t^C$  and  $E_t$  that remain unprocessed in period t are carried over to the next period, and as a consequence, we find  $X_{t+1}^C = (X_t^C + E_t - B_t)^+$ . If  $\tau = T - 1$ , then the deadline occurs at the next period. Therefore, any orders  $X_t^C$ ,  $E_t$ , and  $R_t$  that remain unprocessed in period tare due by deadline (k+2)T or already too late, and we find  $X_{t+1}^C = X_{t+1}^{\Sigma} = (X_t^{\Sigma} + E_t + R_t - B_t)^+$ .

Following these considerations, transitions from  $\mathbf{X}_t = (X_t^C X_t^{\Sigma})$  at time t to  $\mathbf{X}_{t+1} = (X_{t+1}^C X_{t+1}^{\Sigma})$  at time t+1 are given by

$$X_{t+1}^{C} = \begin{cases} \left(X_{t}^{C} + E_{t} - B_{t}\right)^{+} & \text{if } t \mod T < T - 1\\ \left(X_{t}^{\Sigma} + E_{t} + R_{t} - B_{t}\right)^{+} & \text{if } t \mod T = T - 1 \end{cases}$$
(9)

$$X_{t+1}^{\Sigma} = \left(X_t^{\Sigma} + E_t + R_t - B_t\right)^+.$$
 (10)

Note that these transitions depend on time only by  $\tau = t \mod T$ , and hence the quantities  $X_t^C, X_t^{\Sigma}, \tau$ together represent the state completely. Also, since  $\rho < 1$ , the (periodic) Markov chain that arises from a given shipment policy  $\{\tau_C, f_0, f_1, \ldots, f_{\tau_C}\}$  has a stationary probability distribution. Therefore, defining performance measures in terms of long run averages is appropriate.

# **3.2.2.** Performance measures

**Backorders** There are potentially some orders that are due by deadline (k+1)T immediately after operating cycle k or that are already too late in operating cycle k, but remain unprocessed in the last period of operating cycle k and become backorders. We denote the random number of backorders occurring at the end of operating cycle k by  $M_k$ . Such backorders occur if at time t = kT + (T-1), the sum of the orders  $X_t^C$  and the order income for express shipment  $E_t$  exceeds the processing capacity  $B_t$ , i.e.,  $M_k = (X_{kT+(T-1)}^C + E_{kT+(T-1)} - B_{kT+(T-1)})^+$ .

The long-run average number of backorders per operating cycle equals

$$\mathbb{E}[M] = \lim_{K \to \infty} \frac{1}{K} \sum_{k=0}^{K-1} \mathbb{E}[M_k].$$
(11)

Recall that a customer arriving at time t (with  $k = \lfloor t/T \rfloor$ ) is promised a shipment at (k+1)Tin the case of choosing express shipment, and a shipment at (k+2)T in the case of choosing regular shipment. To motivate our later choice to penalize  $\mathbb{E}[M]$ , we seek to relate it to a more customer-centric performance measure: The average delay experienced by customers relative to the shipment time that was initially promised. Recall that each order in  $M_k$  was initially promised to be delivered at or before (k + 1)T, but will be delivered at or after (k + 2)T. Thus, by Little (1961), the average delay that a customer experiences relative to the promised delivery date equals  $T\mathbb{E}[M]/(T\mathbb{E}[D]) = \mathbb{E}[M]/\mathbb{E}[D].$ 

**Profit** The profit G of the e-fulfillment center derives from the revenues received for all customer orders per operating cycle and the penalties paid to customers per operating cycle if their orders are not fulfilled on time by the promised deadline. G subdivides into a fixed part  $G^F$ , which is independent of the selected shipment policy, and a variable part  $G^V$ , depending on the shipment policy. The *fixed* profit  $G^F$  corresponds to the revenue earned from the regular price  $\overline{p}$  per operating cycle; it satisfies  $\mathbb{E}[G^F] = T\mathbb{E}[D]\overline{p}$ . The *variable* profit  $G^V$  incorporates the revenue earned from the shipment fees for express shipment and the penalties paid for backorders per operating cycle. We model a constant penalty cost of c per backorder, to be paid once per operating cycle. Thus, the expected variable profit  $\mathbb{E}[G^V]$  equals

$$\mathbb{E}[G^V] = \sum_{\tau=0}^{T-1} f_{\tau} \mathbb{E}[E_{\tau}] - c \mathbb{E}[M].$$
(12)

That is, we seek to balance the payments received from customers choosing express shipment and the risk of over-promising.

#### 3.3. Analytical properties of the time-dependent shipment policy

In this section, we establish analytical properties for the time-dependent shipment policy introduced in the previous sections. All proofs are relegated to Appendix B. We start with the following simple observation that enables us to present our main results more succinctly:

LEMMA 1. Consider any shipment policy (as introduced in Section 3.1) with cutoff point  $\tau_C$ , and fee  $f_{\tau}$  for  $\tau \in \{0, ..., \tau_C\}$ . A mathematically equivalent shipment policy may be obtained by setting  $\tau'_C = T - 1$ ,  $f_{\tau}' = f_{\tau}$  for  $\tau \leq \tau_C$  and  $f_{\tau} = U_{max}$  for  $\tau > \tau_C$ . This equivalent shipment policy fetches the same variable profit  $\mathbb{E}[G_v]$ .

This observation follows since  $w(\bar{p}+f_{\tau})=0$  for  $f_{\tau}=U_{\max}$ , which in turn is equivalent to not offering express shipment. With this, for the remainder of this section, we shall consider the shipment policy to be denoted by  $(f_0, f_1, \ldots, f_{T-1})$ , under the implicit assumption that  $\tau_C = T - 1$ . The vector  $(f_0, f_1, \ldots, f_{T-1})$  shall also be referred to as the *fee structure*.

Since the customer utility U is supported on  $[U_{\min}, U_{\max}]$ , it is sufficient to consider shipment fees that fall between  $U_{\min}$  and  $U_{\max}$ :

DEFINITION 1. The set of fee structures  $\mathcal{F}$  is given by

$$\mathcal{F} = \{ (f_0, f_1, \dots, f_{T-1}) | \forall \tau \le T - 1 : f_\tau \in [U_{\min}, U_{\max}] \}.$$
(13)

We are interested in studying how the costs depend on the fee structure, to eventually gain insights into fee structures that yield high profit. To denote explicitly the dependence of variables on the fee structure f, we shall use a superscript f, e.g.  $M^f$ ,  $M^f_k$  and  $G^f$ .

Next, consider the expected cumulative demand for express shipment until  $\tau$ , which shall be denoted by  $\mathbb{E}[E^f[0,\tau]] := \lambda \sum_{\tau'=0}^{\tau} w(\bar{p} + f_{\tau'})$  for  $\tau \in \{0, 1, \dots, T-1\}$ . It is easy to see that each fee structure f generates a cumulative demand profile  $\vec{C}^f = (\vec{C}_{-1}^f, \vec{C}_0^f, \vec{C}_1^f, \dots, \vec{C}_{T-1}^f)$ , where  $\vec{C}_{\tau}^f$  denotes  $\mathbb{E}[E^f[0,\tau]]$ . (We understand  $\vec{C}_{-1}^f$  to equal 0; this element is included for later convenience.) Note that  $\vec{C}_{\tau}^f - \vec{C}_{\tau-1}^f = \lambda w(\bar{p} + f_{\tau})$ . Accordingly, a *feasible* cumulative demand profile  $\vec{C}$  satisfies  $\vec{C}_{\tau} - \vec{C}_{\tau-1} \in [0,\lambda]$  for  $\tau \in \{0,\dots,\lambda\}$ . For any feasible cumulative demand profile  $\vec{C}$ , there exists a unique fee structure  $f \in \mathcal{F}$  that generates  $\vec{C}$ . Demand profiles may help us to gain insights into how fee structures affect backlog:

LEMMA 2. Let  $f, f' \in \mathcal{F}$  and corresponding cumulative demand profiles  $\vec{\mathcal{C}}^f$  and  $\vec{\mathcal{C}}^f$ , and suppose  $\vec{\mathcal{C}}^f \geq \vec{\mathcal{C}}^{f'}$  componentwise and  $\vec{\mathcal{C}}_{T-1}^f = \vec{\mathcal{C}}_{T-1}^{f'}$ . Then f generates fewer backorders than f', i.e.  $\mathbb{E}[M^f] \leq \mathbb{E}[M^{f'}]$ .

The lemma will serve as a key component in proving the main result of this section, and is also of interest in itself. Let  $\alpha$  denote the expected fraction of total orders that are placed as express shipment. The lemma compares fee structures that result in the same  $\alpha$  over the entire day, i.e. f, f'in the lemma (note  $\vec{C}_{T-1}^f = \vec{C}_{T-1}^{f'}$ ). Given  $\alpha$ , it demonstrates the importance of eliciting sufficiently many express shipments early in the day. Indeed, if  $\vec{C}^f \geq \vec{C}^{f'}$ , then f has a higher fraction of express orders in the first half of the day, when compared to f'. Having sufficient express shipments early on ensures that on busy days, all precious fulfillment center capacity in the early stages of the operating cycle can be fully utilized for express shipments, and none is *wasted* on orders for regular shipment, reducing expected backorders.

Our main result of this section implies that the optimal shipment fee for express shipment is increasing in the remaining time until the end of the current operating cycle:

THEOREM 1. There exists an optimal fee structure  $f^* = (f_0, f_1, \dots, f_{T-1})$  that is monotone, i.e., that has  $f_{\tau} > f_{\tau-1}$  for all  $1 \le \tau \le T-1$ .

Since we consider static pricing policies, each fee structure f is associated with a unique Markov Reward Process, and the Theorem uses coupling arguments (based on the connection to cumulative demand profiles in Lemma 2) to gain analytical insights in this collection of Markov Reward Processes. Though superficially similar, the result is quite unlike structural results for dynamic (pricing) problems, where structure is established within a single Markov Decision Process, typically via establishing properties of the value function by induction.

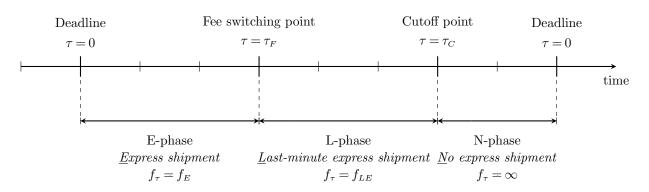


Figure 2 Illustration of the simple time-dependent shipment policy.

The result establishes that fees should increase towards the deadline of the current operating cycle. Intuitively, this reduces the probability of a large amount of express shipment orders close to the deadline, while increasing the revenue from customers that really want a last-minute order, a clear actionable insight gained from our study. Our finding also motivates us to study a simple shipment policy with an increasing fee structure in the next section.

#### 3.4. Simple time-dependent shipment policy

Our time-dependent shipment policy in general allows for a unique shipment fee  $f_{\tau}$  at every age  $\tau$  of the operating cycle (cf. Section 3.1). However, frequent adaptions of the shipment fee or even dynamic pricing create perceptions of unfairness among customers (Klein et al. 2019). A simple static time-dependent shipment policy with a limited number of well-targeted shipment fees seems to be easier to understand and accept for customers and therefore more appropriate to implement in practice (Agatz et al. 2013). For this purpose, we propose a simple instance of our time-dependent shipment policy, for short *TSP*.

TSP charges stepwise increasing shipment fees  $f_{\tau}$  for express shipment, which is in line with the results in Section 3.3, and introduces a fee switching point  $\tau_F \leq \tau_C$ : Customers arriving until the fee switching point pay the express fee  $f_E$  for express shipment, whereas customers arriving thereafter pay the higher last-minute express fee  $f_{LE}$ ,  $f_{LE} > f_E$ , if they choose express shipment (cf. Figure 2). Thus, the shipment fees  $f_{\tau}$ ,  $\tau \in \{0, 1, \dots, \tau_C\}$ , for express shipment are given as follows:

$$f_{\tau} = \begin{cases} f_E & \text{if } \tau \leq \tau_F \\ f_{LE} & \text{if } \tau_F < \tau \leq \tau_C. \end{cases}$$
(14)

Applying *TSP*, order income for express shipment  $E_t$  and regular shipment  $R_t$  at time t, with  $\tau = t \mod T$ , are given as follows:

$$E_t \sim E_\tau \sim \begin{cases} \operatorname{Poi}\left(w(\overline{p} + f_E)\lambda\right) & \text{if } \tau \leq \tau_F \\ \operatorname{Poi}\left(w(\overline{p} + f_{LE})\lambda\right) & \text{if } \tau_F < \tau \leq \tau_C \\ 0 & \text{if } \tau_C < \tau \leq T - 1, \end{cases}$$
(15)

$$R_t \sim R_\tau \sim \begin{cases} \operatorname{Poi}\left((1 - w(\overline{p} + f_E))\lambda\right) & \text{if } \tau \leq \tau_F \\ \operatorname{Poi}\left((1 - w(\overline{p} + f_{LE}))\lambda\right) & \text{if } \tau_F < \tau \leq \tau_C \\ \operatorname{Poi}\left(\lambda\right) & \text{if } \tau_C < \tau \leq T - 1. \end{cases}$$
(16)

# 4. Numerical analysis

In this section, we conduct a numerical study to analyze the benefit of time-dependent shipment options and shipment fees in order fulfillment based on our simple time-dependent shipment policy TSP (cf. Section 4.2). We furthermore investigate the profit-maximizing parameterization of TSP (cf. Section 4.3). The underlying experimental design and implementation details are given in Section 4.1.

#### 4.1. Experimental design and model implementation

We consider e-commerce fulfillment centers with an operating cycle of length T = 8 and utilizations of  $\rho \in \{0.85, 0.9, 0.95\}$ . The customer demand  $D_t$ ,  $t \in \mathbb{N}_0$ , is Poisson-distributed with  $\lambda = 5$ . For the processing capacity  $B_t$ ,  $t \in \mathbb{N}_0$ , we assume a discretized Beta-distribution with support  $\{0, 1, \ldots, 20\}$ , which is specified by its expected value  $\mathbb{E}[B]$  and its squared coefficient of variation scv[B] (Law et al. 2007, 295–297).  $\mathbb{E}[B]$  derives from the given utilization  $\rho$  as given in (5), and scv[B] is set to 0.5. The regular price is given by  $\overline{p} = 4$ , and the additional utility derived from express shipment is uniform on its support  $[0, \overline{p}]$ . We consider various values for the regular and the last-minute express fee  $f_E$ ,  $f_{LE} \in \{0.2, 0.4, \ldots, 3.6, 3.8\}$ ,  $f_{LE} > f_E$ , whose value range derives from the given minimum and maximum willingness to pay. The cutoff point  $\tau_C$  varies between 1 and (T-1), and the fee switching point  $\tau_F$  between 0 and  $(\tau_C - 1)$ . We consider penalty costs of c = 8 and c = 12, such that the penalty cost per backorder exceeds the maximum price for express shipment.

To implement and compute our model, we derive a finite upper bound for its state space, which is given by  $\mathbb{N}_0 \times \mathbb{N}_0 \times \{0, 1, \dots, T-1\}$ . It is sufficient to limit the total number of unprocessed orders  $X_t^{\Sigma}$  by the finite upper bound  $\overline{X^{\Sigma}}$  since  $X_t^C \leq X_t^{\Sigma}$  at any time period t. Due to this upper bound, some orders are potentially rejected without being fulfilled. An incoming order is rejected in operating cycle k only if, by accepting this order, the current total number of unprocessed orders  $X_t^{\Sigma}$  would exceed the upper bound  $\overline{X^{\Sigma}}$ . We determine  $\overline{X^{\Sigma}}$  such that the probability of rejecting an order is negligibly small. In this study, the threshold value is 0.023. The formula of the rejection probability and the required adaptions of the state transition are given in Appendix A.

#### 4.2. Insights on the benefit of time-dependent shipment options and shipment fees

To evaluate the benefit of time-dependent shipment options and shipment fees, we consider our simple time-dependent shipment policy TSP and the following benchmark policies that are prevalent in practice:

1. The <u>constant shipment policy</u> (CSP) offers express and regular shipment to all customers independent of the age of the operating cycle at their time of arrival and charges a constant fee f for express fulfillment, i.e., there is no cutoff point and no fee switching point. The fee is set such that it maximizes the expected variable *revenue* per operating cycle, which is  $\sum_{\tau=0}^{T-1} f_{\tau} \mathbb{E}[E_{\tau}] = Tf\mathbb{E}[E] =$  $Tf\left(1-\frac{f}{p}\right)\lambda$  when assuming uniform utility with support  $[0,\overline{p}]$ . Hence, the revenue-maximizing fee is  $f^{RM} = 0.5\overline{p}$ , which corresponds to  $f^{RM} = 2$  in our study.

2. The <u>time-dependent shipment policy with constant fees</u> (TSP-CF) offers express and regular shipment to all customers arriving until the cutoff point  $\tau_C$ , and regular shipment to all customers arriving thereafter. It charges a constant fee f for express fulfillment, i.e., there is no fee switching point. Regarding the fee value, we differentiate two instances: The naive instance TSP-CF charges the revenue-maximizing fee  $f = f^{RM}$ , similar to CSP, whereas TSP-CF\* charges the profitmaximizing fee  $f = f^*$ , which derives from maximizing the expected variable profit  $\mathbb{E}[G^V]$  given by (12).

Table 2 gives the expected backorders  $\mathbb{E}[M]$  and the expected variable profit  $\mathbb{E}[G^V]$  of *TSP* and the benchmark policies as well as their benefit in terms of variable profit, compared to each other. Note that it is sufficient to focus on the variable profit  $\mathbb{E}[G^V]$  as only the variable part of the profit is affected by the selected shipment policy.

Considering the highly utilized system setting ( $\rho = 0.95$ ) with high penalty cost (c = 12), TSP leads to an increase in the variable profit of 5.78% compared to TSP-CF\*. As expected, TSP has an even higher benefit compared to TSP-CF (72.08%) and CSP (91.75%). Similar results apply to the other system settings. In general, TSP outperforms the most sophisticated benchmark policy TSP-CF\* by 3.38% (median). Furthermore, it is interesting to note that there is a clear ranking of the benchmark policies in terms of variable profit: CSP has the lowest variable profit, TSP-CF leads to an increase in the variable profit of 42.56% (compared to CSP), and TSP-CF\* further improves the variable profit by 28.85% (compared to TSP-CF) (given numbers are median values).

These results indicate that the simple time-dependent shipment policy TSP, which consists of two fees  $f_E$ ,  $f_{LE}$  and one fee switching point  $\tau_F$ , already improves profits significantly compared to benchmark policies with different features of constant shipment options and/or constant shipment fees. Even if it is not possible to implement a time-dependent shipment policy due to practical restrictions, profits can be improved by considerable margins when evolving the shipment policy as follows: (1) offering time-dependent shipment options by introducing a cutoff point instead of static ones (TSP-CF versus CSP), (2) charging the profit-maximizing fee instead of the revenuemaximizing one ( $TSP-CF^*$  versus TSP-CF), and (3) switching from a constant fee to a simple time-dependent fee structure by introducing a fee switching point (TSP versus  $TSP-CF^*$ ).

		Policy parameters <sup>1</sup> Perfor			rmance	nce Benefit <sup>2</sup> [%] compared				
Setting	Policy	$f_E$	$f_{LE}$	$ au_F$	$ au_C$	$\mathbb{E}[M]$	$\mathbb{E}[G^V]$	CSP	TSP-CF	$TSP-CF^*$
$ \rho = 0.85, \\ c = 8 $	CSP TSP-CF	2.0 2.0			6*	1.29 0.58	29.66 30.39	2.45		
	$TSP-CF^*$ TSP	$2.4^{*} \\ 2.4^{*}$	$3.0^*$	$6^*$	$7^* \\ 7^*$	$\begin{array}{c} 0.77 \\ 0.56 \end{array}$	$32.22 \\ 32.86$	$\begin{array}{c} 8.64 \\ 10.80 \end{array}$	$\begin{array}{c} 6.04 \\ 8.14 \end{array}$	1.98
$\rho = 0.85,$	CSP	2.0			$6^{*}$	1.29	24.49	14.07		
c = 12	TSP-CF TSP-CF* TSP	$2.0 \\ 2.4^* \\ 2.4^*$	$3.2^{*}$	$6^*$	$6 \\ 6^* \\ 7^*$	$0.58 \\ 0.33 \\ 0.50$	28.08 29.70 30.78	14.67 21.27 25.67	5.76	2 62
$\rho = 0.9,$	CSP	2.0	J.2	0	-	2.69	18.45	25.67	9.59	3.63
c = 8	TSP-CF TSP-CF* TSP	$2.0 \\ 2.6^{*} \\ 2.6^{*}$	$3.2^{*}$	$6^*$	${6^{*} \over 7^{*}} 7^{*}$	$1.76 \\ 1.42 \\ 1.18$	$20.95 \\ 25.08 \\ 25.60$	$   \begin{array}{r}     13.56 \\     35.89 \\     38.72   \end{array} $	$19.67 \\ 22.16$	2.08
$ \rho = 0.9, $ $ c = 12 $	CSP TSP-CF	2.0 2.0			5*	2.69 1.27	7.68 14.80	92.74		
	$TSP-CF^*$ TSP	$2.6^{*} \\ 2.8^{*}$	$3.4^*$	$6^*$	$\frac{6^*}{7^*}$	$\begin{array}{c} 0.95 \\ 0.91 \end{array}$	$20.43 \\ 21.07$	$166.02 \\ 174.35$	$\begin{array}{c} 38.02 \\ 42.34 \end{array}$	3.13
$ \rho = 0.95, \\ c = 8 $	CSP TSP-CF TSP-CF* TSP	$2.0 \\ 2.0 \\ 3.0^* \\ 3.0^*$	$3.4^{*}$	6*	$2^* \\ 7^* \\ 7^*$	$6.36 \\ 2.20 \\ 2.42 \\ 2.27$	-10.91 -2.03 6.67 6.91	81.36 161.10 163.34	427.87 439.89	3.67
$ \rho = 0.95, $ $ c = 12 $	CSP TSP-CF TSP-CF* TSP	$   \begin{array}{r}     2.0 \\     2.0 \\     3.2^* \\     3.2^*   \end{array} $	3.6*	6*	$1^* \\ 6^* \\ 7^*$	$ \begin{array}{r}     6.36 \\     1.73 \\     2.13 \\     2.27 \end{array} $	-36.37 -10.75 -3.18 -3.00	70.45 91.24 91.75	70.37 72.08	5.78
Median	TSP-CF TSP-CF* TSP							$\begin{array}{c} 42.56 \\ 63.57 \\ 65.24 \end{array}$	28.85 32.25	3.38

 Table 2
 Optimal policy parameterization, performance measures and benefit of TSP and the benchmark policies.

<sup>1</sup> Optimized parameters are labelled with (<sup>\*</sup>).

 $^2$  Benefit is calculated as the relative deviation in the expected variable profit with respect to a given policy.

# 4.3. Insights on the optimal parameterization of the simple time-dependent shipment policy

In this section, we analyze the profit-maximizing parameterization of the simple time-dependent shipment policy TSP, i.e., determining the profit-maximizing cutoff point  $\tau_C^*$ , fee switching point  $\tau_F^*$ , express fee  $f_E^*$ , and last-minute express fee  $f_{LE}^*$ .

Table 3 gives the profit-maximizing parameterization of TSP for given cutoff points of  $\tau_C = 5, 6, 7$  including the corresponding expected backorders  $\mathbb{E}[M]$  and expected variable profit  $\mathbb{E}[G^V]$ . Considering the highly utilized system setting ( $\rho = 0.95$ ) with high penalty cost (c = 12), the variable profit increases by 24.24% (6.27%) when postponing the cutoff point from  $\tau_C = 5$  ( $\tau_C = 6$ )

measures and benefit of TSP for selected cuton points $\tau_C = 5, 0, 7$ .							
	Polic	y par	ame	$ters^1$		mance	0
Setting	$f_E$	$f_{LE}$	$ au_F$	$ au_C$	$\mathbb{E}[M]$	$\mathbb{E}[G^V]$	$\text{Benefit}^2[\%]$
$\rho = 0.85,$	$2.4^{*}$	$3.0^*$	$6^*$	$7^*$	0.56	32.86	
c = 8	$2.2^{*}$	$2.4^{*}$	$4^*$	6	0.39	31.24	5.21
	$2.0^{*}$	$2.2^{*}$	$0^*$	5	0.26	27.66	18.82
$\rho = 0.85,$	$2.4^*$	$3.2^*$	$6^*$	$7^*$	0.50	30.78	
c = 12	$2.2^*$	$2.4^*$	$2^*$	6	0.36	29.73	3.53
	$2.2^{*}$	$2.4^{*}$	$4^*$	5	0.24	26.68	15.35
$\rho = 0.9,$	$2.6^{*}$	$3.2^*$	$6^*$	$7^*$	1.18	25.60	
c = 8	$2.4^*$	$2.6^*$	$3^*$	6	1.07	24.31	5.30
	$2.4^*$	$2.6^{*}$	$4^*$	5	0.86	21.68	18.08
$\rho = 0.9,$	$2.8^{*}$	$3.4^*$	$6^*$	$7^*$	0.91	21.07	
c = 12	$2.6^{*}$	$2.8^*$	$4^*$	6	0.89	20.52	2.67
	$2.4^{*}$	$2.6^{*}$	$0^*$	5	0.76	18.46	14.17
$\rho = 0.95,$	$3.0^*$	$3.4^*$	$6^*$	$7^*$	2.74	6.91	
c = 8	$2.8^*$	$3.0^*$	$0^*$	6	2.56	6.20	11.41
	$2.8^{*}$	$3.0^*$	$4^*$	5	2.49	4.83	42.96
$\rho = 0.95,$	$3.2^{*}$	$3.6^*$	$6^*$	$7^*$	2.27	-3.00	
c = 12	$3.2^{*}$	$3.4^*$	$5^*$	6	2.08	-3.20	6.27
	$3^*$	$3.2^{*}$	$0^*$	5	1.96	-3.96	24.24

Table 3 Profit-maximizing parameterization, performance measures and benefit of TSP for selected cutoff points  $\tau_C = 5, 6, 7$ 

<sup>1</sup> Optimized parameters are labelled with (\*).

 $^{2}$  Benefit is calculated as the relative deviation in the expected variable profit of the profit-maximizing configuration of *TSP* compared to a given policy.

to the last time period before the deadline, i.e.,  $\tau_C = 7$ . Similar results apply to the other system settings. So, the profit-maximizing cutoff point of TSP is  $\tau_C^* = 7$ .

Figures 3 and 4 illustrate the expected variable profit of TSP depending on the express fee  $f_E$  (Figure 3) respective the last-minute express fee  $f_{LE}$  given the setting-specific profit-maximizing express fee  $f_E^*$  (Figure 4). Both figures consider different fee switching points  $\tau_F < \tau_C$ , given the profit-maximizing cutoff point  $\tau_C^* = 7$ . From these figures, we find the profit-maximizing fee values  $f_E^*$ ,  $f_{LE}^*$  and the profit-maximizing fee switching point  $\tau_F^*$  in each system setting; e.g.,  $f_E^* = 2.4$ ,  $f_{LE}^* = 3.0$ ,  $\tau_F^* = 6$  in the medium utilized system setting ( $\rho = 0.85$ ) with low penalty cost (c = 8), and  $f_E^* = 3.2$ ,  $f_{LE}^* = 3.6$ ,  $\tau_F^* = 6$  in the highly utilized system setting ( $\rho = 0.95$ ) with high penalty cost (c = 12). The profit-maximizing fee values  $f_E^*$ ,  $f_{LE}^*$  exceed the revenue-maximizing fee  $f^{RM} = 2$  in each system setting, and they increase as penalty cost and utilization increase, respectively. The profit-maximizing fee switching point corresponds to the last time period before the cutoff point, i.e.,  $\tau_F^* = 6$ , irrespective of the considered system setting.

Summarizing these results yield the following insights and recommendations in terms of optimal parameterization of TSP:

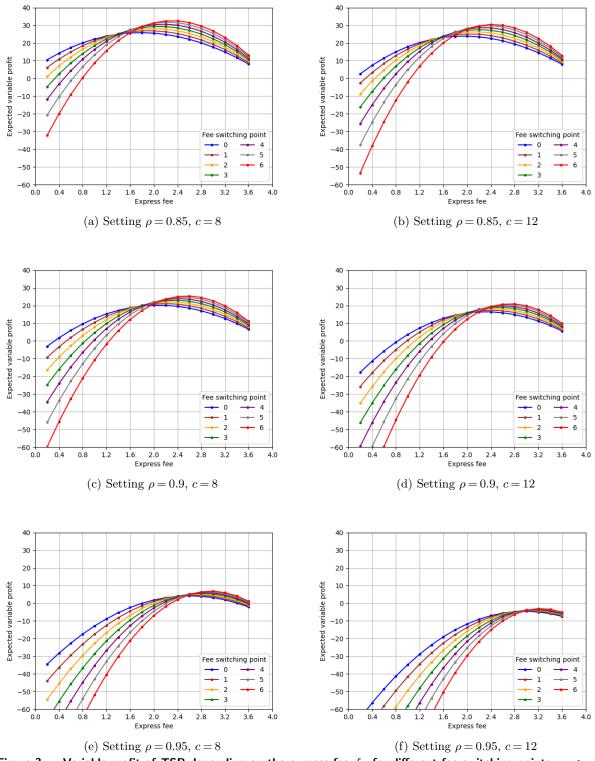
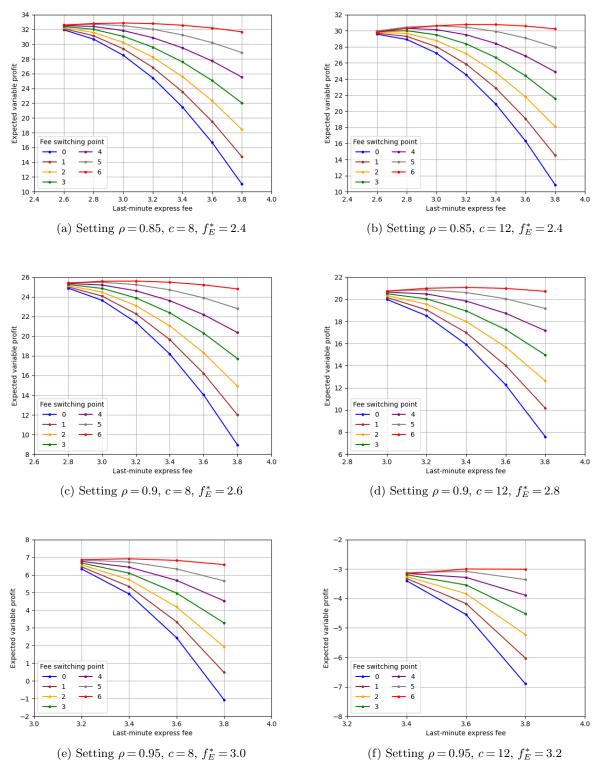
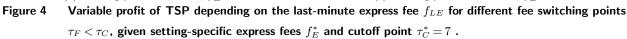


Figure 3 Variable profit of TSP depending on the express fee  $f_E$  for different fee switching points  $\tau_F < \tau_C$  and given cutoff point  $\tau_C^* = 7$ .





1. Express shipment should be offered until the last time period before the deadline, i.e., the profit-maximizing cutoff point is  $\tau_C = T - 1$ . Hence, all customers ordering before the deadline can choose between express and regular shipment.

2. The fee for express shipment should be increased to the last-minute express fee in the last time period before the cutoff point, i.e., the profit-maximizing fee switching point is  $\tau_F = \tau_C - 1$ . So, the vast majority of customers that choose express shipment pay the express fee  $f_E$  for express shipment. Only those customers, which arrive shortly before the cutoff point and still choose express shipment, have to pay the higher last-minute express fee  $f_{LE}$ .

3. The shipment fees  $f_E$ ,  $f_{LE}$  should be higher than the revenue-maximizing fee  $f^{RM}$ . Furthermore, it is optimal to charge higher fees  $f_E$ ,  $f_{LE}$  when penalty cost and utilization increase as higher fees for express shipment reduce the proportion of customers choosing express shipment and result in fewer backorders and lower penalty costs.

# 5. Concluding remarks

Customers increasingly expect faster shipment services. In their pursuit to meet this need, ecommerce companies might run the risk that they over-promise their shipment services when fulfillment centers fail to process online orders before the agreed deadline. To mitigate this risk, we developed a time-dependent shipment policy that seeks to incentivize customers to choose nextday shipment over same-day shipment as the remaining time to process same-day shipment orders decreases.

We considered a multi-period model, where each period ends with a deadline upon which orders that are due for shipment in that period need to be handed over to an external parcel delivery company. During each such period, online customers arrive according to a Poisson process. Our time-dependent shipment policy prescribes shipment fees for same-day as well as next-day shipment, accompanied by a cutoff point in the period after which same-day shipment is no longer offered. Customers select their preferred shipment option among the available options by trading off their own utility. The processing capacity of the fulfillment center within each period is randomly distributed. If the available capacity is unable to process all orders due for shipment in a given period, then these orders are carried over for shipment in the subsequent period.

We developed a discrete-time Markov chain model for the steady-state analysis of the timedependent shipment policy. We derived closed-form expressions for the relevant performance measures as well as structural properties of the globally optimal time-dependent shipment policy with one cutoff point and multiple shipment fees that depend on the time remaining until the end of the period. Motivated by its practical appeal, we numerically studied a simple instance of our timedependent shipment policy that switches between shipment fees only once. We benchmarked this simple time-dependent approach against two benchmark policies that are often applied in practice. Both benchmark approaches rely on static, time-independent fees for both shipment options, but differ in whether they include a cutoff point for the same-day shipment option or not. Our numerical results indicate that temporal differentiation of shipment fees as well as shipment options increases profits significantly.

# References

- Acimovic J, Graves SC (2015) Making better fulfillment decisions on the fly in an online retail environment. Manufacturing & Service Operations Management 17(1):34-51, URL http://dx.doi.org/10.1287/ msom.2014.0505.
- Acimovic J, Graves SC (2017) Mitigating spillover in online retailing via replenishment. Manufacturing & Service Operations Management 19(3):419-436, URL http://dx.doi.org/10.1287/msom.2016.0614.
- Agatz N, Campbell A, Fleischmann M, Savelsbergh M (2011) Time slot management in attended home delivery. Transportation Science 45(3):435-449, URL http://dx.doi.org/10.1287/trsc.1100.0346.
- Agatz N, Campbell AM, Fleischmann M, Van Nunen J, Savelsbergh M (2013) Revenue management opportunities for internet retailers. *Journal of Revenue and Pricing Management* 12(2):128–138, URL http://dx.doi.org/10.1057/rpm.2012.51.
- Agatz NA, Fleischmann M, Van Nunen JA (2008) E-fulfillment and multi-channel distribution-a review. European Journal of Operational Research 187(2):339-356, URL http://dx.doi.org/10.1016/j. ejor.2007.04.024.
- Becerril-Arreola R, Leng M, Parlar M (2013) Online retailers' promotional pricing, free-shipping threshold, and inventory decisions: A simulation-based analysis. *European Journal of Operational Research* 230(2):272–283, URL http://dx.doi.org/10.1016/j.ejor.2013.04.006.
- Boysen N, de Koster R, Weidinger F (2019) Warehousing in the e-commerce era: A survey. *European Journal* of Operational Research 277(2):396–411, URL http://dx.doi.org/10.1016/j.ejor.2018.08.023.
- Campbell AM, Savelsbergh M (2006) Incentive schemes for attended home delivery services. *Transportation Science* 40(3):327–341, URL http://dx.doi.org/10.1287/trsc.1050.0136.
- Ceven E, Gue K (2017) Optimal wave release times for order fulfillment systems with deadlines. *Transportation Science* 51(1):52–66, URL http://dx.doi.org/10.1287/trsc.2015.0642.
- Cleophas C, Ehmke JF (2014) When are deliveries profitable? considering order value and transport capacity in demand fulfillment for last-mile deliveries in metropolitan areas. *Business & Information Systems Engineering* 6:153-163, URL http://dx.doi.org/10.1007/s12599-014-0321-9.
- Cui R, Li M, Li Q (2020) Value of high-quality logistics: Evidence from a clash between sf express and alibaba. Management Science 66(9):3879–3902, URL http://dx.doi.org/10.1287/mnsc.2019.3411.

- De Koster R, Le-Duc T, Roodbergen KJ (2007) Design and control of warehouse order picking: A literature review. European Journal of Operational Research 182(2):481-501, URL http://dx.doi.org/10. 1016/j.ejor.2006.07.009.
- Doerr K, Gue K (2013) A performance metric and goal-setting procedure for deadline-oriented processes. Production and Operations Management 22(3):726-738, URL http://dx.doi.org/10.1111/ j.1937-5956.2012.01375.x.
- Fang Z, Ho YC, Tan X, Tan Y (2021) Show me the money: The economic impact of membership-based free shipping programs on e-tailers. *Information Systems Research* 32(4):1115–1127, URL http://dx.doi. org/0.1287/isre.2021.1001.
- Gümüş M, Li S, Oh W, Ray S (2013) Shipping fees or shipping free? a tale of two price partitioning strategies in online retailing. *Production and Operations Management* 22(4):758–776, URL http://dx.doi.org/ 10.1111/j.1937-5956.2012.01391.x.
- Hernandez F, Gendreau M, Potvin JY (2017) Heuristics for tactical time slot management: a periodic vehicle routing problem view. International Transactions in Operational Research 24(6):1233-1252, URL http://dx.doi.org/10.1111/itor.12403.
- Jasin S, Sinha A (2015) An lp-based correlated rounding scheme for multi-item e-commerce order fulfillment. Operations Research 63(6):1336-1351, URL http://dx.doi.org/10.1287/opre.2015.1441.
- Jiang Y, Shang J, Liu Y (2013) Optimizing shipping-fee schedules to maximize e-tailer profits. International Journal of Production Economics 146(2):634-645, URL http://dx.doi.org/10.1016/j.ijpe.2013. 08.012.
- Klapp M, Erera A, Toriello A (2018) The dynamic dispatch waves problem for same-day delivery. European Journal of Operational Research 271(2):519-534, URL http://dx.doi.org/10.1016/j.ejor.2018. 05.032.
- Klein R, Neugebauer M, Ratkovitch D, Steinhardt C (2019) Differentiated time slot pricing under routing considerations in attended home delivery. *Transportation Science* 53(1):236-255, URL http://dx.doi. org/10.1287/trsc.2017.0738.
- Law AM, Kelton WD, Kelton WD (2007) Simulation modeling and analysis, volume 5 (McGraw-Hill New York).
- Lei Y, Jasin S, Sinha A (2018) Joint dynamic pricing and order fulfillment for e-commerce retailers. Manufacturing & Service Operations Management 20(2):269-284, URL http://dx.doi.org/10.1287/msom. 2017.0641.
- Lei Y, Jasin S, Uichanco J, Vakhutinsky A (2022) Joint product framing (display, ranking, pricing) and order fulfillment under the multinomial logit model for e-commerce retailers. Manufacturing & Service Operations Management 24(3):1529–1546, URL http://dx.doi.org/10.1287/msom.2021.1012.

- Leng M, Becerril-Arreola R (2010) Joint pricing and contingent free-shipping decisions in b2c transactions. Production and Operations Management 19(4):390-405, URL http://dx.doi.org/10.1111/j. 1937-5956.2009.01112.x.
- Lewis M (2006) The effect of shipping fees on customer acquisition, customer retention, and purchase quantities. Journal of Retailing 82(1):13-23, URL http://dx.doi.org/10.1016/j.jretai.2005.11.005.
- Lewis M, Singh V, Fay S (2006) An empirical study of the impact of nonlinear shipping and handling fees on purchase incidence and expenditure decisions. *Marketing Science* 25(1):51-64, URL http: //dx.doi.org/10.1287/mksc.1050.0150.
- Little JD (1961) A proof for the queuing formula:  $L = \lambda$  w. Operations Research 9(3):383–387.
- MacCarthy B, Zhang L, Muyldermans L (2019) Best performance frontiers for buy-online-pickup-in-store order fulfilment. International Journal of Production Economics 211:251-264, URL http://dx.doi. org/10.1016/j.ijpe.2019.01.037.
- Mohring U, Jacobi C, Furmans K, Stolletz R (2023) Managing cutoff-based shipment promises for order fulfilment processes in warehousing Working paper.
- Stroh AM, Erera AL, Toriello A (2022) Tactical design of same-day delivery systems. *Management Science* 68(5):3444–3463, URL http://dx.doi.org/0.1287/mnsc.2021.4041.
- Sun G, Cavusoglu H, Raghunathan S (2022) Value of membership-based free shipping in online retailing: Impact of upstream pricing model. *Production and Operations Management* 31(11):4131-4153, URL http://dx.doi.org/10.1111/poms.13810.
- Ulmer M (2020) Dynamic pricing and routing for same-day delivery. *Transportation Science* 54(4):1016–1033, URL http://dx.doi.org/10.1287/TRSC.2019.0958.
- Vanheusden S, van Gils T, Braekers K, Ramaekers K, Caris A (2022) Analysing the effectiveness of workload balancing measures in order picking operations. *International Journal of Production Research* 60(7):2126-2150, URL http://dx.doi.org/10.1080/00207543.2021.1884307.
- Voccia S, Campbell A, Thomas B (2019) The same-day delivery problem for online purchases. Transportation Science 53(1):167–184, URL http://dx.doi.org/10.1287/trsc.2016.0732.
- Waßmuth K, Köhler C, Agatz N, Fleischmann M (2023) Demand management for attended home delivery a literature review. European Journal of Operational Research URL http://dx.doi.org/10.1016/j. ejor.2023.01.056, in press.
- Wei L, Kapuscinski R, Jasin S (2021) Shipping consolidation across two warehouses with delivery deadline and expedited options for e-commerce and omni-channel retailers. *Manufacturing & Service Operations Management* 23(6):1634–1650, URL http://dx.doi.org/10.1287/msom.2020.0903.
- Xu PJ, Allgor R, Graves SC (2009) Benefits of reevaluating real-time order fulfillment decisions. Manufacturing & Service Operations Management 11(2):340-355, URL http://dx.doi.org/10.1287/msom. 1080.0222.

#### Appendix A: Implementation details

To implement and compute the Markov model, we derive a finite upper bound for its state space. We determine the upper bound  $\overline{X^{\Sigma}}$  using a binary search algorithm such that the probability J of rejecting an incoming order is negligibly small. An incoming order is rejected whenever, by accepting this order, the current total number of unprocessed orders would exceed the predefined upper bound  $\overline{X^{\Sigma}}$ . The rejection probability J measures the proportion of incoming orders that are rejected, and it is calculated as follows

$$J = \lim_{N \to \infty} \frac{1}{N} \sum_{t=0}^{N} \mathbb{P}\left(X_t^{\Sigma} + E_t + R_t - B_t > \overline{X^{\Sigma}}\right).$$
(17)

Applying the upper bound  $\overline{X^{\Sigma}}$  requires some adaptions of the state transition: Given state  $\mathbf{X}_t$ , order income  $E_t$  and  $R_t$ , and processing capacity  $B_t$  at time t such that the resulting total number of unprocessed orders at time (t+1) would exceed the upper bound  $\overline{X^{\Sigma}}$  by  $O_t$  orders

$$O_t = \left(X_t^{\Sigma} + E_t + R_t - B_t - \overline{X^{\Sigma}}\right)^+.$$
(18)

Then, some incoming orders of  $E_t$  and  $R_t$  at time t are rejected. Note that orders for express shipment  $E_t$  are hereby prioritised over orders for regular shipment  $R_t$ . The resulting adapted order income  $E'_t$  and  $R'_t$  are given as follows:

$$R'_{t} = (R_{t} - O_{t})^{+} \tag{19}$$

$$E'_{t} = \left(E_{t} - \left(O_{t} - R_{t}\right)^{+}\right)^{+}.$$
(20)

#### Appendix B: Proofs

Proof of Lemma 2. First, note that the evolution of the total workload  $X_t^{\Sigma}$  is independent of f, since  $E_t + R_t = D_t$ , which is independent of f. At the start of every period k, we have  $X_{kT}^C = X_{kT}^{\Sigma}$ , which therefore is also independent of f.

We analyze the workload of express orders  $X_t^C$  in one arbitrary operating cycle, say operating period k. Period k consists of periods  $t = kT + \tau$  for  $\tau = 0, 1, \ldots, T - 1$ ; to ease the burden of notation we shall refer to these periods by  $\tau$  only. In particular, in the remainder of this proof  $X_{\tau}^C$ ,  $B_{\tau}$ , and  $E_{\tau}$  denote  $X_{kT+\tau}^C$ ,  $B_{kT+\tau}$ and  $E_{kT+\tau}$ , respectively, while the deadline t = kT + T at the end of period k is simply denoted by T. In this newly adopted notation, we have that  $X_0^C$  is independent of f.

For  $\tau = 1, 2, ..., T - 1$ , we have  $X_{\tau}^{C} = (X_{\tau-1}^{C} + E_{\tau} - B_{\tau})^{+}$ . Note that processing capacity  $B_{\tau}$  falls apart into three categories: 1) used for processing orders with deadline T, 2) used for processing orders with a later deadline, or 3) left idle. Denote the processing capacity in period  $\tau$  that falls in the Low-urgency Categories 2 and 3 by  $L_{\tau}$ ; note that  $L_{\tau} := (B_{\tau} - X_{\tau-1}^{C} - E_{\tau})^{+}$ . Within operating cycle k, denote the cumulative order income for express shipment between  $\tau_0 \in \{0, ..., T\}$  and  $\tau \in \{\tau_0, ..., T\}$  by  $E[\tau_0, \tau] := \sum_{\tau'=\tau_0}^{\tau} E_{\tau'}$ , and let  $B[\tau_0, \tau]$  and  $L[\tau_0, \tau]$  similarly denote respectively the cumulative processing capacity and the cumulative processing capacity falling in Categories 2 and 3.

Note that the cumulative processing capacity  $B[0,\tau]$  is either used to process orders with deadline  $\leq T$ (Category 1), or falls in Low-urgency Categories 2 or 3. Now suppose that  $L_{\tau} > 0$  for some  $\tau \in \{1, \ldots, T-1\}$ . Since Category 1 is served before Category 2, this implies that the entire order income for express shipment until time  $\tau$  has been processed, and thus  $B[0,\tau] = X_0^C + E[0,\tau] + L[0,\tau]$ . Rearranging terms, this implies  $L[0,\tau] = B[0,\tau] - E[0,\tau] - X_0^C$  whenever  $L_{\tau} > 0$ . Conversely, when  $L_{\tau} = 0$  we must have  $L[0,\tau] = L[0,\tau-1]$ , by definition of L[0,t]. By definition of L[0,t] we also know that  $L[0,\tau]$  is non-decreasing in  $\tau$ . Thus  $L[0,\tau]$  must take on the maximum value of  $B[0,t] - E[0,t] - X_0^C$  for  $t \leq \tau$ , i.e.,

$$L[0,\tau] = \max_{\tau' \in \{0,\dots,\tau\}} \left( B[0,\tau'] - E[0,\tau'] - X_0^C \right)^+.$$
(21)

Next, let  $E^f[0,\tau] := \sum_{\tau'=0}^{\tau} E_{\tau}^f$ . Here, and elsewhere in this proof, a superscript f denotes the dependence of variables on the fee structure. Note that  $E^f[0,\tau] \sim \operatorname{Poi}(\lambda \sum_{\tau'=0}^{\tau} w(\bar{p} + f_{\tau'}))$ .

Next, consider f and f' as in Lemma 2. Since  $E^f[0,\tau]$  and  $E^{f'}[0,\tau]$  are Poisson distributed (with the former variable having a larger expectation by  $\vec{\mathcal{C}}^f \geq \vec{\mathcal{C}}^{f'}$ ), we may assume the existence of Poisson random variables  $\chi_{\tau}$  such that  $E^{f'}[0,\tau] + \chi_{\tau} \sim E^f[0,\tau]$  for all  $\tau$ . Hence, for every  $\tau$  and every realization of the random variables, we find:

$$\begin{split} L^{f}[0,\tau] &= \max_{\tau' \in \{0,\dots,\tau\}} \left( B[0,\tau'] - E^{f}[0,\tau'] - X_{0}^{C} \right)^{+} \\ &= \max_{\tau' \in \{0,\dots,\tau\}} \left( B[0,\tau'] - E^{f'}[0,\tau'] - \chi_{\tau} - X_{0}^{C} \right)^{+} \\ &\leq \max_{\tau' \in \{0,\dots,\tau\}} \left( B[0,\tau'] - E^{f'}[0,\tau'] - X_{0}^{C} \right)^{+} = L^{f'}[0,\tau] \end{split}$$

Since the inequality holds for any realization, it also holds in expectation, i.e.,

$$\mathbb{E}[L^f[0,\tau]] \le \mathbb{E}[L^{f'}[0,\tau]]. \tag{22}$$

Now, note that  $X_{\tau}^{C} = (X_{\tau-1}^{C} + E_{\tau} - B_{\tau})^{+} = X_{\tau-1}^{C} + E_{\tau} - B_{\tau} + L_{\tau}$  for  $\tau < T$ , and  $M_{k} = (X_{T-1}^{C} + E_{T-1} - B_{T-1})^{+} = X_{T-1}^{C} + E_{T-1} - B_{T-1} + L_{T-1}$ . Iterating this yields  $X_{T-1}^{C} = X_{0}^{C} + E[0, T-2] - B[0, T-2] + L[0, T-2]$ and  $M_{k} = X_{0}^{C} + E[0, T-1] - B[0, T-1] + L[0, T-1]$ . As a consequence, since  $X_{0}^{C}$  and B[0, T-1] are independent of f, we find for any f and f' that:

$$M_k^{f'} - M_k^f = E^{f'}[0, T-1] + L^{f'}[0, T-1] - E^f[0, T-1] - L^f[0, T-1].$$

Taking expectations on both sides, and using (22) and the assumption that  $\vec{\mathcal{C}}_{T-1}^{f} = \vec{\mathcal{C}}_{T-1}^{f'} \Rightarrow \mathbb{E}[E^{f'}[0, T-1]] = \mathbb{E}[E^{f}[0, T-1]]$ , yields  $\mathbb{E}[M_{k}^{f'}] \ge \mathbb{E}[M_{k}^{f}]$ . The result then follows from the definition of M.

Proof of Theorem 1. Follows from an interchange argument and Lemma 2. Consider any optimal fee structure  $f^*$ , and construct f such that  $f_0, \ldots, f_{T-1}$  corresponds to the prices of fee structure f', but ordered from low to high such that f is monotonous. Then  $\sum_{\tau=0}^{T-1} f_{\tau} \mathbb{E}[E_{\tau}^{f}] = \sum_{\tau=0}^{T-1} f'_{\tau} \mathbb{E}[E_{\tau}^{f'}]$ . Also, it is easy to verify that  $\mathbb{E}[\vec{E}^f] \ge \mathbb{E}[\vec{E}^{f'}]$  (componentwise), and that  $\mathbb{E}[E^f[0,T]] = \mathbb{E}[E^{f'}[0,T]]$ . Thus  $\mathbb{E}[M^f] \le \mathbb{E}[M^{f'}]$ . Thus f has costs that do not exceed those of  $f^*$ , which establishes the existence of a monotonous fee structure that is optimal.