MGIT: A MODEL VERSIONING AND MANAGEMENT SYSTEM

Wei Hao^{*12} Daniel Mendoza^{*32} Rafael da Silva² Deepak Narayanan² Amar Phanishayee²

ABSTRACT

Models derived from other models are extremely common in machine learning (ML) today. For example, transfer learning is used to create task-specific models from "pre-trained" models through finetuning. This has led to an ecosystem where models are *related* to each other, sharing structure and often even parameter values. However, it is hard to manage these model derivatives: the storage overhead of storing all derived models quickly becomes onerous, prompting users to get rid of intermediate models that might be useful for further analysis. Additionally, undesired behaviors in models are hard to track down (e.g., is a bug inherited from an *upstream* model?). In this paper, we propose a model versioning and management system called MGit that makes it easier to store, test, update, and collaborate on model derivatives. MGit introduces a lineage graph that records provenance and versioning information between models, optimizations to efficiently store model parameters, as well as abstractions over this lineage graph that facilitate relevant testing, updating and collaboration functionality. MGit is able to reduce the lineage graph's storage footprint by up to $7 \times$ and automatically update downstream models in response to updates to upstream models.

1 INTRODUCTION

ML models are now deployed across a wide set of tasks like vision, language and biology (He et al., 2016; Devlin et al., 2018; Brown et al., 2020; Jumper et al., 2021), spanning different target hardware, data and label availability regimes. ML models are served on both specialized accelerators in the datacenter like GPUs and TPUs, as well as on edge devices like mobile phones (Jouppi et al., 2017; Murshed et al., 2021); similarly, ML models can be trained in a centralized supervised fashion where the training data is available in a single location with associated labels, but also in settings where a large amount of data labels are not available, in settings where the training data is split into disjoint data silos, and in settings where models need to be re-trained daily on new data.

Across these disparate use cases, it has become increasingly common for models to be created that *depend on each other*. For example, when a large amount of supervised data might not be available for a particular task, pretraining can be performed in a self-supervised way on a large *unlabeled* dataset and then these pretrained models can be specialized on a smaller labeled dataset (Pratt, 1992; Weiss et al., 2016; Bommasani et al., 2021). For efficient execution on low-powered devices like mobile phones or embedded devices, full-precision models trained on datacenter accelerators are often quantized, pruned and distilled (Polino et al., 2018; Guo et al., 2021b; Hao et al., 2022). To facilitate model training on independent data silos, new training paradigms like federated learning have been proposed that allow decentralized training (McMahan et al., 2017; Bonawitz et al., 2019).

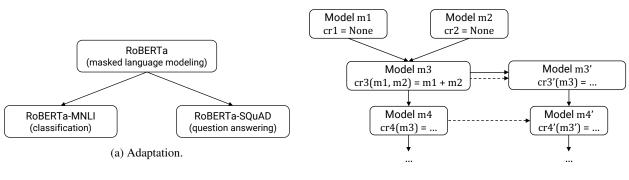
Despite the widespread use of model derivatives today, no existing system allows for the easy management of these related models. Existing widely-used systems and repositories like PyTorch (Paszke et al., 2019), TensorFlow (Abadi et al., 2016) and HuggingFace (Wolf et al., 2019) support the development and management of single models at a time, but dependence information between different models is not stored anywhere.

We believe this is an untapped opportunity. Without automated lineage tracking, various tasks in the model management life cycle are harder and more inefficient:

- **Model storage.** Many models can share parameters exactly, or deviate from "parent" models by a small amount, leading to redundancy in storage.
- **Model debugging.** It is hard to debug models that are themselves derived from other models. Does an undesired behavior originate in a given model or in an upstream model?
- Model updating. It is hard to update models and keep them in sync. If a certain model is updated,

^{*}Equal contribution ¹Columbia University ²Microsoft Research ³Stanford University. Correspondence to: Deepak Narayanan and Amar Phanishayee <dnarayanan@microsoft.com and amar@microsoft.com>.

MGit: A Model Versioning and Management System



(b) Synthetic example.

Figure 1: Example lineage graphs. (a) MGit can be used for various applications with *model derivatives* (e.g., adaptation of models to downstream tasks, federated learning, specialization to edge devices). As an example, we show adaptation. (b) Nodes in the graph are models; a node can be associated with an optional creation function **cr** that specifies how the model can be created from its parent nodes. For example, model m3 can be created by summing up m1 and m2 (contrived example for illustrative purposes). Provenance edges are shown as solid lines, versioning edges are shown as dashed lines. Models are created by following solid edges. Two nodes can have both provenance and versioning edges between them.

how should dependent models be updated? What if we want to keep certain layers or operators in sync across a collection of models as we update them?

• **Model collaboration.** It is hard for multiple users to *collaboratively* develop models and determine if concurrent changes made to disjoint parts of the model conflict.

In this paper, we design and build a system called MGit to make these tasks easier. Our paper makes the following concrete contributions.

Lineage graph. MGit uses a lineage graph data structure to track provenance across multiple ML models through dependency edges, and uses *creation functions* to optionally record how models are created from their parents. MGit's lineage graph also stores other optional metadata like test functions that can be used for model monitoring. A lineage graph can be created automatically from existing model checkpoints, and also manually through a Python or command-line interface.

Storage optimizations. MGit incorporates optimizations to more efficiently store model parameters: it uses contentbased hashing and indirection to store parameters shared across models efficiently, and can compress the deltas between non-shared parameters of parent and child models efficiently with no change in underlying model accuracy. MGit's storage optimizations are able to compress model checkpoints by up to $7 \times$ relative to storing each model checkpoint separately.

Support for disparate applications. We also demonstrate a wide set of applications that can use these abstractions to facilitate model testing, diagnostics, updating, and collaborative development. We show that MGit can be used to keep track of dependency information across fine-tuned models, models created using federated learning, and also models specialized for edge devices. Once constructed, the lineage graph can be used to test models and perform diagnostics using a **traversal** primitive. This primitive can also be used to automatically update models given upstream updates. We also provide a **merge** primitive that supports collaboration use cases.

2 APPLICATIONS

MGit is useful for various applications where models are derived from other models. We describe a few of these in this section; this list is not intended to be exhaustive.

Adaptation. Transfer learning has been widely adopted to specialize models to various tasks, especially in settings where a large *labeled* dataset might not be available. For example, a model trained with a masked language modeling objective (MLM) using self-supervision could then be finetuned on various text classification tasks with small labeled datasets (Figure 1a).

Model versioning. It is often necessary to update models (e.g., to fix an undesired behavior or to re-train models on new training data), creating multiple model versions.

Federated learning (FL). Federated learning makes it possible to train models in a decentralized way, ensuring that the entire training dataset does not need to be available in a single central location like the cloud. This is advantageous in application settings where privacy concerns might preclude data being uploaded to a central repository or network bandwidth is limited. Instead, models are updated largely locally, and then coalesced periodically to obtain the global shared model.

Specialization to edge devices. Dense full-precision models often can be too memory- or compute-intensive to run efficiently on edge devices like mobile phones, necessitating techniques like quantization and pruning (Hao et al., 2022) to compress the model.

Multi-task learning (MTL). Conventionally, ML models are trained on single tasks. In the multi-task learning (MTL) paradigm, a single model is trained on multiple tasks, with largely shared model parameters and a few task-specific parameters (Ruder, 2017) to improve model generalization.

3 LINEAGE GRAPH

The main data structure in MGit is the lineage graph (Figure 1). Table 1 shows its components: nodes in the lineage graph are individual models, and edges track provenance and versioning information between models. The lineage graph also tracks other metadata, such as the model type and a unique name, which is useful for testing models, updating them, and also mutating the graph.

3.1 Interface

Table 2 shows both MGit's lower-level API that allows access and mutation of the lineage graph, and the higher-level API that supports more complex functionality on top of the lineage graph such as model testing, per-model function evaluation and automated model updating.

The MGit interface can be used from both command line and Python. The command-line interface is analogous to git's command-line interface, and provides an easy way for users to view the lineage graph, run registered tests, etc. The Python interface provides a way to access and mutate the lineage graph, and also perform traversals over the models in it (with functionality that supports running tests and updating models as a part of a traversal). To facilitate both Python and command-line interfaces, changes to metadata are serialized to disk at the end of every operation, and de-serialized at the start of every operation. We provide more details on the API below.

3.1.1 Node and Edge Addition

Lineage graphs have two different types of edges: provenance and versioning edges. Provenance edges track how models are created from each other. A model's creation function has one argument for each of the node's "provenance parents". Versioning edges track versions of a given model. For each edge type, every node has a list of adjacent child nodes and a list of adjacent parent nodes. The lineage graph is stored with adjacency lists. MGit's API supports node and edge addition. Node and edge addition can be directly integrated into larger applications. For example, a federated learning controller (Konečný et al., 2016) averages models trained in a decentralized way across different workers and silos. Individual "private" models can be trained on private data independently and then merged to create a global model. By using MGit's Python API, new nodes (and corresponding edges) can be added to the lineage graph as they are created in code (e.g., by finetuning a pretrained model).

3.1.2 Creation Function

Each node is associated with an optional *creation* function **cr** that specifies how the model is created from its direct ancestors. The creation function helps facilitate automated model updating if an upstream model in the lineage is updated. Creating a new model involves calling the function **cr** with the right arguments, and then calling **add_edge** and / or **add_version_edge** as appropriate.

Finetuning and adaptation. Finetuning and other lightweight adaptation techniques (e.g., adapters (Rebuffi et al., 2017), BitFit (Zaken et al., 2021)) involve initializing a new model from the parent's checkpoint (full checkpoint or partial with parameters for certain layers copied over), and then running training iterations (data wrapped in cr). We show an example creation function below.

```
class CreationFunctionFinetuning:
 def __init__(self):
   self.lg, self.data_loader = mg.LineageGraph(<</pre>
        filepath>), torch.DataLoader(<filepath>)
 def initialize_model(self, parent_list):
   self.child_model, parent_model = Model(),
        parent_list[0].get_model()
   // Copy parameters from parent_model.
   copy_parameters(parent_model, self.child_model)
   self.child_model.head = initialization(
        child_head_dimensions) // Initialize head.
 def run_iteration(self):
   // Iterate through data using DataLoader.
   batch = next(self.data_loader)
   loss = cross_entropy_loss_fn(self.child_model(
        batch)) // Forward pass.
    // Backward pass -> Step optimizer.
   loss.backward(); optimizer.step()
 def __call__(self, parent_list):
   self.initialize_model(parent_list)
   while self.data_loader.has_next():
     self.run_iteration()
   return self.child_model
```

Edge device specialization. Quantization and pruning also fit into this framework. For example, a simple form of quantization can just downcast each parameter tensor, which is easy to encode in a function **cr**. Distillation is similar, but with a more complex creation function **cr**.

Component	Description
Node	ML models are represented in the lineage graph as nodes. Each node has an optional creation function cr that tracks how the model can be created from its parents. Nodes are also associated with other relevant metadata like the model type and a unique name.
Provenance edge	Edge between a model and model(s) derived from it. Tracks how models are created. Can be followed to update models when an upstream model is modified.
Versioning edge	Edge between two consecutive versions of the same model. Used to track updates to a model, and can be queried (e.g., to run tests on all model versions).

API Name	Description				
<pre>add_node(x, xn, [optional] cr)</pre>	Adds a model x as a node to the lineage graph with name xn. A creation function cr can be optionally specified.				
<pre>add_edge(x, y)</pre>	Adds a provenance edge between nodes x and y. Calls add_node(x) and add_node(y) if nodes x and y do not already exist.				
<pre>add_version_edge(x, y)</pre>	Adds a versioning edge between nodes x and y. x and y must have the same model type. Calls add_node if x and y do not exist.				
<pre>remove_edge(x, y, type)</pre>	Removes provenance or versioning (specified by type) between node x and y.				
<pre>remove_node(x)</pre>	Removes node x and its sub-tree from the lineage graph. Calls remove_edge on x and all of its parents and all edge types.				
<pre>register_creation_function(x, cr)</pre>	Registers a creation function cr for node x. The creation function spec- ifies how the model x should be created from its parents. The creation function can also be used to specify MTL groups.				
<pre>register_test_function(t, tn, [</pre>	Registers a test t with name tn either for a specific model x or for all				
<pre>optional] x, [optional] mt)</pre>	models of type mt (only one of x or mt should be specified).				
<pre>deregister_test_function(tn, [optional] x, [optional] mt)</pre>	De-registers a test with name tn either for a specific model x or for all models of type mt (only one of x or mt should be specified).				
traversal()	Returns an iterator of individual nodes or a group of nodes encountered in a traversal. An example traversal is BFS.				
<pre>get_next_version(x)</pre>	Returns the next version of model x if it exists.				
<pre>merge(x1, x2)</pre>	Try to automatically merge the models pointed to by x1 and x2; if not possible, manually request conflict resolution from user.				
<pre>run_tests(i, [optional] re)</pre>	Runs all registered tests matching the specified optional regex re on all nodes returned by the iterator i.				
<pre>run_function(i, f)</pre>	Runs function f (e.g., compute the parameter norm of the model) on all nodes returned by the iterator i .				
run_update_cascade(m, m', skip_fn, terminate_fn)	Trigger update cascade as a result of the model update $m \rightarrow m'$. Nodes are visited once all their parents are visited, starting from m with provided skip and termination functions. A new version of a model is created if it has a registered creation function cr .				

Table 1: Components of MGit's lineage graph.

Table 2: MGit API. We show both the lower-level API that can be used to access and mutate the lineage graph directly, as well as higher-level methods that provide more sophisticated functionality.

Multi-task learning. Typically, some parameters of a multi-task model are shared across tasks, while some parameters are local for each task. MGit facilitates multi-task learning by automatically synchronizing updates of shared

parameters across models. We can also use creation functions to train models in a MTL fashion using MGit by specifying which parameters are shared in the creation function, as shown below.

```
class CreationFunctionMultiTaskLearning:
  def ___init__(self):
    self.lg = mg.LineageGraph(<filepath>)
    self.data_loader = torch.DataLoader(<filepath>)
  def initialize_model(self, parent_list):
    self.child_model = Model()
    parent = parent_list[0]
    sibling = parent.get_children()[0]
    if sibling != self:
      // Share parameters with siblings.
      self.lg.share_parameters(sibling.get_model(),
           self.child_model)
    else:
      // Copy parameters from parent_model.
      self.lg.copy_parameters(parent.get_model(),
          self.child_model)
    // Randomly initialize head.
    self.child_model.head = random_initialization(
        child_head_dimensions)
```

3.1.3 Test Functions

Similarly each node can be associated with test functions. Test functions are registered using the **register_test_function** method, either one model at a time, or for all models of a particular *type*.

3.1.4 Traversals

Traversals are specified as an iterator over the lineage graph nodes. Nodes can be visited in arbitrary orders. Simple example traversals are BFS and DFS. Traversals can also specify the types of edges that should be traversed. For example, to test all versions of a particular model, we could use a traversal that starts at the first version of the given model and then only follows version edges. More complex traversals like binary search (for test bisections) are also possible using Python generators.

3.2 Graph Construction

We provide two modes for graph construction: manual and automated.

Manual construction. Manual mode allows users to directly add nodes to the lineage graph and specify provenance for them, using the provided add_node, add_edge, add_version_edge and register_creation_function APIs. These are available both in the command line or in Python (for example, a FL controller implemented in Python can register nodes and edges in code as new models are created, or finetuning code can directly register edges between the parent model and new model).

Automated construction. The automated mode enables automatic extraction of dependency information between models. This mode can speed up construction of a lineage graph from a pool of models created outside MGit (e.g., pre-trained models downloaded from the web) by bootstrapping the process without any user annotation.

We use a custom **diff** primitive to compute the differences between two models, both structural (connectivity between layers of the model) and contextual (values of parameters in the model). diff makes no assumptions on the model's architecture, and can also be used for dynamic models like MoEs (Fedus et al., 2022; Du et al., 2022) that use routing layers with learnt parameters, since diff only looks at layer parameters and layer connectivity. After obtaining both models' DAG representations (Reed et al., 2022), diff runs a hash-table-based graph matching algorithm, described in the Appendix, that produces the common and different layers and edges between models A and B. The output contains the layers and edges to add and remove to produce model B from model A. Structural and contextual diffs are computed by comparing attributes or also parameter values. MGit calculates two scores $d^{\text{structural}}$ and $d^{\text{contextual}}$ based on the number of edges in the diff output:

$$d^{\text{structural}} = \frac{|\text{edges}_{\text{diff}}^{\text{structural}}|}{|\text{edges}_{A}^{\text{structural}}| + |\text{edges}_{B}^{\text{structural}}|}$$
$$d^{\text{contextual}} = \frac{|\text{edges}_{\text{diff}}^{\text{contextual}}|}{|\text{edges}_{A}^{\text{contextual}}| + |\text{edges}_{B}^{\text{contextual}}|}$$

For a model x, MGit locates the model in the graph that has the smallest contextual and then structural divergence score with x; this node is chosen as the parent of x. The automated algorithm only adds provenance edges; versioning edges require user annotation. If no model is sufficiently contextually or structurally similar, x is added as a root (node with no parents). We show the runtime scaling of this algorithm in Figure 3 for large lineage graphs in §6.2.

4 STORAGE OPTIMIZATIONS

A lineage graph with multiple related models can have redundancy in parameter values. Here, we describe two techniques to efficiently store these models, making it more practical to store a large number of dependent models.

Content-based hashing. We make the observation that many derived models can share parameters. To not redundantly store duplicate copies of these parameters, we use content-based hashing. MGit manages a global hash table that stores the parameters of all models in a lineage graph. The SHA-256 hash of each parameter tensor (using both tensor value and its shape) is used as the hash key.

Delta compression. The non-identical parameters of parent and child models might only differ slightly. This motivates the use of compression and decompression of *parameter deltas*, which can be sparse for similar models, for space savings. Previous work (Hu et al., 2020) explored various lossy and lossless compression methods for delta Algorithm 1 Pseudocode for delta compression.

```
def delta_compression(m2, m1, t_thr):
  // m1 and m2 are the parent and child models.
 // We want to compress m1 - m2.
  // t_thr is a user-configurable test accuracy
  // threshold. If the model after compression
  // has an accuracy difference from m1 larger than
  // t_thr, model compression is rejected.
  // First, run LCS to find a mapping between
  // parameters of the same shape.
  (P1, P2) = lcs(m1, m2)
  // Calculate quantized deltas between two
  // parameter sets.
 D = quantize(P1, P2)
  // Compressor performs lossless compression.
  // Possible options are RLE, LZMA, etc.
 CD, storage_saving = compressor(D)
  if storage_saving < 1:</pre>
    return False, None, m2
  else:
    P2' = dequantize(D, P1)
    // Restore parameters that are not compressed.
    m2' = m2.difference(P2).union(P2')
    if run_tests([m2']) - run_tests([m2]) < t_thr:</pre>
      return False, None, m2
    else:
      return True, CD, m2'
```

compression and concluded that combining quantization, which converts the delta from a float array to an integer array (lossy), with lossless compression of the subsequent quantized delta works well for many models. MGit extends this approach for delta compression between models in the lineage graph.

One challenge in compressing deltas in MGit is the fact that parent and child models in the lineage graph might not have identical architectures. To circumvent this, we run a longest common subsequence algorithm to compute a mapping between parameters of the model with the same shape. For models with the same architecture, this will reduce to parameters of corresponding layers matching with each other. Given a mapping between parameters p_1 and p_2 of the two models, MGit first computes the delta Δp between each pair of parameters and then quantizes Δp (Hu et al., 2020):

$$\Delta p = p_1 - p_2, \Delta p^{\text{quantized}} = \left\lfloor \frac{\Delta p}{2 \cdot \log(1 + \epsilon)} + 0.5 \right\rfloor$$

MGit then uses **compressor** and **decompressor** modules to losslessly compress $\Delta p^{\text{quantized}}$. Different lossless compression techniques can be used like RLE (Robinson & Cherry, 1967) and LZMA (Igor, 1998); each provides different tradeoffs between compression ratio and runtime (§6.3). ϵ is a configurable error bound. Larger ϵ leads to more values in $\Delta p^{\rm quantized}$ being driven to 0, contributing to a higher compression ratio after lossless compression, but also reduces the faithfulness of $\Delta p^{\rm quantized}$ to Δp and introduces larger accuracy drops. We use a default $\epsilon = 10^{-4}$.

MGit only *accepts* delta compression if the compression results in storage saving and an accuracy drop within a configurable threshold (if tests are registered). Each delta-compressed parameter will be stored on disk as the compressed delta along with a pointer to the parent layer to facilitate future decompression. If not, compression is rejected and the uncompressed model is persisted. This procedure can be applied recursively. That is, the delta can be computed between the layers of a child model and a parent model that is itself delta compressed. Loading a model instance then involves recursively decompressing up the chain until the first ancestor node that is not delta compressed. Full pseudocode is shown in Algorithm 1.

5 HIGHER-LEVEL FUNCTIONS OVER LINEAGE GRAPH

We now describe higher-level functions that can be performed over the lineage graph.

Testing. Given an already constructed lineage graph, MGit exposes APIs to examine models in the graph. Testing can be thought of as executing per-node test functions t as part of a graph traversal. MGit provides a way to register functions both for individual models and for all models of a specific type. Users can specify a regex re; for every node encountered in the traversal, all registered tests whose names match re are run. Running the same test for multiple related models allows users to track model regressions more easily (e.g., all descendents of a particular model might show poor performance on a particular test) and correlate dependency information with model performance on various tasks. We can also execute other per-model functions as diagnostics. For example, we could compute the deltas between every model and its parent(s), or measure models' sparsity levels.

Model updating. Users can notify MGit that a model has been updated (with the checkpoint of the new model). This will then automatically trigger the update cascade on downstream dependent models. In the most basic form of model updating, when a new version of a model is created, provenance edges in the lineage graph are followed to produce a new set of model versions for all of the model's descendants. We use a modified BFS traversal, where a node is visited only once all of its parents have been visited, to ensure that the creation function is called only when all required upstream models are available. A *new version* of the model is computed using the node's registered **cr** function; MGit never overwrites existing models with its au-

Algorithm 2 Pseudocode for model updating.

```
def run_update_cascade(m, m', skip_fn, terminate_fn):
  // First, create (empty) next versions of models.
 skip_fn2 = lambda x: skip_fn(x) or x == m
  for x in BFS(m, skip_fn2, terminate_fn):
    // Get next version of each parent of x if it
        exists, otherwise get current version.
    ps' = [get_next_version(p) for p in x.parents]
    x' = x.cr.initialize(ps')
    // Add provenance and version edges, and copy
        creation function.
    add_edge(p', x') for p' in ps'
    add_version_edge(x, x')
    x' \cdot cr = x \cdot cr
  // Next, start traversal at children of m', and
      train models by calling creation
  // function. traversal_all_parents_first returns an
       iterator over nodes (or group
  // of nodes if using MTL) such that a node is
      visited only once _all_ of its
  // parents (parent MTL groups if using MTL) are
      visited.
  skip_fn2 = lambda x: skip_fn(x) or x == m'
  for xs' in traversal_all_parents_first(m', skip_fn2
       , term_fn):
    if isinstance(xs', list):
      // Run MTL using combined creation function.
      merged_cr(xs', xs'.parents)
    else:
      // Otherwise, call individual model node's
          creation function.
      [x'] = xs'
      x'.cr(x'.parents)
```

tomated functionality since users might want to vet new models. MGit's storage optimizations ensure that multiple versions of the same model can be served with minimal overhead. Full pseudocode is in Algorithm 2.

We can use MTL to continuously share parameters across models even across updates if so desired by using an appropriate creation function (§3.1.2). The traversal to retrain models needs to ensure that full MTL groups are executed only once all MTL groups on which they depend also complete. Additionally, individual creation functions **cr** are not called. Instead, all desired functions **cr**-1, **cr**-2, ..., **cr**-n are merged into **cr**' that returns *n* new models. Internally, this merged creation functions **are** used, etc.

Collaboration. MGit also supports collaboration workflows through a **merge** primitive. The objective of this primitive is to identify if concurrent changes made to a given model are "compatible" or not. Changes made to the same layers of a given model need to be manually merged (akin to a manual merge in the case of a merge conflict in git).

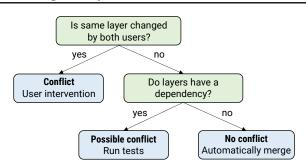


Figure 2: Decision tree for merging changes. If a layer is changed by both users, manual merging is required because of the conflict. Otherwise, if changed layers have a dependency, a conflict is possible and tests are required to verify whether this is the case. If neither of the above conditions is true, the merge can be done automatically.

Changes made to different layers of a model are also not necessarily compatible: in cases of a dependency between two layers (i.e., one layer consumes the output of the other eventually or a downstream layer consumes the outputs of both layers) changed by different users, additional tests are needed to verify that the concurrent changes did not result in a model regression.

MGit's merge primitive helps support collaboration use cases, where multiple users might make "edits" to the same model concurrently. merge is given two models (models created by concurrent edits) and their closest common ancestor (the original model on which changes were made concurrently) in the lineage graph as input. It returns three possible results:

- **Conflict.** At least one common layer is updated by both changes. In this case, manual intervention is required.
- **Possible conflict.** Two layers changed by different users have a "dependency". Consequently, additional tests are needed to verify that the concurrent changes did not result in a model regression.
- No conflict. No common layer updated by both users, and no dependency between the any two of the users' changes. In this case, the merge can be processed automatically.

The decision tree shown in Figure 2 summarizes the conflict detection approach implemented in the **merge** primitive. Let m1 and m2 be two changed models performed by different users on model m. Then the above checks can be performed by first computing d1 = diff(m, m1) and d2 = diff(m, m2), and then performing a DFS through the models to check for dependencies between the changed layers. If such a dependency exists, then the changes are flagged as "possible conflict", otherwise the changes commit.

6 EVALUATION

In this section, we evaluate MGit's storage optimizations, and its ability to enable functionality that would be hard to execute without recording lineage between models. Unless otherwise noted, experiments were run on a workstation with 4 NVIDIA RTX A6000 GPUs and CUDA 11.7.

6.1 Lineage Graphs

Table 3 shows the lineage graphs considered in this evaluation, reflecting various applications that create ML model derivatives (§2). G1 was automatically constructed using the algorithm outlined in §3.2. Graphs G2 through G5were manually created using the add functions, in conjunction with the training APIs used to create the models.

G1. *G*1 is a lineage graph created from NLP models downloaded directly from the HuggingFace model hub (HuggingFace). The full list of models used is:

- bert-base-cased.
- bert-base-uncased.
- aloxatel/bert-base-mnli.
- ericRosello/bert-base-uncased-finetunedsquad-frozen-v2.
- deepset/bert-base-uncased-squad2.
- bert-large-uncased.
- bert-large-cased.
- TehranNLP-org/bert-large-mnli.
- roberta-base.
- deepset/roberta-base-squad2.
- textattack/roberta-base-MNLI.
- roberta-large.
- roberta-large-mnli.
- deepset/roberta-large-squad2.
- albert-base-v2.
- twmkn9/albert-base-v2-squad2.
- prajjwal1/albert-base-v2-mnli.
- distilbert-base-uncased.
- distilbert-base-cased.
- twmkn9/distilbert-base-uncased-squad2.
- ericRosello/distilbert-base-uncasedfinetuned-squad-frozen-v2.
- google/electra-small-generator.
- howey/electra-small-mnli.

We then ran MGit's automated graph construction method on these models to create a lineage graph. 22 out of 23 nodes are correctly inserted relative to a "gold" lineage graph. The only mis-inserted model is bert-base-uncased. The automated graph construction function is able to correctly insert models, including some that have frozen weights inherited from their parent model, by computing divergence scores between model pairs. MGit's API allows errors made by the automated algorithm

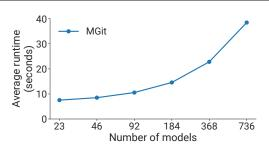


Figure 3: Average per-model insertion time for lineage graphs of different sizes.

to be corrected manually by users (using the **remove** functions in the API).

G2. We started with a vanilla RoBERTa model trained on the standard masked language modeling (MLM) objective, and then finetuned task-specific models for each of the GLUE tasks (Wang et al., 2018). We created 10 versions of each task-specific model by finetuning on additional perturbed data (Moradi & Samwald, 2021).

G3. We trained a ResNet-50 image classification model (He et al., 2016) on the ImageNet-1K dataset (Deng et al., 2009) using federated learning. Each worker operates on a data silo with a subset of the 1000 labels in the ImageNet-1K dataset. We ran experiments with 40 workers (data silos), and 10 rounds of federated averaging. In each round, 5 of 40 workers are randomly sampled.

G4. To create models that can be deployed on the edge, we pruned three image classification models to varying degrees: ResNet-50, DenseNet121 (Huang et al., 2017) and MobileNet-v3 (Howard et al., 2017). For each model architecture, we create models progressively greater sparsities in a two-step process. In the first step, a model with sparsity s_i is created by masking out the s_i fraction of its non-zero parameters with lowest magnitude. We then check if the resulting model is accurate enough, and if not, we finetune the model on ImageNet-1K to further improve accuracy while preserving its sparsity.

G5. We use MTL to create RoBERTa models for GLUE tasks with shared weights. This is similar to G2.

6.2 Auto-Insertion

Figure 3 shows the average per-model insertion time for lineage graphs of different sizes when using the autoinsertion algorithm described in §3.2. We create larger graphs by scaling up G^2 by a desired factor: for example, our graph with 92 models or nodes is created by replicating each model in G^2 's model pool 4 times. "Auto-inserting" a model into the lineage graph involves a pairwise comparison with all other models already in the lineage graph;

MGit: A Model Versioning and Management System

Name	Graph type	Description	# Nodes / # Edges
G1	HuggingFace	NLP models downloaded from HuggingFace.	23 / 21
<i>G</i> 2	Adaptation	BERT-style models specialized for NLP tasks using fine- tuning and other lightweight adaptation techniques. Some models are trained using different datasets, creating mul- tiple versions.	91 / 171
G3	Federated learning	Vision models trained in a decentralized fashion using FL.	60 / 95
G4	Edge device specialization	Vision models with pruned model weights for edge de- vices.	22/19
G5	Multi-task learning	BERT-style models specialized for NLP tasks with MTL to enforce parameter sharing.	10/9

Table 3: Lineage graphs considered in evaluation.

consequently, the average per-model runtime increases as the lineage graph becomes larger. We believe that with large lineage graphs with hundreds of models, average insertion times of 40 seconds / model are reasonable, especially when compared to the significant times required to train models end-to-end.

6.3 Storage Optimization

We now evaluate MGit's storage optimizations. Table 4 shows the results for various MGit configurations, combining the content-based hashing and delta compression techniques described in §4. We show results for two versions of the delta compression algorithm: one that uses LZMA for its lossless compressor / decompressor, and another that uses RLE instead. We also show the content-based hashing technique alone (Hash). For G4, we quantize parameters before calculating deltas so that the sparsity is preserved in each model. Additionally, we implemented two baselines that run LZMA on either a quantized version or the original full model (Full and Full w/o quantization). We show three metrics: compression ratio (larger is better), maximum accuracy delta between original uncompressed models and models in the compressed lineage graph (smaller is better), and average compression + testing runtime per model (smaller is better).

As a lossless storage method, content-based hashing shows storage savings proportional to the number of parameters duplicated across models in the lineage graph. We observe that these numbers are 9.4%, 16.5% and 79.6% for G1, G2 and G5 respectively. G5 has more duplicated parameters since its models were explicitly trained to share parameter values using MTL.

For delta compression methods which are lossy due to the quantization step, LZMA shows the best compression ratio across all graphs.

Quantization and LZMA applied to the full models has worse compression ratios than the default MGit approach (compressing deltas) except for G4. There are three reasons for this: first, the fraction of compressed parameters in G4 is lower compared with G2 and G3 due to accuracy check failures. Second, the magnitude of deltas in G4 is larger than the deltas in other graphs on account of how the models were derived from each other (L1 pruning instead of finetuning). Third, the three roots models in G4 were not compressed in MGit whereas they were in the Full baseline. This is an optimization that can be added to MGit.

Lastly, we notice that methods with larger compression ratios often have longer runtimes, but we believe an average runtime of even 10-15 minutes per model is reasonable given long model training times. G1 takes particularly long because we ran tests on CPUs as opposed to on GPUs.

6.4 Functionality

MGit enables functionality that is hard to perform without a model management system.

We found MGit to be useful in testing models by providing a way to combine dependency information with testing functions. For example, MGit facilitates running test bisections, searching for the first model in a lineage chain which fails a particular test. In the best case, we found that failing models can be found as much as $1.5 \times$ faster using test bisections. We expect this runtime improvement to be larger for deeper lineage chains where asymptotic improvements matter more.

MGit is also able to leverage its lineage graph and creation functions to train models that share state. G5 was trained using MTL (§3.1.2) to create RoBERTa models for 9 different GLUE tasks (Wang et al., 2018); the models in G5 shared 98% of their parameters (only parameters in the model heads were not shared).

MGit: A Model Versioning and Management System

Graph	Compression technique	Comp. ratio (†)	Accuracy $\Delta(\downarrow)$		Per-model runtime (\downarrow)
			Max.	Avg.	
<i>G</i> 1	MGit (LZMA + Hash)	2.14	0.09	0.01	35.7 mins
	MGit (RLE + Hash)	1.13	1.02	0.08	30.9 mins
	MGit (Hash)	1.05	0.00	0.00	12.0 mins
	Full	1.83	0.08	0.00	36.5 mins
	Full w/o quantization	0.87	0.00	0.00	29.8 mins
G2	MGit (LZMA + Hash)	5.35	0.01	0.00	7.4 mins
	MGit (RLE + Hash)	1.84	0.01	0.00	4.1 mins
	MGit (Hash)	1.01	0.00	0.00	0.1 min
	Full	1.85	0.00	0.00	14.6 mins
	Full w/o quantization	0.78	0.00	0.00	3.8 mins
G3	MGit (LZMA + Hash)	6.96	0.11	0.01	2.5 mins
	MGit (RLE + Hash)	3.11	0.49	0.03	2.4 mins
	MGit (Hash)	1.00	0.00	0.00	1.1 mins
	Full	2.29	0.25	0.06	4.0 mins
	Full w/o quantization	0.72	0.06	0.01	2.8 mins
<i>G</i> 4	MGit (LZMA + Hash)	2.57	0.35	0.07	2.5 mins
	MGit (RLE + Hash)	2.04	0.35	0.07	2.5 mins
	MGit (Hash)	1.00	0.00	0.00	1.1 mins
	Full	2.57	0.37	0.07	3.0 mins
	Full w/o quantization	1.47	0.07	0.01	2.6 mins
G5	MGit (Hash)	4.93	0.00	0.00	0.1 min

Table 4: Compression ratio, maximum / average accuracy delta across models in lineage graph, and per-model runtime of delta compression techniques for various lineage graphs. Full is the approach of using quantization and LZMA on full models instead of the deltas.

We also evaluate MGit's automated model updating functionality ($run_update_cascade$ API). For G2 and G5, we try to more efficiently build models for each task resilient to various perturbations by finetuning the parent MLM model (m) with perturbed data, thus generating a new model m'. We then run run_update_cascade to generate new children m1', m2', ..., m10' from m' while reusing the creation functions that facilitated the creation of m1, etc. from m. These creation functions do not use perturbed data at all; any ability of m1', m2', ..., m10' to perform well on the perturbed GLUE tasks will be passed down from m'. Figure 4 shows the accuracy differences between the new models m1', m2 ', ..., m10' and the original models m1, m2, ..., m10 for all GLUE tasks and data perturbations. For most perturbations and GLUE tasks, MGit shows superior performance (accuracy difference > 0).

7 RELATED WORK

We now briefly discuss other work related to MGit and the model management problem it tackles.

Adaptation. Transfer learning has been used to wide ef-

fect to adapt models to various tasks, especially in regimes where a large amount of supervised data might not be available. The most widely adopted model adaptation approach is full finetuning, where all parameters of a pretrained model are updated while running forward and backward passes on task-specific inputs. To reduce storage requirements when adapting a model to a new task, many lightweight adaptation techniques have been introduced. Instead, of updating the entire model, Houlsby et al. (2019) introduces adapter modules (small MLPs) within the model architecture (freezing all other weights); this approach ensures that the only new task-specific parameters are in the adapter modules, which are small. BitFit (Ben Zaken et al., 2022) proposes only updating the bias vectors for adaptation to a new task. Diff pruning (Guo et al., 2021a) adds sparse vectors to the parameters, while LoRA (Hu et al., 2022) adds low-rank vectors to the model parameters. Given this rapid proliferation of lightweight adaptation techniques, PetS (Zhou et al., 2022) proposes a general abstraction for lightweight adaptation with the goal of improving serving efficiency of transformer models creating using such techniques. MGit provides a convenient abstraction to manage, develop and store lineage of

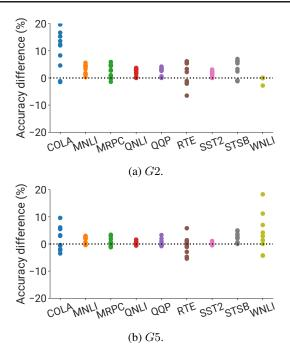


Figure 4: Accuracy difference between models produced by MGit's automated model updating feature and base models for various GLUE tasks.

lightweight-adapted models; leveraging lineage for inference runtime improvements is interesting future work.

Debugging in ML. Testing and debugging is of significant importance when deploying machine learning models. Checklist (Ribeiro et al., 2020) observed many state-ofthe-art models often exhibit bugs and make incorrect predictions; to help reduce these, Checklist proposes templates and abstractions for manually developing tests for NLP models. AdaTest (Ribeiro & Lundberg, 2022) proposes a human-in-the-loop test generation solution that uses a ML model to recommend test cases for NLP models. MLEXray (Oiu et al., 2022) observes that models deployed at the edge can perform poorly unexpectedly and proposes a system to facilitate monitoring and debugging models at the edge. Model assertions (Kang et al., 2020) identifies various invariants that should hold for model outputs corresponding to related inputs (e.g., frames of a video stream) and proposes ways to correct for any discrepancies that might occur. MGit combines such per-model testing solutions with the notion of a lineage graph, helping developers study failures across different models.

Model patching. After undesired behaviors are identified, models need to be subsequently updated. Cheap model patching approaches have become a target of much study, since training a model from scratch is often prohibitively expensive and time-consuming. This is a challenging problem since we often want to keep such changes *scoped*, making sure to only update the behavior intended while not

changing already correct predictions. AdaTest (Ribeiro & Lundberg, 2022) provides a mechanism to generate new training data with a human-in-the-loop for bug fixing in NLP models. External learned editors (Cao et al., 2021; Mitchell et al., 2021; Hase et al., 2021) can be used to modify raw finetuning gradients to scope changes. MGit provides a framework to automatically update models that might depend on a buggy model, obviating the need to manually update them.

Model repositories. ModelHub (Miao et al., 2016) also suggests the usefulness of interacting with ML models using a git-like interface. However, ModelHub is not intended for derived ML models, and also does not present solutions for automated model updating, testing, and collaboration. HuggingFace Model Hub (HuggingFace; Wolf et al., 2019) is a widely-used model repository where users can upload their trained models; however, it does not record provenance information.

8 CONCLUSION

Models are increasingly derived from other machine learning models as the number of deployment settings of ML rises. This greatly complicates modern ML workflows: diagnosing and updating models is more challenging than ever on account of these dependencies. In this paper, we propose a system called MGit that tries to easen this burden using a lineage graph that records dependencies between models and abstractions over the lineage graph that facilitate easier testing, updating and collaboration. MGit's storage optimizations reduce the model storage footprint by up to $7\times$.

REFERENCES

- Abadi, M., Barham, P., Chen, J., Chen, Z., Davis, A., Dean, J., Devin, M., Ghemawat, S., Irving, G., Isard, M., et al. TensorFlow: A System for Large-Scale Machine Learning. In *12th USENIX Symposium on Operating Systems Design and Implementation*, pp. 265–283, 2016.
- Ben Zaken, E., Goldberg, Y., and Ravfogel, S. BitFit: Simple Parameter-efficient Fine-tuning for Transformerbased Masked Language-models. In Proceedings of the 60th Annual Meeting of the Association for Computational Linguistics (Volume 2: Short Papers), pp. 1–9, Dublin, Ireland, May 2022. Association for Computational Linguistics.
- Bommasani, R., Hudson, D. A., Adeli, E., Altman, R., Arora, S., von Arx, S., Bernstein, M. S., Bohg, J., Bosselut, A., Brunskill, E., et al. On the Opportunities and Risks of Foundation Models. *arXiv preprint arXiv:2108.07258*, 2021.

- Bonawitz, K., Eichner, H., Grieskamp, W., Huba, D., Ingerman, A., Ivanov, V., Kiddon, C., Konečný, J., Mazzocchi, S., McMahan, B., et al. Towards Federated Learning at Scale: System Design. *Proceedings of Machine Learning and Systems*, 1:374–388, 2019.
- Brown, T., Mann, B., Ryder, N., Subbiah, M., Kaplan, J. D., Dhariwal, P., Neelakantan, A., Shyam, P., Sastry, G., Askell, A., et al. Language Models are Few-Shot Learners. *Advances in Neural Information Processing Systems*, 33:1877–1901, 2020.
- Cao, N. D., Aziz, W., and Titov, I. Editing factual knowledge in language models. In *EMNLP* (1), pp. 6491– 6506, 2021. URL https://doi.org/10.18653/v1/ 2021.emnlp-main.522.
- Deng, J., Dong, W., Socher, R., Li, L.-J., Li, K., and Fei-Fei, L. ImageNet: A Large-Scale Hierarchical Image Database. In 2009 IEEE conference on computer vision and pattern recognition, pp. 248–255. Ieee, 2009.
- Devlin, J., Chang, M.-W., Lee, K., and Toutanova, K. BERT: Pre-Training of Deep Bidirectional Transformers for Language Understanding. arXiv preprint arXiv:1810.04805, 2018.
- Du, N., Huang, Y., Dai, A. M., Tong, S., Lepikhin, D., Xu, Y., Krikun, M., Zhou, Y., Yu, A. W., Firat, O., et al. GLaM: Efficient Scaling of Language Models with Mixture-of-Experts. In *International Conference on Machine Learning*, pp. 5547–5569. PMLR, 2022.
- Fedus, W., Zoph, B., and Shazeer, N. Switch Transformers: Scaling to Trillion Parameter Models with Simple and Efficient Sparsity. *The Journal of Machine Learning Research*, 23(1):5232–5270, 2022.
- Guo, D., Rush, A., and Kim, Y. Parameter-Efficient Transfer Learning with Diff Pruning. In Proceedings of the 59th Annual Meeting of the Association for Computational Linguistics and the 11th International Joint Conference on Natural Language Processing (Volume 1: Long Papers), pp. 4884–4896, Online, 2021a. Association for Computational Linguistics.
- Guo, P., Hu, B., and Hu, W. Mistify: Automating DNN Model Porting for On-Device Inference at the Edge. In 18th USENIX Symposium on Networked Systems Design and Implementation (NSDI 21), pp. 705–719, 2021b.
- Hao, W., Awatramani, A., Hu, J., Mao, C., Chen, P.-C., Cidon, E., Cidon, A., and Yang, J. A Tale of Two Models: Constructing Evasive Attacks on Edge Models. *Proceedings of Machine Learning and Systems*, 4:414–429, 2022.

- Hase, P., Diab, M., Celikyilmaz, A., Li, X., Kozareva, Z., Stoyanov, V., Bansal, M., and Iyer, S. Do language models have beliefs? methods for detecting, updating, and visualizing model beliefs, 2021. URL https://arxiv. org/abs/2111.13654.
- He, K., Zhang, X., Ren, S., and Sun, J. Deep Residual Learning for Image Recognition. In *Proceedings of the IEEE Conference on Computer Vision and Pattern Recognition*, pp. 770–778, 2016.
- Houlsby, N., Giurgiu, A., Jastrzebski, S., Morrone, B., de Laroussilhe, Q., Gesmundo, A., Attariyan, M., and Gelly, S. Parameter-Efficient Transfer Learning for NLP. In *ICML*, 2019.
- Howard, A. G., Zhu, M., Chen, B., Kalenichenko, D., Wang, W., Weyand, T., Andreetto, M., and Adam, H. MobileNets: Efficient Convolutional Neural Networks for Mobile Vision Applications. *arXiv preprint arXiv:1704.04861*, 2017.
- Hu, E. J., yelong shen, Wallis, P., Allen-Zhu, Z., Li, Y., Wang, S., Wang, L., and Chen, W. LoRA: Low-Rank Adaptation of Large Language Models. In *International Conference on Learning Representations*, 2022.
- Hu, Z., Zou, X., Xia, W., Jin, S., Tao, D., Liu, Y., Zhang, W., and Zhang, Z. Delta-DNN: Efficiently Compressing Deep Neural Networks via Exploiting Floats Similarity. In 49th International Conference on Parallel Processing-ICPP, pp. 1–12, 2020.
- Huang, G., Liu, Z., Van Der Maaten, L., and Weinberger, K. Q. Densely Connected Convolutional Networks. In Proceedings of the IEEE conference on computer vision and pattern recognition, pp. 4700–4708, 2017.
- HuggingFace. HuggingFace Model Hub. https:// huggingface.co/models.
- Igor, P. The Algorithm: Lempel-Ziv-Markov Chain. 1998.
- Jouppi, N. P., Young, C., Patil, N., Patterson, D., Agrawal, G., Bajwa, R., Bates, S., Bhatia, S., Boden, N., Borchers, A., et al. In-Datacenter Performance Analysis of a Tensor Processing Unit. In *Proceedings of the 44th annual international symposium on computer architecture*, pp. 1–12, 2017.
- Jumper, J., Evans, R., Pritzel, A., Green, T., Figurnov, M., Ronneberger, O., Tunyasuvunakool, K., Bates, R., Žídek, A., Potapenko, A., et al. Highly Accurate Protein Structure Prediction with AlphaFold. *Nature*, 596 (7873):583–589, 2021.
- Kang, D., Raghavan, D., Bailis, P., and Zaharia, M. Model Assertions for Monitoring and Improving ML Models.

Proceedings of Machine Learning and Systems, 2:481–496, 2020.

- Konečný, J., McMahan, H. B., Yu, F. X., Richtárik, P., Suresh, A. T., and Bacon, D. Federated Learning: Strategies for Improving Communication Efficiency. arXiv preprint arXiv:1610.05492, 2016.
- McMahan, B., Moore, E., Ramage, D., Hampson, S., and y Arcas, B. A. Communication-Efficient Learning of Deep Networks from Decentralized Data. In *Artificial intelligence and statistics*, pp. 1273–1282. PMLR, 2017.
- Miao, H., Li, A., Davis, L. S., and Deshpande, A. Model-Hub: Towards Unified Data and Lifecycle Management for Deep Learning. arXiv preprint arXiv:1611.06224, 2016.
- Mitchell, E., Lin, C., Bosselut, A., Finn, C., and Manning, C. D. Fast model editing at scale. *CoRR*, 2021. URL https://arxiv.org/pdf/2110.11309.pdf.
- Moradi, M. and Samwald, M. Evaluating the Robustness of Neural Language Models to Input Perturbations. In Proceedings of the 2021 Conference on Empirical Methods in Natural Language Processing, pp. 1558–1570. Association for Computational Linguistics, 2021.
- Murshed, M. S., Murphy, C., Hou, D., Khan, N., Ananthanarayanan, G., and Hussain, F. Machine Learning at the Network Edge: A Survey. ACM Computing Surveys (CSUR), 54(8):1–37, 2021.
- Paszke, A., Gross, S., Massa, F., Lerer, A., Bradbury, J., Chanan, G., Killeen, T., Lin, Z., Gimelshein, N., Antiga, L., et al. PyTorch: An Imperative Style, High-Performance Deep Learning Library. *Advances in Neural Information Processing Systems*, 32, 2019.
- Polino, A., Pascanu, R., and Alistarh, D. Model Compression via Distillation and Quantization. arXiv preprint arXiv:1802.05668, 2018.
- Pratt, L. Y. Discriminability-based Transfer between Neural Networks. Advances in Neural Information Processing Systems, 5, 1992.
- Qiu, H., Vavelidou, I., Li, J., Pergament, E., Warden, P., Chinchali, S., Asgar, Z., and Katti, S. ML-EXray: Visibility into ML Deployment on the Edge. *Proceedings of Machine Learning and Systems*, 4:337–351, 2022.
- Rebuffi, S.-A., Bilen, H., and Vedaldi, A. Learning Multiple Visual Domains with Residual Adapters. *Advances in Neural Information Processing Systems*, 30, 2017.
- Reed, J., DeVito, Z., He, H., Ussery, A., and Ansel, J. torch. fx: Practical Program Capture and Transformation

for Deep Learning in Python. *Proceedings of Machine Learning and Systems*, 4:638–651, 2022.

- Ribeiro, M. T. and Lundberg, S. Adaptive Testing and Debugging of NLP Models. In *Proceedings of the 60th Annual Meeting of the Association for Computational Linguistics (Volume 1: Long Papers)*, pp. 3253–3267, Dublin, Ireland, 2022. Association for Computational Linguistics.
- Ribeiro, M. T., Wu, T., Guestrin, C., and Singh, S. Beyond Accuracy: Behavioral Testing of NLP Models with CheckList. In *Proceedings of the 58th Annual Meeting of the Association for Computational Linguistics*, pp. 4902–4912, Online, 2020. Association for Computational Linguistics.
- Robinson, A. and Cherry, C. Results of a Prototype Television Bandwidth Compression Scheme. *Proceedings of the IEEE*, 55(3):356–364, 1967. doi: 10.1109/PROC. 1967.5493.
- Ruder, S. An Overview of Multi-Task Learning in Deep Neural Networks. arXiv preprint arXiv:1706.05098, 2017.
- Wang, A., Singh, A., Michael, J., Hill, F., Levy, O., and Bowman, S. R. GLUE: A Multi-Task Benchmark and Analysis Platform for Natural Language Understanding. *arXiv preprint arXiv:1804.07461*, 2018.
- Weiss, K., Khoshgoftaar, T. M., and Wang, D. A Survey of Transfer Learning. *Journal of Big data*, 3(1):1–40, 2016.
- Wolf, T., Debut, L., Sanh, V., Chaumond, J., Delangue, C., Moi, A., Cistac, P., Rault, T., Louf, R., Funtowicz, M., et al. Huggingface's Transformers: State-ofthe-Art Natural Language Processing. arXiv preprint arXiv:1910.03771, 2019.
- Zaken, E. B., Ravfogel, S., and Goldberg, Y. BitFit: Simple Parameter-Efficient Fine-Tuning for Transformer-Based Masked Language Models. *arXiv preprint arXiv:2106.10199*, 2021.
- Zhou, Z., Wei, X., Zhang, J., and Sun, G. PetS: A Unified Framework for Parameter-Efficient Transformers Serving. In 2022 USENIX Annual Technical Conference (USENIX ATC 22), pp. 489–504, Carlsbad, CA, 2022. USENIX Association.

A PSEUDOCODE FOR diff PRIMITIVE

diff is a key MGit primitive that powers its automated graph construction algorithm. Algorithm 3 shows its implementation.

Algorithm 3 Peudocode for diff between two models m1 and m2.

```
def module_diff(m1, m2):
  // m1 and m2 are DAG representations of the input
  // models. DAG nodes are torch.nn.module layers
 // (e.g., Linear, Conv2D). An edge between two
  // nodes indicates dataflow.
  // We want to compute the diff, i.e., the nodes and
 // edges to remove and add to convert m1 to m2.
 // Compute hash tables of nodes/edges for m1 and m2
 // where values are node / edge lists sorted in
 // topological order. The hash of an edge is the
 // hash of its end points.
 N1, E1 = generate_hash_table(m1)
 N2, E2 = generate_hash_table(m2)
  // Iterate over E1: if a hash exists in E2,
 // greedily match each edge in two edge lists.
 // Before deciding on a matching, check the nodes
 // in these edges and only commit when
 // corresponding nodes have the same matched
 // status. Matching a node in m1 with more than one
  // node in m2 is not allowed.
 Matches_N, Matches_E = \{\}, \{\}
  for hash in E1:
   es1 = E1[hash], es2 = E2[hash]
   for el in esl:
      for e2 in es2:
        if check(e1, e2):
          e1[0].matched, e1[1].matched = True, True
          e2[0].matched, e2[1].matched = True, True
          Matches_N.add((e1[0],e2[0]), (e1[1],e2[1]))
          Matches_E.add((e1,e2))
          E2[hash].drop(e2)
      es2 = E2[hash]
  // Match nodes that do not belong to common edges.
  for hash in N1:
   ns1 = [n1 in N1[hash] if n1.matched = False]
   ns2 = [n2 in N2[hash] if n2.matched = False]
   for i in range(min(len(ns1, ns2))):
        ns1[i].matched, ns2[i].matched = True, True
        Matches_N.add((ns1[i], ns2[i]))
 // Sort Matches_N/E by topological order of nodes /
 // edges in m1 and remove inverse matches of node /
 // edges: if n1 in m1 is matched with an n2 in m2
 // after one of n1's preceding nodes in m1 has been
 // matched with a node that appears later than the
 // suggested n2.
  // E.g., A-B-A-C and A-B-C-A should have a node
  // matching of only {A, B, C (or A)}.
 Matches_N = filter(sort(Matches_N))
 Matches_E = filter(sort(Matches_E))
  // Add_N/E are the unmatched nodes/edges in m2.
  // Del_N/E are the unmatched nodes/edges in m1.
  Add_E = E2.difference(e2 in Matches_E)
  Del_E = E1.difference(e1 in Matches_E)
  Add_N = N2.difference(n2 in Matches_N)
 Del_N = N1.difference(n1 in Matches_N)
  return Add_E, Add_N, Del_E, Del_N
```