ResMatch: Residual Attention Learning for Local Feature Matching

Yuxin Deng and Jiayi Ma

Abstract—Attention-based graph neural networks have made great progress in feature matching learning. However, insight of how attention mechanism works for feature matching is lacked in the literature. In this paper, we rethink cross- and self-attention from the viewpoint of traditional feature matching and filtering. In order to facilitate the learning of matching and filtering, we inject the similarity of descriptors and relative positions into cross- and self-attention score, respectively. In this way, the attention can focus on learning residual matching and filtering functions with reference to the basic functions of measuring visual and spatial correlation. Moreover, we mine intra- and inter-neighbors according to the similarity of descriptors and relative positions. Then sparse attention for each point can be performed only within its neighborhoods to acquire higher computation efficiency. Feature matching networks equipped with our full and sparse residual attention learning strategies are termed ResMatch and sResMatch respectively. Extensive experiments, including feature matching, pose estimation and visual localization, confirm the superiority of our networks. Our code is available at https://github.com/ACuOoOoO/ResMatch.

I. INTRODUCTION

Establishing point correspondences among images, is a fundamental step in geometric computer vision tasks, such as Simultaneous Localization and Mapping (SLAM) [18] and Structure-from-Motion (SfM) [36], and Multiview Stereo (MVS) [37]. The most naive approach to match features, which consist of descriptors, positions and other characteristics [27], [31], [14], [16], [45], [52], [4], is searching nearest neighbor (NN) according to the similarity of descriptors. However, NN always suffers from large viewpoint and appearance changes, lack of texture and other problems [29].

Graph-based methods [7], [44], [34], [9], [39], [8], [28] match features with more properties, *e.g.*, keypoint position, so more correspondences can be found. However, it is notoriously hard to design a graph-matching model that can be easily optimized, while harmoniously bridging multiple information. Benefiting from the tremendous potentials of Deep Learning, SuperGlue [34] elegantly leverages spatial relationship and visual appearance in a Transformer-based graph neural network (GNN) [46], [15], [47]. Briefly, SuperGlue fuses descriptor and keypoint position in hyperspace, then uses self- (intraimage) and cross- (inter-image) attention to aggregate the valid information, finally the features augmented by the aggregated information can be precisely matched. Although SuperGlue has achieved inspiring performance and led the current trend in feature matching [9], [39], [8], [28], [40], it is still unclear how

The authors are with the Electronic Information School, Wuhan University, Wuhan, 430072, China (e-mail: dyx_acuo@whu.edu.cn, jyma2010@gmail.com).

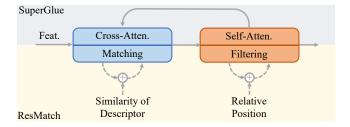


Fig. 1. **Interpretation of ResMatch**, where solid/dash arrow represents feature/attention propagation. From the viewpoint of classical matching-and-filtering, the similarity of descriptors and relative positions are injected into cross- and self-attention.

features, which entangle the spatial and visual information, interact during elegant self- and cross-attention propagation.

In fact, SuperGlue can be seen as an iterative matching-andfiltering process as shown in Figure 1. Firstly, it is easy to find cross-attention propagation, which measures the similarity of input features and gathers the message of similar features, behaving like NN. So cross-attention can be deemed as a matching step. Putative sets built by such brute-force matching are too noisy, so match filtering methods [27], [5], [53], [30], [25], [53], [54], [26], [30] are proposed to remove heavy outliers. VFC [30], a filter, assumes the vector field consensus, i.e., optical flow between two images can be represented by a function that can be fitted by only inliers. The function given by VFC has a formulation of a linear combination of kernels, which is similar to attention operation. Moreover, the kernels share the same implication of measuring intraimage correlation with self-attention. So self-attention can be interpreted as a field-consensus-based filtering step. Generally, there is strong evidence for us to promote agnostic attentionbased networks from a traditional viewpoint of matching and filtering.

In the iterative attention propagation, cross-attention should learn some residual matching functions in addition to the natural basic function of measuring the similarity of visual descriptors, for example utilizing the estimated field to recall mismatched correspondences. Self-attention might need evaluate the reliability of a correspondence in the image according to the intra-distinction of descriptors, while estimating vector field with spatial information in nonlinear space. From this perspective, cross- and self-attention can be optimized with the respective bypassing prior injection of the similarity of descriptors and the relative positions due to two obvious reasons: *Firstly*, correlation or similarity pre-computing can make the attention concentrate on learning residual functions of matching and filtering. *Secondly*, spatial and visual infor-

mation are compressed and mixed up in a limited dimensional space during attention propagation. Conversely, spatial and visual relationships measured at the beginning and connected to attention blocks must be reliable to indicate the matching.

In this paper, we propose ResMatch, in which self- and cross-attention are reformulated as learning residual functions with reference to relative position and descriptor similarity as shown in Figure 1. Such residual attention learning is totally distinguished from the one for features [21], which might muddy the agnostic features. And it is believed to give vanilla attention-based feature matching networks a formidable and clean inductive bias, i.e., a prior for easier optimization. Moreover, we propose sResMatch equipped with KNN-based sparse attention to conserve computation cost. Specifically, we search k nearest inter-neighbors for each point as matching candidates according to the similarity of descriptors; k intraneighbors for partial consensus modeling according to the relative positions. Sparse attention for a point is only computed within its neighborhood. So the computation cost of $O(N^2)$ in full attention is reduced to O(kN) for two sets of N points matching. Extensive experiments demonstrate that residual attention in ResMatch can yield significant improvements. And the competitive performance of sResMatch supports our interpretation of attention while reducing the computation cost. Our contributions can be summarized as:

- We propose residual attention learning for feature matching, termed ResMatch. Simple bypassing injection of relative positions and the similarity of descriptors facilitates feature matching learning in practice.
- We propose sResMatch, a novel linear attention paradigm based on *k* nearest neighbor searching, which not only reduces the computation cost but also verifies our analysis of attention for feature matching.
- Our ResMatch and sResMatch achieve remarkable performance in feature matching, pose estimation and visual localization tasks.

II. RELATED WORKS

Classical feature matching. NN is the simplest way to match features. However, putative sets yielded by NN always contain too many outliers in challenging scenarios. Therefore, many post-processing methods are studied to clean noisy putative sets, such as mutual nearest neighbor (MNN), ratio test (RT) [27], filters based on local [5], [53] or global [30], [25] consensus, and sampling-based robust solvers [17], [11], [3]. Especially, VFC [30], a global-consensus-based filter whose solution shares a similar formulation with self-attention, encourages us to rethink self-attention from a viewpoint of filtering. Compared to those matching-and-filtering methods, graph-based methods [7], [44] seem more promising because more properties of features are utilized, but the difficulty in modeling and optimization has suppressed their popularity.

Feature matching learning. Deep learning has swept many computer vision tasks, including feature matching. PointCN [53] takes an early effort to learn match filtering as a classification task. ConvMatch [55], an alternative filter,

employs self-attention to model vector field consensus [30], which shares a similar motivation with us. Instead of filtering putative sets, SuperGlue [34] designs an attention-based GNN to match sparse features in a graph matching manner. To improve the practicability of SuperGlue, SGMNet [9] and ClusterGNN [39] simplify $O(N^2)$ cost of vanilla attention [46], while HTMatch [8] and ParaFormer [28] study interactive hybrid attentions for better message passing. Unlike these works, we dedicate ourselves to giving insight on attention mechanism. Moreover, instead of extracting sparse features before matching, LoFTR [40] finds correspondences for dense learnable features and then predicts precise locations for reliable correspondences. LoFTR has caught increasing interest in current years [10], [20], [41], [51], but we believe dependent feature matching still deserves study since it is an essential step in LoFTR's pipeline.

Residual learning. Residual learning, introduced by the well-known ResNet [21], has become a dispensable technique to avoid signal vanishing and facilitate the optimization in deep neural networks. However, most residual connections, including those in feature matching networks, are conducted on features, and only a few works have tried to learn residual attention in the bloom of Transformer [46], [15]. Realformer [22] is the first to present residual attention learning for Transformer in the natural language processing task, in which attention from previous layers is added into the current layer. EATransformer [49] enhances the residual attention for a Transformer-based image classification network with learnable convolution. Compared with them, our residual attention is customized according to the nature of matching, and eliminates the intermediate aggregation or enhancement for attention maps.

Efficient attention. Vanilla attention for N point matching takes a computation cost of $O(N^2)$, which is expensive for real-time applications [46], [42]. Linear Transformer [24] reduces the computation complexity to O(N) by decomposing the softmax kernel, which is compatible with all transformerbased networks but might degenerate the feature matching performance in practice [40], [48]. SGMNet [9] searches several putative matches as seeds for down and up attentional pooling, which also achieves linear complexity and obtains satisfying performance. Similarly, the variant of ParaFormer [28] uses a part of points for attentional pooling in U-Net architecture [32], [19]. ClusterGNN [39] implements attention within k_c different clusters, which leads to $O(4N^2/k_c)$ cost at least. Different from other methods, our sResMatch performs sparse attention for each point within a pre-defined neighborhood, which results in linear complexity.

III. METHOD

A. Attention-based Feature Matching Revisit

Given an image, feature extraction algorithms can yield a set of local features, which consist of N keypoint positions $p_i \in \mathbb{R}^2$ and corresponding visual descriptors $d_i \in \mathbb{R}^c$, where $i \in \{1, 2, ..., N\}$ and c is the channel of descriptor. Aiming to match two feature sets from image A and B, SuperGlue [34]

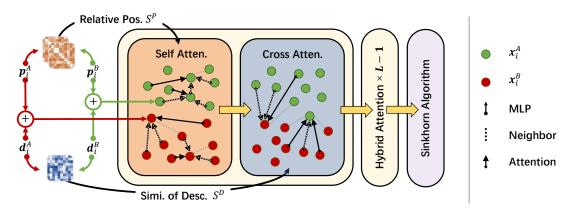


Fig. 2. The architecture of ResMatch. Point-to-point relative position and the similarity of descriptors are injected into the self- and cross-attention respectively. The dashed lines link the neighbors mined according to the two bypassing attention, *i.e.*, the relative positions and the similarity of descriptors. Residual attention learned in each layer would correct the bypassing attention and direct the message to pass in the direction of arrows. Note that, the attention would be only computed within neighborhoods in sResMatch.

and its alternatives first fuse spatial and visual information in c-dimensional space as:

$${}^{0}\boldsymbol{x}_{i} = f_{1}(\boldsymbol{d}_{i}) + f_{2}(\boldsymbol{p}_{i}), \tag{1}$$

where $f(\cdot)$ is a multilayer perceptron (MLP). And then, two sets of fused features ${}^{0}X^{A}$ and ${}^{0}X^{B}$ are fed into GNN, in which the basic operation, attention feed-forward Atten(X,Y) can be described as [46]:

$$Q, K, V = W_O(X), W_K(Y), W_V(Y), \tag{2}$$

$$S(X,Y) = QK^{T}, (3)$$

$$\tilde{X} = Softmax(S(X,Y))V,$$
 (4)

$$Atten(X,Y) = X + f_3(X||W_{\tilde{x}}(\tilde{X})), \tag{5}$$

where $W(\cdot)$ denotes learnable linear layer and \parallel denotes concatenation of feature channel.

The attention operation is so-called self-attention if X and Y come from the same image and cross-attention otherwise. In cross-attention, Equations (2) and (3) measure the similarity of inter-image features to find matching candidates. Equations (4) and (5) gather their message, which behaves as NN matching. If these equations in self-attention only involve the spatial information, the formulation and implication are very similar to the field consensus model introduced by VFC [30]. These evidences encourage us to rethink cross- and self-attention from the viewpoint of a traditional matching-and-filtering pipeline.

After iterative matching and filtering of L layers hybrid attention, information of ${}^{0}X^{A}$ and ${}^{0}X^{B}$ is propagated into ${}^{L}X^{A}$ and ${}^{L}X^{B}$, respectively. Finally, the correlation matrix, $W_{L}({}^{L}X^{A})W_{L}({}^{L}X^{B})^{T}$, and a learnable dustbin are fed into Sinkhorn algorithm [12], [34] or dual softmax function [40] to acquire an assignment matrix. A cross-entropy loss can be constructed to train the network by increasing/decreasing the matching probability of inlier/outlier in the assignment matrix. The architecture of feature matching is briefly illustrated in Figure 2.

B. Residual Attention Learning

Motivation. As we analyzed above, SuperGlue can be interpreted as an attention-based iterative feature matching-

and-filtering process. In the process, cross-attention blocks should implement matching functions including measuring the similarity of descriptor, recalling mismatched points with field consensus, and so on. Self-attention blocks should estimate field consensus by exploring the spatial relationship and the visual reliability of intra-points [30]. However, linear layers with matrix multiplication in Equations (2) and (3) are not robust to measure correlation, which is the basis of matching and filtering functions, let alone more complicated residual functions. Moreover, information entangled by Equation (1) is noisy and not complete. It is difficult to decode by Equation (2) and utilize in attention, which would bother the iterative process.

Residual cross-attention. Since the matching step needs to measure the similarity of visual appearance, we directly measure the similarity of raw descriptors of two images as

$$S^{D}(\boldsymbol{X},\boldsymbol{Y}) = f_{4}(\boldsymbol{D}^{X}) f_{4}(\boldsymbol{D}^{Y})^{T}. \tag{6}$$

where D^X denotes the descriptor set corresponding to X. And then, we add S^D into Equation (3) after affine modulation and activation:

$$S^{D'}(X,Y) = LReLU(\lambda^D S^D(X,Y) + \beta^D), \tag{7}$$

$$S^{ResD}(X,Y) = S(X,Y) + S^{D'}(X,Y),$$
 (8)

where LReLU denotes leaky rectified linear unit, λ and β are learnable affine parameters unshared in different layers. Note that, the bypassing $S^{D'}$ is broadcast to multi-head S(X,Y) with unshared affine parameters.

The visual information in the raw descriptor must be cleaner and more complete than that in the fused feature. And learnable nonlinear mapping f_4 is believed more robust for similarity measurement than simple linear mapping in Equation (2). Therefore, such a bypass makes cross-attention pay less attention to measuring visual similarity and focus on learning residual functions, for example, decoding vector field from features to recall correspondences. As shown in Figure 3, the similarity of mismatches decreases fast and indicates the cross-attention to some extent.

Residual self-attention. Vector field consensus modeling in self-attention needs clean spatial information and a nonlinear



Fig. 3. **Illustration of attention score**. Red full lines denote the top 16 attention scores for the center query point, and green dash lines denote the 16 neighbors according to bypassing attention score. Query points in pictures are correspondences in two views.

kernel to measure intra-image spatial correlation [30]. So we employ a nonlinear neural network to pre-compute the spatial relationship, *i.e.*, relative positions as

$$S^{P}(\boldsymbol{X}, \boldsymbol{X}) = f_5(\boldsymbol{P}^X) f_5(\boldsymbol{P}^X)^T, \tag{9}$$

where P^X denotes the keypoint positions corresponding to X. And then, we inject the relative positions into self-attention like residual cross-attention:

$$S^{P'}(X, X) = LReLU(\lambda^P S^P(X, Y) + \beta^P), \quad (10)$$

$$S^{ResP}(X, X) = S(X, X) + S^{P'}(X, X). \tag{11}$$

As shown in Figure 3, self-attention is assembled in local areas due to the guidance of spatial correlation. Importantly, the topological structures of self-attention of two corresponding points are similar and several correspondences with dark red links can be easily found, which demonstrates that the local consensus is modeled and takes effect during self-attention. More visualization and analysis of attention can be found in Suppl. Material.

Bypassing attention adjustment. As shown in Figure 3, the similarity of descriptors might not be reliable enough to guide matching in deep layers. And relative positions, which only involve point-to-point spatial relationship but not topological structures in the graphs, might not fulfill the demand of field consensus modeling. Therefore, we adjust these bypassing attentions, *i.e.*, S^D and S^P , at the middle layer (4th):

$${}^{4}S^{D}(X,Y) = {}^{0}S^{D}(X,Y) + f_{6}({}^{4}X)f_{6}({}^{4}Y)^{T},$$
 (12)

$${}^{4}S^{P}(X,X) = {}^{0}S^{P}(X,X) + f_{7}({}^{4}X)f_{7}({}^{4}X)^{T},$$
 (13)

where f_6 and f_7 are considered as spatial and visual information decoders. ${}^0S^D$ and ${}^0S^P$ are computed by Equations (6) and (9), respectively. ${}^4S^D$ and ${}^4S^P$ take the places of ${}^0S^D$ and ${}^0S^P$ in subsequent residual attention learning.

C. Sparse Residual Attention

Motivation. Although advanced match filters allow relaxing NN to release more potential correspondences, reconstructing

 N^2 putative matches and gathering all message of them in iterative matching step are too expensive. So it is reasonable to mine only a limited number of candidates according to the similarity of descriptors S^D and rematch them in iterations. Moreover, sparse VFC [30] and ConvMatch [55] suggest that global consensus can be represented by only partial bases with higher efficiency and competitive performance. Therefore, if SuperGlue can be seen as an iterative matching-and-filtering process, and bypassing attention dominates in attention propagation, we can search for a sparsification principle based on residual attention learning to acquire a faster solution.

KNN-based sparse attention. We find k/2 matching candidates for each point according to S^D . For filtering, we also mine k nearest neighbors (KNN) for pseudo local consensus verification according to S^P , instead of selecting partial points as seeds or bases to explore global consensus. So KNN-based sparse attention for a query feature x_i can be formulated briefly as:

$$M_i = KNN(x_i, S^*), S^* \in \{S^P, S^D\},$$
 (14)

$$S(\mathbf{x}_i, Y[\mathbf{M}_i]) = \mathbf{Q} \mathbf{K}[\mathbf{M}_i]^T, \tag{15}$$

$$\tilde{\mathbf{x}}_i = Softmax(S/\sqrt{c})\mathbf{V}[\mathbf{M}_i], \tag{16}$$

where M stores the indices of k nearest neighbor of x_i according to S^P or S^D , and $[\cdot]$ denotes the indexing operation. Note that, the residual attention is not written for clarity, but it is crucial for differential KNN and overall learning. Moreover, KNN is conducted both at the initial step and after bypassing attention adjustment.

Intuitively, more points should be involved in sparse self-attention for global consensus modeling, while the number of matching candidates in cross-attention can be relatively small for distinguishing descriptors. So, at the initial step, we mine k intra- and k/2 inter-neighbors for self-attention and cross-attention, respectively; After bypassing attention adjustment, only k/4 neighbors are mined for cross-attention. k is empirically set to a constant 64 for balancing performance and efficiency. In this way, we obtain computation cost linear to the number of points.

Comparison to SGMNet [9]. SGMNet uses NN and RT to acquire seeds for attentional pooling, which results in a linear computation cost as we do. However, we require 6 extra $O(N^2)$ computations for bypassing attention preparation, versus 2 for SGMNet seeding. To further improve the efficiency, we reduce the number of output channels of f_{5-7} to c/4. We believe our method is not sensitive to the reduction of channels because learnable KNN for each point is definitely more robust than handcrafted NN in SGMNet.

Comparison to ClusterGNN [52]. While points are averaged into every cluster, the computation cost of ClusterGNN achieves the low boundary of $O(4N^2/k_c)$. However, it is doubtful whether fused features would be assembled surrounding the specific centroids of clusters, while the distributions of both keypoint positions and visual descriptors vary apparently among images. Compared to ClusterGNN, our sparse residual attention is more friendly to distribution transfer and has a stable computation cost.




Fig. 4. Samples of RootSIFT matching results. 4k features are extracted for images in the second row, and 2k for others. The predicted matches are validated by epipolar constraints. The green/red lines link the inliers/outliers.

D. Implementation Details

The network equipped with residual attention learning is termed ResMatch and the corresponding sparse version is termed sResMatch. Our ResMatch and sResMatch consist of sequential 9 blocks of 4-head hybrid attention, of which feature dimension is consistent with the input descriptor. Following SGMNet [9], we train the network on GL3D dataset [38], which contains both outdoor and indoor scenes. In the training, 1k features are extracted for each image. 10 iterations of Sinkhorn algorithm are performed to obtain the assignment matrix. And cross-entropy loss is conducted on the final matching probability. The networks are trained in 900000 iterations with batch size of 16. Please refer to Suppl. Material for more details of training.

IV. EXPERIMENTS

We evaluate our ResMatch and sResMatch for pose estimation on three datasets, including FM-Bench [6], YFCC100M [43], [23], and ScanNet [13]. We use Aachen Day-Night [35] to further verify the applicability of our methods in visual localization task. In all datasets, our methods are employed to match three kinds of features including handcrafted Root-SIFT [27], [2], joint DOG+HN[27], [31], and fully learned SuperPoint [14]. The performance is compared to classical NN with RT [27], the state-of-the-art learnable filter ConvMatch [55], and several feature matching GNNs including SuperGlue [34], SGMNet [9] and ParaFormer [28]. Those feature matching GNNs are trained in the same protocol of our network with 2-D keypoint position and visual descriptors as input. And a fixed confidence threshold of 0.2 is used to determine matches in the test. Some samples of RootSIFT matching are shown in Figure 4. Please refer to Suppl. Material for more test details of NN and ConvMatch.

A. Image Matching

YFCC100M contains 100 million outdoor photos collected from the Internet, along with 72 3D models reconstructed in the SfM pipeline [43], [23]. Following SGMNet [9], we select 4000 pairs of images from 4 models for testing. Up to 2k features are extracted for each image by three feature

TABLE I
WHERE AUC PRESENTS THE ACCURA

RESULTS ON YFCC100M, WHERE AUC PRESENTS THE ACCURACY OF ESTIMATED POSE, M.S. DENOTES MATCHING SCORE, AND PREC. DENOTES PRECISION. BOLD INDICATES THE BEST PERFORMANCE.

Feature	Matcher		AUC		M.S.	Prec.
	TVILLETIEI	@5°	$@10^{\circ}$	@20°	141.5.	
	NN	48.25	58.16	68.13	4.44	56.38
	ConvMatch	59.23	68.54	77.56	8.03	67.91
	SuperGlue	61.45	71.23	80.62	17.37	74.91
RootSIFT	SGMNet	62.72	72.52	81.48	17.08	86.08
	ParaFormer	61.60	71.72	81.22	17.16	76.07
	ResMatch	63.92	73.33	82.15	19.34	83.54
	sResMatch	63.51	73.52	82.26	18.65	81.43
	NN	53.05	63.11	73.37	8.44	55.96
	ConvMatch	59.55	69.46	75.22	13.53	60.66
	SuperGlue	61.12	70.88	80.56	16.92	75.37
DOG+HN	SGMNet	62.98	72.81	82.02	17.87	83.23
	ParaFormer	62.00	71.86	81.21	18.01	78.40
	ResMatch	64.48	74.46	83.10	19.65	84.91
	sResMatch	64.33	74.30	83.21	18.88	81.98
SuperPoint	NN	33.40	42.66	53.40	7.83	36.14
	ConvMatch	50.28	61.25	71.78	12.58	68.34
	SuperGlue	60.45	70.71	80.00	19.47	80.22
	SGMNet	61.22	71.02	80.45	22.36	85.44
	ParaFormer	61.75	72.03	81.23	22.31	81.28
	ResMatch	62.80	72.81	81.63	23.41	84.84
	sResMatch	62.45	72.22	81.44	21.99	82.61

extraction methods and matched by different matchers. Finally, we estimate camera pose with predicted matches and the robust solver, RANSAC [17]. Three metrics are reported in Table I: *i)* approximate AUC [34] at different thresholds of estimated rotation and translation error, *ii)* the ratio of the number of correct matches to extracted keypoints, known as matching score, and *iii)* the inlier rate of predicted matches, known as mean precision.

As shown in Table I, our residual attention learning brings certain improvements for three kinds of feature matching on most metrics. Especially, we boost matching precision of RootSIFT+SuperGlue and DOG+HN+SuperGlue by over 8% and matching score by about 2%, which imposes a positive effect on pose estimation accuracy. It is worth mentioning that KNN-based sResMatch keeps the admirable performance while saving computation costs in theory.

ScanNet is a comprehensive indoor dataset, composed of monocular sequences with ground-truth poses and depth images [13]. Unlike those images shot on buildings in YFCC100M, the indoor images in ScanNet test set lack textures and exhibit distinct variance in depth, which obstructs feature matching. Following SuperGlue, we select 1500 wide-baseline pairs of images for the test after overlap validation. For each image, we extract up to 2k RootSIFT and DOG+HN and 1k SuperPoint. The same evaluation pipeline and metrics in YFCC100M are employed in ScanNet.

Our methods outperform other counterparts with distinct margins for pose estimation as shown in Table III. Especially, there is an over 3.5% average improvement at different thresholds for RootSIFT and DOG+HN matching, which demonstrates that the solid inductive bias provided by residual attention learning benefits feature matching in challenging scenes. Especially, the remarkable performance of sResMatch reveals sparsification according to relative positions and the

TABLE II

RESULTS ON FM-BENCH, WHERE %RECALL REVEALS THE PRECISION OF FUNDAMENTAL MATRIX ESTIMATION AND #CORR DENOTES THE NUMBER OF INLIERS AFTER RANSAC PROCESSING.

Feature	Matcher	CPC		T&T		TUM		KITTI	
Teature		%Recall	#Corr	%Recall	#Corr	%Recall	#Corr	%Recall	#Corr
RootSIFT	NN	54.6	110	82.1	246	62.0	454	90.3	866
	ConvMatch	52.8	139	73.5	228	64.4	576	85.8	508
	SuperGlue	58.9	239	86.8	417	61.7	797	90.7	1231
	SGMNet	62.0	284	84.6	467	66.6	942	90.0	1128
	ParaFormer	58.8	242	86.8	427	62.4	837	90.8	1263
	ResMatch	60.7	282	87.0	474	67.1	944	91.1	1318
	sResMatch	61.7	262	87.4	447	63.9	881	91.2	1292
DOG+HN	NN	61.9	180	84.9	342	59.0	658	90.6	1098
	ConvMatch	55.8	181	72.7	240	56.3	615	70.3	299
	SuperGlue	59.9	237	87.5	417	62.9	794	91.0	1219
	SGMNet	63.0	268	86.0	433	66.6	894	90.7	1158
	ParaFormer	58.5	237	87.4	414	62.3	797	90.8	1204
	ResMatch	65.4	286	87.9	472	65.1	917	91.0	1314
	sResMatch	65.2	266	89.1	454	63.1	860	90.8	1303
SuperPoint	NN	45.8	180	82.7	335	54.3	563	88.0	802
	ConvMatch	55.5	242	85.8	394	59.9	743	85.8	848
	SuperGlue	70.6	354	95.0	489	59.9	801	88.0	971
	SGMNet	70.7	378	93.5	510	63.4	923	87.6	984
	ParaFormer	70.4	351	95.1	484	60.4	806	88.5	983
	ResMatch	72.3	366	95.2	503	61.4	889	88.1	1022
	sResMatch	74.2	344	95.2	480	57.8	739	89.4	974

TABLE III

WIDE-BASELINE INDOOR POSE ESTIMATION IN SCANNET. NOTE THAT

CONVMATCH IS TRAINED ON INDOOR DATASET SUN3D [50]. BOLD

INDICATES THE BEST PERFORMANCE.

Feature	Matcher	AUC			M.S.	Prec.
1 Cutaic	Matcher	@5°	@10°	@20°	W1.5.	1100.
	NN	21.60	30.80	40.54	2.33	28.21
	ConvMatch	24.76	33.43	43.02	4.28	32.20
	SuperGlue	30.08	41.30	53.00	9.08	38.44
RootSIFT	SGMNet	30.66	41.13	52.80	8.79	45.54
	ParaFormer	31.26	42.40	53.85	9.10	38.24
	ResMatch	35.40	46.53	57.97	10.19	44.94
	sResMatch	35.20	46.13	57.85	9.51	46.09
	NN	24.66	33.73	44.05	4.63	26.20
	ConvMatch	24.70	36.13	43.12	7.77	27.85
	SuperGlue	34.06	44.60	56.03	8.90	40.36
DOG+HN	SGMNet	34.53	45.67	57.68	9.33	45.11
	ParaFormer	33.06	44.73	56.28	9.23	40.70
	ResMatch	38.10	49.47	60.80	10.30	45.74
	sResMatch	37.13	48.47	59.61	9.72	42.64
SuperPoint	NN	22.53	30.97	41.28	12.44	31.58
	ConvMatch	24.63	33.93	40.25	14.94	37.37
	SuperGlue	34.18	44.35	54.89	16.25	46.16
	SGMNet	35.40	44.83	55.80	16.86	47.83
	ParaFormer	34.20	44.66	55.92	16.58	46.39
	ResMatch	35.80	46.91	58.00	16.82	47.56
	sResMatch	35.96	46.73	57.93	16.81	46.73

similarity of descriptors is an appropriate and efficient choice for optimizing the self- and cross-attention. And it also confirms our interpretation of the attention-based feature matching network.

FM-Bench comprises four subsets (CPC, T&T, TUM and KITTI) covering driving, indoor SLAM and wide-baseline scenarios [6]. There are 4000 pairs of images in total and we extract up to 4k features for each image with three feature extraction methods. Fundamental matrices are estimated on predicted matches and the estimation is considered correct

if its normalized symmetric epipolar distance [56] is lower than 0.05. In Table II, we report recall of fundamental matrix estimation and the mean number of correspondences after RANSAC processing.

As we can see, our methods show advantages on most metrics. However, SGMNet seems to perform better on TUM, while our sResMatch yields a degeneration for SuperPoint matching. That might be caused by low resolution, poor quality and lack of textures in TUM indoor images. Forcing feature extraction methods to extract dense and unreliable features troubles the subsequent matching. Especially, SuperPoint is forced to extract 4k features with a lower threshold of detected score than that in other datasets. In this case, our sResMatch might be struck in local consensus between two unreliable subsets, which finally leads to relatively weak performance.

B. Visual Localization

Visual localization is a common task to verify the applicability of feature matching algorithms. Thus, we integrate several feature matching algorithms into the state-ofthe-art visual localization pipeline Hierarchical Localization (HLoc) [33] and run the pipeline on the Aachen Day-Night V1.0 dataset, which consists of 4328 reference images and 922 (824 daytime, 98 nighttime) query images. For each image, we extract up to 8k RootSIFT, 4k DOG+HN and SuperPoint associated with NetVLAD [1] global feature. To save test time, we only perform 50 iterations of Sinkhorn algorithm for GNN-based methods. The localization accuracy under different thresholds is reported in Table IV. As we can see, our methods achieve high scores on all metrics, which confirms the applicability of residual attention learning in the downstream tasks. Moreover, our proposals demonstrate scalability to the number of features, as evidenced by the favorable performance

TABLE IV **PERFORMANCE IN VISUAL LOCALIZATION TASK.** */*/* DENOTES THE VISUAL LOCALIZATION ACCURACY UNDER THRESHOLDS OF $(0.25\text{M}, 2^{\circ})/(0.5\text{M}, 5^{\circ})/(1.0\text{M}, 10^{\circ})$.

Feature	Matcher	$(0.25\text{m},2^\circ) / (0.5\text{m},5^\circ) / (1.0\text{m},10^\circ)$				
		Day	Night			
RootSIFT	SuperGlue	83.1/ 90.9/ 95.6	71.4/ 75.5/ 85.7			
	SGMNet	81.7/ 90.5/ 96.1	67.3/ 75.5/ 93.9			
	ParaFormer	83.4/ 91.1/ 95.8	69.4/ 75.5/ 87.8			
	ResMatch	84.0/ 92.0/ 95.6	72.4/ 79.6/ 95.9			
	sResMatch	84.8/ 92.6/ 96.6	73.5/ 84.7/ 92.9			
DOG+HN	SuperGlue	82.8/ 91.0/ 96.1	69.4/ 75.6/ 93.9			
	SGMNet	84.8/ 92.4/ 97.0	74.5/ 84.7/ 98.0			
	ParaFormer	84.0/ 91.9/ 96.1	70.4/ 79.6/ 94.8			
	ResMatch	84.1/ 91.7/ 96.8	72.4/ 81.6/ 98.0			
	sResMatch	85.0/ 93.1/ 97.5	75.0/ 85.6/ 98.0			
SuperPoint	SuperGlue	86.7/ 93.1/ 97.1	77.6/ 88.8/ 98.0			
	SGMNet	86.7/ 93.7/ 97.1	82.7/ 90.8/ 99.0			
	ParaFormer	87.7/ 92.4/ 97.2	81.6/ 90.8/ 98.0			
	ResMatch	87.0/ 93.7/ 97.1	82.7/ 92.9/ 98.0			
	sResMatch	88.7/ 93.3/ 97.5	84.7/ 91.8/ 98.0			

TABLE V Ablation Study on YFCC100M and ScanNet. AUC under a threshold of 20° is reported.

AUC@20° (%)	YFCC100M	ScanNet
SuperGlue	80.62	53.00
ResMatch	82.15	57.97
w/o ResSelfAtten	82.00	57.16
w/o ResCrossAtten	81.35	55.47
w/o Adjustment	81.42	56.31
sResMatch	82.26	57.85
w/ FullSelfAtten	82.33	58.12
w/ FullCrossAtten	81.92	58.04
k=32	80.78	56.34

on 8k RootSIFT, which is several times larger than the training size of 1k.

V. DISCUSSION

A. Ablation Study

In this paper, we propose residual self-, cross-attention and their corresponding sparse versions for feature matching. To investigate the effectiveness of each proposal, we conduct ablation study with 2k RootSIFT on YFCC100M [43], [23] and ScanNet [13]. Results of ablation study are reported in Table V.

As we can see, ResMatch without residual cross-attention produces larger degeneration of performance than ResMatch without residual self-attention. The reason might be that the information of visual appearance in c-D raw descriptors is compressed by f_1 to make room for 2-D positional information in the c-D fused hyperspace. The information loss confuses the matching function in ResMatch without residual cross-attention and SuperGlue [34]. Conversely, 2-D positional information mapped into c-D intermediate features has been complete and clean enough for filtering of ResMatch without residual self-attention. However, residual self-attention still improves the SuperGlue with certain margins, which demonstrates the significance of bypassing injection of relative position. Moreover, bypassing attention adjustment would facilitate the learning in deep layers as proved by the ablation study.

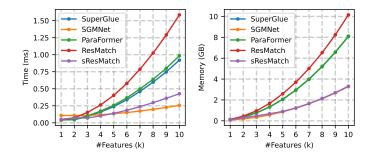


Fig. 5. **Computation efficiency** of feature matching networks on a NVIDIA RTX3090 GPU. The memory consumption of SuperGlue is close to ParaFormer.

For sResMatch, the ablation study suggests that our sparsification principle (k=64) of self-attention or cross-attention would not yield distinct changes in performance. We even can find some improvement brought by sparse attention in Tables II and IV, in which large numbers of features are extracted. The reason might be that the information of all points is aggregated into a limited feature space. And the mixed information is too ambiguous to model precise vector field. By contrast, the sparsification tightens the solution space of modeling and obtains more precise model after limited iterations. However, too sparse attention with k=32 leads to significant drop because matching candidates are too few to cover enough correspondences and the neighborhoods in self-attention are too small to support the global consensus.

B. Computation Efficiency

We compare the computation efficiency of our networks to SuperGlue [34], SGMNet [34], ParaFormer [28]. The computation cost versus the numbers of 128-D features, are drawn in Figure 5. Our ResMatch takes the most time and memory to match large numbers of features, despite its significant improvements and simple formulation. That extra time and memory cost relative to SuperGlue is mainly caused by Equations (7) and (8), which require $O(N^2)$ multiplications. We plan to design cheaper strategies for coupling residual attention in the future. Although the cost of sResMatch is smaller than SGMNet in theory, some operations are hard to optimize in programming. For example, KNN in Equation (14) takes 20% time consumption for 8k features matching and indexing operations in Equations (15) and (16) take 23%. For memory cost, our sResMatch with k = 64 is competitive with SGMNet, which is one of the major reasons why k is set to 64.

VI. CONCLUSION

In this paper, we rethink self- and cross-attention in feature matching networks from a viewpoint of feature matching and filtering. For the viewpoint, self- and cross-attention are reformulated as learning residual functions with reference to the basic functions of measuring spatial and visual correlation, then added by relative position and the similarity of descriptors to facilitate the learning, respectively. ResMatch,

the feature matching network equipped with the proposed residual attention, obtains promising performance in extensive experiments. Furthermore, we conduct sparse self- and cross-attention propagation of each point only with intra- and interneighbors, which are mined according to the two kinds of references. sResMatch with sparse residual attention not only reduces the computation cost, but also verifies the significance of residual attention learning with competitive performance.

In summary, we bridge the gap between the interpretable matching-and-filtering pipeline and agnostic attention-based feature matching networks empirically. Comprehensive experiments confirm the validity of our analysis and the superiority of our networks. Although there are still some limitations in our method, we believe this work can advance the development of general feature matching learning.

REFERENCES

- Relja Arandjelovic, Petr Gronat, Akihiko Torii, Tomas Pajdla, and Josef Sivic. Netvlad: Cnn architecture for weakly supervised place recognition. In Proc. IEEE Conf. Comput. Vis. Pattern Recognit., pages 5297–5307, 2016.
- [2] Relja Arandjelović and Andrew Zisserman. Three things everyone should know to improve object retrieval. In Proc. IEEE Conf. Comput. Vis. Pattern Recognit., pages 2911–2918, 2012.
- [3] Daniel Barath, Jana Noskova, Maksym Ivashechkin, and Jiri Matas. Magsac++, a fast, reliable and accurate robust estimator. In *Proc. IEEE Conf. Comput. Vis. Pattern Recognit.*, pages 1304–1312, 2020.
 [4] Axel Barroso-Laguna and Krystian Mikolajczyk. Key. net: Keypoint
- [4] Axel Barroso-Laguna and Krystian Mikolajczyk. Key. net: Keypoint detection by handcrafted and learned cnn filters revisited. *IEEE Trans. Pattern Anal. Mach. Intell.*, 45(1):698–711, 2023.
- [5] JiaWang Bian, Wen-Yan Lin, Yasuyuki Matsushita, Sai-Kit Yeung, Tan-Dat Nguyen, and Ming-Ming Cheng. Gms: Grid-based motion statistics for fast, ultra-robust feature correspondence. In *Proc. IEEE Conf. Comput. Vis. Pattern Recognit.*, pages 4181–4190, 2017.
- [6] Jia-Wang Bian, Yu-Huan Wu, Ji Zhao, Yun Liu, Le Zhang, Ming-Ming Cheng, and Ian Reid. An evaluation of feature matchers for fundamental matrix estimation. In *Proc. Brit. Mach. Vis. Conf.*, 2019.
- [7] Tibério S Caetano, Julian J McAuley, Li Cheng, Quoc V Le, and Alex J Smola. Learning graph matching. *IEEE Trans. Pattern Anal. Mach. Intell.*, 31(6):1048–1058, 2009.
- [8] Youcheng Cai, Lin Li, Dong Wang, Xinjie Li, and Xiaoping Liu. Htmatch: An efficient hybrid transformer based graph neural network for local feature matching. *Signal Process.*, 204:108859, 2023.
- [9] Hongkai Chen, Zixin Luo, Jiahui Zhang, Lei Zhou, Xuyang Bai, Zeyu Hu, Chiew-Lan Tai, and Long Quan. Learning to match features with seeded graph matching network. In *Proc. IEEE Int. Conf. Comput. Vis.*, pages 6301–6310, 2021.
- [10] Hongkai Chen, Zixin Luo, Lei Zhou, Yurun Tian, Mingmin Zhen, Tian Fang, David McKinnon, Yanghai Tsin, and Long Quan. Aspanformer: Detector-free image matching with adaptive span transformer. In *Proc. Europ. Conf. Comput. Vis.*, pages 20–36, 2022.
- [11] Ondrej Chum and Jiri Matas. Matching with prosac-progressive sample consensus. In *Proc. IEEE Conf. Comput. Vis. Pattern Recognit.*, pages 220–226, 2005.
- [12] Marco Cuturi. Sinkhorn distances: Lightspeed computation of optimal transport. Adv. Neural Inf. Process. Syst., 26, 2013.
- [13] Angela Dai, Angel X Chang, Manolis Savva, Maciej Halber, Thomas Funkhouser, and Matthias Nießner. Scannet: Richly-annotated 3d reconstructions of indoor scenes. In Proc. IEEE Conf. Comput. Vis. Pattern Recognit., pages 5828–5839, 2017.
- [14] Daniel DeTone, Tomasz Malisiewicz, and Andrew Rabinovich. Superpoint: Self-supervised interest point detection and description. In *Proc. IEEE Conf. Comput. Vis. Pattern Recognit. Workshops*, pages 224–236, 2018.
- [15] Alexey Dosovitskiy, Lucas Beyer, Alexander Kolesnikov, Dirk Weissenborn, Xiaohua Zhai, Thomas Unterthiner, Mostafa Dehghani, Matthias Minderer, Georg Heigold, Sylvain Gelly, et al. An image is worth 16x16 words: Transformers for image recognition at scale. *Proc. Int. Conf. Learn. Represent.*, 2020.
- [16] Mihai Dusmanu, Ignacio Rocco, Tomas Pajdla, Marc Pollefeys, Josef Sivic, Akihiko Torii, and Torsten Sattler. D2-net: A trainable cnn for joint description and detection of local features. In Proc. IEEE/CVF Conf. Comput. Vis. Pattern Recognit., pages 8092–8101, 2019.

- [17] Martin A Fischler and Robert C Bolles. Random sample consensus: a paradigm for model fitting with applications to image analysis and automated cartography. *Commun. ACM*, 24(6):381–395, 1981.
- automated cartography. Commun. ACM, 24(6):381–395, 1981.

 [18] Qiang Fu, Hongshan Yu, Xiaolong Wang, Zhengeng Yang, Yong He, Hong Zhang, and Ajmal Mian. Fast orb-slam without keypoint descriptors. IEEE Trans. Image Process., 31:1433–1446, 2022.

 [19] Hongyang Gao and Shuiwang Ji. Graph u-nets. IEEE Trans. Pattern
- [19] Hongyang Gao and Shuiwang Ji. Graph u-nets. IEEE Trans. Pattern Anal. Mach. Intell., 44(9):4948–4960, 2022.
- [20] Khang Truong Giang, Soohwan Song, and Sungho Jo. Topicfm: Robust and interpretable feature matching with topic-assisted. In Proc. AAAI Conf. Artif. Intell., 2023.
- [21] Kaiming He, Xiangyu Zhang, Shaoqing Ren, and Jian Sun. Deep residual learning for image recognition. In *Proc. IEEE Conf. Comput.* Vis. Pattern Recognit., pages 770–778, 2016.
- Vis. Pattern Recognit., pages 770–778, 2016.
 [22] Ruining He, Anirudh Ravula, Bhargav Kanagal, and Joshua Ainslie.
 Realformer: Transformer likes residual attention. arXiv preprint arXiv:2012.11747, 2020.
- [23] Jared Heinly, Johannes L Schonberger, Enrique Dunn, and Jan-Michael Frahm. Reconstructing the world* in six days*(as captured by the yahoo 100 million image dataset). In Proc. IEEE Conf. Comput. Vis. Pattern Recognit., pages 3287–3295, 2015.
- [24] Angelos Katharopoulos, Apoorv Vyas, Nikolaos Pappas, and François Fleuret. Transformers are rnns: Fast autoregressive transformers with linear attention. In *Proc. Int. Conf. Mach. Learn.*, pages 5156–5165, 2020.
- [25] Wen-Yan Lin, Fan Wang, Ming-Ming Cheng, Sai-Kit Yeung, Philip HS Torr, Minh N Do, and Jiangbo Lu. Code: Coherence based decision boundaries for feature correspondence. *IEEE Trans. Pattern Anal. Mach. Intell.*, 40(1):34–47, 2018.
- [26] Yuan Liu, Lingjie Liu, Cheng Lin, Zhen Dong, and Wenping Wang. Learnable motion coherence for correspondence pruning. In Proc. IEEE/CVF Conf. Comput. Vis. Pattern Recognit., pages 3237–3246, 2021.
- [27] David G Lowe. Distinctive image features from scale-invariant keypoints. Int. J. Comput. Vis., 60(2):91–110, 2004.
- [28] Xiaoyong Lu, Yaping Yan, Bin Kang, and Songlin Du. Paraformer: Parallel attention transformer for efficient feature matching. In *Proc. AAAI Conf. Artif. Intell.*, 2023.
- [29] Jiayi Ma, Xingyu Jiang, Aoxiang Fan, Junjun Jiang, and Junchi Yan. Image matching from handcrafted to deep features: A survey. *Int. J. Comput. Vis.*, 129(1):23–79, 2021.
- [30] Jiayi Ma, Ji Zhao, Jinwen Tian, Alan L Yuille, and Zhuowen Tu. Robust point matching via vector field consensus. *IEEE Trans. Image Process.*, 23(4):1706–1721, 2014.
- [31] Anastasiya Mishchuk, Dmytro Mishkin, Filip Radenovic, and Jiri Matas. Working hard to know your neighbor's margins: Local descriptor learning loss. In Adv. Neural Inf. Process. Syst., pages 4829–4840, 2017.
- [32] Olaf Ronneberger, Philipp Fischer, and Thomas Brox. U-net: Convolutional networks for biomedical image segmentation. In Proc. Med. Image Comput. Comput. Assist. Interv., pages 234–241, 2015.
- Image Comput. Comput. Assist. Interv., pages 234–241, 2015.
 [33] Paul-Edouard Sarlin, Cesar Cadena, Roland Siegwart, and Marcin Dymczyk. From coarse to fine: Robust hierarchical localization at large scale. In Proc. IEEE Conf. Comput. Vis. Pattern Recognit., 2019.
- [34] Paul-Edouard Sarlin, Daniel DeTone, Tomasz Malisiewicz, and Andrew Rabinovich. Superglue: Learning feature matching with graph neural networks. In *Proc. IEEE Conf. Comput. Vis. Pattern Recognit.*, pages 4938–4947, 2020.
- [35] Torsten Sattler, Will Maddern, Carl Toft, Akihiko Torii, Lars Hammarstrand, Erik Stenborg, Daniel Safari, Masatoshi Okutomi, Marc Pollefeys, Josef Sivic, et al. Benchmarking 6dof outdoor visual localization in changing conditions. In *Proc. IEEE Conf. Comput. Vis. Pattern Recognit.*, pages 8601–8610, 2018.
- [36] Johannes L Schonberger and Jan-Michael Frahm. Structure-from-motion revisited. In Proc. IEEE Conf. Comput. Vis. Pattern Recognit., pages 4104–4113, 2016.
- [37] Steven M Seitz, Brian Curless, James Diebel, Daniel Scharstein, and Richard Szeliski. A comparison and evaluation of multi-view stereo reconstruction algorithms. In *Proc. IEEE Conf. Comput. Vis. Pattern Recognit.*, volume 1, pages 519–528, 2006.
- [38] Tianwei Shen, Zixin Luo, Lei Zhou, Runze Zhang, Siyu Zhu, Tian Fang, and Long Quan. Matchable image retrieval by learning from surface reconstruction. In *Proc. Asian Conf. Comput. Vis.*, 2018.
- [39] Yan Shi, Jun-Xiong Cai, Yoli Shavit, Tai-Jiang Mu, Wensen Feng, and Kai Zhang. Clustergnn: Cluster-based coarse-to-fine graph neural network for efficient feature matching. In *Proc. IEEE Conf. Comput. Vis. Pattern Recognit.*, pages 12517–12526, 2022.
- [40] Jiaming Sun, Zehong Shen, Yuang Wang, Hujun Bao, and Xiaowei Zhou. Loftr: Detector-free local feature matching with transformers. In Proc. IEEE Conf. Comput. Vis. Pattern Recognit., pages 8922–8931,

- 2021.
- [41] Shitao Tang, Jiahui Zhang, Siyu Zhu, and Ping Tan. Quadtree attention for vision transformers. In Proc. Int. Conf. Learn. Represent., 2022.
- [42] Yi Tay, Mostafa Dehghani, Dara Bahri, and Donald Metzler. Efficient transformers: A survey. ACM Computing Surveys, 55(6):1–28, 2022.
 [43] Bart Thomee, David A Shamma, Gerald Friedland, Benjamin Elizalde,
- [43] Bart Thomee, David A Shamma, Gerald Friedland, Benjamin Elizalde, Karl Ni, Douglas Poland, Damian Borth, and Li-Jia Li. Yfcc100m: The new data in multimedia research. Commun. ACM, 59(2):64–73, 2016.
- [44] Lorenzo Torresani, Vladimir Kolmogorov, and Carsten Rother. Feature correspondence via graph matching: Models and global optimization. In *Proc. Europ. Conf. Comput. Vis.*, pages 596–609, 2008.
- [45] Michał Tyszkiewicz, Pascal Fua, and Eduard Trulls. Disk: Learning local features with policy gradient. In *Adv. Neural Inf. Process. Syst.*, pages 14254–14265, 2020.
- [46] Ashish Vaswani, Noam Shazeer, Niki Parmar, Jakob Uszkoreit, Llion Jones, Aidan N Gomez, Łukasz Kaiser, and Illia Polosukhin. Attention is all you need. In Adv. Neural Inf. Process. Syst., volume 30, 2017.
- [47] Petar Veličković, Guillem Cucurull, Arantxa Casanova, Adriana Romero, Pietro Lio, and Yoshua Bengio. Graph attention networks. In *Proc. Int. Conf. Learn. Represent.*, 2018.
- [48] Ostap Viniavskŷi, Mariia Dobko, Dmytro Mishkin, and Oles Dobosevych. Openglue: Open source graph neural net based pipeline for image matching. arXiv preprint arXiv:2204.08870, 2022.
- [49] Yujing Wang, Yaming Yang, Zhuo Li, Jiangang Bai, Mingliang Zhang, Xiangtai Li, Jing Yu, Ce Zhang, Gao Huang, and Yunhai Tong. Convolution-enhanced evolving attention networks. *IEEE Trans. Pattern Anal. Mach. Intell.*, 2023.
- [50] Jianxiong Xiao, Andrew Owens, and Antonio Torralba. Sun3d: A database of big spaces reconstructed using sfm and object labels. In *Proc. IEEE Int. Conf. Comput. Vis.*, pages 1625–1632, 2013.
 [51] Tao Xie, Kun Dai, Ke Wang, Ruifeng Li, and Lijun Zhao. Deepmatcher:
- [51] Tao Xie, Kun Dai, Ke Wang, Ruifeng Li, and Lijun Zhao. Deepmatcher: A deep transformer-based network for robust and accurate local feature matching. arXiv preprint arXiv:2301.02993, 2023.
- [52] Pei Yan, Yihua Tan, Shengzhou Xiong, Yuan Tai, and Yansheng Li. Learning soft estimator of keypoint scale and orientation with probabilistic covariant loss. In *Proc. IEEE Conf. Comput. Vis. Pattern Recognit.*, pages 19406–19415, 2022.
- pages 19406–19415, 2022.
 [53] Kwang Moo Yi, Eduard Trulls, Yuki Ono, Vincent Lepetit, Mathieu Salzmann, and Pascal Fua. Learning to find good correspondences. In *Proc. IEEE Conf. Comput. Vis. Pattern Recognit.*, pages 2666–2674, 2018
- [54] Jiahui Zhang, Dawei Sun, Zixin Luo, Anbang Yao, Lei Zhou, Tianwei Shen, Yurong Chen, Long Quan, and Hongen Liao. Learning two-view correspondences and geometry using order-aware network. 2019.
- [55] Shihua Zhang and Jiayi Ma. Convmatch: Rethinking network design for two-view correspondence learning. In *Proc. AAAI Conf. Artif. Intell.*, 2023.
- [56] Zhengyou Zhang. Determining the epipolar geometry and its uncertainty: A review. Int. J. Comput. Vis., 27:161–195, 1998.