How word semantics and phonology affect handwriting of Alzheimer's patients: a machine learning based analysis

Nicole D. Cilia^{a,b}, Claudio De Stefano^c, Francesco Fontanella^{c,1}, Sabato Marco Siniscalchi^a

^aDepartment of Computer Engineering, University of Enna "Kore", Italy ^bInstitute for Computing and Information Sciences, Radboud University Nijmegen, The Netherlands ^cDepartment of Electrical and Information Engineering Mathematics, University of Cassino and Southern Lazio, Italy

Abstract

Using kinematic properties of handwriting to support the diagnosis of neurodegenerative usease is a real characterist in the meaning and phonology of words to copy can compromise writing fluency. In this paper, we investigated how word semantics and phonology affect the handwriting of people affected by Alzheimer's disease. To this aim, we used the data from six handwriting tasks, each requiring copying a word belonging to one of the following categories: regular (have a predictable phoneme-grapheme correspondence, e.g., laugh), and non-word (non-meaningful pronounceable letter strings that conform to phoneme-grapheme correspondence, e.g., laugh), and non-word (non-meaningful pronounceable letter strings that conform to phoneme-grapheme correspondence, e.g., laugh), and non-word (non-meaningful pronounceable letter strings that conform to phoneme-grapheme correspondence, e.g., laugh), and non-word (non-meaningful pronounceable letter strings that conform to phoneme-grapheme correspondence, e.g., laugh), and non-word (non-meaningful pronounceable letter strings that conform to phoneme-grapheme correspondence, e.g., laugh), and non-word (non-meaningful pronounceable letter strings that conform to phoneme-grapheme correspondence, e.g., laugh), and non-word (non-meaningful pronounceable letter strings that conform to phoneme-grapheme correspondence, e.g., laugh), and non-word (non-meaningful pronounceable letter strings that conform to phoneme-grapheme correspondence, e.g., laugh), and non-word (non-meaningful pronounceable letter strings that conform to phoneme-grapheme correspondence, e.g., laugh), and non-word (non-meaningful pronounceable letter strings that conform to phoneme-grapheme correspondence, e.g., laugh), and non-word (non-meaningful pronounceable letter strings that conform to phoneme-grapheme correspondence, e.g., laugh), and non-word (non-meaningful pronounceable letter strings that conform to phoneme-grapheme correspondence, e.g., laugh), and non-word (non-meaningful pronounceable letter strings t Using kinematic properties of handwriting to support the diagnosis of neurodegenerative disease is a real challenge: non-invasive detection techniques combined with machine learning approaches promise big steps forward in this research field. In literature, the

brain areas devoted to the control and memorization of the elementary motor sequences used to produce handwritten traces [2]. For example, in the clinical course of AD, dysgraphia occurs both during the initial phase and in the progression of the disease [3]. It follows that handwriting alterations can be used as further evidence of the onset of AD, helping physicians

ple interactions between them. On the other hand, in the last few years, researchers have been interested in applying machine learning (ML) techniques to identify effectively the handwriting peculiarities of AD people. This interest has also been favored by the availability of larger datasets and larger sets of ad-hoc features proposed by experts working on handwriting analysis [6]. In general, the benefit derived from ML techniques is twofold. On the one hand, state-of-the-art ML algorithms typically outperform statistics-based approaches since they are able to better exploit the complex information contained in the data by analyzing the whole set of features used, not just one feature at a time. On the other hand, analyzing the models built by ma-

^{*}Corresponding author

Email addresses: nicoledalia.cilia@unikore.it (Nicole D. Cilia), destefano@unicas.it (Claudio De Stefano), fontanella@unicas.it (Francesco Fontanella), marco.siniscalchi@unikore.it (Sabato Marco Siniscalchi)

chine learning algorithms allows users to identify the subset of relevant features for the prediction task, i.e., those actually useful to distinguish the samples belonging to different classes. For example, feature selection tools can be used to improve classification performance and deepen the analysis of the features that better discriminate the classes of the problem at hand independently from the algorithm used. Then these analyses allow effective extraction of knowledge from the data collected, which can be very useful for domain experts. In the case of handwriting analysis to support the diagnosis of AD, since each feature is related to different aspects of the cognitive skills needed to perform a given handwriting task [2], a machine learning based feature analysis may provide physicians with further hints about the brain damages caused by AD.

Studies based on handwriting analysis have confirmed that different handwriting tasks are characterized by different subsets of relevant features [7, 8]. In [7], we presented some benchmark results achieved on a dataset containing handwriting from 180 participants while performing copy, drawing, and memory tasks; whereas in [8], we used feature selection to characterize the best set of discriminating features for each task category.

Among the handwriting tasks, those requiring the copy of words aim to test people's abilities in repeating complex graphic gestures. These tasks involve semantic memory and consist of two steps: recognizing the word to be copied and recovering the memory plans needed to write that word. Semantic memory refers to our general world knowledge encompassing memory for concepts, facts, and the meanings of words and other symbolic units that constitute formal communication systems such as language or math [9]. Modern psychology views semantic memory as profoundly rooted in sensorimotor experience, abstracted across many episodic memories to highlight the stable characteristics and mute the idiosyncratic ones. Recent neuroscience research has focused on how the brain creates semantic memories and which brain regions are responsible for storing and retrieving semantic knowledge [10].

According to phonology, the words in a language can be regular and irregular. Regular words have a predictable phoneme-grapheme correspondence (e.g., cat); whereas irregular words have atypical phoneme-grapheme correspondences (e.g., laugh). Semantic also introduces Non-words or pseudowords, which are non-meaningful pronounceable letter strings that conform to phoneme-grapheme conversion rules [11]. It has been found that each of these word categories can provide specific information about people's cognitive skills [12], and several studies have investigated how neurodegenerative diseases affect the handwriting of the words belonging to the three above-mentioned word categories [13]. However, most of those studies did not analyze measurable quantities, such as duration, pressure, and velocity, but they were mainly concerned with mistakes made in terms of substitutions, or inversion of letters.

The lack of studies based on the analysis of measurable quantities and the use of machine learning techniques was mainly caused by the lack of an adequate dataset (especially regarding the number of participants) containing tasks involving the copy of words belonging to the above-mentioned categories. More recently, the dataset presented in [7] has allowed us to investigate further the role of different tasks in diagnosing AD.

In [14], we presented a preliminary study in which we investigated how word semantics affects the performance of a ML system in detecting the handwriting of people affected by AD. The rationale of our approach was to use the kinematic and pressure properties of handwriting by using some standard features proposed in the literature to investigate to what extent word semantics affect the handwriting of people affected by AD. The results presented in [14] were obtained on a part of the dataset mentioned above [7], and by using two classification algorithms, namely decision trees and random forests.

The work presented here extends that introduced in [14] along three directions. Starting from a larger number of people recruited for the experiment (99 in the previous study), we included an analysis of the non-regular words. Furthermore, we used more classification schemes and a feature selection technique. Finally, to validate our results, we compared them with those achieved by the state-of-the-art in handwriting analysis and brain imaging. We used the extended work presented here to answer the following questions about the semantic and phonological difference between regular, non-regular, and nonwords: Is there a task that outperforms the others in predicting the person's cognitive status? Among the three categories of words considered, is there one that outperforms the others? Among the features we extracted, are there some that are features that are more relevant than others for all tasks? Or is there a specific subset of features for each word category?

The experimental results confirmed that the feature selection allowed us to improve performance, selecting a different set of features for each type of word, confirming that exploiting different semantic structures can be a good tool for physicians to investigate AD through handwriting analysis.

The rest of the paper is organized as follows: Section 2 discusses the related work. Section 3 describes how the data have been collected and the features extracted. Section 4 describes the experiments we have performed and reports the results we have obtained. Concluding remarks are eventually left to Section 5.

2. Related Work

As mentioned in 1, copying words requires first recognizing the word to be copied and then recovering the memory plans needed to write that word. It is well known that numerous factors affect the recognition of written words. Among these, the frequency of use is relevant: more frequent words are easier to recognize. Another critical factor is word length: shorter words are easier to recognize [15]. Many other factors have specific importance, for example, the age of acquisition (the time the word was learned) or the spelling proximity (each word has a certain degree of similarity with few or many other words in the lexicon). In [16], the authors investigated the impact of these (and other) variables on reading words in adult readers. In addition to words with a lexical value, i.e., having precise semantics, tasks can also consist of words with no lexical value (non-words in the following). Execution in non-word reading is informative of the ability to decode stimuli using the graphemephoneme conversion rules without a lexicon contribution. Also, in this case, the proposed stimulus (word) length plays an important role [17].

The importance of word semantics has also been investigated in children in the developmental age. In the work presented in [18], the authors investigated the interaction between orthographic and morphological processes in meaning activation during reading. To this aim, they asked 80 primary school children to make word category decisions. Results revealed that words were harder to reject as category members when the embedded stem was category-congruent. In [19], the author reviewed the literature on the functional neuroanatomy of developmental dyslexia across languages and writing systems. The review included comparisons of alphabetic languages differing in orthographic depth as well as comparisons across alphabetic, syllabic, and logographic writing systems. It also synthesized the evidence for universal and language-specific effects on dyslexic functional brain activation abnormalities during reading and reading-related tasks.

In the study of neurodegenerative diseases, the choice of different types of words more useful to bring out the symptoms of AD has also assumed importance. Handwriting analysis through machine learning techniques highlighted the diagnostic power of using words with full meaning (regular and nonregular) and non-words. For example, in [12], the author presented a literature review of the research investigating the nature of writing impairment associated with AD. He found that in most studies, words are usually categorized as regular, irregular, and non-words. Orthographically regular words have a predictable phoneme-grapheme correspondence (e.g., cat), whereas irregular words have atypical phoneme-grapheme correspondences (e.g., laugh). Non-words or pseudo-words are non-meaningful pronounceable letter strings that conform to phoneme-grapheme conversion rules and are often used to assess phonological spelling. In [20], the authors proposed a writing test from dictation to 22 patients twice, with an interval of 9-12 months between the tests. They found that agraphic impairment evolved through three phases in patients with AD. The first one is a phase of mild impairment (with a few possible phonologically plausible errors). In the second phase, nonphonological spelling errors predominate, phonologically plausible errors are fewer, and the errors mostly involve irregular words and non-words. The study of [21] investigated handwriting performance on a written and oral spelling task. The authors selected thirty-two words from the English language: twelve regular words, twelve irregular words, and eight nonwords. The study aimed to find logical patterns in spelling deterioration with disease progression. The results suggested that spelling in AD individuals was impaired relative to the healthy control group (HC). Finally, [11] used a written spelling test made up of regular words, non-words, and words with unpredictable orthography. The study aimed to test cognitive deterioration from mild to moderate AD. The authors found little correlation between dysgraphia and dementia severity.

From the brief literature review outlined above, we can argue that most of the previous studies focusing on the handwriting of words belonging to these categories did not analyze measurable quantities such as duration, pressure, velocity, etc., but investigated the mistakes made in terms of substitutions or inversions of letters. To the best of our knowledge, this is the first study in which ML techniques are used to investigate how word semantics affect the handwriting of people affected by AD.

3. Data collection and feature extraction

In the present work, participants were recruited with the support of the geriatric ward, Alzheimer unit, of the "Federico II" hospital in Naples. We considered clinical tests (such as PET, TAC, and enzymatic analyses) and standard cognitive tests (such as MMSE) for the recruitment criteria. For both patients and the control group, we checked whether they were on therapy or not, excluding those who used psychotropic drugs or any other drug that could influence their cognitive abilities. As previously mentioned, the aim of the protocol was to record the dynamics of handwriting in order to investigate whether there are specific features that allow us to distinguish people affected by AD from healthy ones. In the present study, we focus on the frequency of use, length, and lexicality of the selected words. The six tasks considered in the study, namely two tasks of Regular Word (RW), two tasks of non-regular Word (NRW), and two tasks of Non-Word (NW), required people to write each word in the appropriate box. As suggested in [11] and [22], we chose the following words of the Italian language:

- RW: "pane" and "mela" (bread and apple in English);
- NRW: "prosciutto" and "ciliegia" (ham and cherry);
- NW: "taganaccio" and "lonfo" (nonsense words)

RW words represent stimuli with lexical value, in which the age of word acquisition and length are important. On the other hand, NW words highlight the ability to decode stimuli using the grapheme-phoneme conversion rules in the absence of a lexicon contribution. Finally, the stimuli produced by NRW words spur the ability to copy a word representing a stimulus that does not have a perfect match between phoneme and grapheme. Although it may seem that in the Italian language there is almost always full correspondence between grapheme and phoneme, this is not always true. For example, the letter "i" represented by a single grapheme behaves in three different ways: i) it behaves as a vowel phoneme; ii) it behaves as a semiconsonant; iii) it can become a prosthetic "i", that is, it acts as a prosthesis and serves to indicate the palatalization of the previous sound.

The aim of these six tasks is to compare the features extracted from handwriting movements of these six different types of words. We chose the six tasks according to the following criteria:

- (i) The copy tasks of NW allow us to compare the writing variations with regard to the reorganization of a specific motor plan, present or absent in the subject's memory.
- (ii) Tasks need to involve different graphic arrangements, e.g., words with ascenders and/or descendants, allowing us to



Figure 1: Examples of the six tasks performed by a participant.

test fine motor control capabilities. Indeed, the (RWs) have different descender (the "p" of the first word) and ascender traits (the "l" in the second word). The NWs propose the same structure: the first word has descender traits (the "g" in "taganaccio") and the ascender traits in the second one (the "l" and "f" in "lonfo"). Note that the NWs must be built following the synthetic rules of language chosen.

- (iii) Tasks need to involve different pen-ups to analyze air movements, which are typically altered in AD patients.
- (iv) We have chosen to present the tasks by asking the people to copy each word in the appropriate box. Indeed, according to the literature, the box allows the assessment of the spatial organization skills of the patient.

Fig. 1 shows an example of the six tasks performed. To collect the data, we used a graphic tablet to record the movements of the pen used by the examined person in terms of x,y, and z (pressure) coordinates, sampled at a frequency of 200Hz.

3.1. Feature extraction

The features extracted from the available raw data, i.e., (x, y) coordinates, pressure, and timestamps, were calculated on the strokes making up the handwritten traits and then averaged over the entire task. We extracted both static and dynamic features. The former were computed considering the strokes' shape or position; whereas the second were computed on the velocity

profile. Table 1 shows the list of the extracted features. A stroke is defined as the single component making up a hand-written trait, and it is represented by the sequence of points between two consecutive segmentation points. We considered as segmentation points: pen-up, pen-down, and zero-crossing velocity along the y-axis. Since many studies in the literature show significant differences in the motor performance in patients between in-air and on-paper traits [23], each feature was calculated separately for the in-air or on-paper traits. In particular, we extracted three groups of features:

- In-air: the features extracted from the in-air traits (acquired by the system when the pen is lifted from the sheet within the maximum acquisition distance of 3 cm). These movements characterize the planning activity for positioning the pen tip between two successive written traits. Note that in this case the pressure feature (#21 in 1) is not used. These features will be denoted in the following with the letter 'A';
- On-paper: the features extracted from the written traits (during a pen-down and the successive pen-up). These features will be denoted with the letter 'P';
- All: in this case, each sample is represented by a feature vector containing both in-air and on-paper features. Note that in this case, the total number of features is 47 (personal features and pressure are not repeated). The aim is

#	Name	Description	Туре
1	Duration	Time interval between the first and the last points in a stroke	D
2	Start Vertical Position	Vertical start position relative to the lower edge of the active dig- itizer area	S
3	Vertical Size	Difference between the highest and lowest <i>y</i> coordinates of the stroke	S
4	Peak vertical velocity	Maximum value of vertical velocity among the points of the stroke	D
5	Peak vertical acceleration	Maximum value of vertical acceleration among the points of the stroke	D
6	Start horizontal position	Horizontal start position relative to the lower edge of the active tablet area	S
7	Horizontal size	Difference between the highest (rightmost) and lowest (leftmost) <i>x</i> coordinates of the stroke	S
8	Straightness error	It is calculated by estimating the length of the straight line, fit- ting the straight line, estimating the (perpendicular) distances of each point to the fitted line, estimating the standard deviation of the distances and dividing it by the length of the line between beginning and end	D
9	Slant	Direction from the beginning point to the endpoint of the stroke, in radiant	S
10	Loop Surface	Area of the loop enclosed by the previous and the present stroke	S
11	Relative initial slant	Departure of the direction during the first 80 ms to the slant of the entire stroke.	D
12	Relative time to peak vertical velocity	Ratio of the time duration at which the maximum peak velocity occurs (from the start time) to the total duration	D
13	Absolute size	Calculated from the vertical and horizontal sizes	S
14	Average absolute velocity	Average absolute velocity computed across all the samples of the stroke	D
15	Road length	length of a stroke from beginning to end, dimensionless	S
16	Absolute y jerk	The root mean square (RMS) value of the absolute jerk along the vertical direction, across all points of the stroke	D
17	Normalized y jerk	Dimensionless as it is normalized for stroke duration and size	D
18	Absolute jerk	The Root Mean Square (RMS) value of the absolute jerk across all points of the stroke	D
19	Normalized jerk	Dimensionless as it is normalized for stroke duration and size	D
20	Number of peak acceleration points	Number of acceleration peaks both up-going and down-going in the stroke	S
21	Pen pressure	Average pen pressure computed over the points of the stroke	D
22	#strokes	Total number of strokes of the task	S
23	Sex	Participant's gender	Р
24	Age	Participant's age	Р
25	Work	Type of work of the participant (intellectual or manual)	Р
26	Instruction	Participant's education level, expressed in years	Р

Table 1: Feature list. Feature types are: dynamic (D), static (S), and personal (P).

twofold. On one hand, we want to perform a direct comparison between in-air and on-paper features, on the other hand, we want to investigate the interactions between inair and on-paper features. These features will be denoted as "AL".

In order to take into account the differences due to age, education, or work, we have also added the following "personal" features: gender, age, type of work, and level of education. In summary, we used three groups of features, each represented by six tasks, each containing 180 samples represented by the features discussed. In particular, we extracted 26 features (see Table 1) for the on-paper (P), 25 in-air features (A) because pen pressure is not used, and 44 for the category All (AL).

4. Experimental Results

To investigate how word semantics affects the handwriting of people affected by AD and what performance can be achieved by a machine learning based solution on AD detection using handwriting, we implemented the experimental methodology shown in Fig. 1. Starting from the raw handwriting data of the six words (Section 3), we extracted the features detailed in Section 3.1. Afterwards, we used the following ML algorithms to put forth our binary classification task: Random Forest (RF) [24], Decision Tree (DT), Support Vector Machine (SVM) [25], Multilayer Perceptron (MLP) [26]. To test the performance achieved by these classifiers we used a ten-fold cross-validation strategy. Then we performed four sets of experiments:

- (i) In the first set we tested the performance on every single task (in total six tasks) by separately evaluating the contribution to each task of the P, A, and AL features;
- (ii) In the second set, we grouped the six tasks into three groups, each containing two tasks of the same type, namely, regular words (RW), non-regular words (NRW), and non-words (NW). In practice, for each group, each classifier was trained on the samples belonging to the two tasks of a given category.
- (iii) In the third set, we evaluated the classification performance as a result of feature selection. As explained in Section 4.3 we used the Recursive Feature Elimination (RFE) technique.
- (iv) To test the effectiveness of the analysis of handwriting as a tool to support the diagnosis of AD, we compared our

results with those achieved by state-of-the-art approaches using two types of data, namely handwriting and brain images.

The results obtained from these experiments are detailed in the following subsections.

4.1. Single task results

In the first set of experiments, we investigated the performance achieved on each task, by evaluating separately the contribution of the P, A, and AL features. In particular, in this experiment we tried to answer the following question: Is there a task that outperforms the others in the prediction of the cognitive status of the person?

Table 2 shows the results achieved using the four classifiers and the three feature sets considered. From the table 2 we can observe that task #2 (the regular word "mela") outperformed the other tasks with an accuracy of 82.32%, using the A features and the DT classifier. Also for the task #1 we obtained the best classification accuracy (81.21%) with the features A and with the same classifier DT. This result suggests that regular words are more discriminant than the other categories and that the inair movements of people affected by AD are more altered while copying regular words.

As for the non-regular words, we can observe that does not seem to be much difference between the two words. The same did not occur for the non-words. Indeed, "taganaccio" allowed us to obtain a better classification accuracy than "lonfo". That can be explained considering the different lengths of the two words: longer words contain more information. Finally, we can also observe that DT and SVM were the best-performing classifiers.

4.2. Merged task results

In the second set of experiments, we tried to answer the following question: among the three categories of words considered, is there one that outperforms the others? To answer the question, we grouped the six tasks into three groups (RW, NRW, and NW). In practice, each classifier was trained on the samples belonging to the two tasks of the same category. Table 3 summarizes our results.

Again, regular words achieved the best classification accuracy, with the A features reaching an accuracy of 85.08%. Most probably, this result is due to the fact that the motor plan for this kind of word is already present in memory. AD harms the brain area containing this memory and causes alterations in the movements needed to write this type of word. Furthermore, in-air movements are more discriminant than on-paper since while performing on-paper movements, people receive the visual feedback of the ink trace he is writing. This allows AD patients to correct the movements altered by brain harms. Clearly, the same cannot occur with the in-air movements because there is no visual feedback for them. Similar results can also be observed for non-regular words, which although require the execution of more complex motor plans they are still based on the same memory mechanism.

The scenario outlined above does not hold for non-words. Indeed, in this case, the motor plane is not present in memory but must be generated while the person is writing. From table 3, we can see that, in this case, on-paper features achieved the best performance. Most probably, this is due to the fact that brain areas that allow people to generate the motor planes "on demand" are harmed in people affected by AD. It is also worth noticing that the DT achieved the best performance. This result is due to the ability of DTs to use different feature subsets and decision rules at different stages of classification.

Finally, comparing Table 2 (single tasks) and Table 3 (merged tasks), we can observe that in most cases we achieved better results on the merged tasks. This result suggests that movement anomalies of participants with AD while writing words belonging to a given category share common characteristics. Consequently, these shared characteristics allow the training phase on the merged datasets (one per category) to be more effective than that obtained on the single data (one per word).

4.3. Feature selection

In the third set of experiments, we tried to answer the following question: among the features we extracted, are there some that are more relevant than others? To find the features that allow better discrimination between the patients affected by AD and the control group, we used a well-known feature selection technique based on a wrapper evaluation function, named recursive feature elimination (RFE in the following) [27].

RFE performs a greedy search to find the best-performing feature subset based on the backward elimination strategy. Starting from the whole set of available features, the RFE algorithm iteratively creates models. It determines the worst-performing feature at each iteration. Then, it builds the subsequent models with the remaining features until all features are evaluated. If the data contain N features, RFE evaluates N^2 subsets in the worst case. As an evaluation function, we used the accuracy computed using the K-fold cross-validation technique, achieved by using the XGBoost classifier. The accuracy values of the results are shown in Table 4.

From the table we can see that feature selection allowed us to achieve better performances than those achieved using all features (see Table 2). Looking at the table, it is worth noting that the highest performance increment was achieved on the NRW and NW words. In particular, the fourth task with DT achieved the best performance using the on-paper features, reaching an accuracy of 88.97%. This result is of particular importance as decision trees have great explanatory power. The second best performance was achieved on task #5, using the A features with the RF classifier. Finally, the third best performance was achieved on task #6 with AL features and the same classifier.

To answer the specific question of whether, among the features we extracted, some are more important than others, for each task category, in Figure 3 we plotted the histograms showing how many times RFE selected each feature across the two tasks of a given category. Furthermore, to better investigate the interaction between the in-air and on-paper features, we considered only the AL features, i.e., those obtained merging in a

Tool: Trmo	Tool#	# Feature Accuracy (%)				
Task Type	Task#	Туре	DT	RF	SVM	MLP
RW	1	А	81.21	77.9	74.58	70.16
		Р	79.55	79.55	74.58	70.71
		AL	70.16	77.34	71.27	67.4
	2	А	82.32	74.58	74.03	71.82
		Р	74.58	72.92	69.61	71.82
		AL	71.27	71.27	71.82	65.74
NRW	3	А	76.24	79.00	76.24	70.71
		Р	76.24	80.05	80.31	75.69
		AL	76.66	78.88	77.77	68.88
	4	А	79.55	74.58	76.79	74.03
		Р	74.03	75.13	77.34	75.13
		AL	76.79	77.34	80.11	76.24
NW	5	А	77.9	75.13	76.79	70.16
		Р	72.37	75.13	71.27	69.06
		AL	73.48	67.4	77.34	75.13
	3	А	75.13	75.69	79.00	71.82
		Р	75.69	71.27	75.13	72.37
		AL	75.69	78.45	75.13	71.27

Table 2: Single task accuracies. For each task the best result is in bold.
--

Task Type	Task#	Feature	Feature Accuracy		cy (%)	y (%)	
lask Type	1 35 57	Туре	DT	RF	SVM	MLP	
RW	1-2	А	85.08	80.11	75.69	72.92	
		Р	76.1	78.17	76.4	74.92	
		AL	76.4	79.05	79.05	77.28	
NRW	3-4	А	83.97	79.83	79.83	79.28	
		Р	78.46	77.87	79.64	76.4	
		AL	78.76	83.48	82.3	77.87	
NW	5-6	А	80.93	77.9	78.72	74.03	
		Р	84.11	78.52	76.47	77.35	
		AL	82.64	79.41	79.41	76.76	

Table 3: Merged task accuracies. For each group, the best result is in bold.

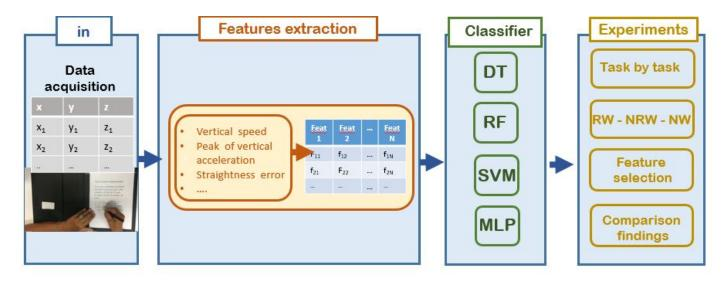


Figure 2: Experimental methodology.

single feature vector in-air and on-paper features (see Section 3.1). All histograms are shown in Fig. 3 and commented in the following.

4.3.1. Regular words

For the regular words (top histogram) we can see that nine features were never selected. This fact confirms that the movement anomalies of participants with AD while writing regular words can be characterized taking into account fewer features than those needed for the other two categories. From the histogram, we can also see that many features were selected only for a single task (ten on-paper and nine in-air). These features represent about 80% of the 24 features selected at least one time (both in-air or on-paper). This result highlights that the movement anomalies of participants with AD while writing the two regular words we considered ("pane" and "mela") are characterized by different features. Actually, this result was unexpected: the two words are both, simple, short, as well as regular. Therefore, we expected that the same features were involved in these tasks. On the contrary, this result confirms that for regular words, the word's specific meaning plays an important role in the cognitive processes involved in the handwriting of this kind of word. The histogram shows that the two words share a few common features: three in-air and two on-paper. However, it is worth noticing that the number of peak acceleration points (feature #20) is shared by both words and feature types. This result confirms that both in-air and on-paper movements of AD patients are characterized by a different number of acceleration peaks while writing regular words. Finally, the histogram also shows that the normalized y jerk (feature #17) is characteristic only for in-air movements.

4.3.2. Non-regular words

The histogram of the non-regular words (middle plot) shows that the number of non-selected features is much less than that of the regular words (five instead of nine). This result suggests

that the movement anomalies of people with AD while writing non-regular words need more features to be characterized with respect to regular words. This result probably depends on the higher complexity of the motor plans of non-regular words with respect to the regular ones. From the histogram, we can also observe that in this case, the features selected for a single task are fourteen and seven, for the in-air and on-paper, respectively (about 68% of the 31 features selected at least once). This value, although lower than that of the regular words (80%, see above), seems to confirm that also for non-regular words, the specific meaning of the word affects significantly the cognitive processes involved in the handwriting of this kind of words. The remaining ten features are shared between the two tasks (ten on-paper and three in-air). Regarding these "shared features", it is interesting noting that most of them are on-paper. This result highlights the importance of on-paper features in discriminating the handwriting of AD patients while writing non-regular words. This trend will be confirmed and discussed below for non-words.

4.3.3. Non-words

From the bottom histogram we can observe that all features except the duration were selected for the non-regular words. This result confirms the trend already seen above, the higher the complexity of the motor plan needed to write a word, the higher the number of features needed to characterize the handwriting of that word. Furthermore, it is worth noting that the only feature not selected is the duration. This means the handwriting of both healthy people and patients is characterized by similar duration, due to the difficulty of writing words for which they don't have a motor plan since they have never seen them before.

From the histogram we can also observe that in this case the most selected feature are the on paper ones (26 out of 40 selected features). Most probably, this is due to the fact that the on-paper features describe movements that are more constrained than the in-air movements because they are constrained

Tock Type	Task#	Feature		Accuracy (%)		
Task Type	1 ask #	Туре	DT	RF	SVM	MLP
RW	1	А	78.81	80.51	77.97	80.51
		Р	80.00	85.19	80.00	79.26
		AL	84.17	86.67	80.00	80.83
	2	А	80.85	82.98	75.53	76.60
		Р	79.41	80.15	77.21	74.26
		AL	78.68	82.35	75.00	77.21
NRW	3	А	86.81	84.03	79.86	79.86
		Р	80.00	78.52	77.78	80.74
		AL	82.26	84.68	77.42	75.81
	4	А	85.71	85.71	76.19	78.57
		Р	88.97	86.76	80.15	79.41
		AL	80.95	84.13	79.37	76.98
NW	5	А	81.94	88.19	80.56	79.86
		Р	77.94	87.50	71.32	72.79
		AL	75.00	84.56	78.68	75.74
	3	А	77.61	82.84	78.36	77.61
		Р	86.81	85.42	77.78	80.56
		AL	84.56	87.50	82.35	80.15

Table 4: Classification results with feature selection. For each task, the best result is in bold.

by the form of the characters or symbol to be drawn. Then these results confirm that healthy people have a higher ability than AD patients to control the on-paper movements while writing non-words. From the histogram we can also observe that 28 features were selected only for a single task (eighteen on-paper and ten in-air). These features represent about 80% of the 34 features selected at least one time. As is the case of regular words, this result confirms that the specific meaning of the word plays an important role in the cognitive processes involved in the handwriting of non-words. Finally, the only feature shared by both words and feature types is age (#24). This result confirms that the way people (both healthy and affected by AD) write non-words is affected by age, and then it must be taken into account to effectively distinguish healthy people from AD patients.

4.4. Comparison findings

Although the main purpose of this study is to investigate how word semantics affects the handwriting of people affected by AD, we also investigated to what extent the three types of words analyzed in this study can be taken into account to implement an effective machine learning based tool to support the diagnosis of AD. To this aim, we compared our performance with those reported in the literature. In order to deepen as much as possible this comparison, we compared our results with those achieved on handwriting data [3] and on brain images [28, 29]. It is worth pointing out that this comparison aims to validate the findings detailed in the previous sections, related to investigating how the handwriting of different word categories, each involving different cognitive skills, is affected by AD. Indeed, we think that this validation goes through the check that the performance achieved by our approach is in line with the state-ofthe-art. We compared the state-of-the-art with our best result,

achieved on task #4, using feature selection on the on-paper features.

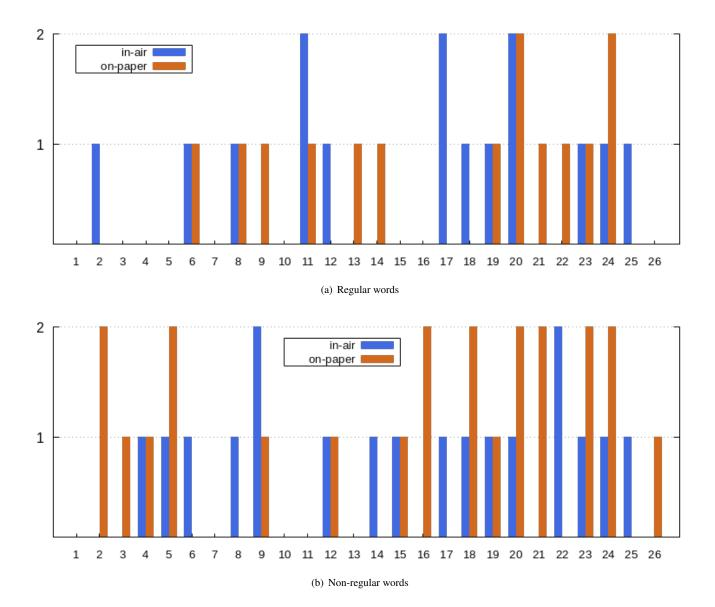
Table 5 compares our results with those achieved on handwriting data. From the table we can observe that two out of the four approaches compared outperform our approach. However, it must be taken into account that the compared results have been achieved on a small dataset; this makes it difficult to perform a fair comparison with our results (achieved on a dataset containing data from 180 participants). Furthermore, it is worth pointing out that, although lower (about 3%), our performance is close to that of the best-performing handwriting approach (Muller et al. [30]).

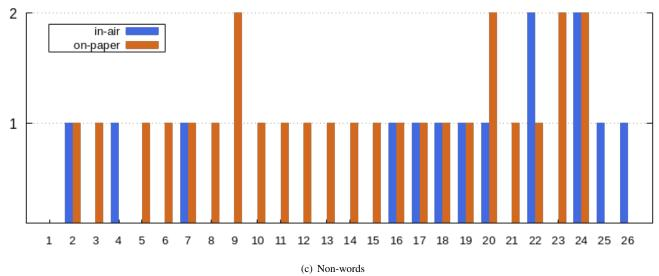
Table 6 shows the comparison of our results with those achieved on neuroimaging. From the table we can see that our approach achieved a performance similar to those achieved by Abrol et al. [31], whereas outperformed the other ones. However, it must be taken into account that these results have been achieved using deep learning based approaches or using different sources of data [31]. The first provides models that are very difficult to interpret, whereas the second has the problem that some of the data required could not be available.

Then we can conclude by stating that this comparison validates our results in the sense mentioned above: the performance of our approach is in line with that of the state-of-the-art.

5. Conclusions

This paper presents the results of a study in which six handwriting tasks have been considered for supporting the diagnosis of AD. These tasks require copying regular words, non-regular words, and non-words. These words represent stimuli with different lexical values (semantics). Our research started from the analysis of the studies conducted on children with different





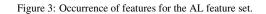


Table 5: Comparison results with handwriting results.							
Year, authors	Tasks	Participants	Classifier	Accuracy (%)			
Garre-Olmo et al. [32]	Sentence writing	40	Discrimi- nant Analysis	82.7			
Garre-Olmo et al. [32]	Figure drawing	40	Discrimi- nant Analysis	92.3			
Muller et al. [30]	Figure copying	40	Logistic regression	92.5			
Muller et al. [33]	Clock drawing test	40	Logistic regression	87.2			
Our approach		174	Random Forest	89.0			

Table 6: Comparison results with neuroimaging.								
Year, authors	Neuroimag- ing modality	Participants	Classifier	Acc. (%)				
Abrol et al. [31]	MRI	394	ResNet	89.3				
Lin et al. [34]	MRI + PET	302	Lasso	84.7				
Bae et al. [35]	MRI	2490	CNN	82.4				
Pan et al. [36]	PET	479	CNN	83.0				
Our approach		174	Random Forest	89.0				

developmental disorders, which demonstrated that the type of word can influence the motor plane needed to write it. We used an innovative approach based on machine learning to investigate how phonology and semantics of words affect the handwriting of people affected. To this aim, we used four wellknown and widely-used classifiers and feature selection.

The experimental results showed that regular words are more discriminant than the other categories and that the in-air movements of people affected by AD are more altered while copying these kinds of words.

The experimental results also demonstrated the effectiveness of feature selection in improving the performance achieved using the whole set of features extracted, especially for nonregular and non-words. The feature selection results highlighted the importance of on-paper features in discriminating the handwriting of AD patients while writing non-regular words and non-words. This result confirms that AD harms the brain areas devoted to processing the visual feedback provided by the ink trace and consequently correct the running motor plane already. This effect is particularly accentuated for non-regular words and non-words since, in these cases, the recognition of the word and the subsequent recovery of the motor plan requires a greater cognitive effort than for regular words, for which the grapheme-phoneme correspondence allows performing the task with less cognitive effort.

Finally, we compared our results with those achieved on handwriting data and on brain images to investigate the effectiveness of our machine learning approach in discriminating AD patients. The comparison showed that our results are in line with those of the state-of-the-art, validating the above-discussed findings.

References

- [1] L. A. Shapiro, Embodied Cognition, New York: Routledge, 2010.
- [2] D. Impedovo, G. Pirlo, Online Handwriting Analysis for the Assessment of Alzheimer's Disease and Parkinson's Disease: Overview and Experimental Investigation, World Scientific, 19, Ch. 7, pp. 113–128.
- [3] D. Impedovo, G. Pirlo, Dynamic handwriting analysis for the assessment of neurodegenerative diseases: a pattern recognition perspective, IEEE Reviews in Biomedical Engineering (2018) 1–13.
- [4] J. A. R. Nicoll, G. R. Buckland, C. H. Harrison, A. Page, S. Harris, S. Love, J. W. Neal, C. Holmes, D. Boche, Persistent neuropathological effects 14 years following amyloid-β immunization in Alzheimer's disease, Brain 142 (7) (2019) 2113–2126.
- [5] P. Drotár, J. Mekyska, I. Rektorová, L. Masarová, Z. Smékal, M. Faúndez-Zanuy, Evaluation of handwriting kinematics and pressure for differential diagnosis of parkinson's disease, Artificial Intelligence in Medicine 67 (2016) 39–46.
- [6] N. D. Cilia, C. De Stefano, F. Fontanella, A. Scotto di Freca, An experimental protocol to support cognitive impairment diagnosis by using handwriting analysis, Procedia Computer Science 141 (2018) 466 – 471.
- [7] N. D. Cilia, G. De Gregorio, C. De Stefano, F. Fontanella, A. Marcelli, A. Parziale, Diagnosing alzheimer's disease from on-line handwriting: A novel dataset and performance benchmarking, Engineering Applications of Artificial Intelligence 111 (2022) 104822.
- [8] N. D. Cilia, C. De Stefano, F. Fontanella, A. S. D. Freca, Feature selection as a tool to support the diagnosis of cognitive impairments through handwriting analysis, IEEE Access 9 (2021) 78226–78240.
- [9] K. McRae, M. N. Jones, Semantic memory., In The Oxford handbook of cognitive psychology. Edited by D. Reisberg (2013) 206–216.
- [10] A. A. Kumar, Semantic memory: A review of methods, models, and current challenges, Psychonomic Bulletin & Review 28 (2021) 40–80.

- [11] C. Luzzatti, M. Laiacona, D. Agazzi, Multiple patterns of writing disorders in dementia of the alzheimer-type and their evolution, Neuropsychologia 41 (7) (2003) 759–772.
- [12] G. Vessio, Dynamic handwriting analysis for neurodegenerative disease assessment: A literary review, Applied Sciences 9 (21) (2019).
- [13] R. Kolinsky, M. Tossonian, Phonological and orthographic processing in basic literacy adults and dyslexic children, Springer, 2022.
- [14] N. D. Cilia, C. De Stefano, F. Fontanella, A. S. di Freca, How word choice affects cognitive impairment detection by handwriting analysis: A preliminary study, in: F. Cicirelli, A. Guerrieri, C. Pizzuti, A. Socievole, G. Spezzano, A. Vinci (Eds.), Artificial Life and Evolutionary Computation, Springer International Publishing, Cham, 2020, pp. 113–123.
- [15] B. Weekes, Differential effects of number of letters on word and nonword naming latency, The Quarterly Journal of Experimental Psychology 50 (A) (1997) 439–456.
- [16] L. Barca, C. Burani, L. Arduino, Word naming times and psycholinguistic norms for italian nouns, Behavior Research Methods, Instruments, & Computers 34 (2002) 424–434.
- [17] P. Zoccolotti, M. D. Luca, G. D. Filippo, A. Judica, D. Spinelli, Prova di lettura di parole e non parole, Roma: IRCCS Fondazione Santa Lucia (2005).
- [18] J. Hasenäcker, O. Solaja, D. Crepaldi, Does morphological structure modulate access to embedded word meaning in child readers?, Memory & Cognition 49 (7) (2021) 1334–1347.
- [19] F. Richlan, The functional neuroanatomy of developmental dyslexia across languages and writing systems, Frontiers in Psychology 11 (2020) 155.
- [20] H. Platel, J. Lambert, F. Eustache, B. Cadet, M. Dary, F. Viader, B. Lechevalier, Characteristics and evolution of writing impairment in alzheimer's disease, Neuropsychologia 31 (11) (1993) 1147–58.
- [21] S. Pestell, M. F. Shanks, J. Warrington, A. Venneri, Quality of spelling breakdown in alzheimer's disease is independent of disease progression, Journal of Clinical and Experimental Neuropsychology 22 (5) (2000) 599–612.
- [22] H. Platel, J. Lambert, F. Eustache, B. Cadet, M. Dary, F. Viader, B. Lechevalier, Characteristics and evolution of writing impairmant in alzheimer's disease, Neuropsychologia 31 (11) (1993) 1147–1158.
- [23] D. Impedovo, G. Pirlo, Dynamic handwriting analysis for the assessment of neurodegenerative diseases: A pattern recognition perspective, IEEE Reviews in Biomedical Engineering 12 (2019) 209–220.
- [24] L. Breiman, Random forests, Machine Learning 45 (1) (2001) 5-32.
- [25] S. S. Keerthi, C.-J. Lin, Asymptotic behaviors of support vector machines with gaussian kernel, Neural Computation 15 (7) (2003) 1667–1689.
- [26] D. E. Rumelhart, G. E. Hinton, R. J. Williams, Learning representations by back-propagating errors, Nature 323 (9) (1986) 533–536.
- [27] I. Guyon, A. Elisseeff, An introduction to variable and feature selection, J. Mach. Learn. Res. 3 (2003) 1157–1182.
- [28] M. A. Ebrahimighahnavieh, S. Luo, R. Chiong, Deep learning to detect alzheimer's disease from neuroimaging: A systematic literature review, Computer Methods and Programs in Biomedicine 187 (2020) 105242.
- [29] P. Goyal, R. Rani, K. Singh, State-of-the-art machine learning techniques for diagnosis of alzheimer's disease from mr-images: A systematic review, Archives of Computational Methods in Engineering (2021) 1–44.
- [30] S. Müller, O. Preische, P. Heymann, U. Elbing, C. Laske, Increased diagnostic accuracy of digital vs. conventional clock drawing test for discrimination of patients in the early course of alzheimer's disease from cognitively healthy individuals, Frontiers in aging neuroscience 9 (2017) 101.
- [31] A. Abrol, M. Bhattarai, A. Fedorov, Y. Du, S. Plis, V. Calhoun, A. D. N. Initiative, et al., Deep residual learning for neuroimaging: an application to predict progression to alzheimer's disease, Journal of neuroscience methods 339 (2020) 108701.
- [32] J. Garre-Olmo, M. Faúndez-Zanuy, K. López-de Ipiña, L. Calvó-Perxas, O. Turró-Garriga, Kinematic and pressure features of handwriting and drawing: preliminary results between patients with mild cognitive impairment, alzheimer disease and healthy controls, Current Alzheimer research 14 (9) (2017) 960–968.
- [33] S. Müller, O. Preische, P. Heymann, U. Elbing, C. Laske, Diagnostic value of a tablet-based drawing task for discrimination of patients in the early course of alzheimer's disease from healthy individuals, Journal of Alzheimer's Disease 55 (4) (2017) 1463–1469.

- [34] W. Lin, Q. Gao, J. Yuan, Z. Chen, C. Feng, W. Chen, M. Du, T. Tong, Predicting alzheimer's disease conversion from mild cognitive impairment using an extreme learning machine-based grading method with multimodal data, Frontiers in aging neuroscience 12 (2020) 77.
- [35] J. Bae, J. Stocks, A. Heywood, Y. Jung, L. Jenkins, V. Hill, A. Katsaggelos, K. Popuri, H. Rosen, M. F. Beg, et al., Transfer learning for predicting conversion from mild cognitive impairment to dementia of alzheimer's type based on a three-dimensional convolutional neural network, Neurobiology of aging 99 (2021) 53–64.
- [36] X. Pan, T.-L. Phan, M. Adel, C. Fossati, T. Gaidon, J. Wojak, E. Guedj, Multi-view separable pyramid network for ad prediction at mci stage by 18 f-fdg brain pet imaging, IEEE Transactions on Medical Imaging 40 (1) (2020) 81–92.