Editors handle their collaborators' submissions despite explicit policies

Fengyuan Liu^{1,2}, Bedoor AlShebli^{3*}, and Talal Rahwan^{1*}

¹Computer Science, Science Division, New York University Abu Dhabi, UAE ²Courant Institute of Mathematical Sciences, New York University, New York, NY 10012, USA ³Social Science Division, New York University Abu Dhabi, UAE

*Joint corresponding authors. E-mails: talal.rahwan@nyu.edu; bedoor@nyu.edu

Abstract

Editors are crucial to the integrity of the scientific publishing process, yet they themselves could face conflicts of interest (COIs), whereby their personal interests interfere with their editorial duties. One such COI stems from the fact that, apart from a few exceptions, the vast majority of editors are research-active scientists with many collaborators. Each such editor could potentially handle submissions from their recent collaborators, allowing the editor to use their power, consciously or otherwise, to treat such submissions favourably, thereby jeopardizing the integrity of the editorial decision. Naturally, a number of policies have been put in place to govern such COI, but their effectiveness remains unknown. We fill this gap by analyzing half a million papers handled by 60,000 different editors and published in 500 journals by six publishers, namely Frontiers, Hindawi, IEEE, MDPI, PLOS, and PNAS. We find numerous papers handled by editors who collaborated recently with the authors; this happens despite policies explicitly prohibiting such behavior. Overall, nearly 3% of journals have a COI rate > 10%, and nearly half of them have a COI rate $\geq 2\%$. Moreover, leveraging three quasi-experiments, we find that COI policies have a limited, if any, effect on regulating this phenomenon. Finally, we find that editors are faster to accept submissions from their collaborators, raising the possibility of favoritism. These findings highlight the need for policy reform to assure the scientific community that all submissions are treated equally.

Introduction

Academic editors play a crucial role in the scientific community as gatekeepers who ensure the integrity and reliability of published research [1]. Apart from very few exceptions (e.g., professional editors of *Cell*, *Nature* and *Science*), the vast majority of those who serve as editors do so as a community service while focusing on their primary role as research-active scientists. This could lead to conflicts of interest (COIs), i.e., situations where the editors' private interests interfere with their editorial duties. For instance, some editors may coerce authors to cite their own work [2], or engage in extreme cases of self-publishing [3, 4]. Moreover, undisclosed COIs stemming from personal connections could lead to the retraction of scientific articles [5]. All these situations illustrate how editors could potentially compromise the integrity of the editorial decision. Naturally, a number of policies have been put in place to govern such COIs [6, 7, 8, 9].

In this study, we focus on a particular type of COI that all research-active editors could face—handling submissions authored by their recent collaborators. According to the Council of Science Editors, a COI arises when an editor handles a submission (co)authored by a person with whom they collaborated recently [6]. In principle, editors could handle such submissions favourably, e.g., by expediting their review process. Despite the self-evident need for policies that govern this type of COI, the degree to which such policies are being enforced remains unclear. To date, there are very few quantitative studies on policies governing editors' COI, and these studies often focus on understanding the prevalence of such policies, rather than their impact, and are restricted to medical journals [10, 11, 12, 13]. Here, to understand the impact of such policies and the degree to which they are being enforced, we compile a dataset of half a million papers along with their handling editors from six different publishers, namely, Frontiers, Hindawi, IEEE, MDPI, PLOS, and PNAS. By doing so, we provide much needed evidence to inform the development of and implementation of COI policies [14].

Results

When it comes to handling the aforementioned type of COI, the six publishers differ in two ways. The first difference is how editors are expected to act in such cases. Apart from Frontiers, all publishers explicitly state that editors should recuse themselves from handling papers with such COI [15, 16, 17, 18, 19, 20]. The second difference is whether and how "recent collaboration" is defined. In particular, when a manuscript is received at time t_1 , and an author of that manuscript has previously collaborated with an editor at time

 t_2 , then publishers differ in the way they assess $\Delta = (t_1 - t_2)$ to determine whether the collaboration is deemed recent. For instance, according to PNAS, a COI arises when an editor has collaborated with any author during the 48 months that precede the submission, i.e., when $\Delta \leq 48m$ [15]. In contrast, Frontiers, MPDI, and PLOS consider the threshold to be 24m, 36m, and 60m, respectively [16, 17, 18]. As for the two remaining publishers in our dataset, Hindawi does not provide an explicit definition of what counts as a recent collaboration [19], while the COI policies of IEEE do not mention such COI explicitly [20, 21]; see Supplementary Note for more details.

With these policies in mind, we analyze the rate at which editors handle papers submitted by their recent collaborators to understand the degree to which COI policies are enforced. Moreover, we analyze the time spent between the submission and acceptance of papers to determine whether editors are faster to accept those submitted by their recent collaborators.

Editors often handle their collaborators' submissions

Since the publishers define recent collaborations using different thresholds, ranging from 24m to 60m, we consider all thresholds when quantifying the percentage of papers with COI. The results corresponding to $\Delta \leq 48m$ are reported in the main article, while those corresponding to $\Delta \leq 24m$, $\Delta \leq 36m$ and $\Delta \leq 60m$ are reported in the supplementary materials, showing broadly similar patterns.

Fig. 1a shows that the COI rate varies greatly across publishers and journals. Starting with publishers, PNAS tops the chart with 10.5% of papers involving a COI, followed by Frontiers (5.9%) and PLOS (4.6%). As for the journals, seven of them have a COI rate > 10%, namely PLOS Medicine (17%), Journal of Fungi (14%), PLOS Neglected Tropical Diseases (13%), Frontiers in Neuroinformatics (13%), Frontiers in Pediatrics (13%), Toxins (11%), and PNAS (10.5%); all these journals are ranked in the first quartile (Q1) in their respective disciplines. Overall, nearly 3% of journals have a COI rate \geq 10%, and nearly half of them have a COI rate \geq 2%.

To determine whether the COI rate varies with the editor's characteristics, we use a binary gender classifier commonly used in the literature [4, 22, 23]. This reveals that men are more likely to handle submissions from their recent collaborators compared to women (Fig. 1b). As for the editor's affiliation, we find that the probability of handling papers with COI increases with affiliation rank (Fig. 1c). Finally, we find that editors differ across disciplines in their tendency to handle such papers. Specifically, the COI rates in Biology, Chemistry, and Medicine reach nearly 5%, while Engineering has the lowest rate of just

over 2% (Fig. 1d). Overall, we find more papers with COI in the natural sciences (4.5%) than those in the social sciences (3.8%), humanities (3.5%), and applied sciences (2.4%).

Policies fail to eliminate papers with COI

The high COI rate that we have observed is particularly alarming, especially since five out of the six publishers explicitly prohibit editors from handling papers with COI. Despite this finding, it remains unclear whether these policies have any effect at all. In other words, what COI rate do we expect to see in the absence of these policies?

Answering this counterfactual question based on observational data alone is challenging, since we cannot observe a parallel universe in which the COI policies were never introduced. Nevertheless, we are able to estimate the policies' effect by leveraging three quasi-experiments whereby certain changes were introduced to the COI policies of PNAS and PLOS at different points in time. Based on this, we set out to compare editors' behaviour before vs. after the changes were introduced.

More specifically, in all three cases of policy change, the scope of papers considered to have COI was broadened. To put it differently, certain behavior that was considered acceptable by the publisher became prohibited as per the new policy. The first policy change that we analyze (Case 1) took place in July 2011, when PNAS introduced a COI policy, prohibiting editors from handling submissions by authors with whom they collaborated during the past 24 months. Importantly, no such policy existed prior to that date. The second policy change that we analyze (Case 2) took place in January 2014, when PNAS updated its COI policy by modifying its definition of "recent collaboration" from the past 24 months to the past 48 months. The third and final policy change (Case 3) took place in May 2015, when PLOS introduced a COI policy, prohibiting editors from handling submissions by authors during the past 60 months; no such policy existed in PLOS prior to that date. See supplementary materials for more details regarding these policy changes.

We start by visualizing the percentage of papers with COI that were submitted around the month in which the policy change took place (Fig. 2a to 2c). To estimate the effect of the policy change, we use a regression discontinuity in time (RDiT) design, a method commonly used in the Social Sciences to study the treatment effect in quasi-experiments [24, 25, 26]. Based on this, we estimate that in Case 1, after PNAS prohibited editors from handling submissions by any collaborators from the past 24 months, the number of papers with such COI decreased from 10.32% to 8.49% (p = 0.029). Moreover, the percentage

of papers with such COI continued to decrease by about 0.5% per year during the five-year period that followed the policy change (p < 0.001). Still, it is worth noting that papers with COI persisted despite the explicit policy prohibiting such papers, as evidenced by the fact that the COI rate did not drop to zero after the policy change. This finding clearly indicates that the policy in question was not enforced. In the other two cases, we found no evidence that the policies had any effect on the COI rate; see Table S1 for regression estimates. Together, our findings suggest that COI policies, if not enforced, have limited effect on editors' tendency to handle submissions by their collaborators.

As is the case with any observational study, an RDiT design, such as ours, comes with some intrinsic limitations that should be carefully considered. Firstly, there is often a need to expand the window (i.e., the period before and after the treatment) in order to obtain sufficient statistical power [27]. However, by expanding the window, it becomes harder to attribute any observed change to the treatment in question. One way to alleviate this issue is to perform a sensitivity analysis while varying the window size. Accordingly, we adopt alternative specifications where the bandwidth around the cutoff date is varied; this yields similar results (Table S2).

Secondly, the observed change (or lack thereof) in the outcome around the treatment time could be attributed to other events that coincide with the treatment. To rule out this possibility, we use a negative control group for each of the three policy changes. These groups consist of papers whose author(s) collaborated with the handling editor, but the collaboration fell outside the range specified by the policy in question. Fig. 2d to 2f depicts the control groups of Cases 1 to 3, respectively. In Case 1, for example, the treatment group (Fig. 2a) involves collaborations within the past 24 months, while the control groups (Fig. 2d) involves those within the past 25 to 48 months. Hence, the treatment and control groups are influenced by the same exogenous factors (if any) apart from the policy change, while the latter applies only to the treatment group. Now if the observed pattern around the cutoff date in the treatment group is attributed (at least partially) to the policy change, we would expect to see a different pattern in the control group. However, both groups differ only in Case 1 (see Table S1), confirming that the decrease in COI rate in Case 1 is indeed due to policy change, and that the policy did not have any effect on the COI rate in Case 2 and 3. Together, these findings suggest that, at least in some cases, the policy has no detectable impact, and even when it does, the policy is insufficient to fully deter editors from handling the papers of their recent collaborators.

Editors are faster to accept papers with COI

Having established that papers with COI are common, we now investigate whether they differ from other papers in terms of the time spent between submission and acceptance. Scientists would clearly benefit from getting their manuscript accepted earlier. This is because the vast majority of them are funded for a fixed period of time or are constantly evaluated, implying that an earlier acceptance could allow the research carried out during the funded period to be published in time before their evaluation [28].

Past studies suggest that reviewing a paper takes an average of five hours, but authors could wait for months or even years before hearing back from editors [29]. This implies that any observed difference in the time spent under review is not primarily due to differences in the effort required from the reviewers. Rather, other factors play a significant role, such as whether the editors prioritize the paper, whether they reach out to responsive reviewers, and whether they constantly follow up with the reviewers. Additionally, editors have the liberty to reach out to reviewers who are likely to give favorable comments, or even override reviewers' requests to revise the manuscript [30].

Against this background, we compare the papers with and without COI in terms of their acceptance delay, i.e., the number of days spent between submission and acceptance, while accounting for the temporal and cross-sectional variation in acceptance delay. More specifically, for each paper p, published in journal j and year y, we compute the relative acceptance delay (RAD), measured as the difference in acceptance delay between p and the average paper published in j in year y.

As can be seen in Fig. 3a, papers with COI have a shorter RAD than those without. In particular, the RAD of papers without COI is normally distributed around 0 (mean: 1.56, standard deviation: 64.74), whereas the RAD of papers with COI has two modes, with one of them roughly around 0 and the other around -43. Such a bimodal distribution suggests that papers with COI consist of two distinct subpopulations, with one being handled at the usual pace (i.e., just like papers without COI), and the other being handled faster.

Finally, we explore whether those who have a stronger relationship with the editor get their submissions accepted faster than those with a weaker relationship. To this end, for each submission, we calculate the percentage of authors who have recently collaborated with the editor. As can be seen in Fig. 3b, the greater the percentage, the shorter the RAD. Another way to examine the strength of the relationship between an author and an editor is to consider the team size of their prior collaboration. Intuitively, if an author has collaborated with the editor as part of a smaller team (e.g., involving, say, three members), then the author-

editor relationship is likely to be stronger than if they were part of a larger team (e.g., involving, say, 20 members). As can be seen in Fig. 3c, the smaller the team size, the shorter the RAD. These findings suggest that authors with a stronger connection to the editor experience shorter delays between the submission and acceptance of their manuscripts.

Discussions

In this study, we demonstrated that editors often handle papers from their recent collaborators. Those who are male, affiliated with a highly ranked affiliation, or conduct research in the natural sciences are more likely to engage in such behavior. More surprisingly, such papers persist despite explicit policies prohibiting them. Leveraging three cases of policy change as quasi-experiments, we found that COI policies, without being enforced, only have a limited, if any, effect on regulating the editors' behavior. Lastly, we demonstrated that these papers are accepted faster, especially when the authors have a strong relationship with the editor, raising the possibility of favoritism.

Our study comes with limitations, since we infer collaborations using publication records. While coauthored papers necessarily indicate scientific collaboration, not all collaborations results in publications. Therefore, papers with COI might be more prevalent than what we have demonstrated. Additionally, future studies should consider other types of COI that are explicitly mentioned in the publishers' policies. Examples include situations where an author of the manuscript under consideration has previously written a grant proposal with the editor, or where an author has previous been a member of the editor's research lab, either as a PhD student or as a postdoc. Indeed, traces of such relationships may already be encoded in our dataset: if two people apply for a grant together, or work together in the same lab, then they are likely to have co-authored a paper together. That being said, additional datasets of grant proposals and mentor-mentee relationships would provide more insights into this form of COI.

Although the term "conflict of interest" implies that editors who handle submissions by their recent collaborators have a private interest in doing so, some editors may actually solicit high quality papers from their collaborators to for the benefit of the journal rather than for their personal interests. Past research has shown evidence that papers with personal or institutional ties to the editors accumulate more citations compared to other papers, suggesting that the editors' network could potentially boost the journal [31, 32]. Still, regardless of whether editors use their personal connections to attract submissions, they should avoid handling such submissions to comply with current COI policies.

Our findings beg the question of how to best govern this COI. Some argue that one should not aim to eliminate COIs since they are "an intrinsic component" of existing as a human being [12], and some believe that non-financial COI is "nebulous and unquantifiable" [14]. However, just because everyone has competing interests does not mean they should go unchecked. As we have demonstrated, it is feasible to monitor and quantify at least certain types of COI, using existing digital records of publications, collaborations, and other scientific activities. Managing conflicts of interest, such as the one discussed in this paper, would assure the scientific community that all submissions are treated equally.

References

- Siler, K., Lee, K. & Bero, L. Measuring the effectiveness of scientific gatekeeping. Proceedings of the National Academy of Sciences 112, 360–365 (2015).
- [2] Van Noorden, R. Highly cited researcher banned from journal board for citation abuse. <u>Nature</u> 578, 200–202 (2020).
- [3] Schiermeier, Q. Self-publishing editor set to retire. Nature 456, 432–433 (2008).
- [4] Liu, F., Holme, P., Chiesa, M., AlShebli, B. & Rahwan, T. Gender inequality and self-publication are common among academic editors. Nature Human Behaviour 1–12 (2023).
- [5] Oransky, I. White house official banned from publishing in PNAS following retraction. Retraction Watch (2022). Accessed March 16, 2023.
- [6] CSE's White Paper on Promoting Integrity in Scientific Journal Publications. http://www.councilscienceeditors.org/wp-content/uploads/entire_whitepaper.pdf, Council of Science Editors (2012). Accessed August 04, 2022 (WayBack Machine).
- [7] Editorial board participation. COPE, https://publicationethics.org/resources/guidelines/editorialboard-participation. Accessed May 8, 2023.
- [8] Disclosure of Financial and Non-Financial Relationships and Activities, and Conflicts of Interest. ICMJE, https://www.icmje.org/recommendations/browse/roles-and-responsibilities/authorresponsibilities_conflicts-of-interest.html. Accessed April 10, 2023.

- [9] Conflict of interest peer-reviewed medical journals. World in Association of Mecial **Editors** (2009).URL https://www.wame.org/ conflict-of-interest-in-peer-reviewed-medical-journals. Accessed March 16, 2023.
- [10] Haivas, I., Schroter, S., Waechter, F. & Smith, R. Editors' declaration of their own conflicts of interest. CMAJ 171, 475–476 (2004).
- [11] Bosch, X., Pericas, J. M., Hernandez, C. & Doti, P. Financial, nonfinancial and editors' conflicts of interest in high-impact biomedical journals. <u>European journal of clinical investigation</u> 43, 660–667 (2013).
- [12] Faggion Jr, C. M. Watching the watchers: A report on the disclosure of potential conflicts of interest by editors and editorial board members of dental journals. <u>European Journal of Oral Sciences</u> 129, e12823 (2021).
- [13] Smith, E., Potvin, M.-J. & Williams-Jones, B. Accessibility and transparency of editor conflicts of interest policy instruments in medical journals. Journal of Medical Ethics 38, 679–684 (2012).
- [14] PLOS Medicine Editors, making sense of non-financial competing interests. <u>PLOS Medicine</u> 5, e199 (2008).
- [15] Editorial and journal policies. PNAS Author Center, https://www.pnas.org/author-center/editorialand-journal-policies. Accessed April 26, 2023.
- [16] Policies and publication ethics. Frontiers, https://www.frontiersin.org/guidelines/policies-andpublication-ethics. Accessed March 15, 2023.
- [17] Research and publication ethics. MDPI, https://www.mdpi.com/ethics. Accessed April 25, 2023.
- [18] Competing interests. PLOS One, https://journals.plos.org/plosone/s/competing-interests. Accessed April 12, 2023.
- [19] Publication ethics. https://www.hindawi.com/publish-research/authors/publication-ethics/. Accessed April 12, 2023.

- [20] IEEE policies. The Institute of Electrical and Electronics Engineers, Inc., New York, N.Y., https://www.ieee.org/content/dam/ieee-org/about/corporate/ieee-policies.pdf (2023). URL https://www.ieee.org/content/dam/ieee-org/ieee/web/org/about/ corporate/ieee-policies.pdf. Accessed April 28, 2023.
- [21] IEEE publication services and products board operations manual 2023. IEEE Publications, Piscataway, NJ, https://pspb.ieee.org/images/files/PSPB/opsmanual.pdf (2023). URL https://pspb. ieee.org/images/files/PSPB/opsmanual.pdf. Accessed April 28, 2023.
- [22] AlShebli, B. K., Rahwan, T. & Woon, W. L. The preeminence of ethnic diversity in scientific collaboration. Nature communications 9, 5163 (2018).
- [23] Huang, J., Gates, A. J., Sinatra, R. & Barabási, A.-L. Historical comparison of gender inequality in scientific careers across countries and disciplines. <u>Proceedings of the National Academy of Sciences</u> 117, 4609–4616 (2020).
- [24] Imbens, G. W. & Lemieux, T. Regression discontinuity designs: A guide to practice. Journal of Econometrics 142, 615–635 (2008).
- [25] Anderson, M. L. Subways, strikes, and slowdowns: The impacts of public transit on traffic congestion. American Economic Review 104, 2763–2796 (2014).
- [26] Reny, T. T. & Newman, B. J. The opinion-mobilizing effect of social protest against police violence: Evidence from the 2020 george floyd protests. <u>American Political Science Review</u> 115, 1499–1507 (2021).
- [27] Hausman, C. & Rapson, D. S. Regression discontinuity in time: Considerations for empirical applications. Annual Review of Resource Economics 10, 533–552 (2018).
- [28] Bilalli, B., Munir, R. F. & Abelló, A. A framework for assessing the peer review duration of journals: Case study in computer science. Scientometrics 126, 545–563 (2021).
- [29] Ware, M. & Mabe, M. The STM report: An overview of scientific and scholarly journal publishing (2015).

- [30] Gans, J. S. & Shepherd, G. B. How are the mighty fallen: Rejected classic articles by leading economists. Journal of Economic Perspectives 8, 165–179 (1994).
- [31] Brogaard, J., Engelberg, J. & Parsons, C. A. Networks and productivity: Causal evidence from editor rotations. Journal of Financial Economics 111, 251–270 (2014).
- [32] Medoff, M. H. Editorial favoritism in economics? Southern Economic Journal 70, 425–434 (2003).
- [33] PNAS Conflict of Interest Policy. http://www.pnas.org/misc/coi.shtml. Accessed May 11, 2008 (Way-Back Machine).
- [34] Information for Authors, PNAS. http://www.pnas.org/site/misc/iforc.shtml. Accessed May 11, 2009 (WayBack Machine).
- [35] Information for Authors, PNAS. http://www.pnas.org/site/misc/iforc.shtml. Accessed September 18, 2011 (WayBack Machine).
- [36] Editorial Policies, PNAS. http://www.pnas.org/site/authors/journal.xhtml. Accessed April 19, 2014 (WayBack Machine).
- [37] Editorial and Journal Policies, PNAS Author Center. https://www.pnas.org/authors/editorial-andjournal-policies. Accessed July 22, 2020 (WayBack Machine).
- [38] Competing Interests Policy, PLOS Biology. http://www.plosbiology.org/static/competing.action. Accessed May 19, 2009 (WayBack Machine).
- [39] PLOS Policy on Declaration and Evaluation of Competing Interests, PLOS Biology. http://www.plosbiology.org:80/static/competing.action. Accessed September 20, 2009 (WayBack Machine).
- [40] Competing Interests, PLOS Biology. https://journals.plos.org/plosbiology/s/competing-interests. Accessed May 11, 2015 (WayBack Machine).

Acknowledgments

F.L. is supported by the New York University Abu Dhabi Global PhD Student Fellowship. The support and resources from the High Performance Computing Center at New York University Abu Dhabi are gratefully

acknowledged.

Data and code availability

The anonymized data and all custom code used to analyze those data will be shared upon publication.

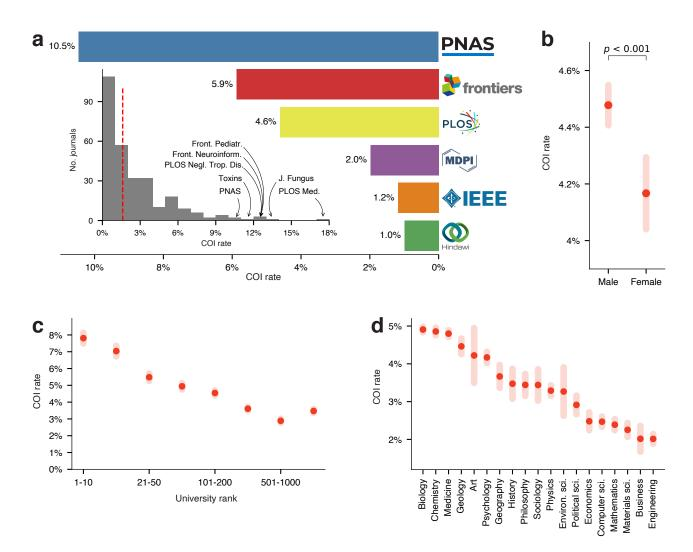


Figure 1: **Papers with conflict of interest are widespread. a**, COI rate (i.e., percentage of papers with conflict of interest) in each publisher. Inset shows the distribution of the COI rate across all the journals in our dataset, highlighting the seven journals with the highest COI rates. The red dotted line highlights the median COI rate. **b**, Average COI rate for male and female editors. **c**, Average COI rate across disciplines. **d**, Average COI rate for editors affiliated with universities of different ranks. In (**b**–**d**), dots represent the mean COI rate and the shaded regions represent 95% CI.

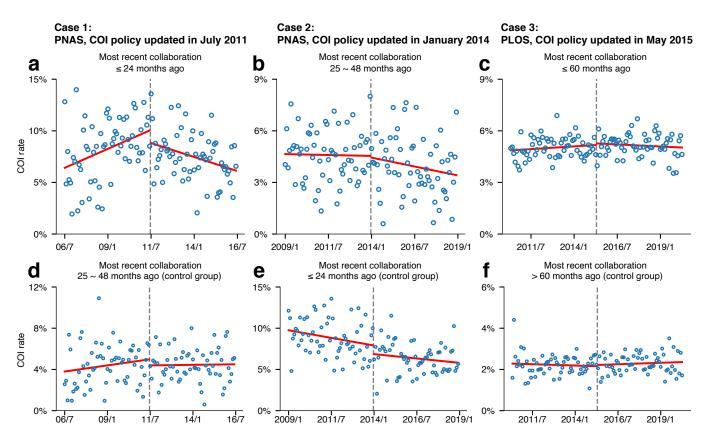


Figure 2: Policies fail to eliminate papers with conflict of interest. The *x*-axis represent the submission date (in month) of papers. For any given month, the corresponding circle represents the percentage of papers submitted that month whose authors had a recent collaboration with its handling editor. Recent collaboration is defined differently in each panel, as stated in their respective subtitles. Dashed lines denote the time when a policy was introduced that prohibits editors from handling submissions by recent collaborators. Red lines are fitted to the circles before and after the policy change using the OLS method. The top row corresponds to the treatment groups, i.e., the papers that are targeted by the policy change, while the bottom row corresponds to the control groups, i.e., papers that are not affected by the change.

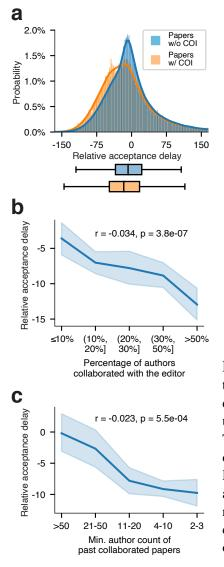


Figure 3: **Papers with conflict of interest are accepted faster. a**, Distributions of relative acceptance delay (RAD) of papers with and without COI. These distributions are summarized as boxplots, where boxes extend from the lower to upper quartile values, and whiskers extend until the 5th and the 95th percentiles. The lines represent the median. **c**, Correlation between RAD and the percentage of authors that have recently collaborated with the editor. **b**, Correlation between RAD and the minimum author count on any papers co-written by the editor and any authors of the focal paper in the past 48 months. In (**b**) and (**c**), lines represent the mean RAD and the shaded regions represent 95% CI; the Pearson correlation coefficients (r) and the associated p-values are calculated using the original data (not binned).