CollabKG: A Learnable Human-Machine-Cooperative Information Extraction Toolkit for (Event) Knowledge Graph Construction

Xiang Wei¹, Yufeng Chen¹, Ning Cheng¹, Xingyu Cui¹, Jinan Xu¹, and Wenjuan Han¹[∞] ¹ Beijing Jiaotong University, Beijing, China

Abstract

In order to construct or extend entity-centric and event-centric knowledge graphs (KG and EKG), the information extraction (IE) annotation toolkit is essential. However, existing IE toolkits have several non-trivial problems, such as not supporting multi-tasks, not supporting automatic updates. In this work, we present CollabKG, a learnable humanmachine-cooperative IE toolkit for KG and EKG construction. Specifically, for the multitask issue, CollabKG unifies different IE subtasks, including named entity recognition (NER), entity-relation triple extraction (RE), and event extraction (EE), and supports both KG and EKG. Then, combining advanced prompting-based IE technology, the humanmachine-cooperation mechanism with LLMs as the assistant machine is presented which can provide a lower cost as well as a higher performance. Lastly, owing to the two-way interaction between the human and machine, CollabKG with learning ability allows selfrenewal. Besides, CollabKG has several appealing features (e.g., customization, trainingfree, propagation, etc.) that make the system powerful, easy-to-use, and high-productivity. We holistically compare our toolkit with other existing tools on these features. Human evaluation quantitatively illustrates that CollabKG significantly improves annotation quality, efficiency, and stability simultaneously.¹

1 Introduction

Entity-centric and event-centric knowledge graphs (KG and EKG) are structured semantic knowledge bases for describing concepts and their relationships in the physical world (Zou, 2020; Guan et al., 2022). These KGs, along with EKGs (collectively referred to as (E)KGs), are playing an increasingly important role in many downstream tasks and applications, including search engine (Zhao et al., 2021; Yang et al., 2020), recommendation systems (Wang et al., 2019a), question-answering (Bao et al., 2016; Souza Costa et al., 2020), commonsense reasoning (Lin et al., 2019) and text generation (Yang et al., 2020). With the dynamic changes in the content of the Internet, existing (E)KGs still need to be completed in the general domains, and even need to be constructed from scratch in emerging and specialized domains (Kejriwal, 2022; Chen et al., 2020). In this regard, the information extraction (*i.e.*, IE) technique is an effective way to construct or complement (E)KGs (Luan et al., 2018; Li et al., 2020).

There are tons of existing open-source tools for IE labeling, both automatically and manually. However, these tools still have some non-trivial issues that hinder the applicability and effectiveness of real-world applications. First, there are various IE tasks, such as named entity recognition (NER), entity-relation triple extraction (RE), and event extraction (EE). However, most tools only support one or two of these tasks (Nghiem and Ananiadou, 2018; Islamaj et al., 2020; Stewart et al., 2019; Li et al., 2021). To my knowledge, very few opensource manual annotation toolkits function EE annotation. Hence, KG and EKG often use individual tools instead of a unified one while parts of KG and EKG share similar architecture. Secondly, most tools only support either automatic or manual labeling (Stenetorp et al., 2012; Zhang et al., 2022; Bikaun et al., 2022; Jin et al., 2021; Tang et al., 2020). However, a human-machine cooperative system has proven to outperform both standalone agents and humans working alone (Bien et al., 2018). Lastly, even if some tools support both automatic and manual labeling, the machine itself cannot learn from human annotations as feedback (Klie et al., 2018; Abrami et al., 2019). Besides the above three major issues, minor issues exist like requiring large amounts of data for training, which makes labeling time-consuming and

¹Github: https://github.com/cocacola-lab/CollabKG Video: https://www.youtube.com/channel/UCsadiRvhW9dsmn4KtRDCaFg Demo: https://github.com/cocacola-lab/CollabKG

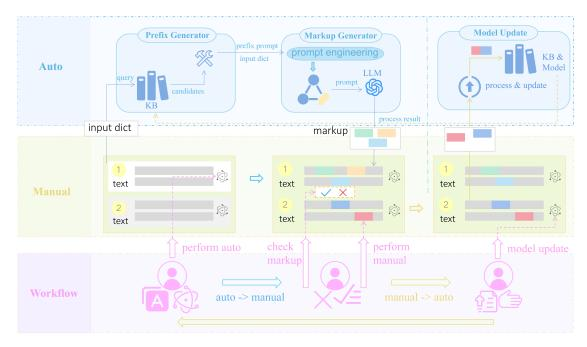


Figure 1: Illustration of the human-machine-cooperative workflow for CollabKG, as well as how automatic and manual labeling modules collaborate.

not suitable for low-resource scenarios (Jin et al., 2021). Therefore, it is crucial to build an IE toolkit that is multi-tasking, human-machine-cooperative, training-free, *etc*.

Based on the above clues, we propose CollabKG (See Fig. 1), a learnable humanmachine-cooperative IE annotation toolkit for KG and EKG construction. The main contributions are described as follows:

- 1 CollabKG is an open-source IE annotation toolkit that unifies NER, RE, and EE tasks, integrates KG and EKG, and supports both English and Chinese languages.
- 2 CollabKG combines automatic and manual labeling to build a learnable human-machine cooperative system. In particular, humans benefit from machines and meanwhile, manual labeling provides a reference for machines' self-renewal in an online way. Additionally, CollabKG is designed with many other appealing features that are conducive to productivity, powerful, and user-friendly.
- 3 Extensive human evaluation suggest that CollabKG can significantly improve the effectiveness and efficiency of manual annotation, as well as reduce variance (Sec. 5).

2 Core Functions

We compare CollabKG quantitatively with existing open-source IE annotations tools in Tab. 1 and perform the following summary about the functions:

Unification: 83% of the reviewed tools support NER, 66% support RE, and 33% support EE. Only 22% of the tools support all three IE tasks. Moreover, it supports KG and EKG in both English and Chinese.

Human-machine-cooperation: 55% and 66% of the reviewed tools support automatic labeling and manual labeling, respectively. 22% of tools support both, but they do not support learnability or unification feature.

Learnability: Human labeling can provide a reference for the machine to help machines to annotate more effectively and efficiently.

Other functions: Only our toolkit CollabKG along with Quickgraph supports annotation propagation and document clustering². But the annotation propagation of Quickgraph cannot be applied to Chinese texts. Additionally, CollabKG also has other appealing functions. For example, CollabKG

²Annotation propagation: Case-insensitive sub-string matching to perform relation/entity propagation (Bikaun et al., 2022). Document clustering: Clustering documents to promote annotator consistency.

	NER	RE	EE	Auto	Manual	Learn	TF.	AP.	DC.
CollabKG	\checkmark								
DeepKE (Zhang et al., 2022)	\checkmark	\checkmark	-	\checkmark	-	-	-	-	-
CogIE (Jin et al., 2021)	\checkmark	\checkmark	\checkmark	\checkmark	-	-	-	-	-
Quickgraph (Bikaun et al., 2022)	\checkmark	\checkmark	-	-	\checkmark	-	-	\checkmark	\checkmark
BRAT (Stenetorp et al., 2012)	\checkmark	\checkmark	\checkmark	-	\checkmark	-	-	-	-
WebAnno (Yimam et al., 2013)	\checkmark	-	-	-	\checkmark	-	-	-	-
SLATE (Kummerfeld, 2019)	\checkmark	\checkmark	\checkmark	-	\checkmark	-	-	-	-
INCEpTION (Klie et al., 2018)	\checkmark	\checkmark	-	\checkmark	\checkmark	-	-	-	-
TeamTat (Islamaj et al., 2020)	\checkmark	\checkmark	-	-	\checkmark	-	-	\checkmark	-
TextAnnotator (Abrami et al., 2019)	\checkmark	\checkmark	-	\checkmark	\checkmark	-	-	-	-
FITAnnotator (Li et al., 2021)	\checkmark	-	-	\checkmark	\checkmark	\checkmark	-	-	-
APLenty (Nghiem and Ananiadou, 2018)	\checkmark	-	-	\checkmark	\checkmark	\checkmark	-	-	-
Redcoat (Stewart et al., 2019)	\checkmark	-	-	-	\checkmark	-	-	-	-
SALKG (Tang et al., 2020)	\checkmark	\checkmark	-	-	\checkmark	-	-	-	-
RESIN (Wen et al., 2021)	\checkmark	\checkmark	\checkmark	\checkmark	-	-	-	-	-
REES (Aone and Ramos-Santacruz, 2000)	-	\checkmark	\checkmark	-	\checkmark	-	-	-	-
FLAIR (Akbik et al., 2019)	\checkmark	-	-	\checkmark	-	-	-	-	-
OpenNRE (Han et al., 2019)	-	\checkmark	-	\checkmark	-	-	-	-	-
ODIN (Valenzuela-Escárcega et al., 2015)	-	-	\checkmark	\checkmark	-	-	\checkmark	-	-

Table 1: Illustration of core functions for CollabKG and comparison with recent existing open-source IE toolkits. Auto: Automatic labeling. Manual.: Manual labeling. Learn: Learnable. TF.: Train free. AP.: Annotation Propagation. DC.: Document Clustering.

utilizes a prompt-based automatic annotation algorithm for zero-shot IE through prompting large language models (LLMs), which makes it trainingfree, suitable for low-resource scenarios, and flexible for customization. To sum up, CollabKG is designed with many features that are conducive to productivity, powerful, and user-friendly.

3 Design and Implementation

3.1 Implementation of Unification

CollabKG is designed to unify three IE tasks including NER, RE, and EE, and integrate KG and EKG construction (Appendix D). To unify these tasks, we first observe their schemes and summarize the transformation rules among them. Then we uniformly integrate these three schemes utilizing these transformation rules and design an annotation format to fit the unified scheme.

Transformation Rule NER aims to find entities with specific preset entity types from the given text. For example, given the preset type list [PER, LOC, ORG, MISC] and the sentence "*James worked for Google in Tokyo, the capital of Japan.*", these entities should be recognized are: PER: James, ORG: Google, LOC: Tokyo, LOC: Japan.

RE aims to find pairs of entities, predict the relations between them and form triples. For instance, given the sentence "*Mr.Johnson* retired before the 2005 season and briefly worked as a football analyst for WBZ-TV in Boston.", this triple is (Person:Mr.Johnson, person-company, Organization:WBZ-TV). The first term in the triple is called Subject, the middle term is Relation, and the last term is called Object.

EE plays an important role in EKG construction. It aims to identify event types, triggers, arguments involved, and the corresponding roles. For instance, given the sentence "Yesterday Bob and his wife got married in Beijing.", we regard Life:Marry as event type, "married" as the trigger, "Bob and his wife" as Person, "Yesterday" as Time and "Beijing" as Place.

NER	E-Type:E >(E-Type:E, _, _)
RE	(S-Type:S, R, O-Type:O)
EE	$\{ \text{E-Type:T, } R_1:A_1, \dots, R_n:A_n \} \\ \longrightarrow \{ (\text{E-Type:T, } R_n, _:A_n) \}$

Table 2: Unification of three tasks. \longrightarrow represents the transformation. For NER, E denotes Entity. For RE, S, R, O represents Subject, Relation, Object, respectively. For EE, E, T, R, A represents Event, Trigger, Role, Argument, respectively while n denotes the number of arguments. _Type denotes the type. _ represents a pseudo token.

The schemes of the three tasks can be summarized in Tab. 2. Through the above descriptions, transformation rules among tasks are observed as follows. RE scheme remains unchanged. The NER scheme can be attributed to the entity part of the RE scheme. For EE, if we regard Trigger as Subject, Argument as Object, and Role as Relation, we find it easy to decompose the EE structure into a combination of multiple RE triples. With the transformation rules, we leverage RE as the center, transform NER and EE schemes and thus unify the three IE schemes.

Integration We uniformly model the scheme of the three IE tasks and integrate the schemes into a series of triples (S-Type:S,R,O-Type:O). To design an annotation format to fit the unified scheme, we design Entity annotation mode and Relation annotation mode. Entity mode considers entities in NER, subjects, and objects in RE, arguments, and triggers in EE. Similarly, Relation mode considers relations in RE and roles in EE. It is worth noting that in this way, KG and EKG construction are also integrated besides of IE, NER and EE.

3.2 Implementation of Human-Machine-Cooperation

CollabKG is designed to support manual labeling and automatic labeling simultaneously.

Attr.	Description
isEntity	Entity or relation
suggested	Markup state (suggested or not)
_id	Identifier for current markup
name	Name for current entity or relation type
labelId	Id for current entity or relation type
source	Id for subject associated with current relation
target	Id for object associated with current relation
start	Start position for current entity
end	End position for current entity
entityText	Span for current entity

Table 3: Attributes in the markup. Attr.: Attribute. For suggested, True denotes suggested while False denotes accepted.

Manual Labeling We use a dictionary structure called "markup" (Bikaun et al., 2022) to record and manage tags. We divide makeups into entity markups and relation markups. The attribute isEntity is used to distinguish them. Moreover, there are many other attributes that are classified as common attributes or private attributes as shown in Tab. 3. Specially, common attributes mainly include suggested, _id, name, labelId while private attributes include source, target, start, end, entityText, *etc*.

We follow the standard labeling (Suchanek et al., 2007; Chen et al., 2020). The process of labeling is to add structured information to the existing graph by linking entities and relationships with relevant

types. It involves the following steps: defining the schema, identifying entities, creating nodes, identifying relations, creating edges, validating and refining, iterating and improving.

Automatic Labeling We adopt $ChatIE^3$ (Wei et al., 2023), a SOTA approach for zero-shot information extraction based on prompting ChatGPT. It is training-free and suitable for low-resource scenarios. Most importantly, ChatIE is flexible for unification because the type list allows customization. Given the above advantages, we use ChatIE as the backbone of our automatic annotation algorithm. Then, we make a slight modification by adding the trigger-related prompt template so that it can extract trigger words (Appendix E).

3.3 Implementation of Learnability

As shown in Fig. 1, we present the bi-directional interaction workflow between manual and automatic labeling.

Auto \rightarrow Manual Users can click a specific button to make the system perform automatic labeling. CollabKG first collects current information to form the input dict, including task, text, and language. Then, the prefix generator searches the knowledge base (which stores high-frequency manual markups) with the current text to generate a prefix prompt. The prefix prompt is fed in the model to enhance domain knowledge, such as Note: the type of Google is ORG; the relation between James and Google is person-company;.... Finally, the markup generator generates the final prompt, predicts results, and converts them to markups for human reference. After these steps, the attribute of these markups is set to the suggested state, indicating that these labels are in a pending state and will transition from the suggested state to the accepted state or be deleted after being checked by humans. Users click the Accept or Delete button during checking. By utilizing this workflow, users can refer to the automatic annotation results as a reference.

Auto \leftarrow Manual CollabKG deploys an selfrenewal function. It processes high-frequency and informative manual markups and converts them to specific schemes. Then, it updates CollabKG by adding these specific schemes into the knowledge base, which will be used to build a more powerful

³https://github.com/cocacola-lab/ChatIE

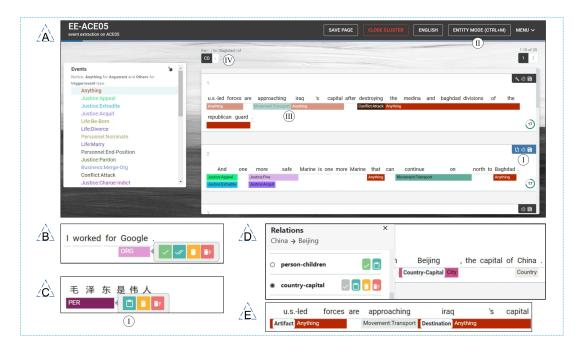


Figure 2: Main Interface of Annotation.

prefix generator in later iterations. We refer to this process as "learnability".

This learnability brings many benefits, such as identifying emerging concepts, domain-specific terms, ambiguous words, *etc.* For example, give a text from an electronic product report "*The middle class likes using Apple.*", the model may not recognize *Apple* as ORG. But if humans manually mark *Apple* as ORG in another sentence "*New Yorker really like Apple phones.*" and CollabKG perform model updating. Then the prefix prompt "*Note: Apple is ORG in ...,*" will make the model successfully recognize it.

4 Toolkit Usage

Core functions and the corresponding implementation make CollabKG powerful, highly productive, and easy to use. We show the toolkit usage by introducing the corresponding UI of three main modules, namely the project creation module, annotation module, and display module in Fig. 2.

4.1 Project Creation

CollabKG asks users to first create an account and then start creating a project. The creation process is clear, and the operation is user-friendly and sufficiently guided as shown in Appendix H.

4.2 Annotation

Entity/Relation Mode There are two annotation modes, namely entity and relation modes. In entity

mode, the user selects the span and clicks the corresponding type to complete the annotation (Fig. 2 B-C). In relation mode, the user clicks on the subject and then selects the relation type associated with the corresponding object (Fig. 2 D-E). Moreover, switching between the two modes requires only one click on the toggle (Fig. 2 A.II).

Markup State There are two markup states, namely accepted state and suggested state. Switching between the two modes requires only one click. The accepted status indicates that the current label is approved by the human annotator, while the suggested status indicates that it is pending confirmation. Phrases with the suggested state can only be obtained in two ways, *i.e.*, automatic labeling and label propagation. Phrases marked with the suggested status are highlighted in semitransparent color (Fig. 2 A.III) to distinguish themselves from the accepted state.

Automatic Labeling By clicking the corresponding button (Fig. 2 A.I), the predicted results of the machine (*i.e.*, ChatIE) will be transformed into markups to be displayed on the annotation interface.

Label Propagation Through propagation, hundreds of entities or relations can be suggested in a single click (Fig. 2 C.I).

Annotation Tooltip Operation icons in the tooltips include *apply one*, *apply all*, *delete one*,

	NER					RE				EE					
	Р	R	F1	Var	Time	P	R	F1	Var	Time	Р	R	Fl	Var	Time
BRAT	-	-	-	-	00:42:34	-	-	-	-	01:46:50	-	-	-	-	01:34:36
CollabKG (Auto)	86.3	65.1	74.2	-	-	85.5	51.5	64.2	-	-	44.2 /82.4	38.2/68.9	41.0/75.0	-	-
CollabKG (Human)	64.2	62.0	63.0	0.51	00:41:27	48.1	44.2	45.8	0.69	01:27:17	36.0/70.5	27.5/47.5	31.1/56.7	0.79/0.53	01:12:49
CollabKG	81.7	79.3	80.4	0.39	00:40:42	70.8	71.9	70.9	0.41	01:24:01	43.4/ 83.4	45.5/71.3	44.2/76.9	0.37/0.09	01:11:21

Table 4: Results on three tasks. For EE, the left/right numbers represent Arg-C/Trig-C, respectively. Refer to Appendix. C for detailed results.

delete all, propagate (Fig. 2 B-D). It is worth noting that *apply* means providing a label as well as changing the label state from the suggested state to the accepted state.

4.3 Display

CollabKG offers several features to enhance the user-friendly display. It offers features such as annotation progress display, KG and EKG visualization, double-checking function, and filtering and exporting functions including saving, loading, and quality filtering. See Appendix. G for details.

5 Human Evaluation

5.1 Evaluation Method

We designed a series of comparison experiments on three IE tasks. We randomly sampled 50 instances from the conllpp (Wang et al., 2019b), NYT11-HRL (Takanobu et al., 2019), and ACE05⁴ English datasets for the NER, RE, and EE tasks, respectively. For each task, we hired ten humans and randomly divided them equally into the control group (without the automatic labeling module) and the experimental group (with the automatic labeling module). During the annotation, we record the annotation time, perform performance evaluation, as well as calculate the intra-group variance (Pang et al., 2020) to assess effectiveness, efficiency, and variance.

Participants: All participants were senior students (female 4-6 per task) from universities who had passed the qualifications or evidence of English language ability (*e.g.*, CET-6). Every participant was paid a wage of \$14.17/h.

Metrics: Following previous work (Wei et al., 2023), we adopt Micro F1 as the evaluation metric. For NER, the predicted entity is correct only if its whole span and type are correct. For RE, an extracted triple is considered as correct if the whole span of both head and tail entities, as well as the relation, are all correct. For EE (Lin et al., 2020), an argument is correctly identified only if its whole span, role label, and event type match

the ground truth (Arg-C). A trigger is correctly identified only if its whole span and event type match the golden trigger (Trig-C). We calculate the intra-group variance as follows: $var = 1 - \frac{1}{|D| \cdot C_{|G|}^2} \sum \sum_{i < j \in G} get_f 1_list(g_i, g_j)$, where G denotes the experimental or control group, g denotes the sequence of annotation results and D denotes the dataset.

Procedure: Participants signed an informed consent form before being assigned accounts to annotate with/without the automatic labeling module. Time spent on annotation was recorded for evaluation and statistics. For more information on the human evaluation procedure, please refer to Appendix. F.

5.2 Results

The results for three tasks are shown in Tab. 4. CollabKG (**Auto**) denotes pure automatic labeling. CollabKG (**Human**) denotes humans using CollabKG without assistance from automatic labeling. CollabKG denotes complete human-machine cooperation. Results show that CollabKG significantly improves annotation quality, efficiency, and stability.

On NER, RE, and EE tasks, the average improvement w.r.t. effectiveness is 18.75%. The average improvement w.r.t. variance is 0.315. Time is most affected by external or human factors, but nonetheless, speedups of 1.8%, 3.9%, and 2.1% were achieved on NER, RE, and EE tasks, respectively. In addition, compared to BRAT, the annotation speed of CollabKG exceeds 4.6%, 27.2%, and 32.6% for NER, RE and EE tasks, respectively.

6 Conclusion

We present CollabKG an open-source IE annotation tool for KG and EKG construction. Ultimately, we conducted an extensive human evaluation to quantitatively demonstrate that CollabKG can significantly improve annotation quality, efficiency, and stability as well as qualitative comparisons with other existing open-source tools.

⁴https://catalog.ldc.upenn.edu/LDC2006T06

Limitations

The complexity of the IE annotation tasks may require significant human expertise and may lead to errors or inconsistencies in the annotations. Our human-machine-cooperative CollabKG helps in terms of reducing labor and eliminating inconsistencies. However, the cost of developing and maintaining the LLM as SaaS (Software as a Service) may be high, particularly if the LLM requires long input while updates are accumulated. We require a lightweight LLM.

Ethics Statement

All participants in this study will be fully informed of the nature of the study and will be required to provide informed consent prior to participation. All personal data will be kept confidential and anonymous.

References

- Giuseppe Abrami, Alexander Mehler, Andy Lücking, Elias Rieb, and Philipp Helfrich. 2019. Textannotator: A flexible framework for semantic annotations.
- Alan Akbik, Tanja Bergmann, Duncan Blythe, Kashif Rasul, Stefan Schweter, and Roland Vollgraf. 2019.
 FLAIR: An easy-to-use framework for state-of-theart NLP. In Proceedings of the 2019 Conference of the North American Chapter of the Association for Computational Linguistics (Demonstrations), pages 54–59, Minneapolis, Minnesota. Association for Computational Linguistics.
- Chinatsu Aone and Mila Ramos-Santacruz. 2000. REES: A large-scale relation and event extraction system. In *Sixth Applied Natural Language Processing Conference*, pages 76–83, Seattle, Washington, USA. Association for Computational Linguistics.
- Junwei Bao, Nan Duan, Zhao Yan, Ming Zhou, and Tiejun Zhao. 2016. Constraint-based question answering with knowledge graph. In *Proceedings of COLING 2016, the 26th international conference on computational linguistics: technical papers*, pages 2503–2514.
- Nicholas Bien, Pranav Rajpurkar, Robyn L Ball, Jeremy Irvin, Allison Park, Erik Jones, Michael Bereket, Bhavik N Patel, Kristen W Yeom, Katie Shpanskaya, et al. 2018. Deep-learning-assisted diagnosis for knee magnetic resonance imaging: development and retrospective validation of mrnet. *PLoS medicine*, 15(11):e1002699.
- Tyler Bikaun, Michael Stewart, and Wei Liu. 2022. Quickgraph: A rapid annotation tool for knowledge graph extraction from technical text. In *Proceedings* of the 60th Annual Meeting of the Association for

Computational Linguistics: System Demonstrations, pages 270–278.

- Zhe Chen, Yuehan Wang, Bin Zhao, Jing Cheng, Xin Zhao, and Zongtao Duan. 2020. Knowledge graph completion: A review. *Ieee Access*, 8:192435– 192456.
- Saiping Guan, Xueqi Cheng, Long Bai, Fujun Zhang, Zixuan Li, Yutao Zeng, Xiaolong Jin, and Jiafeng Guo. 2022. What is event knowledge graph: a survey. *IEEE Transactions on Knowledge and Data Engineering.*
- Xu Han, Tianyu Gao, Yuan Yao, Deming Ye, Zhiyuan Liu, and Maosong Sun. 2019. OpenNRE: An open and extensible toolkit for neural relation extraction. In Proceedings of the 2019 Conference on Empirical Methods in Natural Language Processing and the 9th International Joint Conference on Natural Language Processing (EMNLP-IJCNLP): System Demonstrations, pages 169–174, Hong Kong, China. Association for Computational Linguistics.
- Rezarta Islamaj, Dongseop Kwon, Sun Kim, and Zhiyong Lu. 2020. TeamTat: a collaborative text annotation tool. *Nucleic Acids Research*, 48(W1):W5– W11.
- Zhuoran Jin, Yubo Chen, Dianbo Sui, Chenhao Wang, Zhipeng Xue, and Jun Zhao. 2021. Cogie: An information extraction toolkit for bridging texts and cognet. In Proceedings of the 59th Annual Meeting of the Association for Computational Linguistics and the 11th International Joint Conference on Natural Language Processing: System Demonstrations, pages 92–98.
- Mayank Kejriwal. 2022. Knowledge graphs: Constructing, completing, and effectively applying knowledge graphs in tourism. In *Applied Data Science in Tourism: Interdisciplinary Approaches, Methodologies, and Applications*, pages 423–449. Springer.
- Jan-Christoph Klie, Michael Bugert, Beto Boullosa, Richard Eckart de Castilho, and Iryna Gurevych. 2018. The INCEpTION platform: Machine-assisted and knowledge-oriented interactive annotation. In *Proceedings of the 27th International Conference on Computational Linguistics: System Demonstrations*, pages 5–9, Santa Fe, New Mexico. Association for Computational Linguistics.
- Jonathan K. Kummerfeld. 2019. SLATE: A superlightweight annotation tool for experts. In *Proceedings of the 57th Annual Meeting of the Association for Computational Linguistics: System Demonstrations*, pages 7–12, Florence, Italy. Association for Computational Linguistics.
- Linfeng Li, Peng Wang, Jun Yan, Yao Wang, Simin Li, Jinpeng Jiang, Zhe Sun, Buzhou Tang, Tsung-Hui Chang, Shenghui Wang, et al. 2020. Real-world data medical knowledge graph: construction and applications. *Artificial intelligence in medicine*, 103:101817.

- Yanzeng Li, Bowen Yu, Li Quangang, and Tingwen Liu. 2021. FITAnnotator: A flexible and intelligent text annotation system. In Proceedings of the 2021 Conference of the North American Chapter of the Association for Computational Linguistics: Human Language Technologies: Demonstrations, pages 35– 41, Online. Association for Computational Linguistics.
- Bill Yuchen Lin, Xinyue Chen, Jamin Chen, and Xiang Ren. 2019. Kagnet: Knowledge-aware graph networks for commonsense reasoning. arXiv preprint arXiv:1909.02151.
- Ying Lin, Heng Ji, Fei Huang, and Lingfei Wu. 2020. A joint neural model for information extraction with global features. In *Proceedings of the 58th Annual Meeting of the Association for Computational Linguistics*, pages 7999–8009, Online. Association for Computational Linguistics.
- Yi Luan, Luheng He, Mari Ostendorf, and Hannaneh Hajishirzi. 2018. Multi-task identification of entities, relations, and coreference for scientific knowledge graph construction. *arXiv preprint arXiv:1808.09602*.
- Mariana Neves and Jurica Ševa. 2019. An extensive review of tools for manual annotation of documents. *Briefings in Bioinformatics*, 22(1):146–163.
- Minh-Quoc Nghiem and Sophia Ananiadou. 2018. APLenty: annotation tool for creating high-quality datasets using active and proactive learning. In *Proceedings of the 2018 Conference on Empirical Methods in Natural Language Processing: System Demonstrations*, pages 108–113, Brussels, Belgium. Association for Computational Linguistics.
- Bo Pang, Erik Nijkamp, Wenjuan Han, Linqi Zhou, Yixian Liu, and Kewei Tu. 2020. Towards holistic and automatic evaluation of open-domain dialogue generation. In *Proceedings of the 58th Annual Meeting of the Association for Computational Linguistics*, pages 3619–3629, Online. Association for Computational Linguistics.
- Nils Reimers and Iryna Gurevych. 2019. Sentence-BERT: Sentence embeddings using Siamese BERTnetworks. In Proceedings of the 2019 Conference on Empirical Methods in Natural Language Processing and the 9th International Joint Conference on Natural Language Processing (EMNLP-IJCNLP), pages 3982–3992, Hong Kong, China. Association for Computational Linguistics.
- Tarcísio Souza Costa, Simon Gottschalk, and Elena Demidova. 2020. Event-qa: A dataset for eventcentric question answering over knowledge graphs. In Proceedings of the 29th ACM international conference on information & knowledge management, pages 3157–3164.
- Pontus Stenetorp, Sampo Pyysalo, Goran Topić, Tomoko Ohta, Sophia Ananiadou, and Jun'ichi Tsujii.

2012. brat: a web-based tool for NLP-assisted text annotation. In *Proceedings of the Demonstrations at the 13th Conference of the European Chapter of the Association for Computational Linguistics*, pages 102–107, Avignon, France. Association for Computational Linguistics.

- Michael Stewart, Wei Liu, and Rachel Cardell-Oliver. 2019. Redcoat: A collaborative annotation tool for hierarchical entity typing. In Proceedings of the 2019 Conference on Empirical Methods in Natural Language Processing and the 9th International Joint Conference on Natural Language Processing (EMNLP-IJCNLP): System Demonstrations, pages 193–198, Hong Kong, China. Association for Computational Linguistics.
- Fabian M Suchanek, Gjergji Kasneci, and Gerhard Weikum. 2007. Yago: a core of semantic knowledge. In Proceedings of the 16th international conference on World Wide Web, pages 697–706.
- Ryuichi Takanobu, Tianyang Zhang, Jiexi Liu, and Minlie Huang. 2019. A hierarchical framework for relation extraction with reinforcement learning. In *Proceedings of the AAAI conference on artificial intelligence*, volume 33, pages 7072–7079.
- Mingwei Tang, Cui Su, Haihua Chen, Jingye Qu, and Junhua Ding. 2020. Salkg: A semantic annotation system for building a high-quality legal knowledge graph. In 2020 IEEE International Conference on Big Data (Big Data), pages 2153–2159.
- Marco A. Valenzuela-Escárcega, Gus Hahn-Powell, Mihai Surdeanu, and Thomas Hicks. 2015. A domainindependent rule-based framework for event extraction. In *Proceedings of ACL-IJCNLP 2015 System Demonstrations*, pages 127–132, Beijing, China. Association for Computational Linguistics and The Asian Federation of Natural Language Processing.
- Xiang Wang, Xiangnan He, Yixin Cao, Meng Liu, and Tat-Seng Chua. 2019a. Kgat: Knowledge graph attention network for recommendation. In *Proceedings* of the 25th ACM SIGKDD international conference on knowledge discovery & data mining, pages 950– 958.
- Zihan Wang, Jingbo Shang, Liyuan Liu, Lihao Lu, Jiacheng Liu, and Jiawei Han. 2019b. Crossweigh: Training named entity tagger from imperfect annotations. *arXiv preprint arXiv:1909.01441*.
- Xiang Wei, Xingyu Cui, Ning Cheng, Xiaobin Wang, Xin Zhang, Shen Huang, Pengjun Xie, Jinan Xu, Yufeng Chen, Meishan Zhang, et al. 2023. Zeroshot information extraction via chatting with chatgpt. *arXiv preprint arXiv:2302.10205*.
- Zhepei Wei, Jianlin Su, Yue Wang, Yuan Tian, and Yi Chang. 2019. A novel cascade binary tagging framework for relational triple extraction. arXiv preprint arXiv:1909.03227.

- Haoyang Wen, Ying Lin, Tuan Lai, Xiaoman Pan, Sha Li, Xudong Lin, Ben Zhou, Manling Li, Haoyu Wang, Hongming Zhang, Xiaodong Yu, Alexander Dong, Zhenhailong Wang, Yi Fung, Piyush Mishra, Qing Lyu, Dídac Surís, Brian Chen, Susan Windisch Brown, Martha Palmer, Chris Callison-Burch, Carl Vondrick, Jiawei Han, Dan Roth, Shih-Fu Chang, and Heng Ji. 2021. RESIN: A dockerized schemaguided cross-document cross-lingual cross-media information extraction and event tracking system. In *Proceedings of the 2021 Conference of the North American Chapter of the Association for Computational Linguistics: Human Language Technologies: Demonstrations*, pages 133–143, Online. Association for Computational Linguistics.
- Chengbiao Yang, Weizhuo Li, Xiaoping Zhang, Runshun Zhang, and Guilin Qi. 2020. A temporal semantic search system for traditional chinese medicine based on temporal knowledge graphs. In Semantic Technology: 9th Joint International Conference, JIST 2019, Hangzhou, China, November 25–27, 2019, Revised Selected Papers 9, pages 13–20. Springer.
- Seid Muhie Yimam, Iryna Gurevych, Richard Eckart de Castilho, and Chris Biemann. 2013. WebAnno: A flexible, web-based and visually supported system for distributed annotations. In *Proceedings of the 51st Annual Meeting of the Association for Computational Linguistics: System Demonstrations*, pages 1–6, Sofia, Bulgaria. Association for Computational Linguistics.
- Ningyu Zhang, Xin Xu, Liankuan Tao, Haiyang Yu, Hongbin Ye, Xin Xie, Xiang Chen, Zhoubo Li, Lei Li, Xiaozhuan Liang, et al. 2022. Deepke: A deep learning based knowledge extraction toolkit for knowledge base population. *arXiv preprint arXiv:2201.03335*.
- Xuejiao Zhao, Huanhuan Chen, Zhenchang Xing, and Chunyan Miao. 2021. Brain-inspired search engine assistant based on knowledge graph. *IEEE Transactions on Neural Networks and Learning Systems*.
- Xiaohan Zou. 2020. A survey on application of knowledge graph. In *Journal of Physics: Conference Series*, volume 1487, page 012016. IOP Publishing.

A System Architecture

As shown in Fig. 3, we use modern full-stack framework MERN ⁵, Docker and Python to build CollabKG. It consists of four components wrapped in a Docker container, namely web client, server, NLP server, and database. The NLP server deploys ChatIE to obtain automatic annotation results. In addition, the database is crucial, storing and managing information such as projects, texts, users, *etc*. This is achieved by maintaining three collections including Project, Text, and User. Project stores

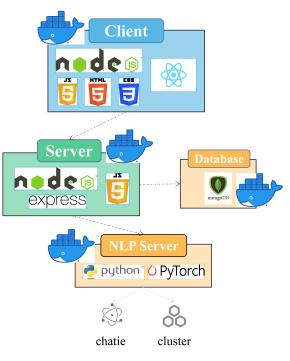


Figure 3: System Architecture.

the task details of the project, whether to perform the model update, semantic clustering, preprocessing, *etc.* Text manages samples, markups, *etc.* User stores the information of users like name and password.

B Related Works

There are many existing open-source IE (*i.e.*, NER, RE, and EE) annotation tools for KG or EKG construction. We will describe them from several perspectives such as applicable tasks and annotation styles.

From the perspective of the three applicable tasks, FLAIR (Akbik et al., 2019), OpenNRE (Han et al., 2019), ODIN (Valenzuela-Escárcega et al., 2015), FitAnnotator (Li et al., 2021), WebAnno (Yimam et al., 2013), Redcoat (Stewart et al., 2019) and APLenty (Nghiem and Ananiadou, 2018) only focus on a single task. DeepKE (Zhang et al., 2022), Quickgraph (Bikaun et al., 2022), IN-CEpTION (Klie et al., 2018), TeamTat (Islamaj et al., 2020), TextAnnotator (Abrami et al., 2019), REES (Aone and Ramos-Santacruz, 2000) and SALKG (Tang et al., 2020) support two tasks. CogIE (Jin et al., 2021), BRAT (Stenetorp et al., 2012), SLATE (Kummerfeld, 2019) and RESIN (Wen et al., 2021) support all three tasks. However, CogIE and RESIN only support automatic labeling and require training, which is not suitable for lowresource scenarios where data is insufficient for

 $^{^5}MongoDB\text{-}Express\text{-}React\text{-}Node \ \mbox{https://www.mongodb.com/mern-stack}$

	Р	R	F1	Time
P1	56.4	58.5	57.4	00:40:24
P2	70.3	60.4	65.0	00:42:21
P3	48.1	58.5	52.8	00:41:03
P4	71.4	66.0	68.6	00:42:07
P5	58.8	63.2	60.9	00:40:56
P6	79.4	80.2	79.8	00:40:31
P7	87.8	81.1	84.3	00:40:32
P8	73.3	72.6	73.0	00:41:17
P9	83.8	78.3	81.0	00:40:09
P10	75.9	77.4	76.6	00:41:40

Table 5: Human evaluation results on NER. **P** denotes participant.

training from scratch. BRAT and SLATE only support manual labeling. Moreover, BRAT sometimes is criticized for its difficulties in deployment (Neves and Ševa, 2019). SLATE is a command-line-based tool so it is not user-friendly.

From the perspective of the annotation styles (*i.e.*, automatic and manual labeling). INCEpTION, TextAnnotator, FitAnnotator, and APLenty support two annotation styles immediately. However, IN-CEpTION and TextAnnotator don't support the learnability function (namely, self-renewal). Although FitAnnotaor and APLenty utilize active learning to support two-way interaction, this is inflexible, not real-time, and requires a training process. In addition, as mentioned earlier, they only support a single task.

C Detailed Results

To note, the standard labeling process includes multiple rounds of labeling, including validating and refining, iterating and improving. Validating and refining the annotations in the knowledge graph aims to ensure that the labels accurately represent the domain knowledge by double-checking. Iterating and improving denote continuously iterating and improving the knowledge graph based on feedback from multiple turns. In this work, all results are obtained in one round of annotation, so the numbers may seem to be low.

NER The results are presented in Tab. 5. The experimental group consisted of No. 6 to 10, while the control group consisted of No. 1 to 5. Before calculating the metrics we eliminated No.3 and No.8 because of their poor annotating quality.

RE The results are presented in Tab. 6. The experimental group consisted of No. 6 to 10. Before calculating the metrics we eliminated No.5 and No.6 because of their long annotation time or poor

	Р	R	F1	Time
P1	57.0	47.6	51.9	01:29:42
P2	50.0	50.5	50.2	01:32:39
P3	35.3	39.8	37.4	01:23:44
P4	50.0	38.8	43.7	01:23:01
P5	47.9	33.0	39.1	02:15:39
P6	55.4	60.2	57.7	01:21:40
P7	68.1	62.1	65.0	01:14:04
P8	80.9	73.8	77.2	01:21:28
P9	75.3	73.8	74.5	01:23:56
P10	58.8	77.7	67.0	01:36:39

Table 6: Human evaluation results on RE. **P** denotes participant.

	Р	R	F1	Time
P1	37.3/69.2	25.5/44.3	30.3/54.0	01:10:44
P2	43.4/75.0	30.0/49.2	35.5/59.4	01:27:25
P3	26.5/65.2	23.6/49.2	25.0/56.1	01:05:34
P4	36.6/72.5	30.9/47.6	33.5/57.4	01:07:34
P5	-	-	-	-
P6	37.7/84.6	41.8/72.1	39.7/77.9	01:04:51
P7	47.4/86.0	40.9/70.5	43.9/77.5	01:02:48
P8	44.9/82.7	48.2/70.5	46.5/76.1	01:33:12
P9	37.2/78.6	46.4/72.1	41.3/75.2	01:07:02
P10	44.0/86.3	46.4/72.1	45.1/78.6	01:02:21

Table 7: Human evaluation results on EE. The left and right numbers in Column **F1** represent Arg-C and Trig-C, respectively. **P** denotes participant.

annotation quality. It is worth noting that since NYT11-HRL is obtained by remote supervision, the gold annotation does not cover all entities and relationships (Wei et al., 2019). Therefore, we re-examined and relabeled the 50 samples as the gold label.

EE The results are presented in Tab. 7. The experimental group consisted of No. 6 to 10. No. 5 participant was absent for personal reasons, so to align with the control group, we eliminated the results of No. 6 participant (poor annotation quality). It is worth noting that because there are so many tags in ACE05 (namely, 33), annotating them all would be too tricky. Therefore, we narrowed the tag range to 12 (within 50 samples).

D Implementation of Unification

As shown in Fig. 4, to unify NER, IE, and EE tasks, we first observe their schemes and summarize the transformation rules among them. Then we uniformly model the schemes utilizing these rules and design an annotation format.

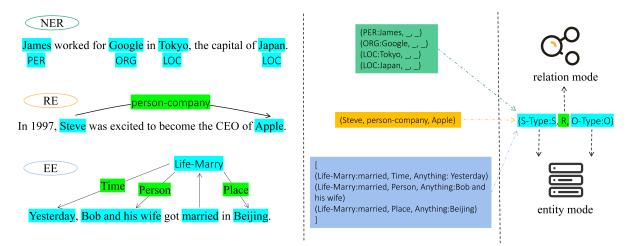


Figure 4: Illustration of unifying NER, IE, and EE tasks.

NER [entity type 1,, entity type n]
RE {relation type 1: [subject1, object1],}
<pre>EE {event type 1: [argument role 1,],}</pre>

Table 8: Type list format for three IE tasks.

E Automatic Labeling

We have adopted $ChatIE^6$ (Wei et al., 2023) as our approach for zero-shot information extraction, based on ChatGPT. ChatIE has shown impressive performance, even surpassing some full-shot models across various datasets. Its flexibility for customization is also a notable advantage because the type list allows customization (refer to Tab. 8).

Therefore, we have adopted ChatIE as the backbone of our automatic labeling module, with a slight modification that adds the trigger-related prompt template so that it can extract trigger words according to the event type. This allows for the extraction of trigger words based on the event type. For example, the following prompt template is used: When the event type of the given sentence above is "<event-type>", please recognize the corresponding trigger word. trigger word The is the word or phrase that most clearly expresses event occurrences. $\noindent n$ only answer the trigger word, no extra word. The trigger word is:.

F Human Evaluation Procedure

All participants were gathered in a conference room and asked to sign a consent form before being introduced to the task and annotation criteria. They were then given model accounts to begin annotating without the use of external tools. Participants in the experimental group received ChatIE assistance. Once they finished annotating, they notified us using a communication tool, and we recorded the time spent on annotation. We evaluated metrics and conducted statistic analysis using a pre-written script.

⁶https://github.com/cocacola-lab/ChatIE

G Display

Our toolkit offers a range of features to enhance the user-friendly display. Firstly, it displays annotation progress and counts the results across multiple dimensions, such as entity, relation, and triples (see Fig. 5). Secondly, users can view a KG or EKG and filter the results (see Fig. 6 and 7). Thirdly, the tool provides a double-checking function for each text (see Fig. 8). Finally, our tool supports the filtering and exporting functions (see Fig. 9). Filter function includes saving, loading, quality filtering (accepted or suggested), and so on.

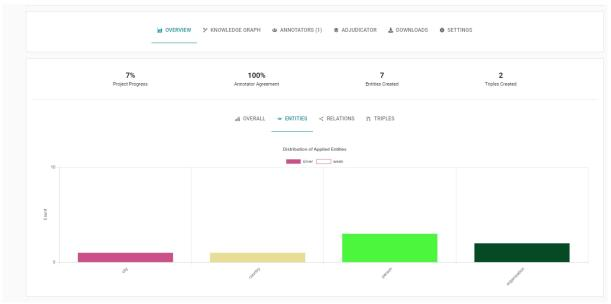


Figure 5: Overview of Dashboard.

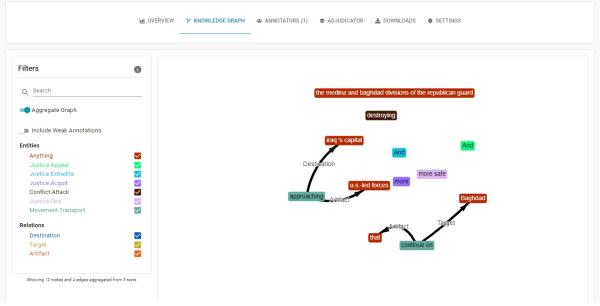


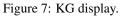
Figure 6: EKG display.

H Project Creation Process

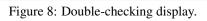
The project is created for each person on a dataset. The creation process can be divided into the following steps:

• Configuration Setup: Set up the details of the project: the name, the description, the configure of

Filters	0	
Q Search		
Aggregate Graph		中国共产党
Include Weak Annotations		
Entities		
person		
organization	\checkmark	陈独秀
city	Image: A start and a start	person=company
Relations		Google
	_	James
person-company country-capital	\checkmark	Delluid
country-capital	×	country-capital
		China
Showing 7 nodes and 2 edges aggregate	11	



MI OVERVIEW ≯ KNOWLEDGE GRAPH I ANNOTATORS (1) S ADJUDICATOR L DOWNLOADS SETTINGS								
Document 100% 100% 100% 100% 1 + = = = = = = = = = = = = = = = = = =								
	Source	Relation	Target	Annotation				
Ø	China Country	country-capital	Beijing City	capital				
Ø	James Person	person-company	Google Organization	James worked for Google in Beijing , Person [Person-Company Organization]				
Showing 1 to	Person 2 of 2 annotations							



	ka overview ≯ knowledge graph	a ANNOTATORS (1	ADJUDICATOR	Ł DOWNLOADS	🏟 SETTINGS		
Filters Filter and review project annotations before downloading Type Triples Output Annotation Type	Quality Silver ~ Annotation Quality	Saved Yes Annotation Save Sta	-	Agreement		Annotatore Paper Annotatore To Include	⇒ FILTER
P	Triples				Entities 4 7 0		
G	2 2 Total Saved			7			
						DOWNLOAD TRIPL	E ANNOTATIONS

Figure 9: Download display.

multi-task (NER, RE, EE), whether to perform model update (see Sec.3.3) and text/document clustering features (Fig. 10). Clustering enables aggregation of texts with similar semantics (Fig. 2 A.IV) so that annotators can focus more on a certain class of concepts and thus increase productivity. Our toolkit implements cohesive clustering by encoding documents with SBERT (Reimers and Gurevych, 2019) sentence embeddings.

- Uploading Data: It supports keyboard input and uploading files (Fig. 11).
- *Pre-processing:* Pre-processing function includes character casing, specified-character removal, and text de-duplication (Fig. 12).
- Scheme Setup: Build an ontology/scheme for the current task. Users can choose from the preset ontology or customize their own scheme. For RE, the RELATION TYPES format is relation@[subject, object], where subject/object refers to head/tail entity type in triples (Fig. 13). For EE, the ENTITY TYPES is filled with a pseudo token (namely _), and the RELATION TYPES format is event-type@[argument role 1, argument role 2, ...] (Fig. 14). It is worth noting that CollabKG will complete the processing to convert role to relation and event-type to entity-type on the back-end. Unlike other IE annotation tools, our tool supports hierarchical labels (Fig. 15) and relation constraint (Fig. 16). The hierarchical labels facilitate the management of complex schemes. The relation constraint is a predetermination that a relationship can only occur between certain entity types. Consequently, this feature can narrow down the annotator's attention and improve the productivity and consistency of the annotators.
- *Preannotation:* Users can choose to upload pre-annotated entities and relations of the current corpus. This can reduce annotation effort by pre-applying tags based on external resources such as gazetteers (Fig. 17).
- Review: Summarize the current project. Hence users can check and make changes (Fig. 18).

Finally, when the user clicks the CREATE button, the project creation process is completed and will appear in the panel (Fig. 19).

New Project		NEW PROJECT 💄 MENU 🗸
Details Enter Project Details Including Task Type, Model Update And Clustering		1. details
Project Name * RE This can be modified at any time	Project Description * re present This can be modified at any time	2. upload
Multi-task Configuration	Model Update	3. preprocessing
Entity-Relation Triples Annotation Event Annotation	Perform model update Be careful as this choice is irreversible.	4. schema
Entity Annotation Only Be careful as this choice is irreversible.	Document Clustering Perform document clustering	5. preannotation
< BACK	Be careful as this choice is irreversible.	6. review
		•

Figure 10: Detail of project creation.

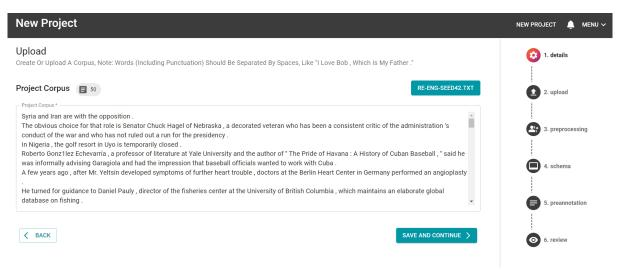


Figure 11: Uploading of project creation.

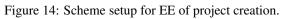
New Project			NEW PROJECT 🌲 MENU 🗸
Preprocessing Apply Text Preprocessing To Your Corpus			😥 1. details
Preprocessing Actions Iconer Case Remove Characters Remove Duplicates	Characters To Remove ~*,?,t:O[]_0*.\$		2. upload 3. preprocessing
50 → 50 Corpus Size	897 → 863 -44% Vocab Size	1,791 → 1,594 ↓11% Token Size	. schema
Corpus Preview	and the author of " the pride of havana a histor rk with cuba trouble doctors at the berlin heart center in ger t the university of british columbia which main	ry of cuban baseball " said he was informally a rmany performed an angioplasty tains an elaborate global database on fishing	dvising 6. review



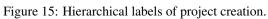
New Project	NEW PROJECT 🌲 MENU 🗸
Schema Build An Ontology/Schema For Entity-Relation Triples Annotation. Ps: The Relation Types Format Is "Relation@[Subject, Object], Where Subject/Object Refers To Head/Tail Entity Type In Triples."	(i) 1. details
ENTITY TYPES RELATION TYPES	2. upload
Select <u>Qustom</u> to build your own ontology or select a preset Prest Ombogies NYT11_HRL	3. preprocessing
	4. schema
person-place_lived@(pers)	5. preannotation
person-company@(perso) ♥ ▼ ♥ person-astonaliy@(pers) ♥ ▼ ● ▼ ●	6. review
ADD BRANCH NODE CLEAR ALL	
K BACK	

Figure 13: Scheme setup for RE of project creation.

New Project	NEW PROJECT 🌲 MENU 🗸
Schema Build An Ontology/Schema For Event Annotation. Ps: 1. The Event Types Only Choice Preset "EE", Where "Anything" Stands For Event Argument, Of Course You Can Change It For You Like. 2. The Relation Types Format Is "Event-Type@(Argument Role 1, Argument Role 2,]."	i. details
ENTITY TYPES RELATION TYPES	2. upload
Select Custom to build your own ontology or select a preset	
Prest Onbioges ACE05_EE	3. preprocessing
	4. schema
	5. preannotation
Justice:Acquit(B)[Defends 0 TO	
Life Be Born§(Person, Tir)	6. review
ADD BRANCH NODE CLEAR ALL	
C BACK	



New Project	NEW PROJECT 🌲 MENU 🗸
Schema Build An Ontology/Schema For Entity Annotation	3 1. details
Select <u>Custom</u> to build your own ontology or select a preset Prest Otobogies	2. upload
Vieta Unadopia Custom	3. preprocessing
	4. schema
	5. preannotation
	6. review
ADD BRANCH NODE CLEAR ALL	
C BACK	



Type In Triples."				
	ENTITY TYPES RELATION TYPES			2. upload
elect <u>Custom</u> to build your own ontology or select a preset				
Preset Ontologies	person-nationality@[person, country]	~	3. preprocessing
	Domain (2)	Range (2)	^	4. schema
person-place_lived@[pers 1 7 8	person	person		
person-company@[person 6 ▼ 8	organization	organization		
	location	location		5. preannotation
person-nationality@[pers]	country	country		
	city	city		6. review
company-founders@ [org 🚯 🗙 🔕	CLEAR SELECT ALL	CLEAR SELECT ALL		U s. review
country-administrative_dir		CANCEL SAVE	•	
ADD BRANCH NODE CLEAR ALL				

Figure 16: Relation constraint of project creation.

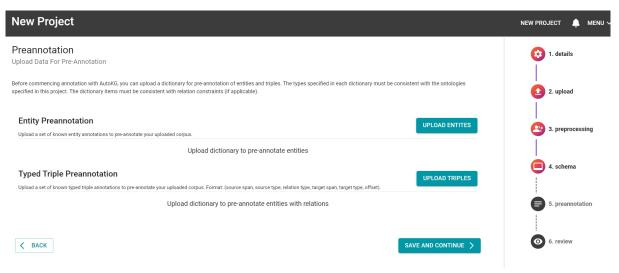


Figure 17: Preannotation of project creation.

New Project	NEW PROJECT 🌲 MENU 🗸
Review Review Project Before Creation	2. details
Step Summary	1. upload
Details Name: RE Description: re present Task: Entity Typing and Closed Relation Extraction No Model Update No Clustering	3. preprocessing
Upload 50 Documents	4. schema
Preprocessing Lower Case Removed Special Characters	
Schema person, organization, location, country, city 12 relation types created	5. preannotation
Preannotation No entity preannotation performed No typed triple preannotation performed	6. review
Project creation may take a few minutes if your corpus is very large or semantic clustering is being performed	

