Leveraging Watch-time Feedback for Short-Video Recommendations: A Causal Labeling Framework

Yang Zhang* University of Science and Technology of China Hefei, China zy2015@mail.ustc.edu.cn

> Xiaoxue Zang Kuaishou Technology Beijing, China zangxiaoxue@kuaishou.com

Fuli Feng[†] University of Science and Technology of China & USTC Beijing Research Institute Hefei, China fulifeng93@gmail.com Yimeng Bai* University of Science and Technology of China Hefei, China baiyimeng@mail.ustc.edu.cn

> Song Lu Kuaishou Technology Beijing, China lusong@kuaishou.com

Yanan Niu Kuaishou Technology Beijing, China niuyanan@kuaishou.com Jianxin Chang* Kuaishou Technology Beijing, China changjianxin@kuaishou.com

Jing Lu Kuaishou Technology Beijing, China lvjing06@kuaishou.com

Yang Song Kuaishou Technology Beijing, China yangsong@kuaishou.com

ABSTRACT

With the proliferation of short video applications, the significance of short video recommendations has vastly increased. Unlike other recommendation scenarios, short video recommendation systems heavily rely on feedback from watch time. Existing approaches simply treat watch time as a direct label, failing to effectively harness its extensive semantics and introduce bias, thereby limiting the potential for modeling user interests based on watch time. To overcome this challenge, we propose a framework named Debiased Multiplesemantics-extracting Labeling (DML). DML constructs labels that encompass various semantics by utilizing quantiles derived from the distribution of watch time, prioritizing relative order rather than absolute label values. This approach facilitates easier model learning while aligning with the ranking objective of recommendations. Furthermore, we introduce a method inspired by causal adjustment to refine label definitions, thereby directly mitigating bias at the label level. We substantiate the effectiveness of our DML framework through both online and offline experiments. Extensive results demonstrate that our DML could effectively leverage watch time to discover users' real interests, enhancing their engagement in our application.

CIKM '23, October 21-25, 2023, Birmingham, United Kingdom

CCS CONCEPTS

Information systems → Recommender systems.

KEYWORDS

Recommender System; Debiasing; Causal Recommendation

ACM Reference Format:

Yang Zhang, Yimeng Bai, Jianxin Chang, Xiaoxue Zang, Song Lu, Jing Lu, Fuli Feng, Yanan Niu, Yang Song . 2023. Leveraging Watch-time Feedback for Short-Video Recommendations: A Causal Labeling Framework . In Proceedings of the 32nd ACM International Conference on Information and Knowledge Management (CIKM '23), October 21–25, 2023, Birmingham, United Kingdom. ACM, New York, NY, USA, 8 pages. https://doi.org/10.1145/3583780.3615483

1 INTRODUCTION

Short-video content-sharing applications, such as Kuaishou and TikTok, have gained immense popularity worldwide [4, 39], with their short-video recommendation systems playing a pivotal role in personalized video filtering [21, 33]. These platforms provide various interfaces to elicit user preferences, including scrolling and commenting, which yield both explicit (e.g., likes) and implicit (e.g., watch time) feedback [42, 45]. However, due to the limited availability of explicit feedback, it is inadequate for building effective recommendation systems. Consequently, recommender system construction highly relies on dominant implicit feedback, particularly watch-time data. Hence, leveraging watch-time feedback to explore user interests becomes crucial in enhancing user engagement and extending application usage.

The existing research has primarily focused on using watch time as a direct label for data samples and improving the accuracy of watch time prediction. However, we argue that this approach of direct labeling fails to fully exploit the potential of watch time in modeling user interests. Unlike other implicit feedback signals like clicks, watch time contains valuable semantic information.

^{*}Equal contribution. Work done at Kuaishou.

[†] Corresponding author.

Permission to make digital or hard copies of all or part of this work for personal or classroom use is granted without fee provided that copies are not made or distributed for profit or commercial advantage and that copies bear this notice and the full citation on the first page. Copyrights for components of this work owned by others than the author(s) must be honored. Abstracting with credit is permitted. To copy otherwise, or republish, to post on servers or to redistribute to lists, requires prior specific permission and/or a fee. Request permissions from permissions@acm.org.

^{© 2023} Copyright held by the owner/author(s). Publication rights licensed to ACM. ACM ISBN 979-8-4007-0124-5/23/10...\$15.00 https://doi.org/10.1145/3583780.3615483

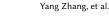
For example, completing a video playback indicates a relatively strong user preference, which is not adequately emphasized by direct labeling methods. Additionally, using watch time as a direct label is susceptible to various biases, particularly duration bias, as it is directly affected by factors beyond user-item matching (*e.g.*, video duration) without reflecting user preference [14, 45]. This necessitates debiasing techniques during training [45, 47]. However, current debiasing techniques often require modifying the model architecture or training methods [6], limiting their applicability to readily available recommender systems.

This study proposes a novel approach that utilizes watch time to generate explicit labels that capture different semantic aspects, enabling more accurate modeling of user preferences. The approach involves two types of labels: Watch-time Percentile Rank (WPR) labels and binary playback progress-related labels. The WPR label represents watch time but is discretized based on the percentile rank in the watch-time distribution, following the approach outlined by Roscoe [29]. This discretization ensures label balance and robustness against outliers. The binary playback progress-related labels are created by binarizing the playback progress using a threshold based on quantiles. By adjusting the quantile threshold, we can create labels that capture different semantics, such as whether a video has been effectively watched or completely watched, among others. Importantly, most of these labels are defined from a distribution perspective and emphasize relative ranking orders. This alignment with recommendation objectives facilitates effective learning.

However, these labels can potentially inherit the bias of watch time, derived from the impact of factors beyond user-item matching, such as the duration of the video. To address the bias issue, we propose a causal adjustment-inspired method [11] to refine the labels and mitigate the impact of these factors. The method involves grouping videos based on biased factors and independently applying our labeling process to each group. Within each group, we assume that the influence of biased factors is negligible, as biased factors have an equal impact on all videos within the group. Additionally, our distribution-level definition of labels ensures that similar label distributions are generated for each group, regardless of the presence of biased factors. This allows us to disregard the impact of biased factors across groups. By mitigating bias during the labeling process, we eliminate the need for debiasing during model training, making these methods applicable to existing models. Considering the inclusion of debiasing in our labeling framework, we refer to it as Debiased Multi-semantics-extracting Labeling (DML).

The main contributions of this work are summarized as follows:

- We propose the incorporation of multiple label categories reflecting the distribution of watch time, aimed at augmenting the utility of watch-time data. In addition, we introduce a causality-based methodology that refines these categories while simultaneously addressing potential bias.
- We introduce a novel framework for relabeling and debiasing that transforms unprocessed organic user feedback into a range of training labels while directly countering label bias issues. This framework aims to maximize the exploitation of informationdense feedback generated by users.
- We conduct extensive offline and online evaluations, effectively demonstrating the superiority of our method over baselines.



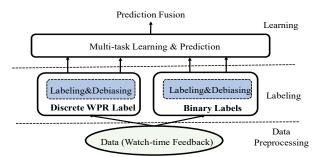


Figure 1: Overview of the system workflow for applying our DML framework, involving three main components: data pre-processing, labeling, and multi-task learning.

2 METHODOLOGY

In this section, we first provide an overview of our Debiased Multisemantic-extracting Labeling framework, and then elaborate on the proposed labeling and debiasing method.

2.1 Workflow Overview

Within the context of short-video applications, the primary form of user feedback is the watch time for each video. This feedback is integral to the development of recommender models. Instead of using this feedback in its original form as a data label, we transform it into a spectrum of labels that underscore its multifaceted semantic dimensions. These labels are subsequently integrated into a multi-task learning architecture to precisely map user preferences. Furthermore, we directly implement debiasing during the labeling phase, thus eliminating the requirement for further debiasing during model training. This refinement enhances the practicability of our approach. The comprehensive system workflow, as illustrated in Figure 1, is divided into three principal components.

• **Data pre-processing.** This section is dedicated to discussing the user log pre-processing phase. Our focus is on refining data quality by reducing noise and applying feature engineering, including statistical feature generation. These initial steps are crucial for data preparation before advanced analyses or model generation.

• Labeling. This section emphasizes the transformation of watch time into discrete watch-time labels and binary labels related to playback progression, underscoring unique semantics. The discrete watch-time labels, representing watch time, are discretized and balanced and and can be utilized as labels for regression tasks. Contrarily, the binary labels related to playback progression indicate whether the user's video consumption has surpassed a specific threshold. Importantly, we incorporate debiasing directly into label generation at the label level, leveraging a causal methodology. This approach eliminates the necessity for debiasing during training, which often involves modifying model or training architectures.

• Learning. Once we have obtained the debiased labels, we employ the Multi-gate Mixture-of-Experts (MMoE) architecture, a widely used architecture in recommendation, to construct our recommender model [26]. Each label serves as an individual learning task, and we optimize the model to fit each task independently. By leveraging the diverse information captured by the different labels, we enhance the modeling of user interests. During the serving phase, we generate multiple ranking lists using the predictions from

CIKM '23, October 21-25, 2023, Birmingham, United Kingdom

individual tasks and the fused predictions. These diverse ranking lists serve as alternative recommendation routes.

The data pre-processing and learning components resemble existing work. Hence, the core novelty lies in our labeling component. We now proceed to describe the methodology for acquiring the two distinct types of debiased labels within our labeling framework.

2.2 Debiased Multi-Semantic-Extracting Labeling Framework

In this section, we explain the proposed discrete watch time label (Watch-time Percentile Rank) and provide details on binary labels.

2.2.1 Watch-time Percentile Rank (WPR). Watch time has the potential to serve as a natural indicator. However, it often exhibits a substantial range and follows a characteristic long-tail distribution. In our scenario, the majority of videos exhibit a watch time of less than 120 seconds. However, there exist certain outliers that might extend beyond an hour, attributable to factors such as repetitive playback or association with particular video genres. To tackle this challenge, we propose the transformation of watch time into a label called "Watch-time Percentile Rank" (WPR). This new label provides a balanced and discrete representation, effectively mitigating the impact of outliers.

• *Definition of WPR*. The concept of utilizing quantiles as a robust measure against outliers, as demonstrated by Aravkin et al. [1], serves as an inspiration for our approach in transforming watch time. We propose the use of special quantiles known as percentiles to convert watch time into a discrete and range-limited label called "Watch-time Percentile Rank" (WPR). The WPR is defined as the percentile rank [29] of a specific watch time within the overall population. It signifies the percentage of all watch times that are equal to or lower than the given watch time in its frequency distribution. As a result, the WPR label does not solely focus on the absolute value of watch time, but rather on its relative rank within the entire population. To generate labels for training examples, we follow these four steps:

- Step 1: We rank all training examples based on their watch time feedback in ascending order.
- **Step 2**: We choose the number of groups N, and set the ratio of each group relative to the entire dataset as q_n ($n \in [1, N]$), subject to the constraint that $q_1 + \cdots + q_N = 1$.
- **Step 3**: We split the ranked data into *N* groups with the order kept, such that the ratio of data falling in *n*-th groups is equal to q_n , *i.e.*, $\frac{|\mathcal{D}_n|}{|\mathcal{D}|} = q_n$. Here \mathcal{D}_n denotes the data that falls in the *n*-th group and \mathcal{D} denotes all data.
- **Step 4**: For each training example (x, y) in D_n , we take $y_{wpr} = \sum_{n'=1}^{n} q_{n'}$ as the WPR label¹.

Let us define the label generation process using the function $g_{wpr}(\cdot)$. For each $(x, y) \in \mathcal{D}$, the transformed label is computed as

$$y_{wpr} = g_{wpr}(x, y; \mathcal{D}; \{q_1, \dots, q_N\}), \tag{1}$$

where *y* denotes the original watch time. Notably, y_{wpr} is constrained within the range of [0, 1] and can only take on one of *N* possible prefix sum values, determined by the set $\{q_1, \ldots, q_N\}$.

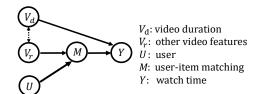


Figure 2: Causal graph to describe the generation process of watch time feedback. *Y* is not only affected by *M*, but also directly by *V* without reflecting user preference.

In order to achieve a balanced distribution of labels, one approach is to set $q_1 = q_2 = \cdots = q_N = 1/N$. This configuration is referred to as the "native WPR" label. However, using this naive method can lead to densely populated labels in areas associated with short watch times. For example, in the Kuaishou scenario with N = 300, there are 41 unique label values within the range of 0-3 seconds, which is the same as the range of 40-90 seconds. Treating each possible label equally during training can result in the model exerting the same effort to differentiate between watch time differences of 0-3 seconds and 40-90 seconds, which is not desirable.

To address this issue, we adopt a progressive finer-grained partitioning strategy, where the intervals between labels within short watch time are set larger, *i.e.*, we enforce $q_1 \ge q_2 \ge \cdots \ge q_N$. The specific values of q_n are determined based on empirical experience². • Label Debiasing. As discussed by previous work [14, 45], the watch-time feedback is not only affected by user-item matching but also directly by the video duration. We could abstract the causal relations with the causal graph in Figure 2, with $M \to Y$ and $V_d \to Y$ to represent the influence of user-item matching M and the direct influence of video duration V_d on Y. Here we assume the matching of a video to U is determined by video features V_r [14, 45], representing by $(U, V_r) \rightarrow M$; and we take $V_d \leftrightarrow V_r$ to represent the item features could potentially affect each other or have a common cause, e.g., the video creator [14]. According to the graph, V_d is a confounder between V_r and Y, its confounding effects would result in bias. Meanwhile, its direct effects are entangled with the effects of user preference, which would mislead the learning of user preference, bringing bias. If directly creating the WPR, it undoubtedly inherits such biases.

To mitigate such biases, the key lies in cutting down the edge $V_d \rightarrow Y$ to model the causal effect of M, which could be estimated with the causal adjustment [14, 45] as follows:

$$\sum_{v_d \in \mathcal{V}_d} P(Y|U, V_r, v_d) P(v_d), \tag{2}$$

where \mathcal{V}_d denotes the all possible video duration. The adjustment works with two mechanisms [14, 28]. Firstly, for sub-populations with the same video duration $V_d = v_d$, the influence of v_d is assumed to be the same. Within each sub-population, relative user preference can be directly obtained through prediction result comparison. Secondly, all possible values of V_d are enumerated with the same $P(V_d)$ for each sub-population in a counterfactual manner, which ensures that the influence of v_d is the same across all sub-populations. This enables the relative user preference could also be obtained via direct comparison across sub-populations.

 $^{^1}$ Original percentile rank would multiply by 100, *i.e.*, $y_{wpr} \times 100$. Here we omit "×100".

²In our scenarios, we select $\{q_1, \ldots, q_N\}$, making the watch time (y) and the WPR (y_{wpr}) satisfy: $1/y_{wpr} \approx a \lceil ln(y) \rceil^2 + b \lceil ln(y) \rceil + c$, where a, b and c are hyperparameters and determined through empirical experience.

We try to simulate the adjustment process during generating the WPR label to achieve debiasing. To achieve this, we first split the interactions into different groups according to the video duration. Then, we simulate the first mechanism of the adjustment by independently running the WPR generation process for each group. To simulate the second mechanism of the adjustment, it is hard to forcibly change the video duration during generating the label to perform enumeration. However, for each video duration group, the generated WPR label obeys the same distribution. We thus could roughly think that the influence of the video duration is the same over different groups, achieving the similar result of the second step of the adjustment. Formally, let \mathcal{D}^{v_d} denote the group data with the video duration of v_d , for each training example (x, y)in \mathcal{D}^{v_d} , we generate the debiased WPR label as follows:

$$y_{wpr}^{d} = g_{wpr}\left(x, y; \mathcal{D}^{v_d}; \{q_1, \dots, q_N\}\right),\tag{3}$$

where *x* could also be represented by (u, v, v_d) . Compared to the original generation process, the only difference is that we perform the process in \mathcal{D}^{v_d} instead of \mathcal{D} .

2.2.2 *Binary Labels.* We next consider creating binary labels to emphasize whether the watching of videos reaches a specific degree, such as whether a video has been effectively watched. To create such labels, we binarize the watch time with a specific percentile threshold. By varying the threshold, we could create different labels with different semantics. Here, we mainly introduce two labels:

Effective View (EV). This label is used to reflect whether a video has been effectively viewed. Specifically, if the watch time on a video exceeds that of 50% of training examples, we think the video is effectively viewed. Formally, for a training example $(x, y) \in \mathcal{D}$, we define the effective view label y_{ev} as follows:

$$y_{ev} = \mathbb{I}(y \ge t_{50}(\mathcal{D})), \tag{4}$$

where $\mathbb{I}(\cdot)$ denotes the indicator function, and $t_{50}(\mathcal{D})$ denotes the 50th percentile (*i.e.*, median) of watch time about \mathcal{D} .

Long View (LV). Similarly, we define the long view label to reflect whether the watch time of a training example has exceeded 75% of watch time in the training dataset. Formally, for a training example (x, y) in \mathcal{D} , the long view label y_{lv} is defined as:

$$y_{lv} = \mathbb{I}(y \ge t_{75}(\mathcal{D})), \tag{5}$$

where $t_{75}(\mathcal{D})$ denotes the 75th percentile of watch time for \mathcal{D} .

• *Label Debiasing.* It is evident that the EV and LV labels also suffer from duration bias, such as longer videos watched by users are easier to obtain positive labels. We next present how to mitigate the bias for these labels.

Duration Bias. As the EV and LV are generated based on watch time, the source of duration bias should be the same as that for the WPR label. We directly apply the same debiasing strategy, *i.e.*, independently running the labeling process for groups split by the video duration. Taking the EV label as an example, for a training example (x, y), we generate the debiased label as follows:

$$y_{ev}^d = \mathbb{I}\left(y \ge t_{50}(\mathcal{D}^{v_d})\right),\tag{6}$$

where v_d denotes the video duration of the sample, \mathcal{D}^{v_d} denotes all data with video duration of v_d in \mathcal{D} , and $t_{50}(\mathcal{D}^{v_d})$ denotes the median of watch time in \mathcal{D}^{v_d} .

Table 1: Statistics of the industrial dataset constructed on the daily collected user logs from Kuaishou.

Data	Field	Size
Daily Log Info	Users Videos Samples Average User Actions	345.5 million 45.1 million 46.2 billion 133.7 / day
Historical Behaviors	Average User Behaviors Max User Behaviors	14.5 thousand 100 thousand

Other Biases. According to previous work [34, 41, 46], other userside or item-side factors like video popularity could also play a similar causal role to the video duration, bringing bias. For the WPR label, we believe that duration bias plays the dominant role, and we thus ignore the biases brought by these biased factors. However, the EV and LV labels could be more susceptive to biases. For example, the EV and LV label of some videos/users could easily always be negative³ even after mitigating duration bias, especially for unpopular videos/inactive users. This would result in oversuppressing unpopular videos and unsatisfying inactive users.

To address this issue, a similar debiasing strategy to duration bias can be adopted, but a more fine-grained group split is needed based on the combination of all possible biased factors [28]. However, such biased factors may be difficult to detect fully, and splitting based on their combination could result in very sparse groups. To overcome this challenge, we propose to use all available features of a user or video as a substitute for such factors and separately perform debiasing on the user side and item (*i.e.*, video) side. Formally, for a training example (x, y), we generate debiased labels from two sides as follows (with the EV label as an example):

item side :
$$y_{ev}^{v} = \mathbb{I}(y \ge t_{50}(\mathcal{D}^{v})),$$

user side : $y_{ev}^{u} = \mathbb{I}(y \ge t_{50}(\mathcal{D}^{u})),$
(7)

where v denotes video features containing v_d and v_r , *i.e.*, $v = [v_d, v_r]$, $\mathcal{D}^v(\mathcal{D}^u)$ denotes all samples with the video (user) features of v(u), and $t_{50}(\mathcal{D}^v)(t_{50}(\mathcal{D}^u))$ denotes its watch time median.

3 EXPERIMENTS

In this section, we conduct both offline and online experiments on real industrial data to evaluate our proposed method, answering the following three research questions: **RQ1**: How is the performance of the proposed DML compared with existing methods? **RQ2**: How do the design choices in DML affect its efficacy? **RQ3**: Can the proposed DML improve real-time video consumption on the Kuaishou video recommendation platform?

3.1 Experimental Settings

• **Data Information.** We conduct experiments on industrial data from Kuaishou, one of the top short-video sharing platforms in China. As shown in Table 1, the size of daily active users on Kuaishou is around 346 million. Every day 45 million short videos are posted and these videos are played 46 billion times in total. On average, each user watches 133.7 short videos per day. To utilize rich behavior information, we collect full user historical behaviors from older logs back months ago. On average, each user watched 14,500

 $^{^{3}}$ We usually do not suffer from the issue for the WPR label, since we take a more fine-grained labeling strategy for it.

Leveraging Watch-time Feedback for Short-Video Recommendations: A Causal Labeling Framework

Table 2: Offline results regarding watch time prediction, where the best results are highlighted in bold and suboptimal results are underlined.

Methods	AUC↑	GAUC↑	MAE↓	MAPE↓	RMSE↓
TR	0.6597	0.6397	24.1743	3.6892	45.4747
WLR	0.6711	0.6551	23.5743	3.1528	43.3776
OR	0.6727	0.6474	22.8930	3.5017	44.3891
D2Q	0.6732	0.6581	22.6728	2.7342	45.5293
DML	0.6763	0.6617	21.7657	2.6039	42.7735

videos in the past six months. We cut off the maximum user behavior sequence length to 100,000, which is about the annual total number of views for heavy users. Specifically, each data sample is associated with an important feature "video duration" denoting the total length of the video, and the feedback of "watch time" denoting the total seconds that the user played this video.

• *Baselines.* To verify the effectiveness of our DML, we compare it with the following methods that focus on leveraging watch time:

- **TR [19].** This refers to the traditional regression method using watch time as the label directly and learning a regression model by minimizing mean squared error (MSE).
- WLR [9]. This refers to Youtube's Weighted Logistic Regression, which learns a logistic regression model by fitting all interactions, reweighted by watch times, and uses the learned odds to estimate watch time during prediction.
- **OR [22].** This refers to an approach that uses ordinal regression [22] to fit watch time, which places emphasis on the relative order of watch times during the learning process.
- D2Q [45]. This is a SOTA method in watch time prediction. It uses backdoor adjustment to address duration bias and involves fitting duration-dependent quantiles of watch time using MSE.

To ensure a fair comparison, we implement all methods within Kuaishou's multi-task learning framework, developed based on the MMoE algorithm [26] and including other tasks such as click prediction and complete watching prediction. For all methods, we employ the AdaGrad optimizer [25] in the embedding layer with a learning rate of 0.05. The DNN parameters are updated using the Adam optimizer [18] with a learning rate of 5e-6, and the batch size is set to 8192. These choices are based on empirical observations.

3.2 Offline Evaluation (RQ1 & RQ2)

Offline Setting. We use samples collected over a 23-hour period as the training data, with samples collected during the subsequent hour as the testing data. We evaluate watch-time prediction performance using two types of evaluation metrics: ranking metrics (AUC and GAUC, which is AUC averaged over users) and accuracy metrics (MAE, RMSE, and MAPE [10], which refers to Mean Absolute Percentage Error). We would convert the prediction results back into watch time when computing these metrics if quantile-based labels are employed, following [45].

3.2.1 Performance Comparison (RQ1). The comparison results are summarized in Table 2, where we draw the following observations:

 Our DML outperforms all baselines on all metrics, highlighting its effectiveness in unlocking the potential of watch time for modeling real user interest. This success can be attributed to its

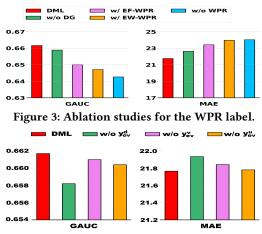


Figure 4: Ablation studies for the binary labels.

ability to extract diverse semantics contained in watch time and perform label debiasing.

- D2Q outperforms other baselines in most of the metrics. This can be mainly attributed to its additional considerations for debiasing, which highlights the importance of addressing bias issues when leveraging watch time. However, compared to DML, although D2Q also conducts debiasing, it consistently performs worse. This is because D2Q fails to consider the diverse semantics of watch time that DML could capture.
- TR exhibits the worst performance among all compared methods, likely due to its direct utilization of watch time as the sole label. Although OR utilizes watch time similarly, it outperforms TR, which may be attributed to its emphasis on the relative ranking order of watch time for learning user preference.

3.2.2 Ablation Studies (RQ2). We next conduct experiments to study the influence of design choices in the WPR labels and the necessity of binary labels (taking the EV label as an example).

Studies on the WPR Label. There are two critical components when generating the WPR label: debiasing and progressive percentile splitting. Our debiasing relies on two main designs: 1) grouping based on duration and 2) using the percentile-based label to keep similar label distributions across different duration groups. To examine these designs, we conducted two variants of DML: DML without duration-based grouping (w/o DG), and DML with finishing playing rate (w/o WPR), which uses the playing rate label instead of the percentile-based label WPR. To verify the progressive percentile splitting, we introduce two additional variants: DML with equal-frequency WPR (w/ EF-WPR), *i.e.*, making $q_k = 1/N$ in Equation (1), and DML with equal-width WPR (w/ EW-WPR), which makes each group of watch time span an equal width⁴. Figure 3 summarizes the results of DML and its variants on GAUC and MAE metrics.

From the figure, we have two main observations. Firstly, we observe distinct declines in performance upon removing the durationbased grouping (w/o DG) or replacing the WPR with the playing rate (w/o WPR). These findings suggest that debiasing is crucial for capturing real user preference from watch time and that both debiasing designs are necessary. Secondly, the variants with equalfrequency WPR and equal-width WPR both perform worse than

⁴The EW-WPR also cannot bring similar label distributions across duration groups.

the original WPR. The equal-frequency WPR pursues a balanced label distribution but places excessive attention on shorter watch times, while DML w/ EW-WPR pursues equal treatment of different watch times without maintaining balance. The original WPR could strike a balance between the two variants, achieving better results.

Studies on the Binary Label. We used the effective view (EV) label as an example to study the influence of binary labels. To better utilize the EV label, we primarily focus on resolving duration bias (y_{ev}^d) , as well as other biases from the item side (y_{ev}^v) and user side (y_{ev}^u) . To study the influence of these debiasing designs, we conduct experiments by removing the corresponding debiased labels, i.e., removing y_{ev}^d , y_{ev}^v , and y_{ev}^u , respectively. The results are presented in Figure 4. It is evident that removing bias from each perspective is helpful for improving performance, with mitigating duration bias having the most significant influence on the effectiveness of DML.

3.3 Online Evaluation (RQ3)

Online Setting. We conduct an online A/B test to further evaluate the proposed method. Specifically, we run DML, WLR and D2Q, trained with offline data, for 5 consecutive days on Kuaishou's two recommendation channels: Featured-Video Tab and Slide Tab. We then report the average performance over the 5 days. Here, we use WLR as the control group, and implement DML by gradually adding different labels to study their influence, where each implementation is denoted by "DML(labels)". For example, DML (y_{wpr}^d) means only using the debiased WPR label. We utilize two evaluation metrics: Watch Time, measuring total user video consumption within a segment, and App Usage, offering insights into how frequently users access and engage with the Kuaishou App.

Performance Comparison. The performance of the evaluated methods, as tested concurrently on the Kuaishou App, is presented in Table 3, where we draw three observations. Firstly, the improvement in performance upon utilizing the WPR label over WLR and D2Q demonstrates the effectiveness of utilizing our percentile rankbased labels. Secondly, the enhancement of both Watch Time and App Usage metrics when employing the debiased WPR label verifies the efficacy of the debiasing approach. Lastly, the incorporation of multiple EV or LV labels, addressing biases originating from video duration, user-side, and item-side factors, resulted in a rise in both metrics. This substantiates that these labels can capture distinct information and address various forms of biases.

4 RELATED WORK

• Watch-time Feedback Utilization. Watch-time feedback is a crucial signal for user preferences in video recommendation [47]. Leveraging this feedback to build effective recommenders has gained significant attention [3, 4, 9, 14, 19, 45, 47]. Many of these approaches focus on creating a watch time prediction task to leverage this feedback [3, 4, 9, 19]. For instance, the pioneering work WLR [9] use the feedback to adjust clicks' weights during training, implicitly predicting watch time. Others directly use the feedback as labels for training prediction models [3, 4, 19], potentially introducing bias towards longer videos. To address biases, DVR [47] introduces the Watch Time Gain metric, while D2Q [45] uses quantile-based labels based on backdoor adjustment [28]. Unlike D2Q, our method adopts a progressive label-splitting strategy to form percentile-based labels (Section 2.2.1). Apart from watch time prediction tasks,

Table 3: Online A/B test results. "WT" denotes the metric Watch Time, and "AU" denotes the metric App Usage.

Business Scenarios	Featured-Video Tab		Slide Tab	
Busilless Scenarios	WT	AU	WT	AU
WLR	-	-	-	-
D2Q	+0.273%	+0.114%	+0.358%	+0.135%
$DML(y_{wpr})$	+0.694%	+0.207%	+0.648%	+0.228%
$DML(y_{wpr}^{d})$	+1.048%	+0.332%	+1.080%	+0.412%
$DML(y_{wpr}^{d}, \{y_{ev}^{d}, y_{ev}^{v}, y_{ev}^{u}\})$	+2.230%	+0.773%	+2.057%	+0.709%
$\text{DML}(y^{d'}_{wpr}, \{y^{d}_{lv}, y^{v}_{lv}, y^{u}_{lv}\})$	+1.549%	+0.566%	+1.284%	+0.555%

some studies convert watch time into binary labels [7, 12, 14, 24], focusing on complete video watching, overlooking other aspects. In contrast, our approach captures diverse watch time semantics simultaneously, using multi-task learning to enhance recommendations mutually. Among these works, only DCR [14] employs causal estimation to tackle biases but involves model modifications. Unlike DCR, our method performs debiasing during label generation without modifying the model.

• Recommendation Debiasing. Recommender systems grapple with biases [6], including position bias [8, 16, 17], selection bias [15, 27, 32], and popularity bias [41, 46] etc. Three key research avenues have emerged to address these biases. The first approach centers on reweighting [30, 31, 36, 40], with inverse propensity scores [31] as a representative technique. This method modifies the training distribution via reweighting to achieve debiasing. However, estimating weights can pose challenges [14]. The second approach employs unbiased data for model learning [2, 5, 20, 37], though obtaining such data is often costly. A third avenue targets biases from a causal standpoint, categorized into intervention [13, 34, 43, 46] and counterfactual methods [35, 41, 44]. The intervention method incorporates causal adjustments [45, 46] like backdoor adjustment or other deconfounding strategies [23, 38], such as representation balancing, to tackle bias from confounding [28]. The counterfactual method employs counterfactual reasoning to debias, typically by comparing factual and counterfactual scenarios [35, 41]. These methods generally perform debiasing during model learning, potentially altering model structures or training processes. In contrast, our causal method operates in full pre-processing, debiasing during label generation or refinement.

5 CONCLUSION

This study delves into leveraging watch time for improved and unbiased modeling of user preferences. We introduce an innovative causal labeling framework, DML, which employs watch time to generate various labels encompassing diverse semantic aspects while incorporating debiasing techniques. Both online and offline experiments are executed on real-world data, offering valuable insights into our approach's efficacy. Results highlight DML's potential in enhancing online video consumption, with its deployment already underway in Kuaishou. However, the current label definition and debiasing process rely on prior knowledge and human expertise. In the future, we plan to develop automated methods to streamline this and align better with online recommendations.

ACKNOWLEDGMENTS

This work is supported by the National Natural Science Foundation of China (62272437), and the CCCD Key Lab of Ministry of Culture and Tourism. Leveraging Watch-time Feedback for Short-Video Recommendations: A Causal Labeling Framework

CIKM '23, October 21-25, 2023, Birmingham, United Kingdom

REFERENCES

- Aleksandr Aravkin, Aurelie Lozano, Ronny Luss, and Prabhajan Kambadur. 2014. Orthogonal Matching Pursuit for Sparse Quantile Regression. In Proceedings of the 2014 IEEE International Conference on Data Mining (ICDM '14). IEEE Computer Society, USA, 11–19. https://doi.org/10.1109/ICDM.2014.134
- [2] Stephen Bonner and Flavian Vasile. 2018. Causal Embeddings for Recommendation. In Proceedings of the 12th ACM Conference on Recommender Systems (Vancouver, British Columbia, Canada) (RecSys '18). Association for Computing Machinery, New York, NY, USA, 104–112. https://doi.org/10.1145/3240323.3240360
- [3] Qingpeng Cai, Shuchang Liu, Xueliang Wang, Tianyou Zuo, Wentao Xie, Bin Yang, Dong Zheng, Peng Jiang, and Kun Gai. 2023. Reinforcing User Retention in a Billion Scale Short Video Recommender System. In Companion Proceedings of the ACM Web Conference 2023 (Austin, TX, USA) (WWW '23 Companion). Association for Computing Machinery, New York, NY, USA, 421–426. https: //doi.org/10.1145/3543873.3584640
- [4] Qingpeng Cai, Zhenghai Xue, Chi Zhang, Wanqi Xue, Shuchang Liu, Ruohan Zhan, Xueliang Wang, Tianyou Zuo, Wentao Xie, Dong Zheng, Peng Jiang, and Kun Gai. 2023. Two-Stage Constrained Actor-Critic for Short Video Recommendation. In *Proceedings of the ACM Web Conference 2023* (Austin, TX, USA) (WWW '23). Association for Computing Machinery, New York, NY, USA, 865–875. https://doi.org/10.1145/3543507.3583259
- [5] Jiawei Chen, Hande Dong, Yang Qiu, Xiangnan He, Xin Xin, Liang Chen, Guli Lin, and Keping Yang. 2021. AutoDebias: Learning to Debias for Recommendation. In Proceedings of the 44th International ACM SIGIR Conference on Research and Development in Information Retrieval (Virtual Event, Canada) (SI-GIR '21). Association for Computing Machinery, New York, NY, USA, 21–30. https://doi.org/10.1145/3404835.3462919
- [6] Jiawei Chen, Hande Dong, Xiang Wang, Fuli Feng, Meng Wang, and Xiangnan He. 2023. Bias and Debias in Recommender System: A Survey and Future Directions. ACM Trans. Inf. Syst. 41, 3, Article 67 (feb 2023), 39 pages. https://doi.org/10. 1145/3564284
- [7] Germán Cheuque, José Guzmán, and Denis Parra. 2019. Recommender Systems for Online Video Game Platforms: The Case of STEAM. In Companion Proceedings of The 2019 World Wide Web Conference (San Francisco, USA) (WWW '19). Association for Computing Machinery, New York, NY, USA, 763-771. https://doi.org/10.1145/3308560.3316457
- [8] Andrew Collins, Dominika Tkaczyk, Akiko Aizawa, and Joeran Beel. 2018. A Study of Position Bias in Digital Library Recommender Systems. arXiv:1802.06565
- [9] Paul Covington, Jay Adams, and Emre Sargin. 2016. Deep Neural Networks for YouTube Recommendations. In Proceedings of the 10th ACM Conference on Recommender Systems (Boston, Massachusetts, USA) (RecSys '16). Association for Computing Machinery, New York, NY, USA, 191–198. https://doi.org/10.1145/ 2959100.2959190
- [10] Arnaud de Myttenaere, Boris Golden, Bénédicte Le Grand, and Fabrice Rossi. 2016. Mean Absolute Percentage Error for regression models. *Neurocomputing* 192 (2016), 38–48. https://doi.org/10.1016/j.neucom.2015.12.114 Advances in artificial neural networks, machine learning and computational intelligence.
- [11] Constantine E Frangakis and Donald B Rubin. 2002. Principal stratification in causal inference. *Biometrics* 58, 1 (2002), 21–29. https://doi.org/10.1111/j.0006-341x.2002.00021.x
- [12] Xudong Gong, Qinlin Feng, Yuan Zhang, Jiangling Qin, Weijie Ding, Biao Li, Peng Jiang, and Kun Gai. 2022. Real-Time Short Video Recommendation on Mobile Devices. In Proceedings of the 31st ACM International Conference on Information & Knowledge Management (Atlanta, GA, USA) (CIKM '22). Association for Computing Machinery, New York, NY, USA, 3103–3112. https: //doi.org/10.1145/3511808.3557065
- [13] Ming He, Xin Chen, Xinlei Hu, and Changshu Li. 2022. Causal Intervention for Sentiment De-Biasing in Recommendation. In Proceedings of the 31st ACM International Conference on Information & Knowledge Management (Atlanta, GA, USA) (CIKM '22). Association for Computing Machinery, New York, NY, USA, 4014–4018. https://doi.org/10.1145/3511808.3557558
- [14] Xiangnan He, Yang Zhang, Fuli Feng, Chonggang Song, Lingling Yi, Guohui Ling, and Yongdong Zhang. 2023. Addressing Confounding Feature Issue for Causal Recommendation. ACM Trans. Inf. Syst. 41, 3, Article 53 (feb 2023), 23 pages. https://doi.org/10.1145/3559757
- [15] José Miguel Hernández-Lobato, Neil Houlsby, and Zoubin Ghahramani. 2014. Probabilistic Matrix Factorization with Non-Random Missing Data. In Proceedings of the 31st International Conference on International Conference on Machine Learning - Volume 32 (Beijing, China) (ICML'14). JMLR.org, II–1512–II–1520. https://doi.org/10.5555/3044805.3045061
- [16] Thorsten Joachims, Laura Granka, Bing Pan, Helene Hembrooke, and Geri Gay. 2005. Accurately Interpreting Clickthrough Data as Implicit Feedback. In Acm Sigir Forum (Salvador, Brazil) (SIGIR '05). Association for Computing Machinery, New York, NY, USA, 154–161. https://doi.org/10.1145/1076034.1076063
- [17] Thorsten Joachims, Laura Granka, Bing Pan, Helene Hembrooke, Filip Radlinski, and Geri Gay. 2007. Evaluating the Accuracy of Implicit Feedback from Clicks and Query Reformulations in Web Search. ACM Trans. Inf. Syst. 25, 2 (apr 2007),

7-es. https://doi.org/10.1145/1229179.1229181

- [18] Diederik P Kingma and Jimmy Ba. 2014. Adam: A method for stochastic optimization. arXiv preprint arXiv:1412.6980 (2014).
- [19] Dingcheng Li, Xu Li, Jun Wang, and Ping Li. 2020. Video Recommendation with Multi-Gate Mixture of Experts Soft Actor Critic. In Proceedings of the 43rd International ACM SIGIR Conference on Research and Development in Information Retrieval (Virtual Event, China) (SIGIR '20). Association for Computing Machinery, New York, NY, USA, 1553–1556. https://doi.org/10.1145/3397271.3401238
- [20] Haoxuan Li, Yanghao Xiao, Chunyuan Zheng, and Peng Wu. 2023. Balancing Unobserved Confounding with a Few Unbiased Ratings in Debiased Recommendations. In Proceedings of the ACM Web Conference 2023 (Austin, TX, USA) (WWW '23). Association for Computing Machinery, New York, NY, USA, 1305–1313. https://doi.org/10.1145/3543507.3583495
- [21] Kunpeng Li, Guangcui Shao, Naijun Yang, Xiao Fang, and Yang Song. 2022. Billion-User Customer Lifetime Value Prediction: An Industrial-Scale Solution from Kuaishou. In Proceedings of the 31st ACM International Conference on Information & Knowledge Management (Atlanta, GA, USA) (CIKM '22). Association for Computing Machinery, New York, NY, USA, 3243–3251. https: //doi.org/10.1145/3511808.3557152
- [22] Ling Li and Hsuan-Tien Lin. 2006. Ordinal Regression by Extended Binary Classification. In Proceedings of the 19th International Conference on Neural Information Processing Systems (Canada) (NIPS'06). MIT Press, Cambridge, MA, USA, 865–872. https://doi.org/10.5555/2976456.2976565
- [23] Qian Li, Xiangmeng Wang, Zhichao Wang, and Guandong Xu. 2023. Be Causal: De-Biasing Social Network Confounding in Recommendation. ACM Trans. Knowl. Discov. Data 17, 1, Article 14 (feb 2023), 23 pages. https://doi.org/10.1145/3533725
- [24] Yang Liu, Cheng Lyu, Zhiyuan Liu, and Dacheng Tao. 2019. Building Effective Short Video Recommendation. In 2019 IEEE International Conference on Multimedia & Expo Workshops (ICMEW). 651–656. https://doi.org/10.1109/ICMEW.2019. 00126
- [25] Agnes Lydia and Sagayaraj Francis. 2019. Adagrad—an optimizer for stochastic gradient descent. Int. J. Inf. Comput. Sci 6, 5 (2019), 566–568.
- [26] Jiaqi Ma, Zhe Zhao, Xinyang Yi, Jilin Chen, Lichan Hong, and Ed H. Chi. 2018. Modeling Task Relationships in Multi-Task Learning with Multi-Gate Mixtureof-Experts. In Proceedings of the 24th ACM SIGKDD International Conference on Knowledge Discovery & Data Mining (London, United Kingdom) (KDD '18). Association for Computing Machinery, New York, NY, USA, 1930–1939. https: //doi.org/10.1145/3219819.3220007
- [27] Benjamin M. Marlin, Richard S. Zemel, Sam Roweis, and Malcolm Slaney. 2007. Collaborative Filtering and the Missing at Random Assumption. In Proceedings of the Twenty-Third Conference on Uncertainty in Artificial Intelligence (Vancouver, BC, Canada) (UAI'07). AUAI Press, Arlington, Virginia, USA, 267–275. https: //doi.org/10.5555/3020488.3020521
- [28] Judea Pearl. 2009. Causality. Cambridge university press.
- [29] John T Roscoe. 1975. Fundamental research statistics for the behavioral sciences [by] John T. Roscoe.
- [30] Yuta Saito, Suguru Yaginuma, Yuta Nishino, Hayato Sakata, and Kazuhide Nakata. 2020. Unbiased Recommender Learning from Missing-Not-At-Random Implicit Feedback. In Proceedings of the 13th International Conference on Web Search and Data Mining (Houston, TX, USA) (WSDM '20). Association for Computing Machinery, New York, NY, USA, 501–509. https://doi.org/10.1145/3336191.3371783
- [31] Tobias Schnabel, Adith Swaminathan, Ashudeep Singh, Navin Chandak, and Thorsten Joachims. 2016. Recommendations as Treatments: Debiasing Learning and Evaluation. In Proceedings of the 33rd International Conference on International Conference on Machine Learning - Volume 48 (New York, NY, USA) (ICML'16). JMLR.org, 1670–1679. https://doi.org/10.5555/3045390.3045567
- [32] Harald Steck. 2013. Evaluation of Recommendations: Rating-Prediction and Ranking. In Proceedings of the 7th ACM Conference on Recommender Systems (Hong Kong, China) (RecSys '13). Association for Computing Machinery, New York, NY, USA, 213–220. https://doi.org/10.1145/2507157.2507160
- [33] Linpeng Tang, Qi Huang, Amit Puntambekar, Ymir Vigfusson, Wyatt Lloyd, and Kai Li. 2017. Popularity Prediction of Facebook Videos for Higher Quality Streaming. In Proceedings of the 2017 USENIX Conference on Usenix Annual Technical Conference (Santa Clara, CA, USA) (USENIX ATC '17). USENIX Association, USA, 111–123.
- [34] Wenjie Wang, Fuli Feng, Xiangnan He, Xiang Wang, and Tat-Seng Chua. 2021. Deconfounded Recommendation for Alleviating Bias Amplification. In Proceedings of the 27th ACM SIGKDD Conference on Knowledge Discovery & Data Mining (Virtual Event, Singapore) (KDD '21). Association for Computing Machinery, New York, NY, USA, 1717–1725. https://doi.org/10.1145/3447548.3467249
- [35] Wenjie Wang, Fuli Feng, Xiangnan He, Hanwang Zhang, and Tat-Seng Chua. 2021. Clicks Can Be Cheating: Counterfactual Recommendation for Mitigating Clickbait Issue. In Proceedings of the 44th International ACM SIGIR Conference on Research and Development in Information Retrieval (Virtual Event, Canada) (SIGIR '21). Association for Computing Machinery, New York, NY, USA, 1288–1297. https://doi.org/10.1145/3404835.3462962
- [36] Xiaojie Wang, Rui Zhang, Yu Sun, and Jianzhong Qi. 2019. Doubly Robust Joint Learning for Recommendation on Data Missing Not at Random. In Proceedings

of the 36th International Conference on Machine Learning (Proceedings of Machine Learning Research, Vol. 97), Kamalika Chaudhuri and Ruslan Salakhutdinov (Eds.). PMLR, 6638–6647. https://proceedings.mlr.press/v97/wang19n.html

- [37] Xiaojie Wang, Rui Zhang, Yu Sun, and Jianzhong Qi. 2021. Combating Selection Biases in Recommender Systems with a Few Unbiased Ratings. In Proceedings of the 14th ACM International Conference on Web Search and Data Mining (Virtual Event, Israel) (WSDM '21). Association for Computing Machinery, New York, NY, USA, 427–435. https://doi.org/10.1145/3437963.3441799
- [38] Yixin Wang, Dawen Liang, Laurent Charlin, and David M. Blei. 2020. Causal Inference for Recommender Systems. In Proceedings of the 14th ACM Conference on Recommender Systems (Virtual Event, Brazil) (RecSys '20). Association for Computing Machinery, New York, NY, USA, 426–431. https://doi.org/10.1145/ 3383313.3412225
- [39] Yu-Huan Wang, Tian-Jun Gu, and Shyang-Yuh Wang. 2019. Causes and Characteristics of Short Video Platform Internet Community Taking the TikTok Short Video Application as an Example. In 2019 IEEE International Conference on Consumer Electronics - Taiwan (ICCE-TW). IEEE, 1–2. https://doi.org/10.1109/ICCE-TW46550.2019.8992021
- [40] Zhenlei Wang, Shiqi Shen, Zhipeng Wang, Bo Chen, Xu Chen, and Ji-Rong Wen. 2022. Unbiased Sequential Recommendation with Latent Confounders. In Proceedings of the ACM Web Conference 2022 (Virtual Event, Lyon, France) (WWW '22). Association for Computing Machinery, New York, NY, USA, 2195–2204. https://doi.org/10.1145/3485447.3512092
- [41] Tianxin Wei, Fuli Feng, Jiawei Chen, Ziwei Wu, Jinfeng Yi, and Xiangnan He. 2021. Model-Agnostic Counterfactual Reasoning for Eliminating Popularity Bias in Recommender System. In Proceedings of the 27th ACM SIGKDD Conference on Knowledge Discovery & Data Mining (Virtual Event, Singapore) (KDD '21). Association for Computing Machinery, New York, NY, USA, 1791–1800. https: //doi.org/10.1145/3447548.3467289
- [42] Siqi Wu, Marian-Andrei Rizoiu, and Lexing Xie. 2018. Beyond Views: Measuring and Predicting Engagement in Online Videos. In Proceedings of the Twelfth International Conference on Web and Social Media, ICWSM 2018, Stanford, California,

USA, June 25-28, 2018. AAAI Press, 434–443. https://aaai.org/ocs/index.php/ ICWSM/ICWSM18/paper/view/17892

- [43] Mengyue Yang, Quanyu Dai, Zhenhua Dong, Xu Chen, Xiuqiang He, and Jun Wang. 2021. Top-N Recommendation with Counterfactual User Preference Simulation. In Proceedings of the 30th ACM International Conference on Information & Knowledge Management (Virtual Event, Queensland, Australia) (CIKM '21). Association for Computing Machinery, New York, NY, USA, 2342–2351. https://doi.org/10.1145/3459637.3482305
- [44] Yuxin Ying, Fuzhen Zhuang, Yongchun Zhu, Deqing Wang, and Hongwei Zheng. 2023. CAMUS: Attribute-Aware Counterfactual Augmentation for Minority Users in Recommendation. In Proceedings of the ACM Web Conference 2023 (Austin, TX, USA) (WWW '23). Association for Computing Machinery, New York, NY, USA, 1396–1404. https://doi.org/10.1145/3543507.3583538
- [45] Ruohan Zhan, Changhua Pei, Qiang Su, Jianfeng Wen, Xueliang Wang, Guanyu Mu, Dong Zheng, Peng Jiang, and Kun Gai. 2022. Deconfounding Duration Bias in Watch-Time Prediction for Video Recommendation. In Proceedings of the 28th ACM SIGKDD Conference on Knowledge Discovery and Data Mining (Washington DC, USA) (KDD '22). Association for Computing Machinery, New York, NY, USA, 4472–4481. https://doi.org/10.1145/3534678.3539092
- [46] Yang Zhang, Fuli Feng, Xiangnan He, Tianxin Wei, Chonggang Song, Guohui Ling, and Yongdong Zhang. 2021. Causal Intervention for Leveraging Popularity Bias in Recommendation. In Proceedings of the 44th International ACM SIGIR Conference on Research and Development in Information Retrieval (Virtual Event, Canada) (SIGIR '21). Association for Computing Machinery, New York, NY, USA, 11–20. https://doi.org/10.1145/3404835.3462875
- [47] Yu Zheng, Chen Gao, Jingtao Ding, Lingling Yi, Depeng Jin, Yong Li, and Meng Wang. 2022. DVR: Micro-Video Recommendation Optimizing Watch-Time-Gain under Duration Bias. In Proceedings of the 30th ACM International Conference on Multimedia (Lisboa, Portugal) (MM '22). Association for Computing Machinery, New York, NY, USA, 334–345. https://doi.org/10.1145/3503161.3548428