# **Subclass-balancing Contrastive Learning for Long-tailed Recognition**

Chengkai Hou<sup>1</sup>, Jieyu Zhang<sup>2</sup>, Haonan Wang<sup>3</sup>, Tianyi Zhou<sup>4\*</sup>

<sup>1</sup>Jilin university, <sup>2</sup>University of Washington, <sup>3</sup>National University of Singapore

<sup>4</sup> University of Maryland

houck20@mails.jlu.edu.cn, jieyuz2@cs.washington.edu, haonan.wang@u.nus.edu tianyi@umd.edu

## **Abstract**

Long-tailed recognition with imbalanced class distribution naturally emerges in practical machine learning applications. Existing methods such as data reweighing, resampling, and supervised contrastive learning enforce the class balance with a price of introducing imbalance between instances of head class and tail class, which may ignore the underlying rich semantic substructures of the former and exaggerate the biases in the latter. We overcome these drawbacks by a novel "subclass-balancing contrastive learning (SBCL)" approach that clusters each head class into multiple subclasses of similar sizes as the tail classes and enforce representations to capture the two-layer class hierarchy between the original classes and their subclasses. Since the clustering is conducted in the representation space and updated during the course of training, the subclass labels preserve the semantic substructures of head classes. Meanwhile, it does not overemphasize tail class samples, so each individual instance contribute to the representation learning equally. Hence, our method achieves both the instance- and subclass-balance, while the original class labels are also learned through contrastive learning among subclasses from different classes. We evaluate SBCL over a list of long-tailed benchmark datasets and it achieves the state-of-the-art performance. In addition, we present extensive analyses and ablation studies of SBCL to verify its advantages. Our code is available at https://github.com/JackHck/ subclass-balancing-contrastive-learning.

#### 1. Introduction

In reality, the datasets often follow the Zipfian distribution over classes with a long tail [57, 75], *i.e.*, a few classes (head classes) containing significantly more instances than the remaining tail classes. Such tail classes could be of great importance for high-stake applications, *e.g.*, patient

class in medical diagnosis or accident class in autonomous driving [6,55]. However, training on such class-imbalanced datasets can result in a severely biased model with noticeable performance drop in classification tasks [2,4,13,47,64,68,71].

To overcome the challenges posed by long-tailed data, data resampling [2,4,9,54] and loss reweighing [5,6,15,17] have been widely applied but they cannot fully leverage all the head-class samples. Very recent work discovered that supervised contrastive learning (SCL) [36] can achieve state-of-the-art (SOTA) performance on benchmark datasets of long-tailed recognition [33,41]. Specifically, the *k*-positive contrastive learning (KCL) [33] and its subsequent work targeted supervised contrastive learning (TSC) [41] revamp SCL by encouraging the learned feature space to be class-balanced and uniformly distributed. However, those methods enforcing class-balance often come with a price of instance-imbalance, *i.e.*, each individual instance of tail classes would have much greater impact on model training than that of head classes.

Such instance-imbalance can result in significant degradation of the performance on long-tailed recognition for several reasons. On the one hand, the limited samples in each tail class might not be sufficiently representative of the whole class. So even a small bias of them can be enormously exaggerated by class-balancing methods and result in sub-optimal learning of classifiers or representations. On the other hand, head classes usually have more complicated semantic substructures, e.g., multiple high-density regions of the data distribution, so simply downweighing samples of head classes and treating them equally can easily lose critical structural information. For example, images of a head class "cat" might be highly diverse in breeds and colors, which need to be captured by different features but downweighing or subsampling them may easily lose such information, while a tail class "platypus" might only contain a few similar images that are unlikely to cover all the representative features. Therefore, it is non-trivial to enforce both class-balance and instance-balance simultaneously in the same method.

<sup>\*</sup>Corresponding author

Can we remove the negative impact of class-imbalance while still retain the advantages of instance-balance? In this paper, we achieve both through subclass-balancing contrastive learning (SBCL), a novel supervised contrastive learning defined on subclasses, which are the clusters within each head class, have comparable size as tail classes, and are adaptively updated during the training. Instead of sacrificing instance-balance for class-balance, our method achieves both instance- and subclass-balance by exploring the headclass structure in the learned representation space of the model-in-training. In particular, we propose a bi-granularity contrastive loss that enforces a sample (1) to be closer to samples from the same subclass than all the other samples; and (2) to be closer to samples from a different subclass but the same class than samples from any other subclasses. While the former learns representations with balanced and compact subclasses, the latter preserves the class structure on subclass level by encouraging the same class's subslasses to be closer to each other than to any different class's subclasses. Hence, it can learn an accurate classifier distinguishing original classes while enjoy both the instance- and subclass-balance.

In this paper, we apply SBCL for several visual recognition tasks to demonstrate SBCL superiority over other previous works (*e.g.*, KCL [33], TSC [41]). To summarize, this paper makes the following contributions:

- (a). We provide a new design principal of leveraging supervised contrastive learning for long-tailed recognition, *i.e.*, aiming at achieving both instance- and subclass-balance instead of class-balance at the expense of instance-balance.
- (b). We propose a novel instantiation of the aforementioned design principal, subclass-balancing contrastive learning (SBCL), which consists of two major components, namely, subclass-balancing adaptive clustering and bigranularity contrastive loss.
- (c). Empirically, we compare the SBCL against state-of-theart methods on three visual tasks: image classification, object detection, and instance segmentation to demonstrate its effectiveness on handling class imbalance. We also conduct a series of experiments to analyze the efficacy of SBCL.

# 2. Background and notations

**Long-tailed recognition.** Long-tailed recognition aims to learn a classifier from a training dataset with long-tailed class distribution, *i.e.*, a few classes contain many data (head classes) while most classes contain only a few data (tail classes), where the major challenge is to require model recognizing all classes equally well. Let  $\mathcal{D} = \{x_i, y_i\}_{i \in [n]}$  be a long-tailed training dataset, where  $x_i$  denotes a sample and  $y_i \in [C]$  denotes its label. Denote by  $\mathcal{D}_k \subseteq \mathcal{D}$  the set of

instances belonging to class k and  $n_k = |\mathcal{D}_k|$  is the number of samples in class k. The total number of training samples over C classes is  $n = \sum_{k=1}^C n_k$ . Without loss of generality, we follow prior work [28,34] to assume that the classes are sorted by cardinality in decreasing order  $(i.e., \text{ if } i < j, \text{ then } n_i \geq n_j)$ , and  $n_1 \gg n_C$ . In addition, we define the imbalance ratio as  $\max_{k \in [C]} (n_k) / \min_{k \in [C]} (n_k) = n_1/n_C$ . Finally, let  $f_{\theta}(\cdot)$  be a deep feature extractor, e.g., a neural network, parameterized by  $\theta$  and  $\mathbf{w}_c$  is the linear classifier of class c, then the classifier we aim to learn is  $h(x_i) = \arg\max_{c \in [C]} \mathbf{w}_c^{\top} f_{\theta}(x_i)$ .

Supervised contrastive learning. Recent studies have shown that supervised contrastive learning (SCL) [36] provides a strong performance gain for long-tailed recognition and its variants have achieved state-of-the-art (SOTA) performance [33,41]. Specifically, SCL learns the feature extractor  $f_{\theta}(\cdot)$  via maximizing the discriminativeness of positive instances, *i.e.*, instances from the same class, and the learning objective for a single training data  $(x_i, y_i)$  in a batch  $\mathcal{B} = \{(x_i, y_i)\}_{i \in [N]}$ , is

$$\mathcal{L}_{SCL} = \sum_{i=1}^{N} -\frac{1}{|\tilde{P}_i|} \sum_{z_n \in \tilde{P}_i} \log \frac{\exp(z_i \cdot z_p^{\top} / \tau)}{\sum_{z_a \in \tilde{V}_i} \exp(z_i \cdot z_a^{\top} / \tau)}, \quad (1)$$

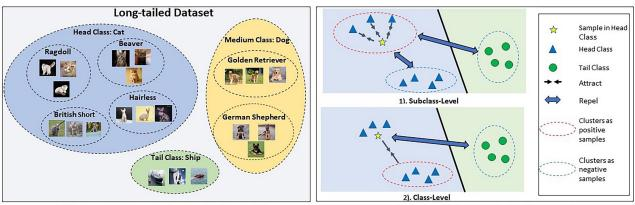
where  $\tau$  is the temperature hyperparameter,  $z_i = f_\theta(x_i)$  is the feature generated from  $x_i$ ,  $V_i = \{z_i\}_{i \in [N]} \setminus \{z_i\}$  is the current batch of features except for  $z_i$ ,  $P_i = \{z_j \in V_i : y_j = y_i\}$  is a set of instances with the same label as  $x_i$ . Finally, let  $\tilde{z}_i$  be the feature of  $\tilde{x}_i$ , the augmented version of  $x_i$ , and for any set  $S_i$  indexed by i, we use  $\tilde{S}_i = S_i \cup \{\tilde{z}_i\}$ , e.g.,  $\tilde{V}_i = V_i \cup \{\tilde{z}_i\}$ . However, for the long-tailed datasets, the feature spaces is dominated by head classes and thus have limited capability of semantic discrimination [33]. To address this, the k-positive contrastive learning (KCL) [33] attempts to balance the feature space by keeping the number of positive instances in  $\tilde{P}_i$  equal for each class, leading to the following loss

$$\mathcal{L}_{KCL} = \sum_{i=1}^{N} -\frac{1}{k+1} \sum_{z_p \in \tilde{P}_i^k} \log \frac{\exp(z_i \cdot z_p^\top / \tau)}{\sum_{z_a \in \tilde{V}_i} \exp(z_i \cdot z_a^\top / \tau)}$$
(2)

where  $P_i^k$  is a subset of  $P_i$  with k randomly drawn instances. Finally, the learned feature extractor  $f_{\theta}(\cdot)$  is exploited in a sequel stage of training the classifier for long-tailed recognition [33,41].

#### 3. Methodology

As mentioned above, KCL and its sequels [33,41] balance the learning objective of SCL by picking the same number of positive instance for each class, *i.e.*,  $|P_i^k| = k$  in Eq. 2 no matter which class  $x_i$  belongs to, however, we argue that



(a). Subclass-balancing adaptive clustering (Section 3.1)

(b). Bi-granularity contrastive loss (Section 3.2)

Figure 1: Illustration of subclass-balancing contrastive learning (SBCL). It initially divides the head classes into multiple subclasses of comparable size. Then, during training, SBCL builds each sample to be closer to samples from the same subclass than samples from different subclasses but the same class, which are also made to be closer than samples from different classes.

such a class-balancing approach would inevitably introduce instance-imbalance: the instances of tail classes have much more chances to be engaged in the training than that of head class. Specifically, assume each class has no less than k instances, then the probability of an instance of class c being selected as positive instance is  $p(c)=\frac{k}{n_c}$ ; if the tail class  $n_C$  has only k instances and the imbalance ratio is  $\frac{n_1}{n_C}=100$ , then we have  $p(1)=\frac{k}{100k}=0.01$  while p(C)=1. We can see that when the instances of head class are selected once, that of tail class may already be trained 100 times. Thus, the training is immensely biased towards the few samples in each tail class. Besides, as tail classes only have very few instances that are not necessarily representative, the learned feature space might be unsatisfactory and sensitive to the training data of tail classes.

Here, we provide a new prospective of handling class-imbalance issue by contrastive learning: instead of aiming at class-balance at the expense of instance-imbalance, we propose to achieve both instance- and subclass-balance. We argue that head classes typically contain more diverse instances and thus have richer semantics in the training dataset. Therefore, it might be wise to break down the head classes into multiple semantically coherent subclasses, each of which consists of similar number of instance as tail classes. Built on this spirit, we develop subclass-balancing contrastive learning (SBCL), a new contrastive learning framework for long-tailed recognition (visualized in Figure 1) that achieves both instance- and subclass-balance. We present a concrete example that effectively demonstrates the superiority of SBCL compared to previous methods in Section 4.6.

# 3.1. Subclass-balancing adaptive clustering

We break down the class into several "subclasses" to attack the imbalanced phenomenon. Particularly, given a class

c and the associated set of data  $\mathcal{D}_c$ , we employ a clustering algorithm of choice based on the features extracted by current feature extractor  $f_{\theta}(\cdot)$  to divide  $\mathcal{D}_c$  into  $m_c$  subclasses/clusters. We use  $\Gamma_c(x_i)$  to denote the cluster label of an instance  $x_i$  of class c. To ensure that the number of samples for each subclass is roughly the same, we propose a new cluster algorithm to divide the unit-length feature vectors, i.e., the features output by  $f_{\theta}(\cdot)$  with additional unit-length normalization. The new proposed cluster algorithm is described in Algorithm 1.

In Algorithm 1, during the initialization of cluster centers, our approach gradually selects cluster centers by prioritizing the samples that are maximally distant from other existing cluster centers [3]. In the process of assigning vectors to their centers, we set a threshold M as an upper limit of sample size in a cluster, which guarantees clusters of balanced sizes.

Specifically, the threshold M is

$$M = \max(n_C, \delta) \tag{3}$$

where  $n_C$  is the size of tail class and the hyperparameter  $\delta$  controls the lower bound of sample size in clusters to prevent overly-small cluster. Note that we only apply clustering algorithm to classes which contain multiple instances while the tail classes remain unchanged. As a consequence, the size of each resultant cluster is similar to that of tail class  $n_C$ . In addition, instead of only clustering once at the beginning, we update the cluster assignment adaptively based on the current feature extractor  $f_{\theta}(\cdot)$  during training process and empirically show that such adaptive clustering outperforms only-once clustering in Section 4.5. We add an exhaustive description of Algorithm 1 and show the distribution of the sample size in clusters on the benchmark dataset in Appendix

Then, by replacing the class labels of head classes used in SCL/KCL with the finer-grained cluster labels, we ensure the

# Algorithm 1 Subclass-balancing Adaptive Clustering

```
Require: Sample set S = \{x_i\}_{i=1}^n; A threshold M; The number of iterations K;
Ensure: Cluster assignments for samples in S
     for k = 0 to K do
         if k = 0 then
             Choose the cluster centers y_j which are farther away from previously selected centers.
         else
             Update the cluster centers y_j = \frac{1}{n_j} \sum_{i=1}^{n_j} x_i.
                                                                                                               \triangleright n_j is the number of samples in a cluster
         Construct the cluster center set \mathcal{C} = \{y_j\}_{j=1}^m.
                                                                                                                      \triangleright m is the number of cluster centers
         while S \neq \phi do
                                                                                                                             \triangleright Assign samples to centers y_i
             Select the most similar pair (x_i, y_j) = \arg \max \text{cosine-similarity}(x, y).
             Assign the sample x_i to the center y_j.
             Delete the assigned sample x_i from the sample set S = S/\{x_i\}.
             if n_i \geq M then
                                                                                                \triangleright Sample number in a cluster exceeds the threshold M
                  Delete the cluster center y_i from the cluster center set \mathcal{C} = \mathcal{C}/\{y_i\}.
             end if
         end while
     end for
```

instance-balanced, *i.e.*, each instance has similar chance of being selected regardless of its class. By breaking down the head classes, which typically contain more diverse instances, into multiple semantically coherent subclasses, we achieve subclass-balanced (instead of class-balanced) while maintain the rich semantics rendered by head classes in training dataset.

#### 3.2. Bi-granularity contrastive loss

We now have two types of label for instances in head classes from different granularities: the coarse-grained *class* label and the fine-grained *cluster* label. A direct consequence of replacing class label in SCL/KCL with cluster label is that we no longer distinguish instances from different head classes, and therefore the boundaries between classes might be blurry, leading to sub-optimal feature space. As a remedy, we combine the contrastive loss of both class label and cluster label into the following one and reuse the notations of Eq. 1:

$$\mathcal{L}_{SBCL} = -\sum_{i=1}^{N} \left( \frac{1}{|\tilde{M}_{i}|} \sum_{z_{p} \in \tilde{M}_{i}} \log \frac{\exp(z_{i} \cdot z_{p}^{\top}/\tau_{1})}{\sum_{z_{a} \in \tilde{V}_{i}} \exp(z_{i} \cdot z_{a}^{\top}/\tau_{1})} + \beta \frac{1}{|\tilde{P}_{i}| - |M_{i}|} \sum_{z_{p} \in \tilde{P}_{i}/M_{i}} \log \frac{\exp(z_{i} \cdot z_{p}^{\top}/\tau_{2})}{\sum_{z_{a} \in \tilde{V}_{i}/M_{i}} \exp(z_{i} \cdot z_{a}^{\top}/\tau_{2})} \right)$$

$$(4)$$

where  $M_i = \{z_j \in P_i : \Gamma_{y_i}(x_i) = \Gamma_{y_i}(x_j)\}$  is a set of instances with the same cluster label as  $x_i$ .  $\beta$  is a hyperparameter that balances these two loss terms. The first term corresponds to the SCL loss with cluster labels, while the second term leverages the class label but does not consider the instances of the same cluster, *i.e.*, the instances in  $M_i$  are

removed in the second term. Such a design choice reflects the two types of positive instances for  $z_i$ : (1) the instance in the same cluster and (2) the instance of the same class but in different clusters.

According to previous studies [27, 40, 61], the temperature  $\tau$  in contrastive loss is critical in controlling the local separation and global uniformity of the feature distribution. Specifically, for supervised contrastive learning, a low temperature makes relative high penalty on feature distribution, that actually encourages the features distribute more concentrically. As the temperature increases, the relative penalty tends to be more uniform which uniformizes the distribution of the features. Although the above objective explicitly considers the two types of label from different granularities, it still treats class and cluster label similarly. Intuitively, we expect instances of the same subclass to form a more concentrated cluster in feature space than those of the same class, since subclass naturally indicates finer-grained semantic coherence. To achieve this, we ensure the temperature  $\tau_2 > \tau_1$  and dynamically adjust  $\tau_2$  for each class according to its current level of concentration of the instances' feature. Following [40], for class c we define  $\phi(c)$  as

$$\phi(c) = \frac{\sum_{i=1}^{n_c} \|z_i - t_c\|_2}{n_c \log(n_c + \alpha)}$$
 (5)

where  $t_c$  is the centroid for the class c,  $\alpha$  is a hyperparameter to ensure that  $\phi(c)$  is not overly-large, and  $z_i$  corresponds to instances of class c. From the formulation, we can see that if the current averaged distance to the class centroid is large or the class contains fewer data, thus the temperature will be set large to adopt the feature distribution of class c during the training process. Then we define the temperature of class

$$\tau_2(c) = \tau_1 \cdot \exp\left(\frac{\phi(c)}{\frac{1}{C} \sum_{i=1}^C \phi(i)}\right) \tag{6}$$

such that  $\tau_2(c)$  for class label is always larger than  $\tau_1$  for cluster label (since  $\phi(c)>0$ ) and could reflect the current level of concentration of the instances in a class. In particular, the proposed  $\tau_2(c)$  encourages the features of instances in class c to form a less tight cluster than that of a subclass (by  $\tau_2(c)>\tau_1$ ) while adaptively adjust the temperature to prevent an overly-loose/dense cluster.

# 3.3. Training algorithm

Here, we describe the overall training process of subclass-balancing contrastive learning and the algorithm can be found in Algorithm 2. First, the adaptive clustering (Section 3.1) could be noisy at the early stage of training [40,63]. Thus, we warm-up the feature extractor  $f_{\theta}(\cdot)$  by a few epochs of training on ordinary SCL or KCL loss. In addition, our algorithm involves two adaptively-adjusting parts, namely, the cluster assignment and the temperature  $\tau_2(c)$  for each head class c. Instead of updating these every epoch, we use a hyperparameter K as the update interval, *i.e.*, we update the cluster assignment and the temperature based on the current learned  $f_{\theta}(\cdot)$  every K epoch.

#### Algorithm 2 Training Algorithm

**Require:** Dataset  $\mathcal{D}=\{x_i,y_i\}_{i\in[n]}$ ; The update interval of cluster assignment K; The number of warm-up epoch  $T_0$ ; The total number of epoch T; The hyperparameters  $\beta$  and  $\delta$ .

**Ensure:** A trained feature extractor  $f_{\theta}(\cdot)$ 

- 1: Initialize the model parameters  $\theta$
- 2: Train  $f_{\theta}(\cdot)$  with SCL/KCL for  $T_0$  epochs  $\triangleright$  Warm-up stage
- 3: **for**  $t = T_0$  to T **do**
- 4: **if** t%K == 0 **then**  $\triangleright$  Update cluster and termperature
- 5: Update the cluster assignment based on the current feature extractor  $f_{\theta}(x)$
- 6: Update the temperture  $\tau_2$  for each head class using Eq. 5 and Eq. 6
- 7: end if
- 8: Train  $f_{\theta}(\cdot)$  using Eq. 4  $\triangleright$  Subclass-balancing contrastive learning
- 9: end for

# 4. Experiment

### 4.1. Experimental setup

**Datasets.** We consider three commonly used long-tailed recognition benchmark datasets: CIFAR-100-LT [6], ImageNet-LT [46], and iNaturalist 2018 [60]. The CIFAR-100-LT and ImageNet-LT datasets are artificially generated long-tailed datasets from the class-balanced datasets [38,52], and the iNaturalist 2018 dataset is a large-scale real-world dataset that exhibits long-tailed imbalance.

**Baselines.** We consider baseline methods of the following three categories: (1) class-balancing classifiers, including  $\tau$ -norm, LWS and cRT [34], which fixes the representation which trained by cross-entropy loss and trains the classifier with class-balanced sampling; (2) one-stage balancing loss, including CB loss [15], Focal loss [44], and LDAM loss [6]. These supervised distribution-aware loss makes the model to pay more attention on the minority class during training. (3) contrastive learning methods, including SCL [36], KCL [33], SwAV [8], PCL [40] and TSC [41] which train a feature extractor with the contrastive loss and then learn a classifier given the trained feature extractor.

**Evaluation protocol.** Following [33, 34, 41], we implement SBCL, as well as other contrastive learning methods, in a two-stage framework. In the first stage, we train the feature extractor with a contrastive learning method, while in the second stage, we train a linear classifier on top of the learned representation. Specifically, for CIFAR-100-LT dataset, the linear classifier is trained with LDAM loss and class re-weighting [6]. For ImageNet-LT and iNaturalist 2018 datasets, the linear classifier is trained with CE loss and class-balanced sampling [34]. All results are averaged over 5 trials with different random seeds. We mainly report the overall top-1 accuracy. For the two large datasets, ImageNet-LT and iNaturalist 2018 datasets, following the previous work [46], we also report the accuracy of three disjoint subsets: Many-shot classes (classes with more than 100 samples), Medium-shot classes (classes with 20 to 100 samples), and Few-shot classes (classes under 20 samples). We show the implementation details and important hyperparameters in the Appendix A.2.

# 4.2. Main results

The results on ImageNet-LT and iNaturalist 2018 are in Table 1. We can see that SBCL outperforms the baselines with a large margin over the two datasets. In addition, on iNaturalist 2018 dataset, SBCL outperforms the previous SOTA method by 0.7% on Many, 1.3% on Medium, 0.8% on Few and 1.1% on All, which shows the effectiveness of the proposed method in solving real-world long-tailed recognition problems such as natural species classification. Besides, SBCL is also better than existing contrastive learning method like KCL and TSC for all class splits, which demonstrates the effectiveness of the design principal of pursuing both instances- and subclass-balance in contrastive learning. Table 2 summarizes the results on CIFAR-100-LT dataset. For CIFAR-100-LT dataset, SBCL outperforms previous SOTA methods except for imbalance ratio 10. We hypothesize that it is because the tail class of CIFAR-100-LT with imbalance ratio 10 has multiple samples, which makes it hard to distinguish the performance of methods on the long-tailed recognition.

Table 1: Performance comparison on ImageNet-LT and iNaturalist 2018 datasets. Top-1 accuracy of ResNet-50 [26] is reported. The "Many", "Medium", "Few" and "All" denotes different groups. † denotes our reproduced results of PCL, SwAV, and BYOL based on their official code. Other baselines' results on ImageNet-LT and iNaturalist 2018 are copied from Li *et al.* [41].

Backbone		ImageNe	t-LT			iNaturalist	2018	
Methods	Many	Medium	Few	All	Many	Medium	Few	All
CE	64.0	33.8	5.8	41.6	72.2	63.0	57.2	61.7
Focal loss [44]	51.0	40.8	20.8	43.7	-	-	-	61.3
CB-Focal [15]	-	-	-	-	-	-	-	61.1
LDAM-DRW [6]	60.4	46.9	30.7	49.8	-	-	-	64.6
OLTR [46]	35.8	32.3	21.5	32.2	59.0	64.1	64.9	63.9
$\tau$ -norm [34]	56.6	44.2	27.4	46.7	71.1	68.9	69.3	69.3
cRT [34]	58.8	44.0	26.1	47.3	73.2	68.8	66.1	68.2
LWS [34]	57.1	45.2	29.3	47.7	71.0	69.8	68.8	69.5
PCL† [40]	34.7	26.1	12.3	27.5	48.5	45.9	41.7	44.5
SwAV† [8]	37.5	28.3	15.6	30.1	51.9	48.4	43.7	47.0
BYOL† [21]	37.7	28.9	16.3	30.6	52.3	48.6	44.1	47.2
SCL [36]	61.4	47.0	28.2	49.8	-	-	-	66.4
KCL [33]	62.4	49.0	29.5	51.5	_	_	-	68.6
TSC [41]	63.5	49.7	30.4	52.4	72.6	70.6	67.8	69.7
SBCL	63.8	51.3	31.2	53.4	73.3	71.9	68.6	70.8

Table 2: Performance comparison on CIFAR-100-LT. Top-1 accuracy of the ResNet-32 [26] under different imbalance ratios is reported. We also report the accuracy of our reimplemented important baselines (†) in same setting on CIFAR-100-LT. The columns of "Statistic (IR 100)" are the results of different disjoint subsets on CIFAR-100-LT with imbalance ratio being 100.

36.4.1	Imb	alance F	Ratio	Sta	tistic (IR 10	0)
Method	100	50	10	Many	Medium	Few
CE	38.3	43.9	55.7	65.2	37.1	9.1
CB-CE [15]	38.6	44.6	57.1	-	-	-
Focal Loss [44]	38.4	44.3	55.8	65.3	38.4	8.1
CB-Focal [15]	38.7	45.2	58.0	65.0	37.6	10.3
CE-DRW [6]	41.4	45.3	58.1	-	-	-
CE-DRS [6]	41.6	45.5	58.1	-	-	-
LDAM [6]	39.6	45.0	56.9	-	-	-
LDAM-DRW [6]	42.0	46.6	58.7	61.5	41.7	20.2
M2m-ERM [37]	42.9	-	58.2	-	-	-
M2m-LDAM [37]	43.5	-	57.6	-	-	-
cRT [34]	43.3	46.8	58.1	64.0	44.8	18.1
LWS [34]	43.1	46.4	58.1	-	-	-
SCL [36] †	42.1	45.2	54.8	62.8	42.0	18.4
KCL [33]	42.8	46.3	57.6	-	-	-
KCL†	42.8	46.4	57.5	63.4	42.5	19.2
TSC [41]	43.8	47.4	59.0	-	-	-
TSC†	43.5	47.6	58.7	63.7	43.2	20.4
SBCL	44.9	48.7	57.9	64.4	45.3	22.2

#### 4.3. Performance on Other Visual Tasks

There is a recent trend of using the contrastive learning to pretrain a feature extractor for downstream visual tasks other than image classification [24]. We are curious

Table 3: Object detection results on PASCAL VOC.

Method	I	mageNe	et	ImageNet-LT			
Wictiod	AP <sub>50</sub>	AP	AP <sub>75</sub>	$AP_{50}$	AP	AP <sub>75</sub>	
random init.	60.2	33.8	33.1	60.2	33.8	33.1	
CE	81.3	53.7	59.2	76.5	48.5	51.0	
CL [24]	81.3	56.1	62.7	78.2	51.5	56.5	
KCL [33]	82.3	55.5	62.1	79.7	52.6	57.9	
SBCL	81.9	56.2	62.8	80.6	53.4	58.8	

about two questions: (1) when the pretraining dataset is class-imbalanced, how the downstream performance is affected? (2) In such case, can our SBCL improve the learned feature extractor over existing contrastive learning baselines? To answer these questions, we use the object detection task of PASCAL VOC dataset as the evaluation suite and use ImageNet/ImageNet-LT datasets as class-balanced/imbalanced pretraining datasets. Following [24, 33], we first pretrain a feature extractor on ImageNet/ImageNet-LT then further finetune it for the downstream object detaction tasks using Faster R-CNN [51] with R50-C4 backbone.

The experiment results are shown in Tables 3. From the results, we can see that pretraining on class-balanced data (ImgeNet) leads to consistently better results than that on class-imbalanced dataset (ImageNet-LT) pretraining the model on the ImageNet and ImageNet-LT datasets by the SBCL can perform slightly better than other baselines. In addition, the proposed SBCL significantly outperforms baselines on class-imbalanced pretraining dataset, while achieve

comparable performance on class-balanced ones. For the representation which trained on the full ImageNet dataset, the performance advantage is not obvious. In Appendix A.1, we show additional experimental results of object detection and instance segmentation on COCO [45] dataset and SBCL also outperforms other baseline methods. Thus, we conclude that the proposed SBCL is not only helpful for image classification, but also other visual tasks.

# 4.4. Combining SBCL with SOTA methods

Another line of research to address the long-tailed problem is the ensemble-based methods, such as MisLAS [72], WD [1], RIDE [62], PaCo [14], and BCL [74]. Here we show that SBCL can also be leveraged to boost the performance of these methods.

MisLAS use label-aware smoothing and shifted batch normalization to improve the second stage (the classifier learning) on the long-tailed recognition, while our method is to improve the first stage of representation learning. Thus, MisLAS could be combined with SBCL and TSC. In Table 4, we report the results of combing MisLAS with both SBCL and TSC. The results show that both SBCL and TSC improve the performance of MisLAS and SBCL renders more performance boost than TSC.

Weight decay (WD) [1] applies a penalty on the magnitudes of the weights in a model, which is particularly prominent for larger weights, resulting in the acquisition of more balanced parameters. WD and MaxNorm significantly enhances classification accuracy when applied to a classifier [1]. Table 4 presents the accuracy of the classifier trained by WD and MaxNorm, based on different representations learned by SBCL and TSC. The results demonstrate that SBCL improves the performance of the WD method [1] more effectively compared to TSC.

To implement SBCL with RIDE which incorporates multiple models in a multi-expert framework, we follow [41] to simply replace the feature extractor on stage-1 training in RIDE with that trained with SBCL and keep the stage-2 routing training unchange. As shown in Table 4, applying SBCL to RIDE improves its performance with a significant gap, outperforms the combination of TSC and RIDE on all different number of experts.

PaCo and BCL propose new variants of supervised contrastive loss and jointly train both the proposed loss and classification loss to improve long-tail recognition, while we focus on the two stage pipeline, especially the first stage of representation learning. In this experiment, we show that using models pretrained with both TSC and SBCL as initialization could improve the performance of both PaCo and BCL. The results can be found in Table 4, and we can see that SBCL renders larger performance gain than TSC. The improvement over PaCo and BCL sheds lights on potential future work to evaluate the combination of multiple tech-

niques of long-tail recognition to achieve new SOTA results.

Table 4: Performance of the combination of SBCL and SOTA ensemble-based methods with ResNet-50 [26] on ImageNet-LT. † denotes the results of our re-implemented TSC.

Method	Many	Medium	Few	All
MiSLAS [72]	-	-	-	52.7
WD & Max [1]	62.5	50.4	41.5	53.9
RIDE [62] (3 experts)	66.2	51.7	34.9	54.9
PaCo [14]	64.4	55.7	33.7	56.0
BCL [74]	67.9	54.2	36.6	57.1
TSC+ MiSLAS	63.7	50.5	36.0	53.6
TSC+WD & Max	63.8	51.9	41.6	55.1
TSC+ RIDE (3 experts)	69.1	51.7	36.7	56.3
TSC+ RIDE (3 experts)†	68.6	51.4	36.0	55.9
TSC+ PaCo	66.4	55.8	35.7	57.1
TSC+ BCL	69.0	56.3	37.8	58.7
SBCL + MiSLAS	64.1	52.0	36.4	54.5
SBCL +WD & Max	65.3	52.6	42.7	56.1
SBCL + RIDE (3 experts)	69.2	52.4	36.9	56.8
SBCL + PaCo	66.9	56.1	38.4	57.9
SBCL + BCL	70.0	56.9	38.5	59.5

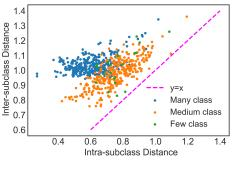
Table 5: Ablation study on different components of SBCL.

Warm-up	Adaptive cluster	Dynamic temperature	CIF	-LT	
Imbalance Ratio			100	50	10
	✓	✓	44.0	47.9	57.2
$\checkmark$		✓	43.8	47.2	56.5
$\checkmark$	✓		43.8	47.8	57.0
✓	✓	✓	44.9	48.7	57.9

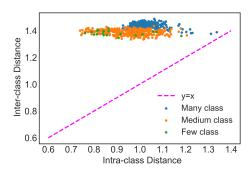
## 4.5. Ablation studies

**Warm-up.** As mentioned in Section 3.3, we train the feature extractor for several epochs using ordinary SCL or KCL as warm-up stage. As shown in Table 5, such a warm-up stage is beneficial since the performance drops when we remove the warm-up stage. This is likely because at the early stage of training, the extracted feature is not well-trained and the cluster assignment could be noisy and ineffective, hindering the efficacy of SBCL.

Adaptive clustering. We are also curious about the efficacy of adaptive clustering and thus present the performance of SBCL with clustering only once and fixing cluster assignments during training. As shown in Table 5, without adaptive clustering, the performance decreases in all cases. The reason could be fixed cluster assignment is prone to noise when the model is not well-trained, while adaptive clustering would dynamically adjust the cluster assignments based on the current learned model, which is supposed to become better as the training proceeds.







(b) Feature distance in classes.

Figure 2: Feature distance of subclasses and classes on CIFAR-100-LT with imbalance ratio 100. We randomly sample instances from many-shot and medium-shot classes so that the size of each equals to that of few-shot classes.

**Dynamic temperature.** In Table 5, we also study the effectiveness of dynamic temperature (Section 3.2). We remove the dynamic temperature and simply set  $\tau_2 > \tau_1$  following [27]. With the fixed temperature  $\tau_2$ , the performance of SBCL is significantly worse than that with dynamic temperature. We speculate that this is because dynamic temperature could help prevent the instances of a class to form overly large or small cluster in the feature space and therefore lead to better learned representations. Additionally, to evaluate the impact of dynamic temperature on other baselines, we apply the dynamic temperature on TSC, as reported in Appendix A.1. In Appendix A.1, we also provide an additional analysis of other hyperparametets on SBCL.

## 4.6. Illustrate the superiority of SBCL

In this section, we present an example that explicitly demonstrates the superiority of SBCL compared to other baselines. We fix the features learned from previous approaches and SBCL on the CIFAR-100-LT with imbalance ratio 100, and use these features for classification task. Table 6 shows that SBCL achieves the best performance.

Table 6: Accuracy(%) of SBCL and other baselines on CIFAR-100-LT with imbalanced ratio 100.

Method	CE	SCL	KCL	TSC	SBCL
ACC(%)	38.3	36.6	37.8	38.7	39.9

#### 4.7. Feature distribution of SBCL

To analyze the representation learned by SBCL, we firstly define the euclidean distance between a given sample and other samples from the same/different classes as intra/inter-class distance. Concretely, the euclidean distance between a sample  $z_i$  and a set S is defined as  $\mathbf{D}(z_i,S) = \frac{1}{|S|} \sum_{z_j \in S} \|z_i - z_j\|_2$ . Then, the intra- and interclass distance of sample  $z_i$  can be defined as  $\mathbf{D}(z_i,P_i)$  and  $\mathbf{D}(z_i,\mathcal{D}/P_i)$  separately; and the intra- and inter-subclass

distance of sample  $z_i$  can be defined as  $\mathbf{D}(z_i, M_i)$  and  $\mathbf{D}(z_i, P_i/M_i)$  separately.

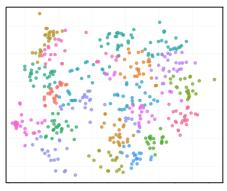
Figure 2 shows the average distance between features learned by SBCL in subclasses and classes on the CIFAR-100-LT. As shown in Figure 2a, the distance between samples from the same subclass is less than those from the same class but different subclasses. Meanwhile, in Figure 2b, the interclass distance consistently exceeds the intra-class distance, indicating clear separation between features from different classes. Additionally, the inter-class distance remains stable, which suggests that each class is uniformly distributed on a hypersphere. The results in all indicate that the two-layer class hierarchy is successfully captured and feature distribution achieves the core idea of SBCL. The specific values of feature distance are displayed in Appendix A.1.

Figure 3 visualizes the feature distribution of subclasses in a head class and head classes in CIFAR-100-LT with imbalance ratio 100 trained by SBCL using t-SNE [59]. The representations learned by SBCL form some separated clusters, which be aligned with subclass labels and class labels. This suggests that SBCL can learn an embedding space where features from same subclasses/classes are pulled closely and features from different subclasses/class are separated.


# 4.8. Variation of per-class weight during training

Weight decay [1] achieves superior performance by effectively tuning weight decay during training. This study highlights the significance of regularizing network weights to become balanced for long-tailed recognition. Therefore, it is crucial to investigate whether SBCL can help the linear classifier to learn balanced weights through the training process.

Figure 4 shows the per-class weight norm of a linear classifier trained on top of features learned by SBCL in different training stages on CIFAR-100-LT. From the figure, we can see that as the training proceeds, the per-class weight norm becomes balanced even when training the linear classifier,



(a) Distribution of subclasses on a head class.



(b) Distribution of head classes on the dataset.

Figure 3: Feature distribution of subclasses and classes on CIFAR-100-LT with imbalance ratio 100. Color represents subclasses/classes.

the original cross-entropy loss is used.

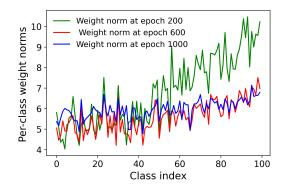


Figure 4: Change in weight norm of the linear classifier based on the representations trained by SBCL on CIFAR-100-LT with imbalance ratio 100 during training.

#### 5. Related work

Traditional methods for handling long-tailed recognition problem includes re-sampling and re-weighting. There are roughly two types of re-sampling techniques: over-sampling the minority classes [4, 5, 54, 70] and under-sampling the frequent classes [4, 23, 32]. The re-weighting techniques assign adaptive weights for different classes or even different samples. The vanilla scheme re-weights classes proportionally to the inverse of their frequency [29, 30, 64]. For class-level re-weighting methods, many loss functions including CB loss [15], LDAM loss [6] and Balanced softmax loss [50] were recently proposed, while instance-level re-weighting methods include Focal loss [44] and Influence-balanced loss [49]. Recently, two-stage algorithms have achieved remarkable performance for long-tailed recognition, such as classifier re-training (cRT) [34], learnable weight scaling (LWS) [34], and Mixup Shifted Label-Aware Smoothing model (MiSLAS) [72]. Meanwhile, bilateral branch network (BBN) [73] uses an additional network branch for rebalancing. RIDE [62] use multiple branches named experts, each learning to specialize in the entire classes. LADE [28] assumes the prior of test class distributions is available and accordingly post-adjust model predictions. PaCo [14] applies parametric class-wise learnable centers to rebalance in contrastive learning. BCL [74] proposes a multi-branch framework to achieve class-averaging and class-complement in the training process.

To boost the performance of the two-stage algorithms, researchers have introduced supervised contrastive learning [36] to the first feature-learning stage and proposed kpositive contrastive loss (KCL) [33] and targeted supervised contrastive learning (TSC) [41]. While achieving the stateof-the-art performance, these methods inject class-balance in the contrastive learning objective, inevitably leading to instance-imbalance during training. In this work, we instead propose to achieve both subclass- and instance-balance in the contrastive learning object. Our method is also related to recent studies of clustering-based deep unsupervised learning [7, 8, 18, 43, 65, 66], especially those that leverage contrastive learning [22,40,42,63]. However, they target at general unsupervised representation learning scenario, while our method is tailored for long-tailed recognition where the training data is immensely class-imbalanced.

### 6. Conclusion

In this paper, we introduced Subclass-balancing Contrastive Learning (SBCL) for long-tailed recognition. It breaks down the head classes into multiple semantically-coherent subclasses via subclass-balancing adaptive clustering and incorporates a bi-granularity contrastive loss that encourages both subclass- and instance-balance. Extensive experiments on multiple datasets demonstrate that SBCL achieves state-of-the-art single-model performance on benchmark datasets for long-tailed recognition.

### References

- [1] Shaden Alshammari, Yu-Xiong Wang, Deva Ramanan, and Shu Kong. Long-tailed recognition via weight balancing. In *Proceedings of the IEEE/CVF Conference on Computer Vision and Pattern Recognition*, pages 6897–6907, 2022. 7, 8
- [2] Shin Ando and Chun Yuan Huang. Deep over-sampling framework for classifying imbalanced data. In *Joint Eu*ropean Conference on Machine Learning and Knowledge Discovery in Databases, pages 770–785. Springer, 2017. 1
- [3] David Arthur and Sergei Vassilvitskii. K-means++ the advantages of careful seeding. In *Proceedings of the eighteenth annual ACM-SIAM symposium on Discrete algorithms*, pages 1027–1035, 2007. 3, 14
- [4] Mateusz Buda, Atsuto Maki, and Maciej A Mazurowski. A systematic study of the class imbalance problem in convolutional neural networks. *Neural Networks*, 106:249–259, 2018. 1, 9
- [5] Jonathon Byrd and Zachary Lipton. What is the effect of importance weighting in deep learning? In *International Conference on Machine Learning*, pages 872–881. PMLR, 2019. 1, 9
- [6] Kaidi Cao, Colin Wei, Adrien Gaidon, Nikos Arechiga, and Tengyu Ma. Learning imbalanced datasets with label-distribution-aware margin loss. Advances in Neural Information Processing Systems, 32, 2019. 1, 5, 6,
- [7] Mathilde Caron, Piotr Bojanowski, Armand Joulin, and Matthijs Douze. Deep clustering for unsupervised learning of visual features. In *European Conference on Computer Vision*, 2018. 9
- [8] Mathilde Caron, Ishan Misra, Julien Mairal, Priya Goyal, Piotr Bojanowski, and Armand Joulin. Unsupervised learning of visual features by contrasting cluster assignments. Advances in Neural Information Processing Systems, 2020. 5, 6, 9, 18
- [9] Nitesh V Chawla, Kevin W Bowyer, Lawrence O Hall, and W Philip Kegelmeyer. Smote: synthetic minority over-sampling technique. *Journal of artificial intelligence research*, 16:321–357, 2002. 1
- [10] Pengguang Chen, Shu Liu, Hengshuang Zhao, and Jiaya Jia. Distilling knowledge via knowledge review. In *Proceedings of the IEEE/CVF Conference* on Computer Vision and Pattern Recognition, pages 5008–5017, 2021.
- [11] Ting Chen, Simon Kornblith, Mohammad Norouzi, and Geoffrey Hinton. A simple framework for contrastive learning of visual representations. In *International Conference on Machine Learning*, pages 1597–1607. PMLR, 2020.

- [12] Xinlei Chen, Haoqi Fan, Ross Girshick, and Kaiming He. Improved baselines with momentum contrastive learning. *arXiv preprint arXiv:2003.04297*, 2020.
- [13] Collobert, Ronan, Weston, and Jason. A unified architecture for natural language processing: deep neural networks with multitask learning. In *International Conference on Machine Learning*, 2008. 1
- [14] Jiequan Cui, Zhisheng Zhong, Shu Liu, Bei Yu, and Jiaya Jia. Parametric contrastive learning. In *Proceedings of the IEEE/CVF international conference on computer vision*, pages 715–724, 2021. 7, 9
- [15] Yin Cui, Menglin Jia, Tsung-Yi Lin, Yang Song, and Serge Belongie. Class-balanced loss based on effective number of samples. In *Proceedings of the IEEE/CVF Conference on Computer Vision and Pattern Recognition*, pages 9268–9277, 2019. 1, 5, 6, 9
- [16] Carl Doersch, Abhinav Gupta, and Alexei A Efros. Unsupervised visual representation learning by context prediction. In *Proceedings of the IEEE international conference on computer vision*, pages 1422–1430, 2015.
- [17] Qi Dong, Shaogang Gong, and Xiatian Zhu. Imbalanced deep learning by minority class incremental rectification. *IEEE transactions on pattern analysis and machine intelligence*, 41(6):1367–1381, 2018. 1
- [18] Alexey Dosovitskiy, Jost Tobias Springenberg, Martin Riedmiller, and Thomas Brox. Discriminative unsupervised feature learning with convolutional neural networks. Advances in Neural Information Processing Systems, 27, 2014.
- [19] Spyros Gidaris, Praveer Singh, and Nikos Komodakis. Unsupervised representation learning by predicting image rotations. arXiv preprint arXiv:1803.07728, 2018.
- [20] Priya Goyal, Dhruv Mahajan, Abhinav Gupta, and Ishan Misra. Scaling and benchmarking self-supervised visual representation learning. In *Proceedings of the ieee/cvf International Conference on computer vision*, pages 6391–6400, 2019.
- [21] Jean-Bastien Grill, Florian Strub, Florent Altché, Corentin Tallec, Pierre Richemond, Elena Buchatskaya, Carl Doersch, Bernardo Avila Pires, Zhaohan Guo, Mohammad Gheshlaghi Azar, et al. Bootstrap your own latent-a new approach to self-supervised learning. Advances in neural information processing systems, 33:21271–21284, 2020. 6, 18
- [22] Yuanfan Guo, Minghao Xu, Jiawen Li, Bingbing Ni, Xuanyu Zhu, Zhenbang Sun, and Yi Xu. Hcsc: Hierarchical contrastive selective coding. *Proceedings of* the IEEE conference on Computer Vision and Pattern Recognition, 2022. 9

- [23] Haibo He and Edwardo A Garcia. Learning from imbalanced data. *IEEE Transactions on knowledge and data engineering*, 21(9):1263–1284, 2009. 9
- [24] Kaiming He, Haoqi Fan, Yuxin Wu, Saining Xie, and Ross Girshick. Momentum contrast for unsupervised visual representation learning. In *Proceedings of the IEEE/CVF Conference on Computer Vision and Pattern Recognition*, pages 9729–9738, 2020. 6, 16, 17, 18
- [25] Kaiming He, Georgia Gkioxari, Piotr Dollár, and Ross Girshick. Mask r-cnn. In *Proceedings of the IEEE international conference on computer vision*, pages 2961–2969, 2017. 16, 17
- [26] Kaiming He, Xiangyu Zhang, Shaoqing Ren, and Jian Sun. Deep residual learning for image recognition. In Proceedings of the IEEE/CVF Conference on Computer Vision and Pattern Recognition, pages 770–778, 2016. 6, 7
- [27] David T Hoffmann, Nadine Behrmann, Juergen Gall, Thomas Brox, and Mehdi Noroozi. Ranking info noise contrastive estimation: Boosting contrastive learning via ranked positives. *the Association for the Advance of Artificial Intelligence*, 2022. 4, 8
- [28] Youngkyu Hong, Seungju Han, Kwanghee Choi, Seokjun Seo, Beomsu Kim, and Buru Chang. Disentangling label distribution for long-tailed visual recognition. In *Proceedings of the IEEE/CVF Conference* on Computer Vision and Pattern Recognition, pages 6626–6636, 2021. 2, 9
- [29] Chen Huang, Yining Li, Chen Change Loy, and Xiaoou Tang. Learning deep representation for imbalanced classification. In *Proceedings of the IEEE/CVF Conference on Computer Vision and Pattern Recognition*, pages 5375–5384, 2016. 9
- [30] Chen Huang, Yining Li, Chen Change Loy, and Xiaoou Tang. Deep imbalanced learning for face recognition and attribute prediction. *IEEE transactions on pattern analysis and machine intelligence*, 42(11):2781–2794, 2019. 9
- [31] Ahmet Iscen, André Araujo, Boqing Gong, and Cordelia Schmid. Class-balanced distillation for long-tailed visual recognition. *Proceedings of the IEEE international conference on computer vision*, 2021.
- [32] Nathalie Japkowicz and Shaju Stephen. The class imbalance problem: A systematic study. *Intelligent data analysis*, 6(5):429–449, 2002. 9
- [33] Bingyi Kang, Yu Li, Sa Xie, Zehuan Yuan, and Jiashi Feng. Exploring balanced feature spaces for representation learning. In *International Conference on Learning Representations*, 2020. 1, 2, 5, 6, 9, 16, 18
- [34] Bingyi Kang, Saining Xie, Marcus Rohrbach, Zhicheng Yan, Albert Gordo, Jiashi Feng, and Yannis

- Kalantidis. Decoupling representation and classifier for long-tailed recognition. *International Conference on Learning Representations*, 2019. 2, 5, 6, 9, 16
- [35] Alex Kendall, Yarin Gal, and Roberto Cipolla. Multitask learning using uncertainty to weigh losses for scene geometry and semantics. In *Proceedings of the IEEE/CVF Conference on Computer Vision and Pattern Recognition*, pages 7482–7491, 2018.
- [36] Prannay Khosla, Piotr Teterwak, Chen Wang, Aaron Sarna, Yonglong Tian, Phillip Isola, Aaron Maschinot, Ce Liu, and Dilip Krishnan. Supervised contrastive learning. *Advances in Neural Information Processing Systems*, 33:18661–18673, 2020. 1, 2, 5, 6, 9
- [37] Jaehyung Kim, Jongheon Jeong, and Jinwoo Shin. M2m: Imbalanced classification via major-to-minor translation. In *Proceedings of the IEEE/CVF Con*ference on Computer Vision and Pattern Recognition, pages 13896–13905, 2020. 6
- [38] Alex Krizhevsky, Geoffrey Hinton, et al. Learning multiple layers of features from tiny images. 2009. 5
- [39] Harold W Kuhn. The hungarian method for the assignment problem. *Naval research logistics quarterly*, 2(1-2):83–97, 1955.
- [40] Junnan Li, Pan Zhou, Caiming Xiong, and Steven C.H. Hoi. Prototypical contrastive learning of unsupervised representations. In *International Conference on Learn*ing Representations, 2021. 4, 5, 6, 9, 18
- [41] Tianhong Li, Peng Cao, Yuan Yuan, Lijie Fan, Yuzhe Yang, Rogerio Feris, Piotr Indyk, and Dina Katabi. Targeted supervised contrastive learning for long-tailed recognition. *Proceedings of the IEEE/CVF Conference on Computer Vision and Pattern Recognition*, 2022. 1, 2, 5, 6, 7, 9, 16, 17
- [42] Yunfan Li, Peng Hu, Zitao Liu, Dezhong Peng, Joey Tianyi Zhou, and Xi Peng. Contrastive clustering. *AAAI Conference on Artificial Intelligence*, 2021. 9
- [43] Renjie Liao, Alex Schwing, Richard Zemel, and Raquel Urtasun. Learning deep parsimonious representations. *Advances in Neural Information Processing Systems*, 29, 2016. 9
- [44] Tsung-Yi Lin, Priya Goyal, Ross Girshick, Kaiming He, and Piotr Dollár. Focal loss for dense object detection. In *Proceedings of the IEEE/CVF Conference on Computer Vision and Pattern Recognition*, pages 2980–2988, 2017. 5, 6, 9
- [45] Tsung-Yi Lin, Michael Maire, Serge Belongie, James Hays, Pietro Perona, Deva Ramanan, Piotr Dollár, and C Lawrence Zitnick. Microsoft coco: Common objects in context. In *European conference on computer vision*, pages 740–755. Springer, 2014. 7

- [46] Ziwei Liu, Zhongqi Miao, Xiaohang Zhan, Jiayun Wang, Boqing Gong, and Stella X Yu. Large-scale long-tailed recognition in an open world. In *Proceedings of the IEEE/CVF Conference on Computer Vision and Pattern Recognition*, pages 2537–2546, 2019. 5, 6
- [47] Dhruv Mahajan, Ross Girshick, Vignesh Ramanathan, Kaiming He, Manohar Paluri, Yixuan Li, Ashwin Bharambe, and Laurens Van Der Maaten. Exploring the limits of weakly supervised pretraining. In *European conference on computer vision*, pages 181–196, 2018.
- [48] Mehdi Noroozi and Paolo Favaro. Unsupervised learning of visual representations by solving jigsaw puzzles. In *European conference on computer vision*, pages 69–84. Springer, 2016.
- [49] Seulki Park, Jongin Lim, Younghan Jeon, and Jin Young Choi. Influence-balanced loss for imbalanced visual classification. In *Proceedings of the IEEE/CVF International Conference on Computer Vision*, pages 735–744, 2021. 9
- [50] Jiawei Ren, Cunjun Yu, Xiao Ma, Haiyu Zhao, Shuai Yi, et al. Balanced meta-softmax for long-tailed visual recognition. Advances in Neural Information Processing Systems, 33:4175–4186, 2020. 9
- [51] Shaoqing Ren, Kaiming He, Ross Girshick, and Jian Sun. Faster r-cnn: Towards real-time object detection with region proposal networks. *Advances in neural information processing systems*, 28, 2015. 6, 17
- [52] Olga Russakovsky, Jia Deng, Hao Su, Jonathan Krause, Sanjeev Satheesh, Sean Ma, Zhiheng Huang, Andrej Karpathy, Aditya Khosla, Michael Bernstein, et al. Imagenet large scale visual recognition challenge. *International journal of computer vision*, 115(3):211–252, 2015. 5
- [53] Xie Saining, Girshick Ross, Dollar Piotr, Tu Zhuowen, and He Kaiming. Aggregated residual transformations for deep neural networks. In *Proceedings of* the IEEE/CVF Conference on Computer Vision and Pattern Recognition, page 1492–1500, 2017.
- [54] Li Shen, Zhouchen Lin, and Qingming Huang. Relay backpropagation for effective learning of deep convolutional neural networks. In *European conference on computer vision*, pages 467–482. Springer, 2016. 1, 9
- [55] Tony Shen, Ariel Lee, Carol Shen, and C Jimmy Lin. The long tail and rare disease research: the impact of next-generation sequencing for rare mendelian disorders. *Genetics research*, 97, 2015. 1
- [56] Aditya Singh and Alessandro Bay. On mixup training: Improved calibration and predictive uncertainty for deep neural networks. *Advances in Neural Information Processing Systems*, 2019.

- [57] Merrielle Spain and Pietro Perona. Measuring and predicting importance of objects in our visual world. 2007. 1
- [58] AFM Uddin, Mst Monira, Wheemyung Shin, Tae-Choong Chung, Sung-Ho Bae, et al. Saliencymix: A saliency guided data augmentation strategy for better regularization. *International Conference on Learning Representations*, 2021.
- [59] Laurens Van der Maaten and Geoffrey Hinton. Visualizing data using t-sne. *Journal of machine learning research*, 9(11), 2008. 8
- [60] Grant Van Horn, Oisin Mac Aodha, Yang Song, Yin Cui, Chen Sun, Alex Shepard, Hartwig Adam, Pietro Perona, and Serge Belongie. The inaturalist species classification and detection dataset. In *Proceedings of the IEEE conference on Computer Vision and Pattern Recognition*, pages 8769–8778, 2018. 5
- [61] Feng Wang and Huaping Liu. Understanding the behaviour of contrastive loss. In *Proceedings of the IEEE/CVF conference on Computer Vision and Pattern Recognition*, pages 2495–2504, 2021. 4
- [62] Xudong Wang, Long Lian, Zhongqi Miao, Ziwei Liu, and Stella X Yu. Long-tailed recognition by routing diverse distribution-aware experts. *International Con*ference on Learning Representations, 2021. 7, 9
- [63] Xudong Wang, Ziwei Liu, and Stella X Yu. Unsupervised feature learning by cross-level instance-group discrimination. In *Proceedings of the IEEE/CVF Conference on Computer Vision and Pattern Recognition*, pages 12586–12595, 2021. 5, 9
- [64] Yu-Xiong Wang, Deva Ramanan, and Martial Hebert. Learning to model the tail. Advances in Neural Information Processing Systems, 30, 2017. 1, 9
- [65] Junyuan Xie, Ross Girshick, and Ali Farhadi. Unsupervised deep embedding for clustering analysis. In *International conference on machine learning*, pages 478–487. PMLR, 2016. 9
- [66] Jianwei Yang, Devi Parikh, and Dhruv Batra. Joint unsupervised learning of deep representations and image clusters. In *Proceedings of the IEEE conference* on Computer Vision and Pattern Recognition, pages 5147–5156, 2016. 9
- [67] Yuzhe Yang and Zhi Xu. Rethinking the value of labels for improving class-imbalanced learning. Advances in Neural Information Processing Systems, 33:19290– 19301, 2020.
- [68] Yuzhe Yang, Guo Zhang, Dina Katabi, and Zhi Xu. Me-net: Towards effective adversarial robustness with matrix estimation. *International Conference on Machine Learning*, 2019. 1

- [69] Han-Jia Ye, Hong-You Chen, De-Chuan Zhan, and Wei-Lun Chao. Identifying and compensating for feature deviation in imbalanced deep learning. *arXiv* preprint *arXiv*:2001.01385, 2020.
- [70] Qiaoyong Zhong, Chao Li, Yingying Zhang, H Sun, S Yang, D Xie, and S Pu. Towards good practices for recognition & detection. In CVPR workshops, volume 1, page 2, 2016.
- [71] Yaoyao Zhong, Weihong Deng, Mei Wang, Jiani Hu, Jianteng Peng, Xunqiang Tao, and Yaohai Huang. Unequal-training for deep face recognition with long-tailed noisy data. In *Proceedings of the IEEE/CVF Conference on Computer Vision and Pattern Recognition*, pages 7812–7821, 2019. 1
- [72] Zhisheng Zhong, Jiequan Cui, Shu Liu, and Jiaya Jia. Improving calibration for long-tailed recognition. In *Proceedings of the IEEE/CVF Conference on Computer Vision and Pattern Recognition*, pages 16489–16498, 2021. 7, 9
- [73] Boyan Zhou, Quan Cui, Xiu-Shen Wei, and Zhao-Min Chen. Bbn: Bilateral-branch network with cumulative learning for long-tailed visual recognition. In *Proceedings of the IEEE/CVF Conference on Computer Vision and Pattern Recognition*, pages 9719–9728, 2020. 9
- [74] Jianggang Zhu, Zheng Wang, Jingjing Chen, Yi-Ping Phoebe Chen, and Yu-Gang Jiang. Balanced contrastive learning for long-tailed visual recognition. In Proceedings of the IEEE/CVF Conference on Computer Vision and Pattern Recognition, pages 6908– 6917, 2022. 7, 9
- [75] George Kingsley Zipf. *The psycho-biology of language: An introduction to dynamic philology.* Routledge, 2013.

## A. APPENDIX

# A.1. Additional experiment results

Accuracy of each class on CIFAR-100-LT. We visualize the accuracy of each class of both SCL and SBCL on CIFAR-100-LT with imbalance ratio 100 (Figure 5). From the results, we can see that SBCL improves performance on tail classes over SCL without the expense of the perforamnce of the head classes.

Selection of negative instances in SBCL. Our proposed loss in Eq. 4 consists of two supervised contrastive losses with subclass and class labels respectively. The first term regards instances in different subclasses as negative instead of these in different classes; In Table 7, we show that such design choice leads to better performance than using instances in different classes as negative, which illustrates the effectiveness of exploiting the rich semantic in head classses.

Table 7: Different selection of negative instances in SBCL on CIFAR-100-LT with different imbalance ratio. The 'Class label' row are the first term of loss function is constructed by class label and the 'Subclass label' row are subclass label.

Negative samples	Imbalance Ratio					
	100	50	10			
Class label	43.7	47.6	56.8			
Subclass label	44.9	48.7	57.9			

Analysis of feature distribution. To analyze the representation learned by SBCL, we firstly define the euclidean distance between a given sample and other samples from the same/different classes as intra/inter-class distance. Concretely, the euclidean distance between a sample  $z_i$  and a set S is defined as  $\mathbf{D}(z_i, S) = \frac{1}{|S|} \sum_{z_j \in S} \|z_i - z_j\|_2$ . Then, the intra- and inter-class distance of sample  $z_i$  can be defined as  $\mathbf{D}(z_i, P_i)$  and  $\mathbf{D}(z_i, \mathcal{D}/P_i)$  separately; and the intra- and inter-subclass distance of sample  $z_i$  can be defined as  $\mathbf{D}(z_i, M_i)$  and  $\mathbf{D}(z_i, P_i/M_i)$  separately.

To leverage instance semantic coherence to balance the feature space, we expect instances of high semantic coherence to form a more concentrated cluster than other instances in the same class. So, we embed the subclass-balancing adaptive clustering strategy on SBCL to illustrate this on CIFAR-100-LT with imbalance ratio 100. In Table 8, we report the intra-subclass/inter-subclass distance on different splits. The results show that SBCL achieves to concentrate instances from the same subclass and pulls instances from different subclasses away on all splits.

SBCL aims at learning a compact representation space, in which representations from different classes are far from each other and the feature space spanned by representations of each class is invariant to the long-tailed distribution. The average intra/inter-class distance are summarized in Table 8 and the distances of different groups are reported separately. The results also show SBCL clears the boundary of feature distribution on the different class splits.

Table 8: Average intra/inter-subclass and intra/inter-class distance of features learned by SBCL.

Distance	Many	Medium	Few	All
Intra-subclass	0.68	0.76	0.87	0.70
Inter-subclass	1.02	0.99	0.89	1.01
Intra-class	1.00	0.94	0.88	0.99
Inter-class	1.39	1.38	1.37	1.39

**Subclass-balancing adaptive clustering.** We propose an noval K-means algorithm aimed at achieving balanced intracluster sample quantities.

In the initial step, we adopt a strategy to select cluster center points that are maximally distant from each other. This ensures an optimal distribution of initial cluster centers [3].

Next, in the assignment step, we calculate the similarity between each sample point and the selected cluster centers. The sample points are then assigned to the cluster centers in descending order of their similarity scores. However, we introduce a modification to this step by incorporating a constraint on the maximum number of samples assigned to a given cluster center. Once this threshold is reached, the cluster center is not eligible to receive any samples.

In the update step, we revise the cluster centers which are determined as the average values of the samples allocated to this cluster.

We continue to iterate through the assignment and update steps until we satisfy the termination condition, which is achieving a predetermined number of iterations (M). This iterative process facilitates a balanced distribution of samples within each cluster, leading to release the long-tailed phenomena.

Hyperparameter analysis on CIFAR-100-LT. Figure 6a and Table 9 show the distribute situation of sample number in subclasses obtained by different cluster algorithms on CIFAR-100-LT with imbalance ratio 100. For Kmean cluster algorithm, the imbalance phenomenon of subclasses is obvious. When using our proposed cluster algorithm, the imbalance ratio of sample number in subclasses deceases from 40 to 9.5. And the standard deviation of sample number on CIFAR-100-LT is relatively small, which denotes the number of samples in most subclasses keeps stable in a certain range.

Figure 6b shows the impact of batch size on SBCL/TSC. We find that larger batch sizes have a significant advantage

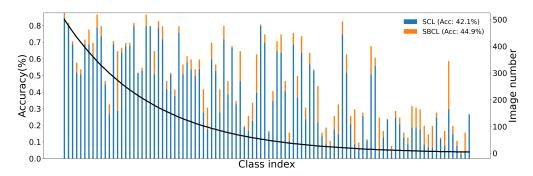


Figure 5: Accuracy of each classes on CIFAR100-LT. The black line is the class distribution, and the classes in the left part are head classes while those in the right part are tail classes.

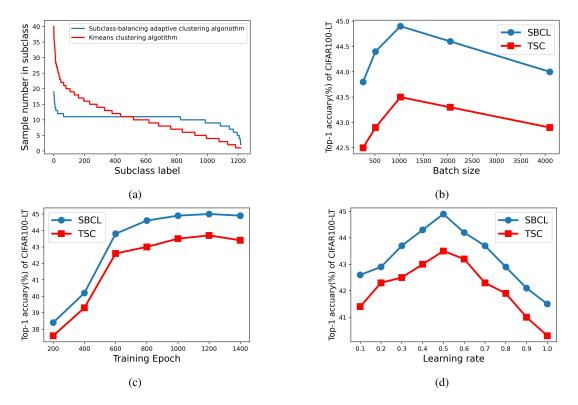


Figure 6: Analysis of SBCL as a loss function of different hyperparameters on CIFAR-100-LT with imbalance ratio 100. (a): Sample number in clusters with different cluster algorithm. (b): Top-1 accuracy of SBCL/TSC as a function of different batch size. (c): Top-1 accuracy of SBCL/TSC as a function of different pretraining epochs. (d): Top-1 accuracy of SBCL/TSC as a function of different learning rates.

over the smaller ones. This is because larger batch sizes provide more negative examples to facilitate convergence. However, the over-large batch size hurts the model performance. And SBCL and TSC are equally sensitive to batch size on CIFAR-100-LT.

Figure 6c shows the curve of the accuracy of SBCL/TSC vs. the number of training epochs. From the curve, we can see that the performance of SBCL and TSC both converge after 800 epochs. When the model is trained with SBCL

over 600 epochs, its performance already exceeds TSC.

In Figure 6d, we display the performance of SBCL with different learning rates on CIFAR-100-LT with imbalance ratio 100. As shown in the figure, the learning rate has significant impact on the performance, and we set the learning rate as 0.5 for CIFAR-100-LT.

**Combining TSC with dynamic temperature.** According to Table 5, dynamic temperature effectively contributes to

Table 9: Distribution of sample number in subclass on CIFAR-100-LT with imbalance ratio 100.

Dataset	Max	Min	Average	Std	Imbalance ratio(Max/Min)
Kmean clustering algorithm	40	1	10.34	6.27	40
Subclass-balancing adaptive clustering algorithm	19	2	10.34	1.60	9.5

the improvement of accuracy. We also add the dynamic temperature to the second term of TSC [41] and the experiment results are shown in Table 10. However, the improvement of the dynamic temperature on TSC is less significant than that on our method, which is reasonable because we introduce dynamic temperature for the loss to distinguish between class and subclass, while TSC does not have subclass and therefore the dynamic temperature is less effective.

Time efficiency comparison of SBCL and TSC. In Table 11, SBCL consumes more time, because we use a clustering algorithm on head classes to train SBCL on CIFAR-100-LT with imbalance ratio 100. However, we update the clustering results every few training iterations, and ultimately achieve better results than TSC. Therefore, we believe that the additional small computational cost is worth the effort.

Warm-up on ImageNet-LT. Instead of using the SCL at the warm-up stage for CIFAR datasets, KCL is adopted for ImageNet-LT and iNaturalist 2018 datasets to warm up the feature extractor. As Table 12 shows, warm-up phase makes feature extractor improve accuracy on all splits of ImageNet-LT. This is because it prevents cluster assignment from feature random distribution at the beginning and avoids using the SCL to make the feature space dominated by the head class at the warm-up stage.

Advantages of cluster validity. Actually, previous studies [33, 41] have proven that randomly sampling balanced instances as positive pairs (such as KCL, TSC) is better than sampling all instances of the same class as positive pairs (such as SCL). However, this strategy may destruct instance semantic coherence. In Table 13, we replace the first team (regard subclasses as positive pairs) with the balanced positive sampling strategy (KCL) to prove this on ImageNet-LT. As the results show, subclass-balancing adaptive clustering strategy brings more improvement to SBCL than balanced positive sampling strategy.

**COCO object detection and instance segmentation.** In this section, following the experiment setting in [24], we use Mask R-CNN [25] to conduct the object detection and instance segmentation experiments on COCO dataset. The schedule is the default 2× in [24]. Table 14 shows the pretrained model trained by SBCL outperforms it learned with other contrastive learning for the downstream tasks.

**Hyperparameter studies.** Here, we study the effect of hyperparameters  $\beta$  and  $\delta$ . Note that  $\beta$  controls the balance of two loss terms in Eq. 4 and  $\delta$  determines the lower bound of the cluster size in Eq. 3. Specifically, on CIFAR-100-LT with imbalance ratio 100, we vary the values of  $\beta$  from  $\{0.1, 0.2, 0.5, 0.8, 1.0, 2.0\}$  with  $\delta = 10$  and the value of  $\delta$  from {5, 10, 20, 30, 50, 100} with  $\beta = 0.2$ . The results are summarized in Table 15. We observe that the smaller  $\beta$  values (between 0.1 and 0.5) can achieve relatively good performance, with the best being 0.2. This observation aligns with our intuition of emphasizing the subclass-level contrastive loss, because smaller  $\beta$  is equivalent to putting more weights on the first term of Eq. 4, which corresponds to the subclass-level contrastive. For  $\delta$ , the values between 5 and 30 yield high accuracy, with the best being 10. We can see that large  $\delta$  values ( $\delta = 50, 100$ ) lead to significant drop in performance. We argue that this is because large  $\delta$ value would result in subclasses that contain more instance than tail classes and therefore affect the subclass-balance, leading to suboptimal performance. In addition, smaller  $\delta$ value ( $\delta = 5$ ) also causes performance drop; the reason could be small cluster size may let similar instance being assigned to different clusters and therefore affect the learned representations. Therefore, we fix  $\beta = 0.2$  and  $\delta = 10$  for all experiments.

Visualization of generated clusters. In Figure 7, we show the clustering results of ImageNet-LT training images generated by subclass-balancing adaptive clustering algorithm. From the results, we can see that the algorithm is able to find the subclasses with similar patterns, helping the model learn semantic coherent representations. For example, the two subclasses in the bottom-left are telephone with/without human

#### A.2. Additional information

Benchmark datasets statistical information and Implementation Details. We summarize the statistical information of the three benchmark datasets in Table 16. Following [33, 34, 41], we apply SBCL on the long-tailed recognition by using a two-stage training strategy: (i) train the representation with SBCL; (ii) learn a linear classifier on top of the fixed representation. The training process is the same as TSC [41]. Thus, we use TSC default hyperparameters and implementation details for the representation learning. For CIFAR-100-LT dataset, all experiments are performed on 2

Table 10: Combination of TSC and SBCL with dynamic temperature.

Dynamic temperature	CIFAR-100-LT						
Dynamic temperature	TSC			SBCL			
Imbalance Ratio	100	50	10	100	50	10	
	43.5	47.6	58.7	43.8	47.8	57.0	
$\checkmark$	43.9(+0.4)	48.0(+0.4)	59.2(+0.5)	44.9(+1.1)	48.7(+0.9)	57.9(+0.9)	

Table 11: Computing cost (GPU hours) on CIFAR-100-LT dataset with imbalance ratio 100.

Method	TSC	SBCL
GPU hours	2	2.4

Table 12: SBCL with and without warm-up stage on ImageNet-LT.

Method	Many	Medium	Few	All
SBCL without warm-up	62.9	49.6	29.3	52.0
SBCL with warm-up	63.8	51.3	31.2	53.4

Table 13: Subclass-balancing adaptive clustering strategy improves more than balanced positive sampling strategy on ImageNet-LT.

Method	Many	Medium	Few	All
FCL	61.4	47.0	28.2	49.8
KCL	62.4	49.0	29.5	51.5
TSC	63.5	49.7	30.4	52.4
SBCL (KCL)	63.3	49.5	30.6	52.2
SBCL	63.8	51.3	31.2	53.4

NVIDIA RTX 3090 GPUs. For ImageNet-LT and iNaturalist 2018 datasets, we perform the experiments on 8 NVIDIA RTX 3090 GPUs. The detailed hyperparameters of TSC and SBCL are given in Table 17.

For the classify learning, training the linear classifier strategy is the same with TSC [41]; so, we use TSC default hyperparameters and implementation details for the classifier learning. For the detect model learning, we follow MoCo [24] to adopot the same setting, hyperparameters and evolution metrics with R50-C4 backbone. For Pascal VOC dataset, we train Faster R-CNN [51] on VOC07+12 and evaluate on the test set of VOC07. For COCO dataset, we train Mask R-CNN [25] on train2017 set and evaluate on val2017 set.

**Limitations.** SBCL has some limitations. First, clustering the head class in SBCL takes a long time on the training phase, especially for ImageNet-LT and iNaturalist 2018. Second, SBCL requires knowing the number of samples in each class to decide the cluster number; so, it is not applicable to



Figure 7: Visualization of subclasses generated by SBCL. Images with green and orange boarder are randomly drawn from different subclasses within the same classes. We can see that SBCL could produce semantically coherent subclasses.

problems where the number of samples is unknown.

**Social impacts.** This work aims to propose a novel representation learning to help people resolve the bias in the real world data recognition, which might has positive social impact. We do not foresee any form of negative social impact induced by our work.

**Privacy information in data.** All datesets we used in the experiment are public. The datasets only include the pictures, which most are animals and plants. No private information is included.

**Baseline information.** We report the accuracy of KCL and TSC on different benchmark datasets from [41]. For

Table 14: Object detection and instance segmentation results on COCO dataset. The representation model is trained on ImageNet and ImageNet-LT. We report results in bounding-box AP (AP $^{bb}$ ) and mask AP (AP $^{mk}$ ).

Method		ImageNet			ImageNet-LT		
		AP	$AP_{50}$	$AP_{75}$	AP	$AP_{50}$	AP <sub>75</sub>
	random init.	35.6	54.6	38.2	35.6	54.6	38.2
$\mathrm{AP}^{bb}$	CE	40.1	59.8	43.3	38.1	57.4	41.2
	CL [24]	40.4	60.1	44.1	39.7	59.4	42.7
	KCL [33]	40.8	60.6	44.0	39.4	59.1	42.6
	SBCL	41.1	60.8	44.2	40.0	59.6	43.0
	random init.	31.4	51.5	33.5	31.4	51.5	33.5
$AP^{mk}$	CE	34.9	56.6	37.0	33.3	54.2	35.4
	CL [24]	35.1	56.9	37.6	34.7	56.1	37.1
	KCL [33]	35.5	57.4	37.8	34.4	55.8	36.4
	SBCL	35.7	57.5	37.9	35.0	56.3	37.3

Table 15: Hyperparameter study of  $\beta$  and  $\delta$  on CIFAR-100-LT with imbalance ratio 100.

β		0.2				1
ACC(%)	44.6	44.9	44.5	44.1	43.9	42.1
δ	5	10	20	30	50	100
ACC(%)	44.3	44.9	44.6	44.3	42.9	42.3

Table 16: Statistics of datasets. The imbalance ratio  $\rho =$  $n_1/n_C$ .

Dataset	classes	training data	test data	imbalance ratio
CIFAR-100-LT	100	50,000	10,000	{100, 50, 10}
ImageNet-LT	1,000	115,846	50,000	256
iNaturalist 2018	8,142	437,513	24,426	500

 $SwAV^{1}$  [8],  $PCL^{2}$  [40] and  $BYOL^{3}$  [21], we use their official open-source implementations.

https://github.com/

<sup>2</sup>PCL offical implementation:

https://github.com/

salesforce/PCL.

<sup>3</sup>BYOL offical implementation: https://github.com/ deepmind/deepmind-research/tree/master/byol.

<sup>&</sup>lt;sup>1</sup>SwAV offical implementation: facebookresearch/swav.

Table 17: Hyperparameters used by different loss functions for benchmark datasets. The detailed hyperparameters of iNaturalist 2018 are the same as the ImageNet-LT.

Umarnaramatara	Image	Net-LT	CIFAR100-LT		
Hyperparameters	TSC	SBCL	TSC	SBCL	
module	MoCo	MoCo	SimCLR	SimCLR	
warm-up epoch	200	200	0	10	
epoch	400	400	1000	1000	
batch size	256	256	1024	1024	
learning rate	0.1	0.1	0.5	0.5	
learning rate schedule	cosine	cosine	cosine	cosine	
memory size	65536	65536	-	-	
encoder momentum	0.999	0.999	-	-	
feature dimension	128	128	128	128	
softmax temperature	0.07	0.07	0.1	0.1	
k-positive number	6	-	4	-	
hyperparameter of $\beta$	0.2	0.2	0.2	0.2	
hyperparameter of $\delta$	-	20	-	10	
hyperparameter of $\alpha$	-	10	-	10	