EQUIFORMERV2: IMPROVED EQUIVARIANT TRANSFORMER FOR SCALING TO HIGHER-DEGREE REPRESENTATIONS

Yi-Lun Liao¹ Brandon Wood² Abhishek Das^{2*}

Tess Smidt^{1*}

¹Massachusetts Institute of Technology ²FAIR, Meta

*Equal contribution

{ylliao,tsmidt}@mit.edu {bmwood,abhshkdz}@meta.com https://github.com/atomicarchitects/equiformer_v2

ABSTRACT

Equivariant Transformers such as Equiformer have demonstrated the efficacy of applying Transformers to the domain of 3D atomistic systems. However, they are limited to small degrees of equivariant representations due to their computational complexity. In this paper, we investigate whether these architectures can scale well to higher degrees. Starting from Equiformer, we first replace SO(3) convolutions with eSCN convolutions to efficiently incorporate higher-degree tensors. Then, to better leverage the power of higher degrees, we propose three architectural improvements – attention re-normalization, separable S^2 activation and separable layer normalization. Putting this all together, we propose EquiformerV2, which outperforms previous state-of-the-art methods on large-scale OC20 dataset by up to 9% on forces, 4% on energies, offers better speed-accuracy trade-offs, and $2 \times$ reduction in DFT calculations needed for computing adsorption energies. Additionally, EquiformerV2 trained on only OC22 dataset outperforms GemNet-OC trained on both OC20 and OC22 datasets, achieving much better data efficiency. Finally, we compare EquiformerV2 with Equiformer on QM9 and OC20 S2EF-2M datasets to better understand the performance gain brought by higher degrees.

1 INTRODUCTION

In recent years, machine learning (ML) models have shown promising results in accelerating and scaling high-accuracy but compute-intensive quantum mechanical calculations by effectively accounting for key features of atomic systems, such as the discrete nature of atoms, and Euclidean and permutation symmetries (Gilmer et al., 2017; Zhang et al., 2018; Jia et al., 2020; Gasteiger et al., 2020a; Batzner et al., 2022; Lu et al., 2021; Unke et al., 2021; Sriram et al., 2022; Rackers et al., 2023; Lan et al., 2022). By bringing down computational costs from hours or days to fractions of seconds, these methods enable new insights in many applications such as molecular simulations, material design and drug discovery. A promising class of ML models that have enabled this progress is equivariant graph neural networks (GNNs) (Thomas et al., 2018; Weiler et al., 2018; Kondor et al., 2018; Fuchs et al., 2020; Batzner et al., 2022; Brandstetter et al., 2022; Musaelian et al., 2022; Liao & Smidt, 2023; Passaro & Zitnick, 2023).

Equivariant GNNs treat 3D atomistic systems as graphs, and incorporate inductive biases such that their internal representations and predictions are equivariant to 3D translations, rotations and optionally inversions. Specifically, they build up equivariant features of each node as vector spaces of irreducible representations (or irreps) and have interactions or message passing between nodes based on equivariant operations such as tensor products. Recent works on equivariant Transformers, specifically Equiformer (Liao & Smidt, 2023), have shown the efficacy of applying Transformers (Vaswani et al., 2017), which have previously enjoyed widespread success in computer vision (Carion et al., 2020; Dosovitskiy et al., 2021; Touvron et al., 2020), language (Devlin et al., 2019; Brown et al., 2020), and graphs (Dwivedi & Bresson, 2020; Kreuzer et al., 2021; Ying et al., 2021; Shi et al., 2022), to this domain of 3D atomistic systems.

A bottleneck in scaling Equiformer as well as other equivariant GNNs is the computational complexity of tensor products, especially when we increase the maximum degree of irreps L_{max} . This limits these models to use small values of L_{max} (e.g., $L_{max} \leq 3$), which consequently limits their performance.

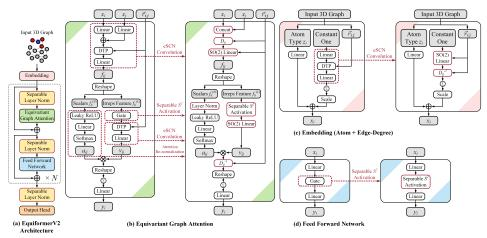


Figure 1: Overview of EquiformerV2. We highlight the differences from Equiformer (Liao & Smidt, 2023) in red. For (b), (c), and (d), the left figure is the original module in Equiformer, and the right figure is the revised module in EquiformerV2. Input 3D graphs are embedded with atom and edge-degree embeddings and processed with Transformer blocks, which consist of equivariant graph attention and feed forward networks. " \otimes " denotes multiplication, " \oplus " denotes addition, and \sum within a circle denotes summation over all neighbors. "DTP" denotes depth-wise tensor products used in Equiformer. Gray cells indicate intermediate irreps features.

Higher degrees can better capture angular resolution and directional information, which is critical to accurate prediction of atomic energies and forces (Batzner et al., 2022; Zitnick et al., 2022; Passaro & Zitnick, 2023). To this end, eSCN (Passaro & Zitnick, 2023) recently proposes efficient convolutions to reduce SO(3) tensor products to SO(2) linear operations, bringing down the computational cost from $\mathcal{O}(L_{max}^6)$ to $\mathcal{O}(L_{max}^3)$ and enabling scaling to larger values of L_{max} (e.g., L_{max} up to 8). However, except using efficient convolutions for higher L_{max} , eSCN still follows SEGNN-like message passing network (Brandstetter et al., 2022) design, and Equiformer has been shown to improve upon SEGNN. More importantly, this ability to use higher L_{max} challenges whether the previous design of equivariant Transformers can scale well to higher-degree representations.

In this paper, we are interested in adapting eSCN convolutions for higher-degree representations to equivariant Transformers. We start with Equiformer (Liao & Smidt, 2023) and replace SO(3)convolutions with eSCN convolutions. We find that naively incorporating eSCN convolutions does not result in better performance than the original eSCN model. Therefore, to better leverage the power of higher degrees, we propose three architectural improvements - attention re-normalization, separable S^2 activation and separable layer normalization. Putting these all together, we propose EquiformerV2, which is developed on large and diverse OC20 dataset (Chanussot* et al., 2021). Experiments on OC20 show that EquiformerV2 outperforms previous state-of-the-art methods with improvements of up to 9% on forces and 4% on energies, and offers better speed-accuracy trade-offs compared to existing invariant and equivariant GNNs. Additionally, when used in the AdsorbML algorithm (Lan et al., 2022) for performing adsorption energy calculations, EquiformerV2 achieves the highest success rate and $2 \times$ reduction in DFT calculations to achieve comparable adsorption energy accuracies as previous methods. Furthermore, EquiformerV2 trained on only OC22 (Tran* et al., 2022) dataset outperforms GemNet-OC (Gasteiger et al., 2022) trained on both OC20 and OC22 datasets, achieving much better data efficiency. Finally, we compare EquiformerV2 with Equiformer on QM9 dataset (Ramakrishnan et al., 2014; Ruddigkeit et al., 2012) and OC20 S2EF-2M dataset to better understand the performance gain of higher degrees and the improved architecture.

2 BACKGROUND

We present background relevant to this work here and discuss related works in Sec. B.

2.1 SE(3)/E(3)-Equivariant Neural Networks

We discuss the relevant background of SE(3)/E(3)-equivariant neural networks here. Please refer to Sec. A in appendix for more details of equivariance and group theory.

Including equivariance in neural networks can serve as a strong prior knowledge, which can therefore improve data efficiency and generalization. Equivariant neural networks use equivariant irreps features built from vector spaces of irreducible representations (irreps) to achieve equivariance to 3D rotation. Specifically, the vector spaces are (2L + 1)-dimensional, where degree L is a non-negative integer. Lcan be intuitively interpreted as the angular frequency of the vectors, i.e., how fast the vectors rotate with respect to a rotation of the coordinate system. Higher L is critical to tasks sensitive to angular information like predicting forces (Batzner et al., 2022; Zitnick et al., 2022; Passaro & Zitnick, 2023). Vectors of degree L are referred to as type-L vectors, and they are rotated with Wigner-D matrices $D^{(L)}$ when rotating coordinate systems. Euclidean vectors \vec{r} in \mathbb{R}^3 can be projected into type-L vectors, where $-L \leq m \leq L$. We concatenate multiple type-L vectors to form an equivariant irreps feature f. Concretely, f has C_L type-L vectors, where $0 \leq L \leq L_{max}$ and C_L is the number of channels for type-L vectors. In this work, we mainly consider $C_L = C$, and the size of f is $(L_{max} + 1)^2 \times C$. We index f by channel i, degree L, and order m and denote as $f_m^{(L)}$.

Equivariant GNNs update irreps features by passing messages of transformed irreps features between nodes. To interact different type-*L* vectors during message passing, we use tensor products, which generalize multiplication to equivariant irreps features. Denoted as $\bigotimes_{L_1,L_2}^{L_3}$, the tensor product uses Clebsch-Gordan coefficients to combine type- L_1 vector $f^{(L_1)}$ and type- L_2 vector $g^{(L_2)}$ and produces type- L_3 vector $h^{(L_3)}$:

$$h_{m_3}^{(L_3)} = (f^{(L_1)} \otimes_{L_1, L_2}^{L_3} g^{(L_2)})_{m_3} = \sum_{m_1 = -L_1}^{L_1} \sum_{m_2 = -L_2}^{L_2} C_{(L_1, m_1)(L_2, m_2)}^{(L_3, m_3)} f_{m_1}^{(L_1)} g_{m_2}^{(L_2)}$$
(1)

where m_1 denotes order and refers to the m_1 -th element of $f^{(L_1)}$. Clebsch-Gordan coefficients $C_{(L_1,m_1)(L_2,m_2)}^{(L_3,m_3)}$ are non-zero only when $|L_1 - L_2| \leq L_3 \leq |L_1 + L_2|$ and thus restrict output vectors to be of certain degrees. We typically discard vectors with $L > L_{max}$, where L_{max} is a hyper-parameter, to prevent vectors of increasingly higher dimensions. In many works, message passing is implemented as equivariant convolutions, which perform tensor products between input irreps features $x^{(L_1)}$ and spherical harmonics of relative position vectors $Y^{(L_2)}(\frac{\vec{r}}{||\vec{r}||})$.

2.2 Equiformer

Equiformer (Liao & Smidt, 2023) is an SE(3)/E(3)-equivariant GNN that combines the inductive biases of equivariance with the strength of Transformers. First, Equiformer replaces scalar node features with equivariant irreps features to incorporate equivariance. Next, it performs equivariant operations on these irreps features and equivariant graph attention for message passing. These operations include tensor products and equivariant linear operations, equivariant layer normalization (Ba et al., 2016) and gate activation (Weiler et al., 2018). For stronger expressivity in the attention compared to typical Transformers, Equiformer uses non-linear functions for both attention weights and message passing. Additionally, Equiformer incorporates regularization techniques commonly used by Transformers, e.g., dropout (Srivastava et al., 2014) to attention weights (Veličković et al., 2018) and stochastic depth (Huang et al., 2016) to the outputs of equivariant graph attention and feed forward networks.

2.3 ESCN CONVOLUTION

eSCN convolutions (Passaro & Zitnick, 2023) are proposed to use SO(2) linear operations for efficient tensor products. We provide an outline and intuition for their method here, please refer to Sec. A.3 and their work (Passaro & Zitnick, 2023) for mathematical details.

A traditional SO(3) convolution interacts input irreps features $x_{m_i}^{(L_i)}$ and spherical harmonic projections of relative positions $Y_{m_f}^{(L_f)}(\vec{r_{ij}})$ with an SO(3) tensor product with Clebsch-Gordan coefficients $C_{(L_i,m_i),(L_f,m_f)}^{(L_o,m_o)}$. The projection $Y_{m_f}^{(L_f)}(\vec{r_{ij}})$ becomes sparse if we rotate the relative position vector

 \vec{r}_{ij} with a rotation matrix D_{ij} to align with the direction of L = 0 and m = 0, which corresponds to the z axis traditionally but the y axis in the conventions of e3nn (Geiger et al., 2022). Concretely, given $D_{ij}\vec{r}_{ij}$ aligned with the y axis, $Y_{m_f}^{(L_f)}(D_{ij}\vec{r}_{ij}) \neq 0$ only for $m_f = 0$. If we consider only $m_f = 0, C_{(L_i,m_i),(L_f,m_f)}^{(L_o,m_o)}$ can be simplified, and $C_{(L_i,m_i),(L_f,0)}^{(L_o,m_o)} \neq 0$ only when $m_i = \pm m_o$. Therefore, the original expression depending on m_i, m_f , and m_o is now reduced to only depend on m_o . This means we are no longer mixing all integer values of m_i and m_f , and outputs of order m_o are linear combinations of inputs of order $\pm m_o$. eSCN convolutions go one step further and replace the remaining non-trivial paths of the SO(3) tensor product with an SO(2) linear operation to allow for additional parameters of interaction between $\pm m_o$ without breaking equivariance.

3 EQUIFORMERV2

Starting from Equiformer (Liao & Smidt, 2023), we first use eSCN convolutions to scale to higherdegree representations (Sec. 3.1). Then, we propose three architectural improvements, which yield further performance gain when using higher degrees: attention re-normalization (Sec. 3.2), separable S^2 activation (Sec. 3.3) and separable layer normalization (Sec. 3.4). Figure 1 illustrates the overall architecture of EquiformerV2 and the differences from Equiformer.

3.1 INCORPORATING ESCN CONVOLUTIONS FOR HIGHER DEGREES

The computational complexity of SO(3) tensor products used in traditional SO(3) convolutions scale unfavorably with L_{max} . Because of this, it is impractical for Equiformer to use $L_{max} > 2$ for large-scale datasets like OC20. Since higher L_{max} can better capture angular information and are correlated with model expressivity (Batzner et al., 2022), low values of L_{max} can lead to limited performance on certain tasks such as predicting forces. Therefore, we replace original tensor products with eSCN convolutions for efficient tensor products, enabling Equiformer to scale up L_{max} to 6 or 8 on OC20 dataset. Equiformer uses equivariant graph attention for message passing. The attention consists of depth-wise tensor products, which mix information across different degrees, and linear layers, which mix information between channels of the same degree. Since eSCN convolutions mix information across both degrees and channels, we replace the SO(3) convolution, which involves one depth-wise tensor product layer and one linear layer, with a single eSCN convolutional layer, which consists of a rotation matrix D_{ij} and an SO(2) linear layer as shown in Figure 1b.

3.2 ATTENTION RE-NORMALIZATION

Equivariant graph attention in Equiformer uses tensor products to project node embeddings x_i and x_j , which contain vectors of degrees from 0 to L_{max} , to scalar features $f_{ij}^{(0)}$ and applies non-linear functions to $f_{ij}^{(0)}$ for attention weights a_{ij} . We propose attention re-normalization and introduce one additional layer normalization (LN) (Ba et al., 2016) before non-linear functions. Specifically, given $f_{ij}^{(0)}$, we first apply LN and then use one leaky ReLU layer and one linear layer to calculate $z_{ij} = w_a^{T}$ LeakyReLU(LN($f_{ij}^{(0)}$)) and $a_{ij} = \operatorname{softmax}_{j}(z_{ij}) = \frac{\exp(z_{ij})}{\sum_{k \in \mathcal{N}(i)} \exp(z_{ik})}$, where w_a is a learnable vector of the same dimension as $f_{ij}^{(0)}$. The motivation is similar to ViT-22B (Dehghani et al., 2023), where they find that they need an additional layer normalization to stabilize training when increasing widths. When we scale up L_{max} , we effectively increase the number of input channels for calculating $f_{ij}^{(0)}$. By normalizing $f_{ij}^{(0)}$, the additional LN can make sure the inputs to subsequent non-linear functions and softmax operations still lie within the same range as lower L_{max} is used. This empirically improves the performance as shown in Table 1a.

3.3 Separable S^2 Activation

The gate activation (Weiler et al., 2018) used by Equiformer applies sigmoid activation to scalar features to obtain non-linear weights and then multiply irreps features of degree > 0 with non-linear weights to add non-linearity to equivariant features. The activation only accounts for the interaction from vectors of degree 0 to those of degree > 0 and can be sub-optimal when we scale up L_{max} . To better mix the information across degrees, SCN (Zitnick et al., 2022) and eSCN adopt S^2



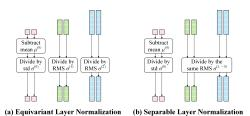


Figure 2: Illustration of different activation functions. G denotes conversion from vectors to point samples on a sphere, F can typically be a SiLU activation or MLPs, and G^{-1} is the inverse of G.

Figure 3: Illustration of how statistics are calculated in different normalizations. "std" denotes standard deviation, and "RMS" denotes root mean square.

activation (Cohen et al., 2018). The activation first converts vectors of all degrees to point samples on a sphere for each channel, applies unconstrained functions F to those samples, and finally convert them back to vectors. Specifically, given an input irreps feature $x \in \mathbb{R}^{(L_{max}+1)^2 \times C}$, the output is $y = G^{-1}(F(G(x)))$, where G denotes the conversion from vectors to point samples on a sphere, F can be typical SiLU activation (Elfwing et al., 2017; Ramachandran et al., 2017) or typical MLPs, and G^{-1} is the inverse of G. We provide more details of S^2 activation in Sec. A.4.

However, we find that directly replacing the gate activation with S^2 activation in Equiformer results in large gradients and training instability (Index 3 in Table 1a). To address the issue, we propose separable S^2 activation, which separates activation for vectors of degree 0 and those of degree > 0. Similar to gate activation, we have more channels for vectors of degree 0. As shown in Figure 2c, we apply a SiLU activation to the first part of vectors of degree 0, and the second part of vectors of degree 0 are used for S^2 activation along with vectors of higher degrees. After S^2 activation, we concatenate the first part of vectors of degree 0 with vectors of degrees > 0 as the final output and ignore the second part of vectors of degree 0. Separating the activation for vectors of degree 0 and those of degree > 0 prevents large gradients, enabling using more expressive S^2 activation for better performance. Additionally, we use separable S^2 activation in feed forward networks (FFNs). Figure 2 illustrates the differences between gate activation, S^2 activation and separable S^2 activation.

3.4 SEPARABLE LAYER NORMALIZATION

Equivariant layer normalization used by Equiformer normalizes vectors of different degrees independently. However, it potentially ignores the relative importance of different degrees since the relative magnitudes between different degrees become the same after the normalization. Therefore, instead of performing normalization to each degree independently, motivated by the separable S^2 activation mentioned above, we propose separable layer normalization (SLN), which separates normalization for vectors of degree 0 and those of degrees > 0. Mathematically, let $x \in \mathbb{R}^{(L_{max}+1)^2 \times C}$ denote an input irreps feature of maximum degree L_{max} and C channels, and $x_{m,i}^{(L)}$ denote the L-th degree, m-th order and i-th channel of x. SLN calculates the output y as follows. For L = 0, $y^{(0)} = \gamma^{(0)} \circ \left(\frac{x^{(0)}-\mu^{(0)}}{\sigma^{(0)}}\right) + \beta^{(0)}$, where $\mu^{(0)} = \frac{1}{C} \sum_{i=1}^{C} x_{0,i}^{(0)}$ and $\sigma^{(0)} = \sqrt{\frac{1}{C} \sum_{i=1}^{C} (x_{0,i}^{(0)} - \mu^{(0)})^2}$. For L > 0, $y^{(L)} = \gamma^{(L)} \circ \left(\frac{x^{(L)}}{\sigma^{(L>0)}}\right)$, where $\sigma^{(L>0)} = \sqrt{\frac{1}{L_{max}} \sum_{L=1}^{L_{max}} (\sigma^{(L)})^2}$ and $\sigma^{(L)} = \sqrt{\frac{1}{C} \sum_{i=1}^{C} \frac{1}{2L+1} \sum_{m=-L}^{L} \left(x_{m,i}^{(L)}\right)^2}$. $\gamma^{(0)}, \gamma^{(L)}, \beta^{(0)} \in \mathbb{R}^C$ are learnable parameters, $\mu^{(0)}$ and $\sigma^{(0)}$ are mean and standard deviation of vectors of degree 0, $\sigma^{(L)}$ and $\sigma^{(L>0)}$ are root mean square values

are mean and standard deviation of vectors of degree 0, $\sigma^{(L)}$ and $\sigma^{(L>0)}$ are root mean square values (RMS), and \circ denotes element-wise product. Figure 3 compares how $\mu^{(0)}$, $\sigma^{(0)}$, $\sigma^{(L)}$ and $\sigma^{(L>0)}$ are calculated in equivariant layer normalization and SLN. Preserving the relative magnitudes between degrees > 0 improves performance as shown in Table 1a.

3.5 OVERALL ARCHITECTURE

Equivariant Graph Attention. Figure 1b illustrates equivariant graph attention after the above modifications. Given node embeddings x_i and x_j , we first concatenate them along the channel dimension and then rotate them with rotation matrices D_{ij} based on their relative positions or edge

directions \vec{r}_{ij} . We replace depth-wise tensor products and linear layers between x_i , x_j and f_{ij} with a single SO(2) linear layer. To consider the information of relative distances $||\vec{r}_{ij}||$, we transform $||\vec{r}_{ij}||$ with a radial function to obtain edge distance embeddings and then multiply the edge distance embeddings with concatenated node embeddings before the first SO(2) linear layer. We split the outputs f_{ij} of the first SO(2) linear layer into two parts. The first part is scalar features $f_{ij}^{(0)}$, which only contains vectors of degree 0, and the second part is irreps features $f_{ij}^{(L)}$ and includes vectors of all degrees up to L_{max} . As mentioned in Sec. 3.2, we first apply an additional LN to $f_{ij}^{(0)}$ and then follow the design of Equiformer by applying one leaky ReLU layer, one linear layer and a final softmax layer to obtain attention weights a_{ij} . As for value v_{ij} , we replace the gate activation with separable S^2 activation with F being a single SiLU activation and then apply the second SO(2)linear layer. While in Equiformer, the message m_{ij} sent from node j to node i is $m_{ij} = a_{ij} \times v_{ij}$, here we need to rotate $a_{ij} \times v_{ij}$ back to original coordinate frames and the message m_{ij} becomes $D_{ij}^{-1}(a_{ij} \times v_{ij})$. Finally, we can perform h parallel equivariant graph attention functions given f_{ij} . The h different outputs are concatenated and projected with a linear layer to become the final output y_i . Parallelizing attention functions and concatenating can be implemented with "Reshape".

Feed Forward Network. As shown in Figure 1d, we replace the gate activation with separable S^2 activation. The function F consists of a two-layer MLP, with each linear layer followed by SiLU, and a final linear layer.

Embedding. This module consists of atom embedding and edge-degree embedding. The former is the same as that in Equiformer. For the latter, as depicted in the right branch in Figure 1c, we replace original linear layers and depth-wise tensor products with a single SO(2) linear layer followed by a rotation matrix D_{ij}^{-1} . Similar to equivariant graph attention, we consider the information of relative distances by multiplying the outputs of the SO(2) linear layer with edge distance embeddings.

Radial Basis and Radial Function. We represent relative distances $||\vec{r}_{ij}||$ with a finite radial basis like Gaussian radial basis functions (Schütt et al., 2017) to capture their subtle changes. We transform radial basis with a learnable radial function to generate edge distance embeddings. The function consists of a two-layer MLP, with each linear layer followed by LN and SiLU, and a final linear layer.

Output Head. To predict scalar quantities like energy, we use a feed forward network to transform irreps features on each node into a scalar and then sum over all nodes. For predicting atom-wise forces, we use a block of equivariant graph attention and treat the output of degree 1 as our predictions.

4 **EXPERIMENTS**

4.1 OC20 DATASET

Our main experiments focus on the large and diverse OC20 dataset (Chanussot* et al., 2021). Please refer to Sec. D.1 for details on the dataset. We first conduct ablation studies on EquiformerV2 trained on the 2M split of OC20 S2EF dataset (Sec. 4.1.1). Then, we report the results of training All and All+MD splits (Sec. 4.1.2). Additionally, we investigate the performance of EquiformerV2 when used in the AdsorbML algorithm (Lan et al., 2022) (Sec. 4.1.3). Please refer to Sec. C and D for details of models and training.

4.1.1 Ablation Studies

Architectural Improvements. In Table 1a, we start with incorporating eSCN convolutions into Equiformer for higher-degree representations (Index 1) and then ablate the three proposed architectural improvements. First, with attention re-normalization, energy mean absolute errors (MAE) improve by 2.4%, while force MAE are about the same (Index 1 and 2). Second, we replace the gate activation with S^2 activation, but that does not converge (Index 3). With the proposed S^2 activation, we stabilize training and successfully leverage more expressive activation to improve force MAE (Index 4). Third, replacing equivariant layer normalization with separable layer normalization further improves force MAE (Index 5). We note that simply incorporating eSCN convolutions into Equiformer and using

Index	Attention re-normalization	Activation	Normalization	Epochs	forces	energy
1	×	Gate	LN	12	21.85	286
2	1	Gate	LN	12	21.86	279
3	1	S^2	LN	12	didn't c	onverge
4	1	Sep. S^2	LN	12	20.77	285
5	1	Sep. S^2	SLN	12	20.46	285
6	1	Sep. S^2	LN	20	20.02	276
7	1	Sep. S^2	SLN	20	19.72	278
8	eSCN baseline			12	21.3	294

		eS	CN	Equifo	rmerV2
L_{max}	Epochs	forces	energy	forces	energy
6	12	21.3	294	20.46	285
6	20	20.6	290	19.78	280
6	30	20.1	285	19.42	278
8	12	21.3	296	20.46	279
8	20	-	-	19.95	273

(a) Architectural improvements. Attention re-normalization improves energies, and separable S^2 activation ("Sep. S^2 ") and separable layer normalization ("SLN") improve forces.

(b) Training epochs. Training for more epochs consistently leads to better results.

	eS	CN	Equifo	rmerV2		eS	CN	Equifo	rmerV2		eS	CN	Equifo	r
L_{max}	forces	energy	forces	energy	M_{max}	forces	energy	forces	energy	Layers	forces	energy	forces	
4	22.2	291	21.37	284	2	21.3	294	20.46	285	8	22.4	306	21.18	
6	21.3	294	20.46	285	3	21.2	295	20.24	284	12	21.3	294	20.46	
8	21.3	296	20.46	279	4	21.2	298	20.24	282	16	20.5	283	20.11	
					6	-	-	20.26	278					

are consistently helpful.

(c) Degrees L_{max} . Higher degrees (d) Orders M_{max} . Higher orders (e) Number of Transformer blocks. mainly improve energy predictions. Adding more blocks can help both

force and energy predictions.

ormerV2 energy 203 285 282

Table 1: Ablation studies of EquiformerV2. We report mean absolute errors (MAE) for forces in meV/Å and energy in meV, and lower is better. All models are trained on the 2M split of the OC20 S2EF dataset, and errors are averaged over the four validation sub-splits. The base model setting is marked in gray.

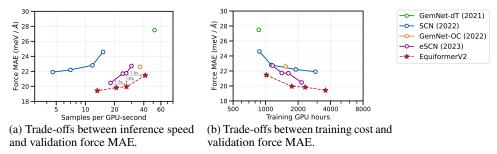


Figure 4: EquiformerV2 achieves better accuracy trade-offs both in terms of inference speed as well as training cost. All models are trained on the S2EF-2M split and measured on V100 GPUs.

higher degrees (Index 1) do not result in better performance than the original eSCN baseline (Index 8), and that the proposed architectural changes are necessary. We additionally compare the performance gain of architectural improvements with that of training for longer. Attention re-normalization (Index 1 and 2) improves energy MAE by the same amount as increasing training epochs from 12 to 20 (Index 5 and 7). The improvement of SLN (Index 4 and 5) in force MAE is about 40% of that of increasing training epochs from 12 to 20 (Index 5 and 7), and SLN is about 6% faster in training. We also conduct the ablation studies on the QM9 dataset and summarize the results in Sec. F.3.

Scaling of Parameters. In Tables 1c, 1d, 1e, we vary the maximum degree L_{max} , the maximum order M_{max} , and the number of Transformer blocks and compare with equivalent eSCN variants. Across all experiments, EquiformerV2 performs better than its eSCN counterparts. Besides, while one might intuitively expect higher resolutions and larger models to perform better, this is only true for EquiformerV2, not eSCN. For example, increasing L_{max} from 6 to 8 or M_{max} from 3 to 4 degrades the performance of eSCN on energy predictions but helps that of EquiformerV2. In Table 1b, we show that increasing the training epochs from 12 to 30 epochs can consistently improve performance.

Speed-Accuracy Trade-offs. We compare trade-offs between inference speed or training time and force MAE among prior works and EquiformerV2 and summarize the results in Figure 4a and Figure 4b. EquifomerrV2 achieves the lowest force MAE across a wide range of inference speed and training cost.

				Throughput	S2EF va	lidation	S2EF	⁷ test	IS2F	LS test	IS2RE test
Training set	Model	Number of parameters ↓	Training time (GPU-days)↓	Samples / GPU sec. ↑	Energy MAE (meV) ↓	Force MAE (meV/Å)↓	Energy MAE (meV) ↓	Force MAE (meV/Å)↓	AFbT (%) ↑	ADwT (%) ↑	Energy MAE (meV) ↓
OC20 S2EF-All	SchNet (Schütt et al., 2017) DimeNet++-LF+E (Gasteiger et al., 2020a) SpinCow (Shuaibi et al., 2021) GemNet-GT (Kliepera et al., 2021) GemNet-GC (Gasteiger et al., 2022) SCN L=8 K=20 (Zhinick et al., 2022) SCN L=6 K=20 (Passao & Zhinick, 2023) EquiformerV2 ($\lambda_E = 2$, 153M)	9.1M 10.7M 8.5M 32M 39M 271M 200M 153M	194 1600 275 492 336 645 600 1368	4.6 6.0 25.8 18.3 - 2.9 1.8	549 515 371 315 244 - 236	56.8 32.8 41.2 27.2 21.7 15.7	540 480 336 292 233 244 242 229	54.7 31.3 29.7 24.2 20.7 17.7 17.1 14.8	21.7 16.7 27.6 35.3 40.3 48.5 53.0	14.4 51.7 53.6 58.7 60.3 67.1 65.7 69.0	749 559 437 400 355 330 341 316
OC20 S2EF-All+MD	GemNet-OC-L-F (Gasteiger et al., 2022) GemNet-OC-L-F (Gasteiger et al., 2022) GemNet-OC-L-F HE (Gasteiger et al., 2022) SCN L=6 K=16 (4-ap 2b-and) (Zinick et al., 2022) SCN L=6 K=20 (Zinick et al., 2022) eSCN L=6 K=10 (Zinick et al., 2022) eSCN L=6 K=20 (Zinick e	56M 216M 271M 200M 31M 153M	640 765 414 1280 568 705 1368 1571	7.5 3.2 - 2.9 7.1 1.8 1.8	239 252 - 243 232 230 227	22.1 20.0 - 17.1 16.3 14.6 15.0	230 241 - 228 237 228 228 228 227 219	21.0 19.0 - 17.8 17.2 15.6 15.5 13.8 14.2	40.6 43.3 43.6 50.3 47.6 55.4 54.4	60.4 64.9 67.5 66.7 68.3 69.8 69.4	348 328 321 323 315 311 309

Table 2: OC20 results on S2EF validation and test splits, and IS2RS and IS2RE test splits when trained on OC20 S2EF-All or S2EF-All+MD splits. Throughput is reported as the number of structures processed per GPU-second during training and measured on V100 GPUs. λ_E is the coefficient of the energy loss.

4.1.2 MAIN RESULTS

Table 2 reports results on the test splits for all the three tasks of OC20 averaged over all four sub-splits. Models are trained on either OC20 S2EF-All or S2EF-All+MD splits. All test results are computed via the EvalAI evaluation server¹. We train EquiformerV2 of two sizes, one with 153M parameters and the other with 31M parameters. When trained on the S2EF-All+MD split, EquiformerV2 $(\lambda_E = 4, 153M)$ improves previous state-of-the-art S2EF energy MAE by 4%, S2EF force MAE by 9%, IS2RS Average Forces below Threshold (AFbT) by absolute 4% and IS2RE energy MAE by 4%. In particular, the improvement in force predictions is significant. Going from SCN to eSCN, S2EF test force MAE improves from 17.2 meV/Å to 15.6 meV/Å, largely due to replacing approximate equivariance in SCN with strict equivariance in eSCN during message passing. Similarly, by scaling up the degrees of representations in Equiformer, EquiformerV2 ($\lambda_E = 4, 153M$) further improves force MAE to 14.2 meV/Å, which is similar to the gain of going from SCN to eSCN. Additionally, the smaller EquiformerV2 ($\lambda_E = 4, 31M$) improves upon previously best results for all metrics except IS2RS AFbT and achieves comparable training throughput to the fastest GemNet-OC-L-E. Although the training time of EquiformerV2 is higher here, we note that this is because training EquiformerV2 for longer keeps improving performance and that we already demonstrate EquiformerV2 achieves better trade-offs between force MAE and speed.

4.1.3 ADSORBML RESULTS

Lan et al. (2022) recently proposes the AdsorbML algorithm, wherein they show that recent state-ofthe-art GNNs can achieve more than $1000 \times$ speedup over DFT relaxations at computing adsorption energies within a 0.1eV margin of DFT results with an 87% success rate. This is done by using OC20-trained models to perform structure relaxations for an average 90 configurations of an adsorbate placed on a catalyst surface, followed by DFT single-point calculations for the top-k structures with lowest predicted relaxed energies, as a proxy for calculating the global energy minimum or adsorption energy. We refer readers to Sec. D.4 and the work (Lan et al., 2022) for more details. We benchmark AdsorbML with EquiformerV2, and Table 3 shows that EquiformerV2 ($\lambda_E = 4, 153M$) improves over SCN by a significant margin, with 8% and 5% absolute improvements at k = 1 and k = 2, respectively. Moreover, EquiformerV2 ($\lambda_E = 4, 153M$) at k = 2 is more accurate at adsorption energy calculations than all the other models even at k = 5, thus requiring at least $2 \times$ fewer DFT calculations. Since the speedup is with respect to using DFT for structure relaxations and that ML models are much faster than DFT, the speedup is dominated by the final DFT single-point calculations and ML models with the same value of k have roughly the same speedup. To better understand the speed-accuracy trade-offs of different models, we also report average GPU-seconds of running one structure relaxation in Table 3. Particularly, EquiformerV2 ($\lambda_E = 4, 31M$) improves upon previous methods while being $3.7 \times$ to $9.8 \times$ faster than GemNet-OC-MD-Large and SCN, respectively.

leval.ai/web/challenges/challenge-page/712

	GPU-seconds	k	= 1	k	k = 2		= 3	k	= 4	k :	= 5
Model	per relaxation \downarrow	Success	Speedup								
SchNet (Schütt et al., 2017)	-	2.77%	4266.13	3.91%	2155.36	4.32%	1458.77	4.73%	1104.88	5.04%	892.79
DimeNet++ (Gasteiger et al., 2020a)	-	5.34%	4271.23	7.61%	2149.78	8.84%	1435.21	10.07%	1081.96	10.79%	865.20
PaiNN (Schütt et al., 2021)	-	27.44%	4089.77	33.61%	2077.65	36.69%	1395.55	38.64%	1048.63	39.57%	840.44
GemNet-OC (Gasteiger et al., 2022)	9.4	68.76%	4185.18	77.29%	2087.11	80.78%	1392.51	81.50%	1046.85	82.94%	840.25
GemNet-OC-MD (Gasteiger et al., 2022)	9.4	68.76%	4182.04	78.21%	2092.27	81.81%	1404.11	83.25%	1053.36	84.38%	841.64
GemNet-OC-MD-Large (Gasteiger et al., 2022)	45.0	73.18%	4078.76	79.65%	2065.15	83.25%	1381.39	85.41%	1041.50	86.02%	834.46
SCN-MD-Large (Zitnick et al., 2022)	120.0	77.80%	3974.21	84.28%	1989.32	86.33%	1331.43	87.36%	1004.40	87.77%	807.00
EquiformerV2 ($\lambda_E = 4, 31M$)	12.2	84.17%	3983.41	87.15%	1992.64	87.87%	1331.35	88.69%	1000.62	89.31%	802.95
EquiformerV2 ($\lambda_E = 4$, 153M)	45.0	85.41%	4001.71	88.90%	2012.47	90.54%	1352.08	91.06%	1016.31	91.57%	815.87

Table 3: AdsorbML results with EquiformerV2 ($\lambda_E = 4, 31M$) and ($\lambda_E = 4, 153M$) trained on S2EF-All+MD from Table 2. We visualize the speed-accuracy trade-offs of different models in Figure 5.

					S2EF-Tot	al validati	ion		S2EF-	Fotal tes	t	IS2RE-Total test	
Model	Training Set	Linear reference	Number of parameters	Energy ID	MAE (meV)	Force M ID	IAE (meV/Å) ↓ OOD	Energy ID	MAE (meV) ↓ OOD	Force ID	MAE (meV/Å) ↓ OOD	Energy ID	MAE (meV) ↓ OOD
GemNet-OC (Gasteiger et al., 2022) GemNet-OC (Gasteiger et al., 2022) GemNet-OC (Gasteiger et al., 2022) eSCN (Passaro & Zitnick, 2023)	OC22 OC22 OC22 + OC20 OC22	۲ ۲	39M 39M 39M 200M	545 - 464 -	1011 - 859 -	30 	40 - 34 -	374 357 311 350	829 1057 689 789	29.4 30.0 26.9 23.8	39.6 40.0 34.2 35.7	1329 - 1200	1584 - 1534 -
EquiformerV2 ($\lambda_E = 1, \lambda_F = 1$) EquiformerV2 ($\lambda_E = 4, \lambda_F = 100$)	OC22 OC22	\$ \$	122M 122M	343 433	580 629	24.42 22.88	34.31 30.70	182.8 263.7	677.4 659.8	22.98 21.58	35.57 32.65	1084 1119	1444 1440

Table 4: OC22 results on S2EF-Total validation and test splits and IS2RE-Total test split.

4.2 OC22 DATASET

Dataset. The OC22 dataset (Tran* et al., 2022) focuses on oxide electrocatalysis. One crucial difference between OC22 and OC20 is that the energies in OC22 are DFT total energies. DFT total energies are harder to predict but are the most general and closest to a DFT surrogate, offering the flexibility to study property prediction beyond adsorption energies. Similar to OC20, the tasks in OC22 are S2EF-Total and IS2RE-Total. We train models on the OC22 S2EF-Total dataset and evaluate them on energy and force MAE on the S2EF-Total validation and test splits. We use the trained models to perform structural relaxations and predict relaxed energy. Relaxed energy predictions are evaluated on the IS2RE-Total test split.

Training Details. Please refer to Section E.1 for details on architectures, hyper-parameters and training time.

Results. We train two EquiformerV2 models with different energy coefficients λ_E and force coefficients λ_F . We follow the practice of OC22 models and use linear reference (Tran* et al., 2022). The results are summarized in Table 4. EquiformerV2 improves upon previous models on all the tasks. EquiformerV2 ($\lambda_E = 4$, $\lambda_F = 100$) trained on only OC22 achieves better results on all the tasks than GemNet-OC trained on both OC20 and OC22. We note that OC22 contains about 8.4M structures and OC20 contains about 130M structures, and therefore EquiformerV2 demonstrates significatly better data efficiency. Additionally, the performance gap between eSCN and EquiformerV2 is larger than that on OC20, suggesting that more complicated structures can benefit more from the proposed architecture. When trained on OC20 S2EF-All+MD, EquiformerV2 ($\lambda_E = 4$, 153M) improves upon eSCN by 4% on energy MAE and 9% on force MAE. For OC22, EquiformerV2 ($\lambda_E = 4$, $\lambda_F = 100$) improves upon eSCN by 18.9% on average energy MAE and 8.9% on average force MAE.

4.3 COMPARISON WITH EQUIFORMER

QM9 Dataset. We follow the setting of Equiformer and train EquiformerV2 on the QM9 dataset (Ramakrishnan et al., 2014; Ruddigkeit et al., 2012) and summarize the results in Table 5. The performance gain of using higher degrees and the improved architecture is not as significant as that on OC20 and OC22 datasets. This, however, is not surprising. The training set of QM9 contains only 110k examples, which is much less than OC20 S2EF-2M with 2M examples and OC22 with 8.4M examples. Moreover, QM9 has much less numbers of atoms in each example and much less diverse atom types, and each example has less angular variations. Nevertheless, EquiformerV2 achieves better results than Equiformer on 9 out of the 12 tasks and is therefore the overall best performing model. We additionally train EquiformerV2 with Noisy Nodes (Godwin et al., 2022) to better understand the gain of higher degrees in Sec. F.1.

Model	Task Units	$\stackrel{lpha}{a_0^3}$	$\Delta \varepsilon$ meV	$\varepsilon_{\rm HOMO} { m meV}$	ε_{LUMO} meV	$_{\rm D}^{\mu}$	C_{ν} cal/mol K	$G \\ meV$	H meV	$R^2 \\ a_0^2$	U meV	$U_0 \\ meV$	ZPVE meV
DimeNet++ (Gasteiger et al., 2020a)		.044	33	25	20	.030	.023	8	7	.331	6	6	1.21
EGNN (Satorras et al., 2021) [†]		.071	48	29	25	.029	.031	12	12	.106	12	11	1.55
PaiNN (Schütt et al., 2021)		.045	46	28	20	.012	.024	7.35	5.98	.066	5.83	5.85	1.28
TorchMD-NET (Thölke & Fabritiis, 2022)		.059	36	20	18	.011	.026	7.62	6.16	.033	6.38	6.15	1.84
SphereNet (Liu et al., 2022)		.046	32	23	18	.026	.021	8	6	.292	7	6	1.12
SEGNN (Brandstetter et al., 2022) [†]		.060	42	24	21	.023	.031	15	16	.660	13	15	1.62
EQGAT (Le et al., 2022)		.053	32	20	16	.011	.024	23	24	.382	25	25	2.00
Equiformer (Liao & Smidt, 2023)		.046	30	15	14	.011	.023	7.63	6.63	.251	6.74	6.59	1.26
EquiformerV2		.050	29	14	13	.010	.023	7.57	6.22	.186	6.49	6.17	1.47

Table 5: Mean absolute error results on QM9 test set. † denotes using different data partitions.

Model	L_{max}	Energy MAE (meV) \downarrow	Force MAE (meV/Å) \downarrow	Training time (GPU-hours)↓
Equiformer (Liao & Smidt, 2023)	2	297	27.57	1365
Equiformer (Liao & Smidt, 2023)	3	OOM	OOM	OOM
EquiformerV2	2	298	26.24	600
EquiformerV2	4	284	21.37	966
EquiformerV2	6	285	20.46	1412

Table 6: Comparison on OC20 S2EF-2M dataset. Errors are averaged over the four validation sub-splits. "OOM" denotes out-of-memory error, and we cannot use $L_{max} = 3$ for Equiformer.

OC20 S2EF-2M Dataset. We use similar configurations (e.g., numbers of blocks and numbers of channels) and train Equiformer on OC20 S2EF-2M dataset for the same number of epochs as training EquiformerV2. We vary L_{max} for both Equiformer and EquiformerV2 and compare the results in Table 6. For $L_{max} = 2$, EquiformerV2 is $2.3 \times$ faster than Equiformer since EquiformerV2 uses eSCN convolutions for efficient SO(3) convolutions. Additionally, EquiformerV2 achieves better force MAE and similar energy MAE, demonstrating the effectiveness of the proposed improved architecture. For $L_{max} > 2$, we encounter out-of-memory errors when training Equiformer even after we reduce the number of blocks and use the batch size = 1. In contrast, We can easily train EquiformerV2 with L_{max} up to 6. When increasing L_{max} from 2 to 4, EquiformerV2 achieves lower energy MAE and significantly lower force MAE than Equiformer and requires $1.4 \times$ less training time. The comparison suggests that complicated datasets have more performance to gain from using more expressive models, enabling better performance and lower computational cost.

Discussion. One limitation of EquiformerV2 is that the performance gains brought by scaling to higher degrees and the proposed architectural improvements can depend on datasets and tasks. For small datasets like QM9, the performance gain is not significant. We additionally compare Equiformer and EquiformerV2 on OC20 IS2RE dataset in Sec. D.5. For different tasks, the improvements are also different, and force predictions benefit more from better expressivity than energy predictions. We note that the first issue can be mitigated by first pre-training on large datasets like OC20 and PCQM4Mv2 (Nakata & Shimazaki, 2017) optionally via denoising (Godwin et al., 2022; Zaidi et al., 2023) and then fine-tuning on smaller datasets. The second issue might be mitigated by combining DFT with ML models. For example, AdsorbML uses ML forces for structural relaxations and a single-point DFT for calculating the final relaxed energies.

5 CONCLUSION

In this work, we investigate how equivariant Transformers can be scaled up to higher degrees of equivariant representations. We start by replacing SO(3) convolutions in Equiformer with eSCN convolutions, and then we propose three architectural improvements to better leverage the power of higher degrees – attention re-normalization, separable S^2 activation and separable layer normalization. With these modifications, we propose EquiformerV2, which outperforms state-of-the-art methods on all the tasks on the OC20 and OC22 datasets, improves speed-accuracy trade-offs, and achieves the best success rate when used in AdsorbML. We also compare EquiformerV2 with Equiformer to better understand the performance gain brought by higher degrees and the improved architecture.

6 ETHICS STATEMENT

EquiformerV2 achieves more accurate approximation of quantum mechanical calculations and demonstrates one further step toward being able to replace DFT compute force fields with machine

learned ones for practical applications in chemistry and material science. We hope these promising results will encourage the community to make further progress in applications like material design and drug discovery, rather than use these methods for adversarial purposes. We note that these methods only facilitate the identification of molecules or materials with specific properties; there remain substantial hurdles to synthesize and deploy such molecules or materials at scale. Finally, we note that the proposed method is general and can be applied to different problems like protein structure prediction (Lee et al., 2022) as long as inputs can be modeled as 3D graphs.

7 REPRODUCIBILITY STATEMENT

We include details on architectures, hyper-parameters and training time in Sec. D.2 (OC20), Sec. E.1 (OC22) and Sec. F.2 (QM9).

The code for reproducing the results of EquiformerV2 trained on OC20 S2EF-2M and QM9 datasets is available at https://github.com/atomicarchitects/equiformer_v2.

ACKNOWLEDGEMENT

We thank Larry Zitnick and Saro Passaro for helpful discussions. We also thank Muhammed Shuaibi for helping with the DFT evaluations for AdsorbML (Lan et al., 2022). We acknowledge the MIT SuperCloud and Lincoln Laboratory Supercomputing Center (Reuther et al., 2018) for providing high performance computing and consultation resources that have contributed to the research results reported within this paper.

Yi-Lun Liao and Tess Smidt were supported by DOE ICDI grant DE-SC0022215.

REFERENCES

- Jimmy Lei Ba, Jamie Ryan Kiros, and Geoffrey E. Hinton. Layer normalization. *arxiv preprint arxiv:1607.06450*, 2016.
- Ilyes Batatia, David Peter Kovacs, Gregor N. C. Simm, Christoph Ortner, and Gabor Csanyi. MACE: Higher order equivariant message passing neural networks for fast and accurate force fields. In *Advances in Neural Information Processing Systems (NeurIPS)*, 2022.
- Simon Batzner, Albert Musaelian, Lixin Sun, Mario Geiger, Jonathan P. Mailoa, Mordechai Kornbluth, Nicola Molinari, Tess E. Smidt, and Boris Kozinsky. E(3)-equivariant graph neural networks for data-efficient and accurate interatomic potentials. *Nature Communications*, 13(1), May 2022. doi: 10.1038/s41467-022-29939-5. URL https://doi.org/10.1038/s41467-022-29939-5.
- Johannes Brandstetter, Rob Hesselink, Elise van der Pol, Erik J Bekkers, and Max Welling. Geometric and physical quantities improve e(3) equivariant message passing. In *International Conference on Learning Representations (ICLR)*, 2022. URL https://openreview.net/forum?id=_xwr8g0BeV1.
- Tom Brown, Benjamin Mann, Nick Ryder, Melanie Subbiah, Jared D Kaplan, Prafulla Dhariwal, Arvind Neelakantan, Pranav Shyam, Girish Sastry, Amanda Askell, Sandhini Agarwal, Ariel Herbert-Voss, Gretchen Krueger, Tom Henighan, Rewon Child, Aditya Ramesh, Daniel Ziegler, Jeffrey Wu, Clemens Winter, Chris Hesse, Mark Chen, Eric Sigler, Mateusz Litwin, Scott Gray, Benjamin Chess, Jack Clark, Christopher Berner, Sam McCandlish, Alec Radford, Ilya Sutskever, and Dario Amodei. Language models are few-shot learners. In *Advances in Neural Information Processing Systems (NeurIPS)*, 2020.
- Nicolas Carion, Francisco Massa, Gabriel Synnaeve, Nicolas Usunier, Alexander Kirillov, and Sergey Zagoruyko. End-to-end object detection with transformers. In *European Conference on Computer Vision (ECCV)*, 2020.
- Lowik Chanussot*, Abhishek Das*, Siddharth Goyal*, Thibaut Lavril*, Muhammed Shuaibi*, Morgane Riviere, Kevin Tran, Javier Heras-Domingo, Caleb Ho, Weihua Hu, Aini Palizhati, Anuroop Sriram, Brandon Wood, Junwoong Yoon, Devi Parikh, C. Lawrence Zitnick, and Zachary Ulissi. Open catalyst 2020 (oc20) dataset and community challenges. *ACS Catalysis*, 2021. doi: 10.1021/acscatal.0c04525.

- Taco S. Cohen, Mario Geiger, Jonas Köhler, and Max Welling. Spherical CNNs. In *International Conference on Learning Representations (ICLR)*, 2018. URL https://openreview.net/forum?id=Hkbd5xZRb.
- Mostafa Dehghani, Josip Djolonga, Basil Mustafa, Piotr Padlewski, Jonathan Heek, Justin Gilmer, Andreas Steiner, Mathilde Caron, Robert Geirhos, Ibrahim Alabdulmohsin, Rodolphe Jenatton, Lucas Beyer, Michael Tschannen, Anurag Arnab, Xiao Wang, Carlos Riquelme, Matthias Minderer, Joan Puigcerver, Utku Evci, Manoj Kumar, Sjoerd van Steenkiste, Gamaleldin F. Elsayed, Aravindh Mahendran, Fisher Yu, Avital Oliver, Fantine Huot, Jasmijn Bastings, Mark Patrick Collier, Alexey Gritsenko, Vighnesh Birodkar, Cristina Vasconcelos, Yi Tay, Thomas Mensink, Alexander Kolesnikov, Filip Pavetić, Dustin Tran, Thomas Kipf, Mario Lučić, Xiaohua Zhai, Daniel Keysers, Jeremiah Harmsen, and Neil Houlsby. Scaling vision transformers to 22 billion parameters. *arXiv preprint arXiv:2302.05442*, 2023.
- Jacob Devlin, Ming-Wei Chang, Kenton Lee, and Kristina Toutanova. BERT: Pre-training of deep bidirectional transformers for language understanding. *arxiv preprint arxiv:1810.04805*, 2019.
- Alexey Dosovitskiy, Lucas Beyer, Alexander Kolesnikov, Dirk Weissenborn, Xiaohua Zhai, Thomas Unterthiner, Mostafa Dehghani, Matthias Minderer, Georg Heigold, Sylvain Gelly, Jakob Uszkoreit, and Neil Houlsby. An image is worth 16x16 words: Transformers for image recognition at scale. In *International Conference on Learning Representations (ICLR)*, 2021. URL https://openreview.net/forum?id=YicbFdNTTy.
- Mildred S Dresselhaus, Gene Dresselhaus, and Ado Jorio. *Group theory*. Springer, Berlin, Germany, 2008 edition, March 2007.
- Vijay Prakash Dwivedi and Xavier Bresson. A generalization of transformer networks to graphs. *arxiv preprint arxiv:2012.09699*, 2020.
- Stefan Elfwing, Eiji Uchibe, and Kenji Doya. Sigmoid-weighted linear units for neural network function approximation in reinforcement learning. *arXiv preprint arXiv:1702.03118*, 2017.
- Nathan Frey, Ryan Soklaski, Simon Axelrod, Siddharth Samsi, Rafael Gomez-Bombarelli, Connor Coley, and Vijay Gadepally. Neural scaling of deep chemical models. *ChemRxiv*, 2022. doi: 10.26434/chemrxiv-2022-3s512.
- Fabian Fuchs, Daniel E. Worrall, Volker Fischer, and Max Welling. Se(3)-transformers: 3d rototranslation equivariant attention networks. In *Advances in Neural Information Processing Systems* (*NeurIPS*), 2020.
- Johannes Gasteiger, Shankari Giri, Johannes T. Margraf, and Stephan Günnemann. Fast and uncertainty-aware directional message passing for non-equilibrium molecules. In *Machine Learning for Molecules Workshop, NeurIPS*, 2020a.
- Johannes Gasteiger, Janek Groß, and Stephan Günnemann. Directional message passing for molecular graphs. In *International Conference on Learning Representations (ICLR)*, 2020b.
- Johannes Gasteiger, Muhammed Shuaibi, Anuroop Sriram, Stephan Günnemann, Zachary Ulissi, C Lawrence Zitnick, and Abhishek Das. GemNet-OC: Developing Graph Neural Networks for Large and Diverse Molecular Simulation Datasets. *Transactions on Machine Learning Research* (*TMLR*), 2022.
- Mario Geiger, Tess Smidt, Alby M., Benjamin Kurt Miller, Wouter Boomsma, Bradley Dice, Kostiantyn Lapchevskyi, Maurice Weiler, Michał Tyszkiewicz, Simon Batzner, Dylan Madisetti, Martin Uhrin, Jes Frellsen, Nuri Jung, Sophia Sanborn, Mingjian Wen, Josh Rackers, Marcel Rød, and Michael Bailey. e3nn/e3nn: 2022-04-13, April 2022. URL https://doi.org/10.5281/zenodo. 6459381.
- Justin Gilmer, Samuel S. Schoenholz, Patrick F. Riley, Oriol Vinyals, and George E. Dahl. Neural message passing for quantum chemistry. In *International Conference on Machine Learning (ICML)*, 2017.

- Jonathan Godwin, Michael Schaarschmidt, Alexander L Gaunt, Alvaro Sanchez-Gonzalez, Yulia Rubanova, Petar Veličković, James Kirkpatrick, and Peter Battaglia. Simple GNN regularisation for 3d molecular property prediction and beyond. In *International Conference on Learning Representations (ICLR)*, 2022. URL https://openreview.net/forum?id=1wVvweK30Ib.
- B. Hammer, L. B. Hansen, and J. K. Nørskov. Improved adsorption energetics within densityfunctional theory using revised perdew-burke-ernzerhof functionals. *Phys. Rev. B*, 1999.
- Gao Huang, Yu Sun, Zhuang Liu, Daniel Sedra, and Kilian Q. Weinberger. Deep networks with stochastic depth. In *European Conference on Computer Vision (ECCV)*, 2016.
- Weile Jia, Han Wang, Mohan Chen, Denghui Lu, Lin Lin, Roberto Car, Weinan E, and Linfeng Zhang. Pushing the limit of molecular dynamics with ab initio accuracy to 100 million atoms with machine learning. In *Proceedings of the International Conference for High Performance Computing, Networking, Storage and Analysis*, SC '20. IEEE Press, 2020.
- Bowen Jing, Stephan Eismann, Patricia Suriana, Raphael John Lamarre Townshend, and Ron Dror. Learning from protein structure with geometric vector perceptrons. In *International Conference on Learning Representations (ICLR)*, 2021. URL https://openreview.net/forum?id=1YLJDvSx6J4.
- Johannes Klicpera, Florian Becker, and Stephan Günnemann. Gemnet: Universal directional graph neural networks for molecules. In *Advances in Neural Information Processing Systems (NeurIPS)*, 2021.
- Risi Kondor, Zhen Lin, and Shubhendu Trivedi. Clebsch–gordan nets: a fully fourier space spherical convolutional neural network. In Advances in Neural Information Processing Systems 32, pp. 10117–10126, 2018.
- Devin Kreuzer, Dominique Beaini, William L. Hamilton, Vincent Létourneau, and Prudencio Tossou. Rethinking graph transformers with spectral attention. In *Advances in Neural Information Processing Systems (NeurIPS)*, 2021. URL https://openreview.net/forum?id=huAdB-Tj4yG.
- Janice Lan, Aini Palizhati, Muhammed Shuaibi, Brandon M Wood, Brook Wander, Abhishek Das, Matt Uyttendaele, C Lawrence Zitnick, and Zachary W Ulissi. AdsorbML: Accelerating adsorption energy calculations with machine learning. arXiv preprint arXiv:2211.16486, 2022.
- Tuan Le, Frank Noé, and Djork-Arné Clevert. Equivariant graph attention networks for molecular property prediction. *arXiv preprint arXiv:2202.09891*, 2022.
- Jae Hyeon Lee, Payman Yadollahpour, Andrew Watkins, Nathan C. Frey, Andrew Leaver-Fay, Stephen Ra, Kyunghyun Cho, Vladimir Gligorijevic, Aviv Regev, and Richard Bonneau. Equifold: Protein structure prediction with a novel coarse-grained structure representation. *bioRxiv*, 2022. doi: 10.1101/2022.10.07.511322. URL https://www.biorxiv.org/content/early/2022/10/08/ 2022.10.07.511322.
- Yi-Lun Liao and Tess Smidt. Equiformer: Equivariant graph attention transformer for 3d atomistic graphs. In *International Conference on Learning Representations (ICLR)*, 2023. URL https://openreview.net/forum?id=KwmPfARgOTD.
- Yi Liu, Limei Wang, Meng Liu, Yuchao Lin, Xuan Zhang, Bora Oztekin, and Shuiwang Ji. Spherical message passing for 3d molecular graphs. In *International Conference on Learning Representations* (*ICLR*), 2022. URL https://openreview.net/forum?id=givsRXs0t9r.
- Denghui Lu, Han Wang, Mohan Chen, Lin Lin, Roberto Car, Weinan E, Weile Jia, and Linfeng Zhang. 86 pflops deep potential molecular dynamics simulation of 100 million atoms with ab initio accuracy. *Computer Physics Communications*, 259:107624, 2021. ISSN 0010-4655. doi: https://doi.org/10.1016/j.cpc.2020.107624. URL https://www.sciencedirect.com/science/ article/pii/S001046552030299X.
- Benjamin Kurt Miller, Mario Geiger, Tess E. Smidt, and Frank Noé. Relevance of rotationally equivariant convolutions for predicting molecular properties. *arxiv preprint arxiv:2008.08461*, 2020.

- Albert Musaelian, Simon Batzner, Anders Johansson, Lixin Sun, Cameron J. Owen, Mordechai Kornbluth, and Boris Kozinsky. Learning local equivariant representations for large-scale atomistic dynamics. *arxiv preprint arxiv:2204.05249*, 2022.
- Maho Nakata and Tomomi Shimazaki. Pubchemqc project: A large-scale first-principles electronic structure database for data-driven chemistry. *Journal of chemical information and modeling*, 57 6: 1300–1308, 2017.
- Saro Passaro and C Lawrence Zitnick. Reducing SO(3) Convolutions to SO(2) for Efficient Equivariant GNNs. In *International Conference on Machine Learning (ICML)*, 2023.
- Zhuoran Qiao, Matthew Welborn, Animashree Anandkumar, Frederick R. Manby, and Thomas F. Miller. OrbNet: Deep learning for quantum chemistry using symmetry-adapted atomic-orbital features. *The Journal of Chemical Physics*, 2020.
- Joshua A Rackers, Lucas Tecot, Mario Geiger, and Tess E Smidt. A recipe for cracking the quantum scaling limit with machine learned electron densities. *Machine Learning: Science and Technology*, 4(1):015027, feb 2023. doi: 10.1088/2632-2153/acb314. URL https://dx.doi.org/10.1088/2632-2153/acb314.
- Prajit Ramachandran, Barret Zoph, and Quoc V. Le. Searching for activation functions. *arXiv preprint arXiv:1710.05941*, 2017.
- Raghunathan Ramakrishnan, Pavlo O Dral, Matthias Rupp, and O Anatole von Lilienfeld. Quantum chemistry structures and properties of 134 kilo molecules. *Scientific Data*, 1, 2014.
- Albert Reuther, Jeremy Kepner, Chansup Byun, Siddharth Samsi, William Arcand, David Bestor, Bill Bergeron, Vijay Gadepally, Michael Houle, Matthew Hubbell, Michael Jones, Anna Klein, Lauren Milechin, Julia Mullen, Andrew Prout, Antonio Rosa, Charles Yee, and Peter Michaleas. Interactive supercomputing on 40,000 cores for machine learning and data analysis. In 2018 IEEE High Performance extreme Computing Conference (HPEC), pp. 1–6. IEEE, 2018.
- Lars Ruddigkeit, Ruud van Deursen, Lorenz C. Blum, and Jean-Louis Reymond. Enumeration of 166 billion organic small molecules in the chemical universe database gdb-17. *Journal of Chemical Information and Modeling*, 52(11):2864–2875, 2012. doi: 10.1021/ci300415d. URL https://doi.org/10.1021/ci300415d. PMID: 23088335.
- Alvaro Sanchez-Gonzalez, Jonathan Godwin, Tobias Pfaff, Rex Ying, Jure Leskovec, and Peter W. Battaglia. Learning to simulate complex physics with graph networks. In *International Conference* on Machine Learning (ICML), 2020.
- Víctor Garcia Satorras, Emiel Hoogeboom, and Max Welling. E(n) equivariant graph neural networks. In *International Conference on Machine Learning (ICML)*, 2021.
- K. T. Schütt, P.-J. Kindermans, H. E. Sauceda, S. Chmiela, A. Tkatchenko, and K.-R. Müller. Schnet: A continuous-filter convolutional neural network for modeling quantum interactions. In Advances in Neural Information Processing Systems (NeurIPS), 2017.
- Kristof T. Schütt, Oliver T. Unke, and Michael Gastegger. Equivariant message passing for the prediction of tensorial properties and molecular spectra. In *International Conference on Machine Learning (ICML)*, 2021.
- Yu Shi, Shuxin Zheng, Guolin Ke, Yifei Shen, Jiacheng You, Jiyan He, Shengjie Luo, Chang Liu, Di He, and Tie-Yan Liu. Benchmarking graphormer on large-scale molecular modeling datasets. *arxiv preprint arxiv:2203.04810*, 2022.
- Muhammed Shuaibi, Adeesh Kolluru, Abhishek Das, Aditya Grover, Anuroop Sriram, Zachary Ulissi, and C. Lawrence Zitnick. Rotation invariant graph neural networks using spin convolutions. *arxiv* preprint arxiv:2106.09575, 2021.
- Anuroop Sriram, Abhishek Das, Brandon M Wood, and C. Lawrence Zitnick. Towards training billion parameter graph neural networks for atomic simulations. In *International Conference on Learning Representations (ICLR)*, 2022.

- Nitish Srivastava, Geoffrey Hinton, Alex Krizhevsky, Ilya Sutskever, and Ruslan Salakhutdinov. Dropout: A simple way to prevent neural networks from overfitting. *Journal of Machine Learning Research*, 15(56):1929–1958, 2014. URL http://jmlr.org/papers/v15/srivastava14a.html.
- Philipp Thölke and Gianni De Fabritiis. Equivariant transformers for neural network based molecular potentials. In *International Conference on Learning Representations (ICLR)*, 2022. URL https://openreview.net/forum?id=zNHzqZ9wrRB.
- Nathaniel Thomas, Tess E. Smidt, Steven Kearnes, Lusann Yang, Li Li, Kai Kohlhoff, and Patrick Riley. Tensor field networks: Rotation- and translation-equivariant neural networks for 3d point clouds. arxiv preprint arXiv:1802.08219, 2018.
- Hugo Touvron, Matthieu Cord, Matthijs Douze, Francisco Massa, Alexandre Sablayrolles, and Hervé Jégou. Training data-efficient image transformers & distillation through attention. arXiv preprint arXiv:2012.12877, 2020.
- Raphael J. L. Townshend, Brent Townshend, Stephan Eismann, and Ron O. Dror. Geometric prediction: Moving beyond scalars. *arXiv preprint arXiv:2006.14163*, 2020.
- Richard Tran*, Janice Lan*, Muhammed Shuaibi*, Brandon Wood*, Siddharth Goyal*, Abhishek Das, Javier Heras-Domingo, Adeesh Kolluru, Ammar Rizvi, Nima Shoghi, Anuroop Sriram, Zachary Ulissi, and C. Lawrence Zitnick. The open catalyst 2022 (oc22) dataset and challenges for oxide electrocatalysis. *arXiv preprint arXiv:2206.08917*, 2022.
- Oliver T. Unke and Markus Meuwly. PhysNet: A neural network for predicting energies, forces, dipole moments, and partial charges. *Journal of Chemical Theory and Computation*, 15(6): 3678–3693, may 2019.
- Oliver Thorsten Unke, Mihail Bogojeski, Michael Gastegger, Mario Geiger, Tess Smidt, and Klaus Robert Muller. SE(3)-equivariant prediction of molecular wavefunctions and electronic densities. In A. Beygelzimer, Y. Dauphin, P. Liang, and J. Wortman Vaughan (eds.), *Advances in Neural Information Processing Systems (NeurIPS)*, 2021. URL https://openreview.net/forum? id=auGY2UQfhSu.
- Ashish Vaswani, Noam Shazeer, Niki Parmar, Jakob Uszkoreit, Llion Jones, Aidan N. Gomez, Lukasz Kaiser, and Illia Polosukhin. Attention is all you need. In *Advances in Neural Information Processing Systems (NeurIPS)*, 2017.
- Petar Veličković, Guillem Cucurull, Arantxa Casanova, Adriana Romero, Pietro Liò, and Yoshua Bengio. Graph attention networks. In *International Conference on Learning Representations* (*ICLR*), 2018. URL https://openreview.net/forum?id=rJXMpikCZ.
- Maurice Weiler, Mario Geiger, Max Welling, Wouter Boomsma, and Taco Cohen. 3D Steerable CNNs: Learning Rotationally Equivariant Features in Volumetric Data. In *Advances in Neural Information Processing Systems 32*, pp. 10402–10413, 2018.
- Daniel E. Worrall, Stephan J. Garbin, Daniyar Turmukhambetov, and Gabriel J. Brostow. Harmonic networks: Deep translation and rotation equivariance. *arxiv preprint arxiv:1612.04642*, 2016.
- Tian Xie and Jeffrey C. Grossman. Crystal graph convolutional neural networks for an accurate and interpretable prediction of material properties. *Physical Review Letters*, 2018.
- Chengxuan Ying, Tianle Cai, Shengjie Luo, Shuxin Zheng, Guolin Ke, Di He, Yanming Shen, and Tie-Yan Liu. Do transformers really perform badly for graph representation? In *Advances in Neural Information Processing Systems (NeurIPS)*, 2021. URL https://openreview.net/forum? id=OeWoo0xFwDa.
- Sheheryar Zaidi, Michael Schaarschmidt, James Martens, Hyunjik Kim, Yee Whye Teh, Alvaro Sanchez-Gonzalez, Peter Battaglia, Razvan Pascanu, and Jonathan Godwin. Pre-training via denoising for molecular property prediction. In *International Conference on Learning Representations* (ICLR), 2023.
- A. Zee. Group Theory in a Nutshell for Physicists. Princeton University Press, USA, 2016.

- Linfeng Zhang, Jiequn Han, Han Wang, Roberto Car, and Weinan E. Deep potential molecular dynamics: A scalable model with the accuracy of quantum mechanics. *Phys. Rev. Lett.*, 120: 143001, Apr 2018. doi: 10.1103/PhysRevLett.120.143001. URL https://link.aps.org/doi/10. 1103/PhysRevLett.120.143001.
- Larry Zitnick, Abhishek Das, Adeesh Kolluru, Janice Lan, Muhammed Shuaibi, Anuroop Sriram, Zachary Ulissi, and Brandon Wood. Spherical channels for modeling atomic interactions. In *Advances in Neural Information Processing Systems (NeurIPS)*, 2022.

APPENDIX

- A Additional background
 - A.1 Group theory
 - A.2 Equivariance
 - A.3 eSCN convolution
 - A.4 S^2 activation
- B Related works
 - B.1 SE(3)/E(3)-equivariant GNNs
 - **B.2** Invariant GNNs
- C Details of architecture
- D Details of experiments on OC20
 - D.1 Detailed description of OC20 dataset
 - D.2 Training details
 - D.3 Details of running relaxations
 - D.4 Details of AdsorbML
 - D.5 Additional comparison with Equiformer on OC20 IS2RE
- **E** Details of experiments on OC22
 - E.1 Training details
- **F** Details of experiments on QM9
 - F.1 Additional results of training with Noisy Nodes
 - F.2 Training details
 - F.3 Ablation study on architectural improvements

A ADDITIONAL BACKGROUND

We first provide relevant mathematical background on group theory and equivariance. We note that most of the content is adapted from Equiformer (Liao & Smidt, 2023) and that these works (Zee, 2016; Dresselhaus et al., 2007) have more in-depth and pedagogical discussions. Then, we provide mathematical details of eSCN convolutions.

A.1 GROUP THEORY

Definition of Groups. A group is an algebraic structure that consists of a set G and a binary operator $\circ : G \times G \to G$. Typically denoted as G, groups satisfy the following four axioms:

- 1. Closure: $g \circ h \in G$ for all $g, h \in G$.
- 2. Identity: There exists an identity element $e \in G$ such that $g \circ e = e \circ g = g$ for all $g \in G$.
- 3. Inverse: For each $g \in G$, there exists an inverse element $g^{-1} \in G$ such that $g \circ g^{-1} = g^{-1} \circ g = e$.
- 4. Associativity: $g \circ h \circ i = (g \circ h) \circ i = g \circ (h \circ i)$ for all $g, h, i \in G$.

In this work, we consider 3D Euclidean symmetry, and relevant groups are:

- 1. The Euclidean group in three dimensions E(3): 3D rotation, translation and inversion.
- 2. The special Euclidean group in three dimensions SE(3): 3D rotation and translation.
- 3. The orthogonal group in three dimensions O(3): 3D rotation and inversion.
- 4. The special orthogonal group in three dimensions SO(3): 3D rotation.

Since eSCN (Passaro & Zitnick, 2023) and this work only consider equivariance to 3D rotation and invariance to 3D translation but not inversion, we mainly discuss SE(3)-equivariance in the main text and in appendix and note that more details of E(3)-equivariance can be found in the work of Equiformer (Liao & Smidt, 2023).

Group Representations. Given a vector space X, the way a group G acts on X is given by the group representation D_X . D_X is parameterized by $g \in G$, with $D_X(g) : X \to X$. Group representations D_X are invertible matrices, and group transformations, or group actions, take the form of matrix multiplications. This definition of group representations satisfies the requirements of groups, including associativity, $D(g)D(h) = D(g \circ h)$ for all $g, h \in G$. We say that the two group representations D(g) and D'(g) are equivalent if there exists a change-of-basis $N \times N$ matrix P such that $P^{-1}D(g)P = D'(g)$ for all $g \in G$. D(g) is reducible if D'(g) is block diagonal for all $g \in G$, meaning that D'(g) acts on multiple independent subspaces of the vector space. Otherwise, the representations that are convenient for composing different group representations. Specifically, for the case of SO(3), Wigner-D matrices are irreducible representations, and we can express any group representation of SO(3) as a direct sum (concatentation) of Wigner-D matrices (Zee, 2016; Dresselhaus et al., 2007; Geiger et al., 2022):

$$D(g) = P^{-1} \left(\bigoplus_{i} D^{(L_i)}(g) \right) P = P^{-1} \begin{pmatrix} D^{(L_0)}(g) & & \\ & D^{(L_1)}(g) & \\ & & \ddots \end{pmatrix} P$$
(2)

where $D^{(L_i)}(g)$ are Wigner-D matrices of degree L_i .

A.2 EQUIVARIANCE

A function f mapping between vector spaces X and Y is equivariant to a group of transformations G if for any input $x \in X$, output $y \in Y$ and group element $g \in G$, we have $f(D_X(g)x) = D_Y(g)f(x) = D_Y(g)y$, where $D_X(g)$ and $D_Y(g)$ are transformation matrices or group representations parametrized by g in X and Y. Additionally, f is invariant when $D_Y(g)$ is an identity matrix for any $g \in G$.

As neural networks comprise many composable operations, equivariant neural networks comprise many equivariant operations to maintain the equivariance of input, intermediate, and output features. Incorporating equivariance as a strong prior knowledge can help improve data efficiency and generalization of neural networks (Batzner et al., 2022; Rackers et al., 2023; Frey et al., 2022). In this work, we achieve equivariance to 3D rotation by operating on vector spaces of SO(3) irreps, incorporate invariance to 3D translation by acting on relative positions, but do not consider inversion.

A.3 ESCN CONVOLUTION

Message passing is used to update equivariant irreps features and is typically implemented as SO(3) convolutions. A traditional SO(3) convolution interacts input irrep features $x_{m_i}^{(L_i)}$ and spherical harmonic projections of relative positions $Y_{m_f}^{(L_f)}(\vec{r}_{ts})$ with an SO(3) tensor product with Clebsch-Gordan coefficients $C_{(L_i,m_i),(L_f,m_f)}^{(L_o,m_o)}$. Since tensor products are compute-intensive, eSCN convolutions (Passaro & Zitnick, 2023) are proposed to reduce the complexity of tensor products when they are used in SO(3) convolutions. Rotating the input irreps features $x_{m_i}^{(L_i)}$ based on the relative position vectors \vec{r}_{ts} simplifies the tensor products and enables reducing SO(3) convolutions to SO(2) linear operations. Below we provide the mathematical details of SO(3) convolutions built from tensor products and how rotation can reduce their computational complexity.

Tensor products interact type- L_i vector $x^{(L_i)}$ and type- L_f vector $f^{(L_f)}$ to produce type- L_o vector $y^{(L_o)}$ with Clebsch-Gordan coefficients $C^{(L_o,m_o)}_{(L_i,m_i),(L_f,m_f)}$. Clebsch-Gordan coefficients $C^{(L_o,m_o)}_{(L_i,m_i),(L_f,m_f)}$ are non-zero only when $|L_i - L_o| \leq L_f \leq |L_i + L_o|$. Each non-trivial combination of $L_i \otimes L_f \to L_o$ is called a path, and each path is independently equivariant and can be assigned a learnable weight w_{L_i,L_f,L_o} .

We consider the message m_{ts} sent from source node s to target node t in an SO(3) convolution. The L_o -th degree of m_{ts} can be expressed as:

$$m_{ts}^{(L_o)} = \sum_{L_i, L_f} w_{L_i, L_f, L_o} \left(x_s^{(L_i)} \otimes_{L_i, L_f}^{L_o} Y^{(L_f)}(\hat{r}_{ts}) \right)$$
(3)

where x_s is the irreps feature at source node s, $x_s^{(L_i)}$ denotes the L_i -th degree of x_s , and $\hat{r}_{ts} = \frac{\vec{r}_{ts}}{|\vec{r}_{ts}|}$. The spherical harmonic projection of relative positions $Y^{(L_f)}(\hat{r}_{ts})$ becomes sparse if we rotate \hat{r}_{ts} with a rotation matrix R_{ts} to align with the direction of L = 0 and m = 0, which corresponds to the z axis traditionally but the y axis in the conventions of e3nn (Geiger et al., 2022). Concretely, given $R_{ts}\hat{r}_{ts}$ aligned with the y axis, $Y_{m_f}^{(L_f)}(R_{ts}\hat{r}_{ts}) \neq 0$ only for $m_f = 0$. Without loss of equivariance, we re-scale $Y_0^{(L_f)}(R_{ts}\vec{r}_{ts})$ to be one. Besides, we denote $D^{(L_i)}(R_{ts}) = D^{(L_i)}$ and $D^{(L_o)}(R_{ts}) = D^{(L_o)}$ as Wigner-D matrices of degrees L_i and L_o based on rotation matrix R_{ts} , respectively, and we define $D^{(L_i)}x_s^{(L_i)} = \tilde{x}_s^{(L_i)}$. Therefore, by rotating $x_s^{(L_i)}$ and $Y^{(L_f)}$ based on \hat{r}_{ts} , we can simplify Eq. 3 as follows:

$$\begin{split} m_{ts}^{(L_{o})} &= \left(D^{(L_{o})}(R_{ts})\right)^{-1} \sum_{L_{i},L_{f}} w_{L_{i},L_{f},L_{o}} \left(D^{(L_{i})}(R_{ts})x_{s}^{(L_{i})} \otimes_{L_{i},L_{f}}^{L_{o}} Y^{(L_{f})}(R_{ts}\hat{r}_{ts})\right) \\ &= \left(D^{(L_{o})}\right)^{-1} \sum_{L_{i},L_{f}} w_{L_{i},L_{f},L_{o}} \bigoplus_{m_{o}} \left(\sum_{m_{i},m_{f}} \left(D^{(L_{i})}x_{s}^{(L_{i})}\right)_{m_{i}} C^{(L_{o},m_{o})}_{(L_{i},m_{i}),(L_{f},m_{f})} \left(Y^{(L_{f})}(R_{ts}\hat{r}_{ts})\right)_{m_{f}}\right) \\ &= \left(D^{(L_{o})}\right)^{-1} \sum_{L_{i},L_{f}} w_{L_{i},L_{f},L_{o}} \bigoplus_{m_{o}} \left(\sum_{m_{i}} \left(D^{(L_{i})}x_{s}^{(L_{i})}\right)_{m_{i}} C^{(L_{o},m_{o})}_{(L_{i},m_{i}),(L_{f},0)}\right) \\ &= \left(D^{(L_{o})}\right)^{-1} \sum_{L_{i},L_{f}} w_{L_{i},L_{f},L_{o}} \bigoplus_{m_{o}} \left(\sum_{m_{i}} \left(\tilde{x}_{s}^{(L_{i})}\right)_{m_{i}} C^{(L_{o},m_{o})}_{(L_{i},m_{i}),(L_{f},0)}\right) \end{split}$$

where \bigoplus denotes concatenation. Additionally, given $m_f = 0$, Clebsch-Gordan coefficients $C_{(L_i,m_i),(L_f,0)}^{(L_o,m_o)}$ are sparse and are non-zero only when $m_i = \pm m_o$, which further simplifies Eq. 4:

$$m_{ts}^{(L_o)} = \left(D^{(L_o)}\right)^{-1} \sum_{L_i, L_f} w_{L_i, L_f, L_o} \bigoplus_{m_o} \left(\left(\tilde{x}_s^{(L_i)}\right)_{m_o} C^{(L_o, m_o)}_{(L_i, m_o), (L_f, 0)} + \left(\tilde{x}_s^{(L_i)}\right)_{-m_o} C^{(L_o, m_o)}_{(L_i, -m_o), (L_f, 0)} \right)$$
(5)

By re-ordering the summations and concatenation in Eq. 5, we have:

$$\left(D^{(L_o)}\right)^{-1} \sum_{L_i} \bigoplus_{m_o} \left(\left(\tilde{x}_s^{(L_i)}\right)_{m_o} \sum_{L_f} \left(w_{L_i, L_f, L_o} C^{(L_o, m_o)}_{(L_i, m_o), (L_f, 0)} \right) + \left(\tilde{x}_s^{(L_i)}\right)_{-m_o} \sum_{L_f} \left(w_{L_i, L_f, L_o} C^{(L_o, m_o)}_{(L_i, -m_o), (L_f, 0)} \right) \right)$$

$$(6)$$

(4)

Instead of using learnable parameters for w_{L_i,L_f,L_o} , eSCN proposes to parametrize $\tilde{w}_{m_o}^{(L_i,L_o)}$ and $\tilde{w}_{-m_o}^{(L_i,L_o)}$ as below:

$$\tilde{w}_{m_{o}}^{(L_{i},L_{o})} = \sum_{L_{f}} w_{L_{i},L_{f},L_{o}} C_{(L_{i},m_{o}),(L_{f},0)}^{(L_{o},m_{o})} = \sum_{L_{f}} w_{L_{i},L_{f},L_{o}} C_{(L_{i},-m_{o}),(L_{f},0)}^{(L_{o},-m_{o})} \quad \text{for } m > = 0$$

$$\tilde{w}_{-m_{o}}^{(L_{i},L_{o})} = \sum_{L_{f}} w_{L_{i},L_{f},L_{o}} C_{(L_{i},m_{o}),(L_{f},0)}^{(L_{o},-m_{o})} = -\sum_{L_{f}} w_{L_{i},L_{f},L_{o}} C_{(L_{i},-m_{o}),(L_{f},0)}^{(L_{o},-m_{o})} \quad \text{for } m > 0$$
(7)

The parametrization of $\tilde{w}_{m_o}^{(L_i,L_o)}$ and $\tilde{w}_{-m_o}^{(L_i,L_o)}$ enables removing the summation over L_f and further simplifies the computation. By combining Eq. 6 and Eq. 7, we have:

$$m_{ts}^{(L_o)} = \left(D^{(L_o)}\right)^{-1} \sum_{L_i} \bigoplus_{m_o} \left(y_{ts}^{(L_i,L_o)}\right)_{m_o} \\ \left(y_{ts}^{(L_i,L_o)}\right)_{m_o} = \tilde{w}_{m_o}^{(L_i,L_o)} \left(\tilde{x}_s^{(L_i)}\right)_{m_o} - \tilde{w}_{-m_o}^{(L_i,L_o)} \left(\tilde{x}_s^{(L_i)}\right)_{-m_o} \quad \text{for } m_o > 0 \\ \left(y_{ts}^{(L_i,L_o)}\right)_{-m_o} = \tilde{w}_{-m_o}^{(L_i,L_o)} \left(\tilde{x}_s^{(L_i)}\right)_{m_o} + \tilde{w}_{m_o}^{(L_i,L_o)} \left(\tilde{x}_s^{(L_i)}\right)_{-m_o} \quad \text{for } m_o > 0 \\ \left(y_{ts}^{(L_i,L_o)}\right)_{m_o} = \tilde{w}_{m_o}^{(L_i,L_o)} \left(\tilde{x}_s^{(L_i)}\right)_{m_o} \quad \text{for } m_o = 0 \end{cases}$$
(8)

The formulation of $y_{ts}^{(L_i,L_o)}$ coincides with performing SO(2) linear operations (Worrall et al., 2016; Passaro & Zitnick, 2023). Additionally, eSCN convolutions can further simplify the computation by considering only a subset of m_o components in Eq. 8, i.e., $|m_o| \leq M_{max}$.

In summary, efficient SO(3) convolutions can be achieved by first rotating irreps features $x_s^{(L_i)}$ based on relative position vectors \vec{r}_{ts} and then performing SO(2) linear operations on rotated features. The key idea is that rotation simplifies the computation as in Eq. 4, 5, 7, and 8. Please refer to their work (Passaro & Zitnick, 2023) for more details. We note that eSCN convolutions consider only simplifying the case of taking tensor products between input irreps features and spherical harmonic projections of relative position vectors. eSCN convolutions do not simplify general cases such as taking tensor products between input irreps features and themselves (Batatia et al., 2022) since the relative position vectors used to rotate irreps features are not clearly defined.

A.4 S^2 Activation

 S^2 activation was first proposed in Spherical CNNs (Cohen et al., 2018). Our implementation of S^2 activation is the same as that in e3nn (Geiger et al., 2022), SCN (Zitnick et al., 2022) and eSCN (Passaro & Zitnick, 2023). Basically, we uniformly sample a fixed set of points on a unit sphere along the dimensions of longitude, parametrized by $\alpha \in [0, 2\pi)$, and latitude, parametrized by $\beta \in [0,\pi)$. We set the resolutions R of α and β to be 18 when $L_{max} = 6$, meaning that we will have $324 \ (= 18 \times 18)$ points. Once the points are sampled, they are kept the same during training and inference, and therefore there is no randomness. For each point on the unit sphere, we compute the spherical harmonics projection of degrees up to L_{max} . We consider an equivariant feature of C channels and each channel contains vectors of all degrees from 0 to L_{max} . When performing S^2 activation, for each channel and for each sampled point, we first compute the inner product between the vectors of all degrees contained in one channel of the equivariant feature and the spherical harmonics projections of a sampled point. This results in $R \times R \times C$ values, where the first two dimensions, $R \times R$, correspond to grid resolutions and the last dimension corresponds to channels. They can be viewed as 2D grid feature maps and treated as scalars, and we can apply any standard or typical activation functions like SiLU or use standard linear layers performing feature aggregation along the channel dimension. After applying these functions, we project back to vectors of all degrees by multiplying those values with their corresponding spherical harmonics projections of sampled points. The process is the same as performing a Fourier transform, applying some functions and then performing an inverse Fourier transform.

Moreover, since the inner products between one channel of vectors of all degrees and the spherical harmonics projections of sampled points sum over all degrees, the conversion to 2D grid feature maps implicitly considers the information of all degrees. Therefore, S^2 activation, which converts equivariant features into 2D grid feature maps, uses the information of all degrees to determine the non-linearity. In contrast, gate activation only uses vectors of degree 0 to determine the non-linearity of vectors of higher degrees. For tasks such as force predictions, where the information of degrees is critical, S^2 activation can be better than gate activation since S^2 activation uses all degrees to determine non-linearity.

Although there is sampling on a sphere, the works (Cohen et al., 2018; Passaro & Zitnick, 2023) mention that as long as the number of samples, or resolution R, is high enough, the equivariance error can be close to zero. Furthermore, eSCN (Passaro & Zitnick, 2023) empirically computes such errors in Figure 9 in their latest manuscript and shows that the errors of using $L_{max} = 6$ and R = 18 are close to 0.2%, which is similar to the equivariance errors of tensor products in e3nn (Geiger et al., 2022). We note that the equivariance errors in e3nn are due to numerical precision.

B RELATED WORKS

B.1 SE(3)/E(3)-EQUIVARIANT GNNS

Equivariant neural networks (Thomas et al., 2018; Kondor et al., 2018; Weiler et al., 2018; Fuchs et al., 2020; Miller et al., 2020; Townshend et al., 2020; Batzner et al., 2022; Jing et al., 2021; Schütt et al., 2021; Satorras et al., 2021; Unke et al., 2021; Brandstetter et al., 2022; Thölke & Fabritiis, 2022; Le et al., 2022; Musaelian et al., 2022; Batatia et al., 2022; Liao & Smidt, 2023; Passaro & Zitnick, 2023)

use equivariant irreps features built from vector spaces of irreducible representations (irreps) to achieve equivariance to 3D rotation (Thomas et al., 2018; Weiler et al., 2018; Kondor et al., 2018). They operate on irreps features with equivariant operations like tensor products. Previous works differ in equivariant operations used in their networks and how they combine those operations. TFN (Thomas et al., 2018) and NequIP (Batzner et al., 2022) use equivariant graph convolution with linear messages built from tensor products, with the latter utilizing extra equivariant gate activation (Weiler et al., 2018). SEGNN (Brandstetter et al., 2022) introduces non-linearity to messages passing (Gilmer et al., 2017; Sanchez-Gonzalez et al., 2020) with equivariant gate activation, and the non-linear messages improve upon linear messages. SE(3)-Transformer (Fuchs et al., 2020) adopts equivariant dot product attention (Vaswani et al., 2017) with linear messages. Equiformer (Liao & Smidt, 2023) improves upon previously mentioned equivariant GNNs by combining MLP attention and non-linear messages. Equiformer additionally introduces equivariant layer normalization and regularizations like dropout (Srivastava et al., 2014) and stochastic depth (Huang et al., 2016). However, the networks mentioned above rely on compute-intensive SO(3) tensor products to mix the information of vectors of different degrees during message passing, and therefore they are limited to small values for maximum degrees L_{max} of equivariant representations. SCN (Zitnick et al., 2022) proposes rotating irreps features based on relative position vectors and identifies a subset of spherical harmonics coefficients, on which they can apply unconstrained functions. They further propose relaxing the requirement for strict equivariance and apply typical functions to rotated features during message passing, which trades strict equivariance for computational efficiency and enables using higher values of L_{max} . eSCN (Passaro & Zitnick, 2023) further improves upon SCN by replacing typical functions with SO(2) linear layers for rotated features and imposing strict equivariance during message passing. However, except using more efficient operations for higher L_{max} , SCN and eSCN mainly adopt the same network design as SEGNN, which is less performant than Equiformer. In this work, we propose EquiformerV2, which includes all the benefits of the above networks by incorporating eSCN convolutions into Equiformer and adopts three additional architectural improvements.

B.2 INVARIANT GNNS

Prior works (Schütt et al., 2017; Xie & Grossman, 2018; Unke & Meuwly, 2019; Gasteiger et al., 2020b;a; Qiao et al., 2020; Liu et al., 2022; Shuaibi et al., 2021; Klicpera et al., 2021; Sriram et al., 2022; Gasteiger et al., 2022) extract invariant information from 3D atomistic graphs and operate on the resulting graphs augmented with invariant features. Their differences lie in leveraging different geometric features such as distances, bond angles (3 atom features) or dihedral angles (4 atom features). SchNet (Schütt et al., 2017) models interaction between atoms with only relative distances. DimeNet series (Gasteiger et al., 2022) and GemNet (Klicpera et al., 2021; Gasteiger et al., 2022) further include dihedral angles by considering quadruplet representations. However, the memory complexity of triplet and quadruplet representations of atoms do not scale well with the number of atoms, and this requires additional modifications like interaction hierarchy used by GemNet-OC (Gasteiger et al., 2022) for large datasets like OC20 (Chanussot* et al., 2021). Additionally, for the task of predicting DFT calculations of energies and forces on the large-scale OC20 dataset, invariant GNNs have been surpassed by equivariant GNNs recently.

C DETAILS OF ARCHITECTURE

In this section, we define architectural hyper-parameters like maximum degrees and numbers of channels in certain layers in EquiformerV2, which are used to specify the detailed architectures in Sec. D.2, Sec. D.5, Sec. E.1 and Sec. F.2. Besides, we note that eSCN (Passaro & Zitnick, 2023) and this work mainly consider SE(3)-equivariance.

We denote embedding dimensions as d_{embed} , which defines the dimensions of most irreps features. Specifically, the output irreps features of all modules except the output head in Figure 1a have dimension d_{embed} . For separable S^2 activation as illustrated in Figure 2c, we denote the resolution of point samples on a sphere as R, which can depend on maximum degree L_{max} , and denote the unconstrained functions after projecting to point samples as F.

For equivariant graph attention in Figure 1b, the input irreps features x_i and x_j have dimension d_{embed} . The dimension of the irreps feature $f_{ij}^{(L)}$ is denoted as d_{attn_hidden} . Equivariant graph

attention can have h parallel attention functions. For each attention function, we denote the dimension of the scalar feature $f_{ij}^{(0)}$ as d_{attn_alpha} and denote the dimension of the value vector, which is in the form of irreps features, as d_{attn_value} . For the separable S^2 activation used in equivariant graph attention, the resolution of point samples is R, and we use a single SiLU activation for F. We share the layer normalization in attention re-normalization across all h attention functions but have different h linear layers after that. The last linear layer projects the dimension back to d_{embed} . The two intermediate SO(2) linear layers operate with maximum degree L_{max} and maximum order M_{max} .

For feed forward networks (FFNs) in Figure 1d, we denote the dimension of the output irreps features of the first linear layer as d_{ffn} . For the separable S^2 activation used in FFNs, the resolution of point samples is R, and F consists of a two-layer MLP, with each linear layer followed by SiLU, and a final linear layer. The linear layers have the same number of channels as d_{ffn} .

For radial functions, we denote the dimension of hidden scalar features as d_{edge} . For experiments on OC20, same as eSCN (Passaro & Zitnick, 2023), we use Gaussian radial basis to represent relative distances and additionally embed the atomic numbers at source nodes and target nodes with two scalar features of dimension d_{edge} . The radial basis and the two embeddings of atomic numbers are fed to the radial function to generate edge distance embeddings.

The maximum degree of irreps features is denoted as L_{max} . All irreps features have degrees from 0 to L_{max} and have C channels for each degree. We denote the dimension as (L_{max}, C) . For example, irreps feature x_{irreps} of dimension (6, 128) has maximum degree 6 and 128 channels for each degree. The dimension of scalar feature x_{scalar} can be expressed as $(0, C_{scalar})$.

Following Equiformer (Liao & Smidt, 2023), we apply dropout (Srivastava et al., 2014) to attention weights and stochastic depth (Huang et al., 2016) to outputs of equivariant graph attention and feed forward networks. However, we do not apply dropout or stochastic depth to the output head.

D DETAILS OF EXPERIMENTS ON OC20

D.1 DETAILED DESCRIPTION OF OC20 DATASET

The large and diverse OC20 dataset (Chanussot* et al., 2021) (Creative Commons Attribution 4.0 License) consists of 1.2M DFT relaxations for training and evaluation, computed with the revised Perdew-Burke-Ernzerhof (RPBE) functional (Hammer et al., 1999). Each structure in OC20 has an adsorbate molecule placed on a catalyst surface, and the core task is Structure to Energy Forces (S2EF), which is to predict the energy of the structure and per-atom forces. Models trained for the S2EF task are evaluated on energy and force mean absolute error (MAE). These models can in turn be used for performing structure relaxations by using the model's force predictions to iteratively update the atomic positions until a relaxed structure corresponding to a local energy minimum is found. These relaxed structure and energy predictions are evaluated on the Initial Structure to Relaxed Structure (IS2RS) and Initial Structure to Relaxed Energy (IS2RE) tasks. The "All" split of OC20 contains 134M training structures. For validation and test splits, there are four sub-splits containing in-distribution adsorbates and catalysts (ID), out-of-distribution adsorbates (OOD Ads), out-of-distribution catalysts (OOD Cat), and out-of-distribution adsorbates and catalysts (OOD Both).

D.2 TRAINING DETAILS

Hyper-Parameters. We summarize the hyper-parameters for the base model setting on OC20 S2EF-2M dataset and the main results on OC20 S2EF-All and S2EF-All+MD datasets in Table 7. For the ablation studies on OC20 S2EF-2M dataset, when trained for 20 or 30 epochs as in Table 1b, we increase the learning rate from 2×10^{-4} to 4×10^{-4} . When using $L_{max} = 8$ as in Table 1c, we increase the resolution of point samples R from 18 to 20. We vary L_{max} and the widths for speed-accuracy trade-offs in Figure 4. Specifically, we first decrease L_{max} from 6 to 4. Then, we multiply h and the number of channels of $(d_{embed}, d_{attn_hidden}, d_{ffn})$ by 0.75 and 0.5. We train all models for 30 epochs. The same strategy to scale down eSCN models is adopted for fair comparisons.

	Base model setting on	EquiformerV2 (31M) on	EquiformerV2 (153M) on
Hyper-parameters	S2EF-2M	S2EF-All+MD	S2EF-All/S2EF-All+MD
Optimizer	AdamW	AdamW	AdamW
Learning rate scheduling	Cosine learning rate with	Cosine learning rate with	Cosine learning rate with
	linear warmup	linear warmup	linear warmup
Warmup epochs	0.1	0.01	0.01
Maximum learning rate	2×10^{-4}	4×10^{-4}	4×10^{-4}
Batch size	64	512	256 for S2EF-All,
			512 for S2EF-All+MD
Number of epochs	12	3	1
Weight decay	1×10^{-3}	1×10^{-3}	1×10^{-3}
Dropout rate	0.1	0.1	0.1
Stochastic depth	0.05	0.1	0.1
Energy coefficient λ_E	2	4	2 for S2EF-All,
			2,4 for S2EF-All+MD
Force coefficient λ_F	100	100	100
Gradient clipping norm threshold	100	100	100
Model EMA decay	0.999	0.999	0.999
Cutoff radius (Å)	12	12	12
Maximum number of neighbors	20	20	20
Number of radial bases	600	600	600
Dimension of hidden scalar features in radial functions d_{edge}	(0, 128)	(0, 128)	(0, 128)
Maximum degree Lmax	6	4	6
Maximum order M_{max}	2	2	3
Number of Transformer blocks	12	8	20
Embedding dimension d_{embed}	(6, 128)	(4, 128)	(6, 128)
$f_{ij}^{(L)}$ dimension d_{attn_hidden}	(6, 64)	(4, 64)	(6, 64)
Number of attention heads h	8	8	8
$f_{ii}^{(0)}$ dimension d_{attn_alpha}	(0, 64)	(0, 64)	(0, 64)
Value dimension d_{attn_ulpha}	(6, 16)	(4, 16)	(6, 16)
Hidden dimension in feed forward networks d_{ffn}	(6, 128)	(4, 128)	(6, 128)
Resolution of point samples R	18	18	18

Table 7: Hyper-parameters for the base model setting on OC20 S2EF-2M dataset and the main results on OC20 S2EF-All and S2EF-All+MD datasets.

Training set	Attention re-normalization	Activation	Normalization	L_{max}	M_{max}	Number of Transformer blocks	Training time (GPU-hours)	Inference speed (Samples / GPU sec.)	Number of parameters
	x	Gate	LN	6	2	12	965	19.06	91.06M
	~	Gate	LN	6	2	12	998	19.07	91.06M
	~	S^2	LN	6	2	12	1476	12.80	81.46M
	~	Sep. S^2	LN	6	2	12	1505	12.51	83.16N
S2EF-2M	~	Sep. S^2	SLN	6	2	12	1412	13.22	83.16M
02221-2141	~	Sep. S^2	SLN	4	2	12	965	19.86	44.83N
	~	Sep. S^2	SLN	8	2	12	2709	7.86	134.28M
	~	Sep. S^2	SLN	6	3	12	1623	11.92	95.11M
	~	Sep. S^2	SLN	6	4	12	2706	7.98	102.14N
	1	Sep. S^2	SLN	6	6	12	3052	7.13	106.63M
S2EF-All	1	Sep. S^2	SLN	6	3	20	20499	6.08	153.60M
S2EF-All+MD ($\lambda_E = 2$)	1	Sep. S^2	SLN	6	3	20	32834	6.08	153.60N
S2EF-All+MD ($\lambda_E = 4$)	1	Sep. S^2	SLN	4	2	8	16931	29.21	31.06N
S2EF-All+MD ($\lambda_E = 4$)	✓	Sep. S^2	SLN	6	3	20	37692	6.08	153.60N

Table 8: Training time, inference speed and numbers of parameters of different models trained on OC20 S2EF-2M, S2EF-All and S2EF-All+MD datasets. All numbers are measured on V100 GPUs with 32GB.

Training Time, Inference Speed and Numbers of Parameters. Table 8 summarizes the training time, inference speed and numbers of parameters of models in Tables 1a (Index 1, 2, 3, 4, 5), 1c, 1d and 2. V100 GPUs with 32GB are used to train all models. We use 16 GPUs to train each individual model on S2EF-2M dataset, 64 GPUs for S2EF-All, 64 GPUs for EquiformerV2 (31M) on S2EF-All+MD, and 128 GPUs for EquiformerV2 (153M) on S2EF-All+MD.

D.3 DETAILS OF RUNNING RELAXATIONS

A structural relaxation is a local optimization where atom positions are iteratively updated based on forces to minimize the energy of the structure. We perform ML relaxations using the LBFGS optimizer (quasi-Newton) implemented in the Open Catalyst Github repository (Chanussot* et al., 2021). The structural relaxations for OC20 IS2RE and IS2RS tasks are allowed to run for 200 steps or until the maximum predicted force per atom $F_{max} \leq 0.02 \text{ eV/Å}$, and the relaxations for AdsorbML are allowed to run for 300 steps or until $F_{max} \leq 0.02 \text{ eV/Å}$. These settings are chosen to be consistent with prior works. We run relaxations on V100 GPUs with 32GB. The computational cost of running relaxations with EquiformerV2 (153M) for OC20 IS2RE and IS2RS tasks is 1011 GPU-hours, and that of running ML relaxations for AdsorbML is 1075 GPU-hours. The time for

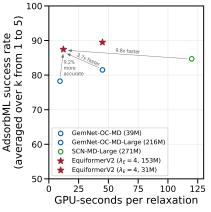


Figure 5: Speed-accuracy trade-offs of different models when used in the AdsorbML algorithm.

running relaxations with EquiformerV2 (31M) is 240 GPU-hours for OC20 IS2RE and IS2RS and 298 GPU-hours for AdsorbML.

D.4 DETAILS OF ADSORBML

We run the AdsorbML algorithm on the OC20-Dense dataset in accordance with the procedure laid out in the paper (Lan et al., 2022), which is summarized here:

- 1. Run ML relaxations on all initial structures in the OC20-Dense dataset. There are around 1000 different adsorbate-surface combinations with about 90 adsorbate placements per combination, and therefore we have roughly 90k structures in total.
- 2. Remove invalid ML relaxed structures based on physical constraints and rank the other ML relaxed structures in order of lowest to highest ML predicted energy.
- 3. Take the top k ML relaxed structures with the lowest ML predicted energies for each adsorbate-surface combination and run DFT single-point calculations. The single-point calculations are performed on the ML relaxed structures to improve the energy predictions without running a full DFT relaxation and are run with VASP using the same setting as the original AdsorbML experiments. As shown in Table 3, we vary k from 1 to 5.
- 4. Compute success and speedup metrics based on our lowest DFT single-point energy per adsorbate-surface combination and the DFT labels provided in the OC20-Dense dataset.

To better understand the speed-accuracy trade-offs of different models, we compare the AdsorbML success rate averaged over k from 1 to 5 and average GPU-seconds of running one structure relaxation in Figure 5. We visualize some examples of relaxed structures from eSCN (Passaro & Zitnick, 2023), EquiformerV2 and DFT in Figure 6.

D.5 ADDITIONAL COMPARISON WITH EQUIFORMER ON OC20 IS2RE

Training Details. We follow the same setting as Equiformer (Liao & Smidt, 2023) and train two EquiformerV2 models on OC20 IS2RE dataset without and with IS2RS auxiliary task. We use the same radial basis function as Equiformer. When IS2RS auxiliary task is adopted, we use a linearly decayed weight for loss associated with IS2RS, which starts at 15 and decays to 1 and adopt Noisy Nodes data augmentation (Godwin et al., 2022). The hyper-parameters are summarized in Table 9. We train EquiformerV2 on OC20 IS2RE with 16 V100 GPUs with 32GB and train on OC20 IS2RE with IS2RS auxiliary task and Noisy Nodes data augmentation with 32 V100 GPUs. The training costs are 574 and 2075 GPU-hours, and the numbers of parameters are 36.03M and 95.24M.

Results. The comparison is shown in Table 10. Without IS2RS auxiliary task, EquiformerV2 overfits the training set due to higher degrees and achieves worse results than Equiformer. However, with IS2RS auxiliary task and Noisy Nodes data augmentation, EquiformerV2 achieves better energy MAE. The different rankings of models under different settings is also found in Noisy Nodes (Godwin

	EquiformerV2 on OC20 IS2RE	EquiformerV2 on OC20 IS2RE with IS2RS auxiliary task and Noisy Nodes
Optimizer	AdamW	AdamW
Learning rate scheduling	Cosine learning rate with linear warmup	Cosine learning rate with linear warmup
Warmup epochs	2	2
Maximum learning rate	4×10^{-4}	5×10^{-4}
Batch size	32	64
Number of epochs	20	40
Weight decay	1×10^{-3}	1×10^{-3}
Dropout rate	0.2	0.2
Stochastic depth	0.05	0.1
Gradient clipping norm threshold	100	100
Model EMA decay	0.999	0.999
Cutoff radius (Å)	5.0	5.0
Maximum number of neighbors	50	50
Number of radial basis	128	128
Dimension of hidden scalar features in radial functions dedge	(0, 64)	(0, 64)
Maximum degree Lmax	ò	6
Maximum order Mmax	2	2
Number of Transformer blocks	6	15
Embedding dimension dembed	(6, 128)	(6, 128)
$f_{ij}^{(L)}$ dimension d_{attn_hidden}	(6,64)	(6, 64)
Number of attention heads h	8	8
$f_{ij}^{(0)}$ dimension d_{attn_alpha}	(0, 64)	(0, 64)
Value dimension d _{attn_value}	(6, 16)	(6, 16)
Hidden dimension in feed forward networks d_{ffn}	(6, 128)	(6, 128)
Resolution of point samples R	18	18

Table 9: Hyper-parameters for OC20 IS2RE dataset.

			IS2RE dire	ect		IS2RE direct with IS2RS auxiliary task and Noisy Nodes						
		Energy MAE (meV)↓					Energy MAE (meV)↓					
Model	ID	OOD Ads	OOD Cat	OOD Both	Average	ID	OOD Ads	OOD Cat	OOD Both	Average		
Equiformer (Liao & Smidt, 2023) EquiformerV2	508.8 516.1	627.1 704.1	505.1 524.5	554.5 636.5	548.9 595.3	415.6 400.4	497.6 459.0	416.5 406.2	434.4 401.8	441.0 416.9		

Table 10: OC20 IS2RE results on the validation split. With IS2RS auxiliary task and Noisy Nodes (Godwin et al., 2022) data augmentation, EquiformerV2 achieves better energy MAE.

et al., 2022), where they mention a node-level auxiliary task can prevent overfitting and enable more expressive models to perform better.

E DETAILS OF EXPERIMENTS ON OC22

E.1 TRAINING DETAILS

The hyper-parameters for OC22 dataset is summarized in Table 11. We use 32 V100 GPUs with 32GB and train two EquiformerV2 models with different energy coefficients λ_E and force coefficients λ_F . The number of parameters is 121.53M, and the training cost of each model is 4552 GPU-hours. The time for running relaxations for OC22 IS2RE is 38 GPU-hours.

F DETAILS OF EXPERIMENTS ON QM9

F.1 ADDITIONAL RESULTS OF TRAINING WITH NOISY NODES

Similar to Sec. D.5, we train EquiformV2 on QM9 with Noisy Nodes (Godwin et al., 2022) to show that the performance gain brought by using higher degrees can be larger when trained with a node-level auxiliary task and data augmentation. In Table 12, we summarize the results and compare with previous works using Noisy Nodes and pre-training via denoising (Zaidi et al., 2023). When trained with Noisy Nodes, EquiformerV2 performs better than Equiformer on more tasks. Specifically, without Noisy Nodes, EquiformerV2 is better than Equiformer on 9 out of the 12 tasks, similar on 1 task, and worse on the other 2 tasks. With Noisy Nodes, EquiformerV2 achieves better MAE on 10 tasks, similar on 1 task, and worse on 1 task. Additionally, we note that EquiformerV2 with Noisy Nodes is overall better than GNS-TAT with both pre-training and Noisy Nodes (Zaidi et al., 2023) on 9 out of the 12 tasks even though EquiformerV2 is not pre-trained on PCQM4Mv2 dataset,

Hyper-parameters	Value or description			
Optimizer	AdamW			
Learning rate scheduling	Cosine learning rate with linear warmup			
Warmup epochs	0.1			
Maximum learning rate	2×10^{-4}			
Batch size	128			
Number of epochs	6			
Weight decay	1×10^{-3}			
Dropout rate	0.1			
Stochastic depth	0.1			
Energy coefficient λ_E	1,4			
Force coefficient λ_F	1,100			
Gradient clipping norm threshold	50			
Model EMA decay	0.999			
Cutoff radius (Å)	12			
Maximum number of neighbors	20			
Number of radial bases	600			
Dimension of hidden scalar features in radial functions d_{edge}	(0, 128)			
Maximum degree Lmax	6			
Maximum order M_{max}	2			
Number of Transformer blocks	18			
Embedding dimension dembed	(6, 128)			
$f_{ij}^{(L)}$ dimension d_{attn_hidden}	(6, 64)			
Number of attention heads h	8			
$f_{ij}^{(0)}$ dimension d_{attn_alpha}	(0, 64)			
Value dimension dattn_value	(6, 16)			
Hidden dimension in feed forward networks d_{ffn}	(6, 128)			
Resolution of point samples R	18			

Table 11: Hyper-parameters for OC22 dataset.

Model	Task Units	a_0^3	$\frac{\Delta\varepsilon}{\mathrm{meV}}$	$\varepsilon_{\rm HOMO} { m meV}$	ε _{LUMO} meV	$_{\rm D}^{\mu}$	C_{ν} cal/mol K	$G \\ meV$	H meV	$R^2 = a_0^2$	U meV	$U_0 \\ meV$	ZPVE meV
Equiformer (Liao & Smidt, 2023)		.046	30	15	14	.011	.023	7.63	6.63	.251	6.74	6.59	1.26
Equiformer (Liao & Smidt, 2023) + NN [†]		.040	26.4	13.7	13.0	.011	.020	5.49	4.61	.235	4.81	4.61	1.18
GNS-TAT + NN (Zaidi et al., 2023) [‡]		.047	25.7	17.3	17.1	.021	.022	7.41	6.42	0.65	6.39	6.39	1.080
GNS-TAT + NN + pretraining (Zaidi et al., 2023) [‡]		.040	22.0	14.9	14.7	.016	.020	6.90	5.79	0.44	5.76	5.76	1.018
EquiformerV2 EquiformerV2 + NN		.050 .039	29 24.2	14 12.2	13 11.4	.010 .009	.023 .020	7.57 5.34	6.22 4.24	.186 .182	6.49 4.28	6.17 4.34	1.47 1.21

Table 12: Mean absolute error results on QM9 test set when trained with Noisy Nodes (Godwin et al., 2022). † denotes that the results are produced by this work. ‡ denotes using different data partitions. "NN" denotes Noisy Nodes, and "pretraining" denotes pretraining on PCQM4Mv2 dataset (Nakata & Shimazaki, 2017). The performance gain from Equiformer to EquiformerV2 becomes larger when trained with Noisy Nodes.

which is more than $30 \times$ larger than QM9. This shows that a more expressive model can match the performance with significantly less data.

F.2 TRAINING DETAILS

We follow the data partition of Equiformer. For the tasks of μ , α , $\varepsilon_{\text{HOMO}}$, $\varepsilon_{\text{LUMO}}$, $\Delta \varepsilon$, and C_{ν} , we use batch size = 64, the number of epochs = 300, learning rate = 5×10^{-4} , Gaussian radial basis functions with the number of bases = 128, the number of Transformer blocks = 6, weight decay $= 5 \times 10^{-3}$, and dropout rate = 0.2 and use mixed precision for training. For the task of R^2 , we use batch size = 48, the number of epochs = 300, learning rate = 1.5×10^{-4} , Gaussian radial basis functions with the number of bases = 128, the number of Transformer blocks = 5, weight decay $= 5 \times 10^{-3}$, and dropout rate = 0.1 and use single precision for training. For the task of ZPVE, we use batch size = 48, the number of epochs = 300, learning rate = 1.5×10^{-4} , Gaussian radial basis functions with the number of bases = 128, the number of Transformer blocks = 5, weight decay $= 5 \times 10^{-3}$, and dropout rate = 0.2 and use single precision for training. For the task of G, H, U, and U_0 , we use batch size = 48, the number of epochs = 300, learning rate = 1.5×10^{-4} , Gaussian radial basis functions with the number of bases = 128, the number of Transformer blocks = 5, weight decay = 0.0, and dropout rate = 0.0 and use single precision for training. Other hyper-parameters are the same across all the tasks, and we summarize them in Table 13. We use a single A6000 GPU and train different models for different tasks. The training costs are 72 GPU-hours for mixed precision training and 137 GPU-hours for single precision training. The number of parameters are 11.20M for 6 blocks and 9.35M for 5 blocks.

As for training with Noisy Nodes as mentioned in Sec. F.1, we add noise to atomic coordinates and incorporate a node-level auxiliary task of denoising atomic coordinates. We thus introduce

Hyper-parameters	Value or description
Optimizer	AdamW
Learning rate scheduling	Cosine learning rate with linear warmup
Warmup epochs	5
Maximum learning rate	$1.5 \times 10^{-4}, 5 \times 10^{-4}$
Batch size	48,64
Number of epochs	300
Weight decay	$0.0, 5 \times 10^{-3}$
Dropout rate	0.0, 0.1, 0.2
Stochastic depth	0.0, 0.05
Cutoff radius (Å)	5.0
Maximum number of neighbors	500
Number of radial bases	128
Dimension of hidden scalar features in radial functions d_{edge}	(0, 64)
Maximum degree Lmax	4
Maximum order Mmax	4
Number of Transformer blocks	5, 6
Embedding dimension dembed	(4, 96)
$f_{ij}^{(L)}$ dimension d_{attn_hidden}	(4, 48)
Number of attention heads h	4
$f_{ij}^{(0)}$ dimension d_{attn_alpha}	(0, 64)
Value dimension d_{attn_value}	(4, 24)
Hidden dimension in feed forward networks d_{ffn}	(4,96)
Resolution of point samples R	18
Noise standard deviation $\sigma_{denoise}$	0.02
Denoising coefficient $\lambda_{denoise}$	0.1
Denoising probability p_{denoise}	0.5
Corrupt ratio r _{denoise}	0.125, 0.25

Table 13: Hyper-parameters for QM9 dataset.

four additional hyper-parameters, which are noise standard deviation $\sigma_{denoise}$, denoising coefficient λ_{denoise} , denoising probability p_{denoise} and corrupt ratio r_{denoise} . The noise standard deviation σ_{denoise} denotes the standard deviation of Gaussian noise added to each xyz component of atomic coordinates. The denoising coefficient λ_{denoise} controls the relative importance of the auxiliary task compared to the original task. The denoising probability p_{denoise} denotes the probability of adding noise to atomic coordinates and optimizing for both the auxiliary task and the original task. Using $p_{\text{denoise}} < 1$ enables taking original atomistic structures without any noise as inputs and optimizing for only the original task for some training iterations. The corrupt ratio r_{denoise} denotes the ratio of the number of atoms, which we add noise to and denoise, to the total number of atoms. Using $r_{\text{denoise}} < 1$ allows only adding noise to and denoising a subset of atoms within a structure. For the task of R^2 , we use $\sigma_{\text{denoise}} = 0.02$, $\lambda_{\text{denoise}} = 0.1$, $p_{\text{denoise}} = 0.5$ and $r_{\text{denoise}} = 0.125$. For other tasks, we use $\sigma_{\text{denoise}} = 0.02$, $\lambda_{\text{denoise}} = 0.1$, $p_{\text{denoise}} = 0.5$ and $r_{\text{denoise}} = 0.25$. We share the above hyper-parameters for training EquiformerV2 and Equiformer, and we add one additional block of equivariant graph attention for the auxiliary task. We slightly tune other hyper-parameters when trained with Noisy Nodes. For Equiformer, we additionally use stochastic depth = 0.05 for the tasks of $\alpha, \Delta \varepsilon, \varepsilon_{\text{HOMO}}, \varepsilon_{\text{LUMO}}$, and C_{ν} . As for EquiformerV2, we additionally use stochastic depth = 0.05 for the tasks of $\mu, \Delta \varepsilon, \varepsilon_{\text{HOMO}}, \varepsilon_{\text{LUMO}}$, and C_{ν} . We increase the number of blocks from 5 to 6 and increase the batch size from 48 to 64 for the tasks of G, H, U, and U_0 . We increase the learning rate from 1.5×10^{-4} to 5×10^{-4} and increase the number of blocks from 5 to 6 for the task of R^2 .

F.3 ABLATION STUDY ON ARCHITECTURAL IMPROVEMENTS

We conduct ablation studies on the proposed architectural improvements using the task of $\Delta \varepsilon$ on QM9 and compare with Equiformer baseline (Liao & Smidt, 2023). The reults are summarized in Table 14. The comparison between Index 0 and Index 1 shows that directly increasing L_{max} from 2 to 4 and using eSCN convolutions degrade the performance. This is due to overfitting since the QM9 dataset is smaller, and each structure in QM9 has fewer atoms, less diverse atom types and much less angular variations than OC20 and OC22. Comparing Index 1 and Index 2, attention re-normalization clearly improves the MAE result. Although using S^2 activation is stable here (Index 3) unlike OC20, it results in higher error than using gate activation (Index 2) and the Equiformer baseline (Index 0). When using the proposed separable S^2 activation (Index 4), we achieve lower error than using gate activation (Index 5). Comparing Index 0 and Index 5, we note that the proposed architectural improvements are necessary to achieve better results than the baseline when using higher degrees on QM9. Overall, these ablation results follow the same trends as OC20.

Index	Attention re-normalization	Activation	Normalization	L_{max}	$\Delta \varepsilon$ MAE (meV)
0	Equiformer baseli		2	29.98	
1	X	Gate	LN	4	30.46
2	1	Gate	LN	4	29.51
3	1	S^2	LN	4	30.23
4	1	Sep. S^2	LN	4	29.31
5	1	Sep. S^2	SLN	4	29.03

Table 14: Ablation studies on the proposed architectural improvements using the task of $\Delta \varepsilon$ of the QM9 dataset.

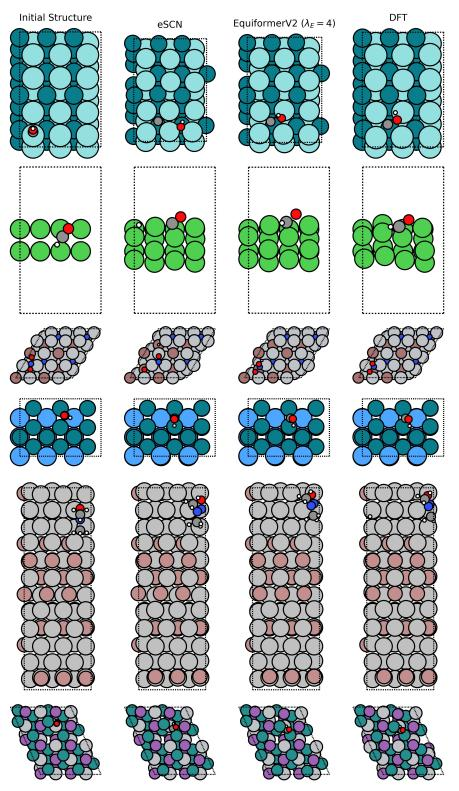


Figure 6: Qualitative examples of the initial configuration of an adsorbate on a catalyst surface (column 1), and corresponding relaxed configurations obtained from eSCN (Passaro & Zitnick, 2023) (column 2), EquiformerV2 (column 3), and DFT (column 4). All examples are selected from the OC20-Dense dataset (Lan et al., 2022). We show top-down views of each structure, with dashed lines showing the boundary of the unit cell repeating in the x and y directions.