# **Conformal Language Modeling**

Victor Quach<sup>1,\*</sup> Adam Fisch<sup>1,\*</sup> Tal Schuster<sup>2</sup>

Adam Yala<sup>3,4</sup> Jae Ho Sohn<sup>4</sup> Tommi Jaakkola<sup>1</sup> Regina Barzilay<sup>1</sup> <sup>3</sup>UC Berkeley <sup>4</sup>UC San Francisco

<sup>2</sup>Google Research

# Abstract

In this paper, we propose a novel approach to conformal prediction for generative language models (LMs). Standard conformal prediction produces prediction sets—in place of single predictions—that have rigorous, statistical performance guarantees. LM responses are typically sampled from the model's predicted distribution over the large, combinatorial output space of natural language. Translating this process to conformal prediction, we calibrate a *stopping rule* for sampling different outputs from the LM that get added to a growing set of candidates until we are confident that the output set is sufficient. Since some samples may be lowquality, we also simultaneously calibrate and apply a rejection rule for removing candidates from the output set to reduce noise. Similar to conformal prediction, we prove that the sampled set returned by our procedure contains at least one acceptable answer with high probability, while still being empirically precise (i.e., small) on average. Furthermore, within this set of candidate responses, we show that we can also accurately identify subsets of individual components—such as phrases or sentences—that are each independently correct (e.g., that are not "hallucinations"), again with statistical guarantees. We demonstrate the promise of our approach on multiple tasks in open-domain question answering, text summarization, and radiology report generation using different LM variants.

#### Introduction

<sup>1</sup>CSAIL, MIT

Language models (LMs) have emerged as powerful tools for solving natural language processing (NLP) tasks. Given an input prompt, LMs generate a response from some predicted distribution over output text sequences. For modern models, these generations are often coherent and contextually relevant. At the same time, these generations can still contain mistakes, and lack certain aspects of robustness and reliability in terms of providing accurate, trustworthy predictions [27, 31, 38, 42, 63, 72]. Unfortunately, quantifying the uncertainty in LM outputs has remained a major challenge.

Conformal prediction is a popular model-agnostic and distribution-free method for creating prediction sets that contain the correct answers with high probability [2; 3; 4; 6; 36; 55; 69]. Applying conformal prediction to generative models such as LMs, however, is challenging due to (a) the unbounded nature of their output space (i.e., all possible text sequences), and (b) the limited available (tractable) mechanisms for exploring all possible predictions. In particular, LMs can typically only approximately search or sample candidate responses. Furthermore, while several possible responses might be acceptable (e.g., correct or factual), small differences can result in abrupt changes in coherence or meaning.

In this paper, we propose an extension of conformal prediction that is tailored specifically to generative LMs. We only assume that the (potentially black-box) LM that is given to us can be used to sample diverse output sequences, together with their evaluated model likelihoods (i.e., the output token

<sup>\*</sup>Equal contribution. Correspondence to {quach, fisch}@mit.edu.

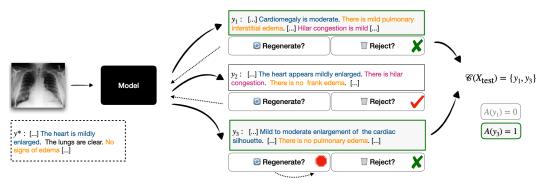


Figure 1: Our procedure samples candidate reports from a trained language model until a *stopping rule* is reached. Each sample is added to the output conformal set if it meets both a minimum estimated quality and a diversity criterion. The procedure is calibrated such that at least one candidate y from the conformal set (green frame) is admissible (A(y) = 1). In this example, samples  $y_1$  and  $y_2$  are inadmissible because they hallucinate the presence of "edema" (in orange) and "hilar congestion" (in magenta), respectively. Sample  $y_3$ , however, is admissible, and included in the output set by our method.

sequence logits). Like conformal prediction, our method offers a rigorous coverage guarantee by constructing prediction sets that, in our case, provably contain at least one acceptable response with high probability. Unlike conformal prediction, however, we do not enumerate the entire output space (which is impossible). Instead, we derive a calibrated *stopping rule* for sampling different outputs from the LM that get added to a growing output set of candidates, until we are confident that the output set is sufficient. Since not all samples from the LM may be high quality (e.g., some may be redundant, incoherent, or have lower confidence), we also simultaneously calibrate a *rejection rule* for removing candidates from the output set—while still ensuring that our coverage bound is not violated. This gives the benefit of making our output sets not only accurate, but also precise (i.e., small).

To more concretely describe the exact type of guarantee that we provide, suppose we have been given a calibration set  $\mathcal{D}_{\operatorname{cal}} = (X_i, A_i) \in \mathcal{X} \times \mathcal{A}, i = 1, \dots, n$  of independent and identically distributed (i.i.d.) prompts and "admission" functions (see also [14]). Here,  $A_i$  is a binary random function that measures whether or not a generation y for prompt  $X_i$  is good enough (i.e.,  $A_i(y) = 1$ ). Note that randomness in  $A_i$  can come from implicit random covariates—such as relying on a random annotated reference,  $Y_i^{\operatorname{ref}}$ , to compare the candidate y to. Figure 1 illustrates a setting where  $X_i$  is an X-ray to automatically analyze and produce a report for, while  $A_i$  extracts individual findings from each generated report and checks if they correspond to those given by an expert radiologist. Let  $X_{\operatorname{test}}$  be a new i.i.d. test prompt. Using  $\mathcal{D}_{\operatorname{cal}}$  to guide our choice of hyper-parameters  $\lambda \in \Lambda$ , for any  $\epsilon, \delta \in (0,1)$ , our goal is to generate a set of samples  $\mathcal{C}_{\lambda}(X_{\operatorname{test}}) \subseteq 2^{\mathcal{Y}}$  that satisfies

$$\mathbb{P}\Big(\mathbb{P}\Big(\exists y \in \mathcal{C}_{\lambda}(X_{\text{test}}) \colon A_{\text{test}}(y) = 1 \mid \mathcal{D}_{\text{cal}}\Big) \ge 1 - \epsilon\Big) \ge 1 - \delta. \tag{1}$$

The outer and inner probabilities are over the draws of  $\mathcal{D}_{cal}$  and  $(X_{test}, A_{test})$ , respectively.  $\epsilon$  is our error tolerance, while  $\delta$  controls for the sensitivity of our algorithm with respect to calibration data.

While Eq. (1) stipulates the existence of at least one "acceptable" generation in  $\mathcal{C}_{\lambda}(X_{\mathrm{test}})$ , it does not tell us much about individual responses,  $y \in \mathcal{C}_{\lambda}(X_{\mathrm{test}})$ . Additionally, longer generations are often composed of multiple statements. In our radiology setting, a report may contain multiple findings, such as "Cardiomegaly is moderate. There is mild pulmonary interstitial edema." We futher identify a subset of confident components that would independently be categorized as being correct (given another admission function  $A^c_{\mathrm{test}}$ , this time operating over generation fragments). For example, we might predict that "Cardiomegaly is moderate." is correct, but perhaps not "There is mild pulmonary interstitial edema." This can not only be useful in catching incorrect statements, but can also help identify independently correct parts of a larger generation, even when the overall quality of the full generation is poor. Like Eq. (1), we calibrate this process such that it gives accurate results with high probability.

Contributions. In summary, our main results are as follows:

• We bridge the gap between conformal prediction and LMs by calibrating the *sampling* of output sets, rather than enumerating and selecting candidate responses directly from the output space;

- We extend multi-label conformal prediction to identify confident components of long generations;
- Though limitations apply, we demonstrate valid risk control on multiple diverse tasks with different LMs, while still retaining meaningful output sets that are precise on average compared to baselines.

#### 2 Related work

Conformal prediction and risk control. Our work adds to the rich collection of tools for uncertainty estimation and risk control for machine learning algorithms [2, 3, 5, 6, 16, 18, 35, 36, 68, 70, 71, inter alia]. These techniques were previously extended and applied in the language domain to classification with finitely-many classes [14; 15; 27], to token-level predictions [11; 54], and to reliably accelerate LMs [34; 57; 59]. Here, we address the emerging challenge of providing reliable prediction sets for unbounded, free-text generation—which previous methods are unequipped for. The distribution-free, finite-sample performance guarantees that we derive are similar to those given by prediction sets or regression intervals in standard conformal prediction [2; 50; 69], but with slightly relaxed "correctness" criterions [9; 14]. In particular, we build on the groundwork set by Angelopoulos et al. [3], which provides a general methodology for calibrating any risk function that is controllable via some low-dimensional hyper-parameter configuration. We extend their framework to handle sampling-based algorithms that can effectively be used for LMs, and that, critically, do not require enumerating the full output space (which is intractable in our case). Most relevant to our work in LMs, other recent approaches have built on conformal principles to construct confidence intervals for generative diffusion models over images [23; 64]. These methods do not directly translate to LMs, however, as they only provide non-combinatorial confidence intervals on the pixel-level.

Uncertainty estimation in LMs. As the use of LMs in-the-wild quickly grows, there is increasing interest in obtaining and expressing meaningful confidence estimates for each output. Recent studies show that the logits of out-of-the-box LMs tend to exhibit overconfidence, even when wrong [10; 29; 43; 67]. Recent alignment techniques degrade this even further [29; 48]. Most current mitigation approaches focus on introducing linguistic cues [39; 80] or empirical post-hoc logit calibration [25; 29; 44; 78]. Such heuristics, however, don't provide any concrete guarantees. In this work, we develop similar techniques to improve the output of the underlying LM. Our methods are model agnostic and provide rigorous guarantees. Our conformal component selection (§4.4) also relates to recent self-consistency work that builds on the empirical observation that repeated similar samples are more likely to be correct [45; 72], and cross-sample entailment can approximate uncertainty [32]. Unlike previous work that uses a fixed number of re-samples and compares full outputs, we (1) introduce a dynamic stopping rule to reduce the number of samples, (2) extend this concept to semantically compare sub-components of long text outputs, and (3) conformalize the process to provide proper guarantees.

Reliable generation. It is common practice to post-hoc apply classifiers and filters on top of LM generations for various quality goals such as preventing toxicity [17; 53; 73], verifying grounding against sources [7; 41; 77], or re-ranking the set of decoded outputs [24]. Our work provides a systematic and reliable approach for filtering or flagging poor-quality outputs—both at a full generation and component level—and can also readily incorporate additional signal from auxiliary classifiers. For example, we demonstrate in our experiments using off-the-shelf natural language inference (NLI) models [8; 30; 56; 65; 74; 79] to help guide the selection of individual, confident components in text summarization (i.e., sentences that are fully entailed by the larger text [13; 22; 33; 58]).

## 3 Background

We begin with a brief review of conformal prediction and general risk control (see also [1]). Here, and in the rest of the paper, upper-case letters (X) denote random variables; lower-case letters (x) denote constants, and script letters  $(\mathcal{X})$  denote sets, unless specified. All proofs are in Appendix B.

Given a new example x, for every candidate label  $y \in \mathcal{Y}$  standard conformal prediction either accepts or rejects the null hypothesis that the pairing (x,y) is correct. The test statistic for this test is a nonconformity measure,  $\mathcal{M}((x,y),\mathcal{D})$ , where  $\mathcal{D}$  is a dataset of labeled examples. Informally, a lower value of  $\mathcal{M}$  reflects that point (x,y) "conforms" to  $\mathcal{D}$ , whereas a higher value of  $\mathcal{M}$  reflects that (x,y) does not. For example, a practical choice for  $\mathcal{M}$  could be the model-based negative log likelihood,  $-\log p_{\theta}(y|x)$ , where  $\theta$  are parameters fit to  $\mathcal{D}$ . Split conformal prediction [49] uses a separate training set  $\mathcal{D}_{\text{train}}$  to learn a fixed  $\mathcal{M}$  that is not modified during calibration or prediction. To construct a prediction set for the new test point x, the conformal classifier outputs all y for which

the null hypothesis (that pairing (x, y) is correct) is not rejected. This is achieved by comparing the scores of the test candidate pairs to the scores computed over n calibration examples.

**Theorem 3.1** (Split conformal prediction [49; 69]). Let  $(X_i, Y_i)$ , i = 1, ..., n+1 be exchangeable random variables. Let random variable  $V_i = \mathcal{M}(X_i, Y_i)$  be the nonconformity score of  $(X_i, Y_i)$ , where  $\mathcal{M}$  is fixed. For  $\epsilon \in (0, 1)$ , define the prediction (based on the first n examples) at  $x \in \mathcal{X}$  as

$$C_{\epsilon}(x) := \left\{ y \in \mathcal{Y} \colon \mathcal{M}(x, y) \le \text{Quantile}(1 - \epsilon; V_{1:n} \cup \{\infty\}) \right\}$$
 (2)

Then  $\mathbb{P}(Y_{n+1} \in \mathcal{C}_{\epsilon}(X_{n+1})) \geq 1 - \epsilon$ .

Note that the coverage property expressed in Theorem 3.1 is *marginal* over the draw of calibration and test data. The recent Learn Then Test (LTT) framework of Angelopoulos et al. [3] extends conformal prediction to control the expectation of any loss function (conditional on the draw of calibration data) by reframing hyper-parameter selection as a statistical multiple hypothesis testing problem.

Specifically, let  $L:\Lambda\to\mathbb{R}$  be any random function using a hyper-parameter configuration  $\lambda$  in some space  $\Lambda$ . For example, we might have  $L(\lambda):=\ell(X,Y;\lambda)$  for some fixed loss function  $\ell$  with random inputs (X,Y). Unlike conformal prediction, however,  $\lambda$  can be multi-dimensional (e.g., consist of multiple thresholds). Let  $L_i, i=1,\ldots,n$  be an i.i.d. calibration set  $\mathcal{D}_{\mathrm{cal}}$  of random functions, and  $\epsilon\in\mathbb{R}$  be a tolerance for the test risk,  $\mathbb{E}[L_{\mathrm{test}}(\lambda)]\leq\epsilon$ . LTT then identifies a random (depending on  $\mathcal{D}_{\mathrm{cal}}$ ) subset of parameters,  $\Lambda_{\mathrm{valid}}\subseteq\Lambda$ , with the goal of guaranteeing

$$\mathbb{P}\left(\sup_{\lambda \in \Lambda_{\text{valid}}} \mathbb{E}[L_{\text{test}}(\lambda) \mid \mathcal{D}_{\text{cal}}] \le \epsilon\right) \ge 1 - \delta,\tag{3}$$

where the outer probability is over the draw of  $\mathcal{D}_{cal}$ , and the inner expectation is over draws of  $L_{test}$ . This then implies that any  $\lambda \in \Lambda_{valid}$  can be selected to control the risk of  $L_{test}$ . In short, this is achieved by associating the null hypothesis  $\mathcal{H}_{\lambda} \colon \mathbb{E}[L_{test}(\lambda)] > \epsilon$  to each  $\lambda \in \Lambda$ . For each null hypothesis, we then use the calibration set to compute a super-uniform p-value  $p_{\lambda}$  using concentration inequalities. Any multiple testing algorithm  $\mathcal{T}(p_{\lambda} \colon \lambda \in \Lambda)$  that controls the family-wise error rate (FWER) can then be used to identify the subset of non-rejected  $\lambda$ , i.e.,  $\Lambda_{valid}$ . Note that it is possible for  $\Lambda_{valid} = \emptyset$ , in the case that we fail to identify any statistically valid solutions (and the desired risk may not even be achievable with any  $\lambda$ ). In this situation, we set  $\lambda = null$ , and either reject the task, or provide a trivial solution (e.g., a classifier that provides all possible labels  $\mathcal{Y}$ ).

**Theorem 3.2** (Learn Then Test [3]). Suppose p-value  $p_{\lambda}$ , derived from  $\mathcal{D}_{cal}$ , is super-uniform under  $\mathcal{H}_{\lambda}$  for all  $\lambda$ . Let  $\mathcal{T}$  be any FWER-controlling algorithm at level  $\delta$ . Then  $\Lambda_{valid}$  satisfies Eq. (3).

Defining  $\mathcal{C}_{\lambda}(x) := \{y \in \mathcal{Y} \colon \mathcal{M}(x,y) \leq \lambda\}$ ,  $\Lambda \subset \mathbb{R}$ , and  $L(\lambda) := \mathbf{1}\{Y \not\in \mathcal{C}_{\lambda}(X)\}$  recovers a criterion similar to that of conformal prediction (though not marginal over  $\mathcal{D}_{\operatorname{cal}}$ ). Unfortunately, in either instantiation (LTT vs. conformal prediction) iterating over  $y \in \mathcal{Y}$  is intractable for LMs, regardless of whatever calibration technique is ultimately used. Instead, in §4, we introduce our method for generating uncertainty sets by casting  $\lambda$  as a configuration of a *sampling* algorithm, rather than a filter on the output space  $\mathcal{Y}$ . We then show that this randomized algorithm can still be calibrated with LTT.

# 4 Conformal language modeling

We now introduce our method for generating uncertainty sets for LMs. At a high level, our procedure consists of three main steps to sample and return an collection of plausible output predictions:

- 1. **Sample.** A new candidate response y is sampled from our language model.
- 2. Accept or reject. The sample y is added to the growing output set, as long as it is diverse (e.g., maximum overlap with any other element is  $\leq \lambda_1$ ) and confident (e.g., the LM likelihood is  $\geq \lambda_2$ ).
- 3. **Stop or repeat.** Using a set-based scoring function, we check if the confidence in the current set is  $\geq \lambda_3$ . If it is, then we stop and return the current set. Otherwise we return to Step 1.

 $\lambda=(\lambda_1,\lambda_2,\lambda_3)$  is a configuration that we calibrate to find a valid setting,  $\hat{\lambda}=(\hat{\lambda}_1,\hat{\lambda}_2,\hat{\lambda}_3)$ , that controls the risk of our output sets. In the following, we more carefully define our setting and notation

<sup>&</sup>lt;sup>1</sup>A FWER-controlling algorithm at level  $\delta$  is any procedure that accepts or rejects null hypotheses  $\mathcal{H}_{\lambda}$ , while ensuring that the probability of falsely rejecting any  $\mathcal{H}_{\lambda}$ ,  $\forall \lambda \in \Lambda$ , is less than  $\delta$ .

#### Algorithm 1 Conformal sampling with rejection

**Definitions:** x is an input prompt,  $\mathcal{F}$  is our set-based confidence function,  $\mathcal{S}$  is our text similarity function,  $\mathcal{Q}$  is our sample quality estimator,  $\lambda$  is our threshold configuration, and  $k_{\max}$  is our sampling budget.  $p_{\theta}(y \mid x)$  is the conditional output distribution defined by our language model.

```
1: function SAMPLE(x, \mathcal{F}, \mathcal{S}, \mathcal{Q}, \lambda, k_{\text{max}})
 2:
            \mathcal{C}_{\lambda} \leftarrow \{\}
                                                                                                                ▷ Initialize an empty output set.
            for k=1,2,\ldots,k_{\max} do
 3:
 4:
                  y_k \leftarrow y \sim p_{\theta}(y \mid x).

    Sample a new response.

                  if Q(x, y_k) < \lambda_2 then
 5:
                                                                                                 ▶ Reject if its estimated quality is too low.
                        continue
 6:
                  if \max\{S(y_k, y_j): y_j \in C_{\lambda}\} > \lambda_1 then
 7:
                                                                                              ▶ Reject if it is too similar to other samples.
                        continue
 8:
                 \mathcal{C}_{\lambda} = \mathcal{C}_{\lambda} \cup \{y_k\}. if \mathcal{F}(\mathcal{C}_{\lambda}) \geq \lambda_3 then
 9:
                                                                                                  ▶ Add the new response to the output set.
10:
                                                                                               ▷ Check if we are confident enough to stop.
11:
                        break
12:
            return \mathcal{C}_{\lambda}
```

(§4.1), and then describe our sampling (§4.2) and calibration algorithms (§4.3). Then, in §4.4, we provide an additional extension for highlighting confident generation components—i.e., subsections of our full generations that are independently likely to be correct, even if the full generation is not.

#### 4.1 Formal setting and notation

Let  $\mathcal V$  be an alphabet (a non-empty, finite set of tokens such as  $\{\text{``a''}, \text{``b''}, \text{``c''}, \dots\}$ ) from which all possible output strings, y, are composed, i.e.  $\mathcal V:=\mathcal V^*.^2$  We assume that we are given a generative model  $p_\theta(y\mid x)$  that defines a conditional probability distribution given some input prompt  $x\in\mathcal X$  (where x may be text, or another modality such as an image), which we can sample from to obtain candidate output strings,  $y\sim p_\theta(y\mid x)$ . Following Fisch et al. [14], for every input prompt x, we assume access to some "admission" function  $A\colon \mathcal V^*\to\{0,1\}$  that is used to measure the acceptability of a given sample y. Intuitively, A tells us if an output is "good enough".

Continuing our radiology report example from §1, x is the input X-ray, y is the report, and  $p_{\theta}(y \mid x)$  is our image-to-text LM (in English). Given y and some "ground truth" report  $y^*$  (e.g., written by a radiologist), A(y) might measure if y and  $y^*$  agree on all findings. Note that, in practice, it may be hard to exactly define such an A, or at least an A that is automatically computable without extensive manual annotation. In Appendix E we show that it is also sufficient to only require access to a *conservative* admission function,  $\bar{A} \colon \mathcal{V}^* \to \{0,1\}$ , where  $\forall y \in \mathcal{V}^*$  we have  $\bar{A}(y) \leq A(y)$ . For instance,  $\bar{A}$  might measure exact match on a word-for-word basis between y and  $y^*$ , instead of accounting for differences in dictation. We explore different tasks and admission functions in our experiments in §5.

Given a calibration set  $\mathcal{D}_{cal}$ , our goal is to derive a configurable algorithm with input parameters  $\lambda \in \Lambda$  for constructing a prediction  $\mathcal{C}_{\lambda}$  that we can calibrate to satisfy Eq. (1). In the framework of LTT (refer to §3), this is equivalent to defining  $L_i(\lambda) = \mathbf{1}\{\nexists y \in \mathcal{C}_{\lambda}(X_i) \colon A_i(y) = 1\}$ , and using the calibration set  $\mathcal{D}_{cal}$  to find a value  $\hat{\lambda}$  such that  $\mathbb{E}[L_{test}(\hat{\lambda})] \leq \epsilon$  with probability at least  $1 - \delta$ .

#### 4.2 Conformal sampling with rejection

Let  $\mathcal{F}\colon 2^{\mathcal{V}^*}\to\mathbb{R}$  be a set-based function that, for any set  $\mathcal{C}\in 2^{\mathcal{V}^*}$ , gives a confidence score for the event  $\mathbf{1}\{\exists y\in\mathcal{C}\colon A(y)=1\}$ . Practically, we expect that  $\mathcal{F}$  should be non-decreasing, i.e.,  $\mathcal{C}\subseteq\mathcal{C}'\Longrightarrow\mathcal{F}(\mathcal{C})\leq\mathcal{F}(\mathcal{C}')$ , though it is not strictly enforced. Furthermore, let  $\mathcal{S}\colon\mathcal{V}^*\times\mathcal{V}^*\to\mathbb{R}$  be a text-based similarity function (e.g., such as BLEU or ROUGE) that we use to detect duplicates in  $\mathcal{C}$ , and  $\mathcal{Q}\colon\mathcal{X}\times\mathcal{V}^*\to\mathbb{R}$  an input-conditional text-based measure of individual prediction quality—such as the LM's likelihood function,  $p_{\theta}(y\mid x)$ . We then adopt a sampling-based procedure that grows an output set,  $\mathcal{C}_1\subseteq\mathcal{C}_2\subseteq\ldots\subseteq\mathcal{C}_{k-1}$ , by repeatedly taking samples  $y_k\sim p_{\theta}(y\mid x)$ , and updating

<sup>&</sup>lt;sup>2</sup>We write  $\mathcal{V}^*$  to denote the Kleene closure of a set  $\mathcal{V}$ , i.e.,  $\mathcal{V}^* := \bigcup_{n=0}^{\infty} \mathcal{V}^n$ .

$$\mathcal{C}_k := \begin{cases}
\mathcal{C}_{k-1} \cup \{y_k\} & \text{if } \max\{\mathcal{S}(y_k, y_j) : y_j \in \mathcal{C}_{k-1}\} \leq \lambda_1 \\
& \text{and } \mathcal{Q}(x, y_k) \geq \lambda_2, \\
\mathcal{C}_{k-1} & \text{otherwise.} 
\end{cases} \tag{4}$$

until the confidence after k samples,  $\mathcal{F}(\mathcal{C}_k)$ , is  $\geq \lambda_3$  (or some sampling budget  $k_{\max}$  is reached).

As an intuitive, but toy, example, suppose we modeled  $y_k \sim p_{\theta}(y \mid x), k = 1, 2, \dots$  as a Bernoulli process, where each  $y_k$  has the same probability of success p that we assume (albeit unrealistically) that we know. For  $X_{\text{test}}$ , "success" is determined by the admission function,  $A_{\text{test}}$ . The confidence that our current set  $C_k$  contains at least one admissible answer (without rejection) then follows a geometric distribution, Geo(p): all that remains is to compute the minimum number of samples to take such that Eq. (1) is satisfied. This is achieved by taking  $\mathcal{F}(\mathcal{C}_k) = k$  and  $\lambda_3 = \lceil \log(\epsilon) / \log(1-p) \rceil$ .

Of course, in reality we do not know the probability of success p for test examples. Furthermore, the samples  $y_k$  are not independent, and since we are also able to observe their values, better strategies may exist to conditionally estimate  $A(y_k) = 1$ . Therefore, we allow  $\mathcal{F}$  to be any set-based function that we also pair with similarity function S, and sample quality function Q, for handling rejections. Pseudocode is given in Algorithm 1. We derive, calibrate, and test different variations of  $\mathcal{F}$ ,  $\mathcal{S}$ , and  $\mathcal{Q}$ in §5 and §6, respectively. Using  $\lambda = (\lambda_1, \lambda_2, \lambda_3)$ , we write  $\mathcal{C}_{\lambda}(X_{\text{test}})$  to denote the final output set.

#### 4.3 Calibration with Learn Then Test

Let  $\Lambda$  be a finite set of configurations. For example, if searching for a value of  $\lambda = (\lambda_1, \lambda_2, \lambda_3) \in$  $[0,1]^3$ , we might consider the evenly-spaced set  $\Lambda = \{\frac{i}{\kappa} : i = 1, \dots, \kappa\}^3$  for some finite  $\kappa \in \mathbb{N}$ . For each  $\lambda \in \Lambda$ , LTT then requires computing a valid p-value  $p_{\lambda}$ , where  $p_{\lambda}$  is a super-uniform random variable under  $\mathcal{H}_{\lambda}$ . Here, we can obtain valid p-values from the empirical risk on  $\mathcal{D}_{cal}$ ,

$$\widehat{R}_n(\lambda) := \frac{1}{n} \sum_{i=1}^n L_i(\lambda), \quad \text{where } L_i(\lambda) = \mathbf{1} \big\{ \nexists y \in \mathcal{C}_\lambda(X_i) \colon A_i(y) = 1 \big\}, \tag{5}$$

**Lemma 4.1** (Binomial tail bound p-values). Let  $\widehat{R}_n(\lambda)$  be the empirical risk in Eq. (5), and let  $\operatorname{Binom}(n,\epsilon)$  denote a binomial random variable with sample size n and success probability  $\epsilon$ . Then

$$p_{\lambda}^{\mathrm{BT}} := \mathbb{P}(\mathrm{Binom}(n, \epsilon) \leq n\widehat{R}_{n}(\lambda))$$
is a valid p-value for  $\mathcal{H}_{\lambda} \colon \mathbb{E}[L_{\mathrm{test}}(\lambda)] > \epsilon.$  (6)

When paired with any FWER-controlling algorithm  $\mathcal{T}$  at level  $\delta$ , we obtain the set  $\Lambda_{\mathrm{valid}} \subseteq \Lambda$  by selecting all configurations for hypotheses  $\mathcal{H}_{\lambda}$  that are rejected by  $\mathcal{T}(p_{\lambda}^{\mathrm{BT}}: \lambda \in \Lambda)$ . If  $\Lambda_{\mathrm{valid}}$  is empty, then we abstain (i.e., return null). Otherwise, we use the configuration that empirically minimizes a weighted combination of the average final set size (after rejection) as well as the relative number of "excess" samples taken from our model (i.e., how many extra samples our algorithm takes after the first admissible answer has already been surfaced, proportional to the total number of samples). Specifically, let  $S_{\lambda}(x)$  be the total number of samples taken,  $S^*(x)$  be the oracle sample index j of the first admissible generation (where  $A(y_j)=1$ ), and  $C_{\lambda}(x)$  be the final prediction set. Then, reusing  $\mathcal{D}_{\rm cal}$ , we take

$$\hat{\lambda} = \underset{\lambda \in \Lambda_{\text{valid}}}{\operatorname{argmin}} \frac{1}{n} \sum_{i=1}^{n} \left( \rho_1 |\mathcal{C}_{\lambda}(X_i)| + \rho_2 \frac{[S_{\lambda}(X_i) - S^*(X_i)]^+}{S_{\lambda}(X_i)} \right)$$
(7)

where  $\rho_1, \rho_2 \in \mathbb{R}_{>0}$  are hyper-parameters and  $[\cdot]^+ \triangleq \max(\cdot, 0)$ . We choose  $\rho_1 = \rho_2 = 0.5$ . As a consequence of LTT, the chosen  $\hat{\lambda}$  (which is a random variable that depends on  $\mathcal{D}_{cal}$ ) is risk-controlling.

**Theorem 4.2** (Sampling-based LTT). Let  $\hat{\lambda}$  be defined according to Eq. (7). Then the prediction  $C_{\hat{\lambda}}(X_{\text{test}})$  computed by Algorithm 1 satisfies Eq. (1).

**Remark 4.3.** Given a finite  $k_{\text{max}}$ , Algorithm 1 is guaranteed to terminate. Smaller  $k_{\text{max}}$  will, however, shrink the range of achievable  $\epsilon$  (i.e., with  $\hat{\lambda} \neq \text{null}$ ). See Appendix C for additional discussion.

Finally, to efficiently search and test the higher dimensional  $\lambda = (\lambda_1, \lambda_2, \lambda_3)$  that we consider here, we use the recently proposed (FWER-controlling) Pareto Testing procedure from Laufer-Goldshtein et al. [34]. Pareto Testing can be used to exploit structure in  $\Lambda$  by first using a proportion of  $\mathcal{D}_{cal}$  to find  $\Lambda$ 's Pareto-optimal frontier, and then iteratively validate the most empirically promising configurations using Fixed Sequence Testing [20] on the remaining calibration data. See Appendix D for details.

#### Algorithm 2 Conformal component selection

**Definitions:**  $C_{\lambda}$  is a prediction set,  $\mathcal{E}$  is an algorithm for splitting candidates y into components,  $\mathcal{F}^{c}$  is a confidence estimator for individual components,  $\gamma$  is our threshold configuration.

```
1: function SELECT(\mathcal{C}_{\lambda}, \mathcal{E}, \mathcal{F}^{c}, \gamma)
          \mathcal{C}_{\gamma}^{\mathrm{inner}} \leftarrow \{\}
2:
                                                                                                         ▷ Initialize an empty output set.
          for y \in \mathcal{C}_{\lambda} do
3:
                                                                                                            ▶ Iterate over full predictions.
4:
               for e \in \mathcal{E}(y) do
                                                                                                  ▶ Iterate over individual components.
                    5:
                                                                                           ▶ Keep only high-confidence components.
6:
7:
          return \mathcal{C}^{\mathrm{inner}}_{\sim}
```

## 4.4 Conformal selection of individual components

A caveat of language generation tasks is that it is often the case that LM responses can be verbose, and composed of multiple components. We consider a component to be some logically defined subpart of a larger response, such as a series of phrases, sentences, or propositions. For example, in our radiology setting, a report such as "The heart is mildly enlarged. The lungs are clear." can be broken down into two findings, namely, "The heart is mildly enlarged." and "The lungs are clear." While our past guarantees may tell us that admissible generations exist within our sampled prediction sets, they still do not give us any insight into how confident our model is about individual statements within each option. To address this, let  $\mathcal{E} \colon \mathcal{V}^* \to 2^{\mathcal{V}^*}$  be a deterministic function that takes a text string as input, and breaks it down into components. Here, we implement  $\mathcal{E}$  to be a simple sentence splitter. Similar to before, for every input x, we assume access to some component-based admission function  $A^c \colon 2^{\mathcal{Y}} \to \{0,1\}$  that is used to judge response fragments for correctness. For example, A can check if e is entailed by (or exactly matches) another component  $e' \in \mathcal{E}(y^{\mathrm{ref}})$ , where  $y^{\mathrm{ref}}$  is a human reference. Let  $\mathcal{F}^c \colon \mathcal{V}^* \to \mathbb{R}$  be a function that, for any component  $e' \in \mathcal{V}^*$ , gives a confidence score for the event  $A^c(e) = 1$ . We then define the subset of components  $\mathcal{C}^{\mathrm{inner}}_{\gamma} \subseteq 2^{\mathcal{V}^*}$  as

$$C_{\gamma}^{\text{inner}}(x) := \left\{ e \in \bigcup_{y \in \mathcal{C}_{\lambda}(x)} \mathcal{E}(y) \colon \mathcal{F}^{c}(e) \ge \gamma \right\}.$$
 (8)

Again using  $\mathcal{D}_{cal}$ , we seek to calibrate  $\gamma \in \Gamma$ , such that for test pair  $(X_{test}, A_{test})$  and  $\alpha, \delta \in (0, 1)$ ,

$$\mathbb{P}\Big(\mathbb{P}\Big(A_{\text{test}}^{\text{c}}(e) = 1, \forall e \in \mathcal{C}_{\gamma}^{\text{inner}}(X_{\text{test}}) \mid \mathcal{D}_{\text{cal}}\Big) \ge 1 - \alpha\Big) \ge 1 - \delta. \tag{9}$$

The outer and inner probabilities are over the draws of  $\mathcal{D}_{\mathrm{cal}}$  and  $(X_{\mathrm{test}}, A_{\mathrm{test}})$ , respectively. The new parameter  $\alpha$  can be interpreted as the maximum rate of making  $\mathit{any}$  false positive predictions in which we select a component that is not in fact acceptable. Like  $\mathcal{C}_{\lambda}$ , we calibrate  $\mathcal{C}_{\gamma}^{\mathrm{inner}}$  using LTT. In contrast to  $\mathcal{C}_{\lambda}$ , however, we seek to make  $\mathcal{C}_{\gamma}^{\mathrm{inner}}$  as  $\mathit{large}$  as possible. Concretely, let  $L_i^{\mathrm{c}}(\gamma) = 1$  { $\exists e \in \mathcal{C}_{\gamma}^{\mathrm{inner}} : A_i^{\mathrm{c}}(e) = 0$ } and let  $\Gamma_{\mathrm{valid}}$  be the set of non-rejected configurations found by LTT (when using binomial tail p-values,  $p_{\gamma}^{\mathrm{BT}}$ ). During calibration we define  $\mathcal{C}_{\gamma}^{\mathrm{inner}}(X_i)$  using an upper bound to  $\mathcal{C}_{\lambda}(X_i)$ , by simply taking the first  $k_{\mathrm{max}}$  samples,  $\{y_1, \ldots, y_{k_{\mathrm{max}}}\}$ . We then use the configuration that empirically maximizes the average number of confident components (again, while reusing  $\mathcal{D}_{\mathrm{cal}}$ ):

$$\hat{\gamma} = \underset{\gamma \in \Gamma_{\text{valid}}}{\operatorname{argmax}} \frac{1}{n} \sum_{i=1}^{n} |\mathcal{C}_{\gamma}(X_i)|. \tag{10}$$

**Proposition 4.4** (Component-based LTT). Let  $\hat{\gamma}$  be defined according to Eq. (10), where  $\mathcal{C}_{\gamma}(X_i)$  uses  $\mathcal{C}_{\lambda}(X_i) \equiv \{y_1, \dots, y_{k_{\max}}\}$  during calibration. Then the prediction set of components,  $\mathcal{C}_{\hat{\gamma}}(X_{\text{test}})$  computed by Algorithm 2 paired with any  $\mathcal{C}_{\lambda}$  at test time with  $\sup_x |\mathcal{C}_{\lambda}(x)| \leq k_{\max}$  satisfies Eq. (9).

Furthermore, by the union bound, Eq. (1) and Eq. (9) hold simultaneously with probability  $1 - 2\delta$ .

# 5 Experimental setup

In this section, we briefly describe our experimental setup. Appendix F contains additional details.

#### 5.1 Tasks

**Radiology report generation.** As motivated in §1, we apply our method to chest X-ray radiology report generation using the **MIMIC-CXR** [26] dataset. For our LM, we fine-tune an encoder-decoder architecture based on a pretrained ViT [12] image encoder and a GPT2-small [51] text decoder. To judge admission, we use the popular Clinical Efficacy metric [40; 47] to check if the 14 labels predicted by an auxiliary CheXbert [62] model on the generated report exactly match the labels predicted by the same CheXbert model for a reference report from a radiologist. Similarly, a component (here a sentence including a finding) is defined to be admissible if it has a ROUGE-L [37] score  $\geq 0.4$  (picked through empirical validation), when compared to any component directly extracted from the reference.

News summarization. We also apply our method to news article text summarization using the CN-N/DM [19] dataset. For our LM, we finetune a T5-XL [52] model. We define a candidate generation to be admissible if it has a ROUGE-L score higher than 0.35, when compared to all available reference summaries from human annotators. Like MIMIX-CXR, we define a component to be admissible if it has a ROUGE-L score  $\geq 0.4$  when compared to components extracted from human summaries.

**Open-domain question answering.** Finally, we apply our method to open-domain question answering using the **TriviaQA** [28] dataset. For this task, we sample answers from the LLaMA-13B [66] LM in the few-shot setting (k=32), without any additional fine-tuning. Since answers are limited to one or few tokens, a candidate output generation is acceptable only if it exactly matches an annotated reference answer (after minor normalization for removing articles, casing, and punctuation). Furthermore, since the expected answers are short and fairly atomic, we do not evaluate component-level confidence.

## 5.2 Scoring functions

As discussed in §4.2, our method is implementation-agnostic and can support different choices of quality function  $\mathcal Q$ , similarity function  $\mathcal S$ , and set scoring function  $\mathcal F$ . For our purposes, we show that a straightforwar approach is to simply use transformations on the model likelihoods (from token logits). Specifically, we define  $\mathcal Q(x,y)=p_\theta(y\mid x)$  using the likelihood function of the base LM, with length-normalization [76]. We use ROUGE-L for  $\mathcal S$ . For  $\mathcal F$ , we experiment with the following variants:

- FIRST-K. As a baseline, we score a set by its size,  $\mathcal{F}_{FIRST-K}(\mathcal{C}) = |\mathcal{C}|$ , and do not use rejection. This corresponds to the number of samples taken, and follows the intuition from our toy example in §4.2.
- MAX. The  $\mathcal{F}_{\text{MAX}}$  scoring function stems from the intuition that a set is only as good as its best element, and defines  $\mathcal{F}_{\text{MAX}}(\mathcal{C}) = \max\{\mathcal{Q}(y) \colon y \in \mathcal{C}\}.$
- SUM. Alternatively, we also use the sum of item-level scores:  $\mathcal{F}_{\text{SUM}}(\mathcal{C}) = \sum_{y \in C} \mathcal{Q}(y)$ .

#### 5.3 Metrics

Our main motivation is to produce valid confidence sets that are also precise. To reflect this, we measure both the **loss** of our sets (which is guaranteed to satisfy our prescribed limits), as well as both (a) the **relative number of "excess" samples** taken from our model (including rejected samples, see also Eq. (7)), and (b) the ultimate **output size** of the prediction set (after rejection). Both metrics are important, as over-sampling wastes computational budget (or expensive API calls), while large output sets can be unwieldy to use and overall less helpful as an uncertainty quantification tool. We measure results and compute the AUC over the range of achievable  $\epsilon$  or  $\alpha$  (using a **fixed**  $\delta = 0.05$ ), excluding trivial values (e.g., that a policy that always returns the first generation would satisfy).

## 6 Experimental results

We now present our main results. In all plots, solid lines give the mean over 100 trials and shaded regions show +/- the standard deviation. Additional experimental results are reported in Appendix G.

**Validity of conformal sampling with rejection.** As per Theorem 4.2, we observe in Figure 2 that our conformal sampling approach is valid, as the average set loss often matches but never exceeds the

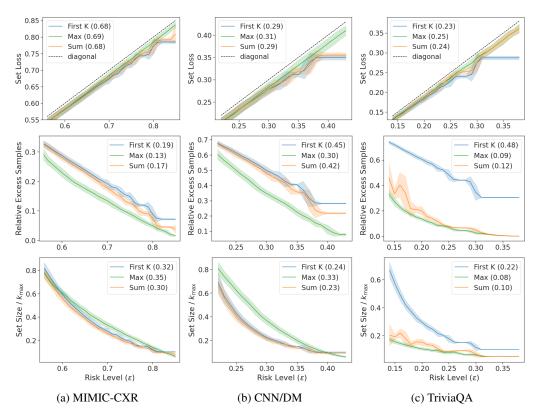


Figure 2: Conformal sampling results for  $C_{\lambda}$  a function of  $\epsilon$ . We report the loss, relative excess samples, and overall size (normalized by  $k_{\text{max}}$ ). We also report the AUC over achieved/non-trivial  $\epsilon$ .

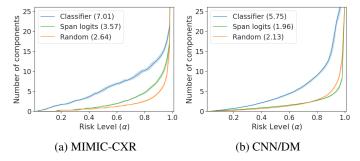


Figure 3: Conformal component selection results for  $C_{\gamma}^{\text{inner}}$  as a function of  $\alpha$ . We report the number of components identified in  $C_{\gamma}^{\text{inner}}$ , which we want to maximize. We also report the AUC over  $\alpha$ .

target risk level. Methods that have access to the model logits (namely MAX and SUM) are close to the diagonal line, indicating that they are not overly conservative.

**Prediction efficiency.** The likelihood-based approaches outperform the uniform FIRST-K baseline across all three tasks. For example, as Figure 2c shows, the AUC of expected set size of MAX and SUM are both less than half the AUC of FIRST-K in the QA task. In tasks with longer output texts, FIRST-K produces competitive set sizes across all achievable  $\epsilon$ . However, it is being overly conservative on easy examples at the expense of hard ones. This is revealed when plotting the relative number of excess samples, where the MAX scoring function largely outperforms SUM and FIRST-K.

**Individual components.** We evaluate two scoring functions  $\mathcal{F}^c$  to apply our conformal component selection method. A first method SPAN-LOGITS extracts the likelihood of a candidate component, as produced by the language model. Since those likelihoods are conditioned on previous context, this scoring function may underestimate the score of a correct component if it follows an incorrect

component. Instead, we use an application-specific CLASSIFIER to assign a conformity score to each component. We compare these methods to a RANDOM baseline which attributes a random score to any (x, e) pair. Figure 3 shows that by modeling components independently, we produce more effective (larger) sets. We include qualitative results in Appendix H.

### 7 Conclusion

Reliably using language models (LMs) in real-world tasks inevitably requires meaningful uncertainty quantification. In this paper, we introduced a novel approach to conformal prediction that allows a user to sample prediction sets from generative LMs with infinite, combinatorial output spaces, while retaining desirable statistical guarantees. Our method bridges the gap between standard conformal prediction and LM inference techniques by calibrating a stopping rule for an algorithm that iteratively grows an output prediction set by sampling new generations (with rejection). Moreover, we provide a method for separately identifying answer components that we are more confident are accurate. This can help users better understand the quality of LM answers, including which parts may be incorrect (and vice versa) within a larger, verbose output. Finally, we demonstrate our method on three popular LM applications. Compared to common practices (e.g., first k), we obtain more efficient prediction sets, both in terms of size and samples required, leading to more effective outputs that are also less costly to obtain.

#### References

- [1] Anastasios N. Angelopoulos and Stephen Bates. A gentle introduction to conformal prediction and distribution-free uncertainty quantification, 2022.
- [2] Anastasios N. Angelopoulos, Stephen Bates, Adam Fisch, Lihua Lei, and Tal Schuster. Conformal risk control, 2023.
- [3] Anastasios Nikolas Angelopoulos, Stephen Bates, Emmanuel J. Candès, Michael I. Jordan, and Lihua Lei. Learn then test: Calibrating predictive algorithms to achieve risk control. *ArXiv* preprint: 2110.01052, 2021.
- [4] Anastasios Nikolas Angelopoulos, Stephen Bates, Jitendra Malik, and Michael I. Jordan. Uncertainty sets for image classifiers using conformal prediction. In *International Conference on Learning Representations (ICLR)*, 2021.
- [5] Rina Foygel Barber, Emmanuel J Candes, Aaditya Ramdas, and Ryan J Tibshirani. Predictive inference with the jackknife+. *The Annals of Statistics*, 49(1):486–507, 2021.
- [6] Stephen Bates, Anastasios Nikolas Angelopoulos, Lihua Lei, Jitendra Malik, and Michael I. Jordan. Distribution free, risk controlling prediction sets. *ArXiv preprint: 2101.02703*, 2020.
- [7] Bernd Bohnet, Vinh Q. Tran, Pat Verga, Roee Aharoni, Daniel Andor, Livio Baldini Soares, Massimiliano Ciaramita, Jacob Eisenstein, Kuzman Ganchev, Jonathan Herzig, Kai Hui, Tom Kwiatkowski, Ji Ma, Jianmo Ni, Lierni Sestorain Saralegui, Tal Schuster, William W. Cohen, Michael Collins, Dipanjan Das, Donald Metzler, Slav Petrov, and Kellie Webster. Attributed question answering: Evaluation and modeling for attributed large language models, 2023.
- [8] Samuel R. Bowman, Gabor Angeli, Christopher Potts, and Christopher D. Manning. A large annotated corpus for learning natural language inference. In *Proceedings of the 2015 Conference on Empirical Methods in Natural Language Processing*, pages 632–642, Lisbon, Portugal, September 2015. Association for Computational Linguistics. doi: 10.18653/v1/D15-1075. URL https://aclanthology.org/D15-1075.
- [9] Maxime Cauchois, Suyash Gupta, Alnur Ali, and John Duchi. Predictive inference with weak supervision, 2022.
- [10] Shrey Desai and Greg Durrett. Calibration of pre-trained transformers. In *Proceedings of the 2020 Conference on Empirical Methods in Natural Language Processing (EMNLP)*, pages 295–302, Online, November 2020. Association for Computational Linguistics. doi: 10.18653/v1/2020.emnlp-main.21. URL https://aclanthology.org/2020.emnlp-main.21.

- [11] Neil Dey, Jing Ding, Jack Ferrell, Carolina Kapper, Maxwell Lovig, Emiliano Planchon, and Jonathan P. Williams. Conformal prediction for text infilling and part-of-speech prediction. *The New England Journal of Statistics in Data Science*, 1(1):69–83, 2022. ISSN 2693-7166. doi: 10.51387/22-NEJSDS8.
- [12] Alexey Dosovitskiy, Lucas Beyer, Alexander Kolesnikov, Dirk Weissenborn, Xiaohua Zhai, Thomas Unterthiner, Mostafa Dehghani, Matthias Minderer, Georg Heigold, Sylvain Gelly, Jakob Uszkoreit, and Neil Houlsby. An image is worth 16x16 words: Transformers for image recognition at scale, 2021.
- [13] Alexander Fabbri, Chien-Sheng Wu, Wenhao Liu, and Caiming Xiong. QAFactEval: Improved QA-based factual consistency evaluation for summarization. In *Proceedings of the 2022 Conference of the North American Chapter of the Association for Computational Linguistics: Human Language Technologies*, pages 2587–2601, Seattle, United States, July 2022. Association for Computational Linguistics. doi: 10.18653/v1/2022.naacl-main.187. URL https://aclanthology.org/2022.naacl-main.187.
- [14] Adam Fisch, Tal Schuster, Tommi Jaakkola, and Regina Barzilay. Efficient conformal prediction via cascaded inference with expanded admission. In *International Conference on Learning Representations (ICLR)*, 2021.
- [15] Adam Fisch, Tal Schuster, Tommi Jaakkola, and Regina Barzilay. Few-shot conformal prediction with auxiliary tasks. In *International Conference on Machine Learning (ICML)*, 2021.
- [16] Adam Fisch, Tal Schuster, Tommi Jaakkola, and Regina Barzilay. Conformal prediction sets with limited false positives. In *International Conference on Machine Learning (ICML)*, 2022.
- [17] Samuel Gehman, Suchin Gururangan, Maarten Sap, Yejin Choi, and Noah A. Smith. Real-ToxicityPrompts: Evaluating neural toxic degeneration in language models. In *Findings of the Association for Computational Linguistics: EMNLP 2020*, pages 3356–3369, Online, November 2020. Association for Computational Linguistics. doi: 10.18653/v1/2020.findings-emnlp.301. URL https://aclanthology.org/2020.findings-emnlp.301.
- [18] Chirag Gupta, Aleksandr Podkopaev, and Aaditya Ramdas. Distribution-free binary classification: prediction sets, confidence intervals and calibration. In *Advances in Neural Information Processing Systems (NeurIPS)*, 2020.
- [19] Karl Moritz Hermann, Tomas Kocisky, Edward Grefenstette, Lasse Espeholt, Will Kay, Mustafa Suleyman, and Phil Blunsom. Teaching machines to read and comprehend. In C. Cortes, N. Lawrence, D. Lee, M. Sugiyama, and R. Garnett, editors, Advances in Neural Information Processing Systems, volume 28. Curran Associates, Inc., 2015. URL https://proceedings.neurips.cc/paper/2015/file/afdec7005cc9f14302cd0474fd0f3c96-Paper.pdf.
- [20] Sture Holm. A simple sequentially rejective multiple test procedure. *Scandinavian journal of statistics*, pages 65–70, 1979.
- [21] Ari Holtzman, Jan Buys, Li Du, Maxwell Forbes, and Yejin Choi. The curious case of neural text degeneration. In *International Conference on Learning Representations (ICLR)*, 2020.
- [22] Or Honovich, Roee Aharoni, Jonathan Herzig, Hagai Taitelbaum, Doron Kukliansy, Vered Cohen, Thomas Scialom, Idan Szpektor, Avinatan Hassidim, and Yossi Matias. TRUE: Reevaluating factual consistency evaluation. In *Proceedings of the Second DialDoc Workshop on Document-grounded Dialogue and Conversational Question Answering*, pages 161–175, Dublin, Ireland, May 2022. Association for Computational Linguistics. doi: 10.18653/v1/2022. dialdoc-1.19. URL https://aclanthology.org/2022.dialdoc-1.19.
- [23] Eliahu Horwitz and Yedid Hoshen. Conffusion: Confidence intervals for diffusion models. 2022.
- [24] Dongfu Jiang, Bill Yuchen Lin, and Xiang Ren. Pairreranker: Pairwise reranking for natural language generation, 2022.

- [25] Zhengbao Jiang, Jun Araki, Haibo Ding, and Graham Neubig. How can we know when language models know? on the calibration of language models for question answering. *Transactions of the Association for Computational Linguistics*, 9:962–977, 2021. doi: 10.1162/tacl\_a\_00407. URL https://aclanthology.org/2021.tacl-1.57.
- [26] Alistair EW Johnson, Tom J Pollard, Nathaniel R Greenbaum, Matthew P Lungren, Chihying Deng, Yifan Peng, Zhiyong Lu, Roger G Mark, Seth J Berkowitz, and Steven Horng. Mimic-cxr-jpg, a large publicly available database of labeled chest radiographs. *arXiv* preprint arXiv:1901.07042, 2019.
- [27] Erik Jones and Jacob Steinhardt. Capturing failures of large language models via human cognitive biases. In Alice H. Oh, Alekh Agarwal, Danielle Belgrave, and Kyunghyun Cho, editors, *Advances in Neural Information Processing Systems*, 2022. URL https://openreview.net/forum?id=fcO9Cgn-X-R.
- [28] Mandar Joshi, Eunsol Choi, Daniel S. Weld, and Luke Zettlemoyer. Triviaqa: A large scale distantly supervised challenge dataset for reading comprehension, 2017.
- [29] Saurav Kadavath, Tom Conerly, Amanda Askell, Tom Henighan, Dawn Drain, Ethan Perez, Nicholas Schiefer, Zac Hatfield-Dodds, Nova DasSarma, Eli Tran-Johnson, Scott Johnston, Sheer El-Showk, Andy Jones, Nelson Elhage, Tristan Hume, Anna Chen, Yuntao Bai, Sam Bowman, Stanislav Fort, Deep Ganguli, Danny Hernandez, Josh Jacobson, Jackson Kernion, Shauna Kravec, Liane Lovitt, Kamal Ndousse, Catherine Olsson, Sam Ringer, Dario Amodei, Tom Brown, Jack Clark, Nicholas Joseph, Ben Mann, Sam McCandlish, Chris Olah, and Jared Kaplan. Language models (mostly) know what they know. 2022.
- [30] Tushar Khot, Ashish Sabharwal, and Peter Clark. Scitail: A textual entailment dataset from science question answering. In *AAAI Conference on Artificial Intelligence*, 2018.
- [31] Kalpesh Krishna, Aurko Roy, and Mohit Iyyer. Hurdles to progress in long-form question answering. In *Proceedings of the 2021 Conference of the North American Chapter of the Association for Computational Linguistics: Human Language Technologies*, pages 4940–4957, Online, June 2021. Association for Computational Linguistics. doi: 10.18653/v1/2021.naacl-main.393. URL https://aclanthology.org/2021.naacl-main.393.
- [32] Lorenz Kuhn, Yarin Gal, and Sebastian Farquhar. Semantic uncertainty: Linguistic invariances for uncertainty estimation in natural language generation. In *The Eleventh International Conference on Learning Representations*, 2023. URL https://openreview.net/forum?id=VD-AYtPOdve.
- [33] Philippe Laban, Tobias Schnabel, Paul N. Bennett, and Marti A. Hearst. SummaC: Re-visiting NLI-based models for inconsistency detection in summarization. *Transactions of the Association for Computational Linguistics*, 10:163–177, 2022. doi: 10.1162/tacl\_a\_00453. URL https://aclanthology.org/2022.tacl-1.10.
- [34] Bracha Laufer-Goldshtein, Adam Fisch, Regina Barzilay, and Tommi S. Jaakkola. Efficiently controlling multiple risks with pareto testing. In *The Eleventh International Conference on Learning Representations*, 2023. URL https://openreview.net/forum?id=cyg2YXn\_BqF.
- [35] Jing Lei, James Robins, and Larry Wasserman. Distribution-free prediction sets. *Journal of the American Statistical Association*, 108(501):278–287, 2013.
- [36] Jing Lei, Max G'Sell, Alessandro Rinaldo, Ryan J. Tibshirani, and Larry Wasserman. Distribution-free predictive inference for regression. *Journal of the American Statistical Association*, 113(523):1094–1111, 2018.
- [37] Chin-Yew Lin. ROUGE: A package for automatic evaluation of summaries. In *Text Summarization Branches Out*, pages 74–81, Barcelona, Spain, July 2004. Association for Computational Linguistics. URL https://aclanthology.org/W04-1013.

- [38] Stephanie Lin, Jacob Hilton, and Owain Evans. TruthfulQA: Measuring how models mimic human falsehoods. In *Proceedings of the 60th Annual Meeting of the Association for Computational Linguistics (Volume 1: Long Papers)*, pages 3214–3252, Dublin, Ireland, May 2022. Association for Computational Linguistics. doi: 10.18653/v1/2022.acl-long.229. URL https://aclanthology.org/2022.acl-long.229.
- [39] Stephanie C. Lin, Jacob Hilton, and Owain Evans. Teaching models to express their uncertainty in words. ArXiv, abs/2205.14334, 2022.
- [40] Guanxiong Liu, Tzu-Ming Harry Hsu, Matthew McDermott, Willie Boag, Wei-Hung Weng, Peter Szolovits, and Marzyeh Ghassemi. Clinically accurate chest x-ray report generation. In *Machine Learning for Healthcare Conference*, pages 249–269. PMLR, 2019.
- [41] Nelson F. Liu, Tianyi Zhang, and Percy Liang. Evaluating verifiability in generative search engines, 2023.
- [42] Alex Mallen, Akari Asai, Victor Zhong, Rajarshi Das, Hannaneh Hajishirzi, and Daniel Khashabi. When not to trust language models: Investigating effectiveness and limitations of parametric and non-parametric memories. *arXiv* preprint, 2022.
- [43] Mengqi Miao, Fandong Meng, Yijin Liu, Xiao-Hua Zhou, and Jie Zhou. Prevent the language model from being overconfident in neural machine translation. 2021.
- [44] Sabrina J. Mielke, Arthur Szlam, Emily Dinan, and Y-Lan Boureau. Reducing conversational agents' overconfidence through linguistic calibration. *Transactions of the Association for Computational Linguistics*, 10:857–872, 2022. doi: 10.1162/tacl\_a\_00494. URL https://aclanthology.org/2022.tacl-1.50.
- [45] Eric Mitchell, Joseph Noh, Siyan Li, Will Armstrong, Ananth Agarwal, Patrick Liu, Chelsea Finn, and Christopher Manning. Enhancing self-consistency and performance of pre-trained language models through natural language inference. In *Proceedings of the 2022 Conference on Empirical Methods in Natural Language Processing*, pages 1754–1768, Abu Dhabi, United Arab Emirates, December 2022. Association for Computational Linguistics. URL https://aclanthology.org/2022.emnlp-main.115.
- [46] Yasuhide Miura, Yuhao Zhang, Emily Bao Tsai, Curtis P. Langlotz, and Dan Jurafsky. Improving factual completeness and consistency of image-to-text radiology report generation, 2021.
- [47] Aaron Nicolson, Jason Dowling, and Bevan Koopman. Improving chest x-ray report generation by leveraging warm-starting, 2022.
- [48] OpenAI. Gpt-4 technical report. 2023.
- [49] Harris Papadopoulos. Inductive conformal prediction: Theory and application to neural networks. In *Tools in Artificial Intelligence*, chapter 18. IntechOpen, Rijeka, 2008.
- [50] Harris Papadopoulos, Kostas Proedrou, Volodya Vovk, and Alex Gammerman. Inductive confidence machines for regression. In *European Conference on Machine Learning*, pages 345–356. Springer, 2002.
- [51] Alec Radford, Jeffrey Wu, Rewon Child, David Luan, Dario Amodei, Ilya Sutskever, et al. Language models are unsupervised multitask learners. *OpenAI blog*, 1(8):9, 2019.
- [52] Colin Raffel, Noam Shazeer, Adam Roberts, Katherine Lee, Sharan Narang, Michael Matena, Yanqi Zhou, Wei Li, and Peter J. Liu. Exploring the limits of transfer learning with a unified text-to-text transformer. 2020.
- [53] Maribeth Rauh, John Mellor, Jonathan Uesato, Po-Sen Huang, Johannes Welbl, Laura Weidinger, Sumanth Dathathri, Amelia Glaese, Geoffrey Irving, Iason Gabriel, William Isaac, and Lisa Anne Hendricks. Characteristics of harmful text: Towards rigorous benchmarking of language models, 2022.
- [54] Shauli Ravfogel, Yoav Goldberg, and Jacob Goldberger. Conformal nucleus sampling. 2023.

- [55] Yaniv Romano, Evan Patterson, and Emmanuel Candès. Conformalized quantile regression. In *Advances in Neural Information Processing Systems (NeurIPS)*, 2019.
- [56] Tal Schuster, Adam Fisch, and Regina Barzilay. Get your vitamin C! robust fact verification with contrastive evidence. In *Proceedings of the 2021 Conference of the North American Chapter of the Association for Computational Linguistics: Human Language Technologies*, pages 624–643, Online, June 2021. Association for Computational Linguistics. doi: 10.18653/v1/2021. naacl-main.52. URL https://aclanthology.org/2021.naacl-main.52.
- [57] Tal Schuster, Adam Fisch, Tommi Jaakkola, and Regina Barzilay. Consistent accelerated inference via confident adaptive transformers. In *Proceedings of the 2021 Conference on Empirical Methods in Natural Language Processing*, pages 4962–4979, Online and Punta Cana, Dominican Republic, November 2021. Association for Computational Linguistics. doi: 10.18653/v1/2021. emnlp-main.406. URL https://aclanthology.org/2021.emnlp-main.406.
- [58] Tal Schuster, Sihao Chen, Senaka Buthpitiya, Alex Fabrikant, and Donald Metzler. Stretching sentence-pair NLI models to reason over long documents and clusters. In *Findings of the Association for Computational Linguistics: EMNLP 2022*, pages 394–412, Abu Dhabi, United Arab Emirates, December 2022. Association for Computational Linguistics. URL https://aclanthology.org/2022.findings-emnlp.28.
- [59] Tal Schuster, Adam Fisch, Jai Gupta, Mostafa Dehghani, Dara Bahri, Vinh Q. Tran, Yi Tay, and Donald Metzler. Confident adaptive language modeling. In *Advances in Neural Information Processing Systems*, 2022. URL https://openreview.net/forum?id=uLYc4L3C81A.
- [60] Abigail See, Peter J. Liu, and Christopher D. Manning. Get to the point: Summarization with pointer-generator networks. *CoRR*, abs/1704.04368, 2017. URL http://arxiv.org/abs/1704.04368.
- [61] Noam Shazeer and Mitchell Stern. Adafactor: Adaptive learning rates with sublinear memory cost, 2018.
- [62] Akshay Smit, Saahil Jain, Pranav Rajpurkar, Anuj Pareek, Andrew Y. Ng, and Matthew P. Lungren. Chexbert: Combining automatic labelers and expert annotations for accurate radiology report labeling using bert, 2020.
- [63] Aarohi Srivastava, Abhinav Rastogi, Abhishek Rao, Abu Awal Md Shoeb, Abubakar Abid, Adam Fisch, Adam R. Brown, Adam Santoro, Aditya Gupta, Adrià Garriga-Alonso, and et al. Beyond the imitation game: Quantifying and extrapolating the capabilities of language models, 2022.
- [64] Jacopo Teneggi, Matthew Tivnan, J. Webster Stayman, and Jeremias Sulam. How to trust your diffusion model: A convex optimization approach to conformal risk control. *ArXiv*, abs/2302.03791, 2023.
- [65] James Thorne, Andreas Vlachos, Christos Christodoulopoulos, and Arpit Mittal. FEVER: a large-scale dataset for fact extraction and VERification. In *Proceedings of the 2018 Conference of the North American Chapter of the Association for Computational Linguistics: Human Language Technologies, Volume 1 (Long Papers)*, pages 809–819, New Orleans, Louisiana, June 2018. Association for Computational Linguistics. doi: 10.18653/v1/N18-1074. URL https://aclanthology.org/N18-1074.
- [66] Hugo Touvron, Thibaut Lavril, Gautier Izacard, Xavier Martinet, Marie-Anne Lachaux, Timo-thée Lacroix, Baptiste Rozière, Naman Goyal, Eric Hambro, Faisal Azhar, Aurelien Rodriguez, Armand Joulin, Edouard Grave, and Guillaume Lample. Llama: Open and efficient foundation language models, 2023.
- [67] Helena Vasconcelos, Gagan Bansal, Adam Fourney, Q. Vera Liao, and Jennifer Wortman Vaughan. Generation probabilities are not enough: Exploring the effectiveness of uncertainty highlighting in ai-powered code completions. 2023.
- [68] Vladimir Vovk. On-line confidence machines are well-calibrated. In *The 43rd Annual IEEE Symposium on Foundations of Computer Science.*, 2002.

- [69] Vladimir Vovk, Alex Gammerman, and Glenn Shafer. *Algorithmic Learning in a Random World*. Springer-Verlag, Berlin, Heidelberg, 2005.
- [70] Vladimir Vovk, Ivan Petej, and Valentina Fedorova. Large-scale probabilistic predictors with and without guarantees of validity. In Advances in Neural Information Processing Systems (NeurIPS), 2015.
- [71] Vladimir Vovk, Jieli Shen, Valery Manokhin, and Min-ge Xie. Nonparametric predictive distributions based on conformal prediction. In Proceedings of the Sixth Workshop on Conformal and Probabilistic Prediction and Applications, 2017.
- [72] Xuezhi Wang, Jason Wei, Dale Schuurmans, Quoc V Le, Ed H. Chi, Sharan Narang, Aakanksha Chowdhery, and Denny Zhou. Self-consistency improves chain of thought reasoning in language models. In *The Eleventh International Conference on Learning Representations*, 2023. URL https://openreview.net/forum?id=1PL1NIMMrw.
- [73] Johannes Welbl, Amelia Glaese, Jonathan Uesato, Sumanth Dathathri, John F. J. Mellor, Lisa Anne Hendricks, Kirsty Anderson, Pushmeet Kohli, Ben Coppin, and Po-Sen Huang. Challenges in detoxifying language models. ArXiv, abs/2109.07445, 2021.
- [74] Adina Williams, Nikita Nangia, and Samuel Bowman. A broad-coverage challenge corpus for sentence understanding through inference. In *Proceedings of the 2018 Conference of the North American Chapter of the Association for Computational Linguistics: Human Language Technologies, Volume 1 (Long Papers)*, pages 1112–1122, New Orleans, Louisiana, June 2018. Association for Computational Linguistics. doi: 10.18653/v1/N18-1101. URL https://aclanthology.org/N18-1101.
- [75] Thomas Wolf, Lysandre Debut, Victor Sanh, Julien Chaumond, Clement Delangue, Anthony Moi, Pierric Cistac, Tim Rault, R'emi Louf, Morgan Funtowicz, and Jamie Brew. Huggingface's transformers: State-of-the-art natural language processing. *ArXiv preprint:* 1910.03771, 2019.
- [76] Yonghui Wu, Mike Schuster, Zhifeng Chen, Quoc V Le, Mohammad Norouzi, Wolfgang Macherey, Maxim Krikun, Yuan Cao, Qin Gao, Klaus Macherey, et al. Google's neural machine translation system: Bridging the gap between human and machine translation. *arXiv preprint arXiv:1609.08144*, 2016.
- [77] Xiang Yue, Boshi Wang, Kai Zhang, Ziru Chen, Yu Su, and Huan Sun. Automatic evaluation of attribution by large language models. *arXiv preprint arXiv:2305.06311*, 2023.
- [78] Polina Zablotskaia, Du Phan, Joshua Maynez, Shashi Narayan, Jie Ren, and Jeremiah Liu. On uncertainty calibration and selective generation in probabilistic neural summarization: A benchmark study. 2023.
- [79] Yuan Zhang, Jason Baldridge, and Luheng He. PAWS: Paraphrase adversaries from word scrambling. In *Proceedings of the 2019 Conference of the North American Chapter of the Association for Computational Linguistics: Human Language Technologies, Volume 1 (Long and Short Papers)*, pages 1298–1308, Minneapolis, Minnesota, June 2019. Association for Computational Linguistics. doi: 10.18653/v1/N19-1131. URL https://aclanthology.org/N19-1131.
- [80] Kaitlyn Zhou, Dan Jurafsky, and Tatsunori Hashimoto. Navigating the grey area: Expressions of overconfidence and uncertainty in language models. *ArXiv*, abs/2302.13439, 2023.

# A Limitations and broader impact

Our work aims to provide rigorous, yet useful, uncertainty estimates for language models. This has important implications for the safety and reliability of deployed models that make decisions with real consequences. At the same time, definite limitations do exist for the algorithms presented here, in particular (1) the assumption of i.i.d. data, (2) an appropriate admission function A, and (3) having resulting  $\mathcal{C}_{\lambda}$  that are not too large or expensive to obtain (e.g., requiring many samples). In the same vein, if  $k_{\max}$ , the maximum number of samples drawn, is too low, then many levels of  $\epsilon$  will be unattainable, and the method will fail to find a valid configuration (it will return null). Finally, it is important to emphasize that the guarantees presented here are probabilistic in nature—and also do not necessarily hold when conditioned on a particular type of input. While setting  $\delta$  and  $\epsilon$  to low values is possible and decreases the changes of failures, it will also make the algorithm more conservative and potentially less useful. The admission function A also requires careful construction. Nevertheless, these results can be improved by (1) plugging in better language models, (2) using higher signal confidence metrics (e.g., as opposed to raw logits), and (3) obtaining larger samples  $\mathcal{D}_{\operatorname{cal}}$  for calibration.

## **B** Proofs

#### B.1 Proof of Lemma 4.1

*Proof.* Let  $X = \operatorname{Binom}(n, \epsilon)$  and  $Y = n\hat{R}_n(\lambda)$ . Under  $\mathcal{H}_{\lambda}$ ,  $n\hat{R}_n(\lambda)$  stochastically dominates  $\operatorname{Binom}(n, \epsilon)$ , i.e.,  $F_X(u) \geq F_Y(u) \ \forall u$ . Let  $Z = p_{\lambda}^{\operatorname{BT}} = F_X(Y)$ . Then

$$\mathbb{P}(Z \le z) = \mathbb{P}(F_X(Y) \le z) \tag{11}$$

$$\leq \mathbb{P}(F_Y(Y) \leq z) \tag{12}$$

$$= \mathbb{P}(Y \le F_V^{-1}(z)) \tag{13}$$

$$= F_Y F_Y^{-1}(z) (14)$$

$$=z. (15)$$

Therefore since  $p_{\lambda}^{\rm BT}$  is super-uniform, it is a valid p-value.

#### **B.2** Proof of Theorem 4.2

*Proof.* Since sampling is performed independently for each (i.i.d.) input prompt  $X_i$  and admission function  $A_i$ ,  $L_i(\lambda)$  are also i.i.d. According to Lemma 4.1,  $p_{\lambda}^{\rm BT}$  is super-uniform under  $\mathcal{H}_{\lambda} \colon \mathbb{E}[L_{\rm test}(\lambda)] > \epsilon$ . Given  $\mathcal{T}$ , a FWER-controlling algorithm at level  $\delta$ , we can apply Theorem 3.2 to identify  $\Lambda_{\rm valid}$  such that

$$\mathbb{P}\left(\sup_{\lambda \in \Lambda_{\text{valid}}} \mathbb{E}[L_{\text{test}}(\lambda) \mid \mathcal{D}_{\text{cal}}] \le \epsilon\right) \ge 1 - \delta. \tag{16}$$

i.e.

$$\mathbb{P}\Big(\inf_{\lambda \in \Lambda_{\text{valid}}} \mathbb{P}\Big(\exists y \in \mathcal{C}_{\lambda}(X_{\text{test}}) \colon A_{\text{test}}(y) = 1 \mid \mathcal{D}_{\text{cal}}\Big) \ge 1 - \epsilon\Big) \ge 1 - \delta. \tag{17}$$

Therefore, Equation 1 holds for any  $\lambda \in \Lambda_{\text{valid}}$ . In particular, it holds for

$$\hat{\lambda} = \underset{\lambda \in \Lambda_{\text{valid}}}{\operatorname{argmin}} \ \frac{1}{n} \sum_{i=1}^{n} |\mathcal{C}_{\lambda}(X_i)|. \tag{18}$$

#### **B.3** Proof of Proposition 4.4

Proof. Let

$$\bar{L}^{c}(\gamma) = \mathbf{1} \left\{ \exists e \in \bigcup_{i=1}^{y_{k_{\max}}} y_i \colon A^{c}(e) = 0 \right\}$$
 (19)

16

Since  $C_{\lambda}(x) \subseteq \{y_1, \dots, y_{k_{\max}}\}$  for any  $\lambda$  by definition, we have  $\bar{L}^c(\gamma) \geq L^c(\gamma)$  for all  $\gamma$ . This implies that for any choice of  $\mathcal{D}_{\operatorname{cal}}$ 

$$\mathbb{E}[\bar{L}_{\text{test}}^{\text{c}}(\hat{\gamma}) \mid \mathcal{D}_{\text{cal}}] \ge \mathbb{E}[L_{\text{test}}^{\text{c}}(\hat{\gamma}) \mid \mathcal{D}_{\text{cal}}]. \tag{20}$$

Similar to the proof of Theorem 4.2, since  $\bar{L}(\gamma)$  is also binary, we can use Lemma 4.1 to show that  $p_{\gamma}^{\text{BT}}$  is a valid p-value, and apply LTT to show that the left hand side is  $\leq \alpha$  w.p.  $\geq 1 - \delta$ .

# C Effects of truncated sampling

To be useful, it is critical to ensure that our sampling algorithm terminates in a reasonable number of steps. For this reason, we use  $k_{\max}$  as a hard stop on the total number of samples we take from  $p_{\theta}(y \mid x)$ . Naturally, this also effects the achievable coverage that we can guarantee, as certain LMs may require more than  $k_{\max}$  samples to get a correct response for certain input examples. For each  $k_{\max}$  there is therefore a band of achievable (non-trivial)  $\epsilon$ , that ranges from the error rate at first-1 to the error rate at first- $k_{\max}$  (where first-k denotes the strategy of always taking the first k samples for a fixed k). In our experiments, we set  $k_{\max} = 20$ , although the best practice is to empirically choose  $k_{\max}$  using a development set along with an idea for how many samples one is willing to take in the worst case.

# **D** Pareto testing

We briefly review the Pareto Testing method introduced by [34]. Pareto Testing is a computationally and statistically efficient procedure that improves Fixed Sequence Testing [3; 20], a common FWER-controlling procedure, by optimizing the ordering of configurations to test. At a high level, the method consists of two stages. In the first stage, Pareto Testing solves an unconstrained, multi-objective optimization problem in order to recover an approximate set of Pareto-optimal configurations, i.e., settings for which no other configuration exists that is uniformly better in all respects. Some of these objective are meant to be constrained (e.g., controlled to be  $\leq \epsilon$ ), which others are meant to be optimized. This can be done with multidimensional configurations, such as the ones we consider in this paper, i.e.,  $\lambda = (\lambda_1, \lambda_2, \lambda_3)$ . The Pareto frontier is then ordered by increasing empirical risk over the objectives that are to be controlled. Then, in the second stage, Pareto Testing performs Fixed Sequence Testing over the recovered, ordered set. This controls the FWER at level  $\delta$ . In our case, the objectives we care about are the controlled losses  $L(\lambda)$  or  $L^c(\gamma)$ , and then a single cumulative, free objective consisting of an even combination of the ultimate output size of the prediction set  $\mathcal{C}_{\lambda}$ , plus the relative number of "excess" samples required to construct  $\mathcal{C}_{\lambda}$ .

## **E** Admission functions

Note that, as briefly discussed in §4.1,  $\hat{\lambda}$  is also valid if a conservative, "approximate" admission function  $\bar{A}_i$  is used in place of a "complete"  $A_i$  during calibration.

**Corollary E.1** (Conservative sampling-based LTT). Suppose that over  $\mathcal{D}_{cal}$  we let  $L_i(\lambda) = \mathbf{1}\{\nexists y \in \mathcal{C}_{\lambda}(X_i) \colon \bar{A}_i(y) = 1\}$  where  $\bar{A}(y) \leq A(y)$ ,  $\forall y \in \mathcal{V}^*$ . Then  $\mathcal{C}_{\hat{\lambda}}(X_{test})$  still satisfies Eq. (1).

*Proof.* The following proof is analogous to that of Propostion 4.4. Let

$$\bar{L}(\lambda) = \mathbf{1}\{ \nexists y \in \mathcal{C}_{\lambda}(x) \colon \bar{A} = 1 \}$$
 (21)

For all  $y \in \mathcal{V}^*$ , we have  $\bar{A}_{\text{test}}(y) = 1 \Longrightarrow A_{\text{test}}(y) = 1$ , which implies that  $\bar{L}(\lambda) \geq L(\lambda)$  for all  $\lambda$ . This implies that for any choice of  $\mathcal{D}_{\text{cal}}$ 

$$\mathbb{E}[\bar{L}_{\text{test}}(\hat{\lambda} \mid \mathcal{D}_{\text{cal}})] \ge \mathbb{E}[L_{\text{test}}(\hat{\lambda} \mid \mathcal{D}_{\text{cal}})]. \tag{22}$$

Applying Theorem 4.2 gives that the left hand side is  $\leq \epsilon$  w.p.  $\geq 1 - \delta$ .

#### F Additional experimental details

In this section, we provide additional details regarding the experiments conducted for the three tasks discussed in Section 5. Our code will be released after the review process.

#### F.1 Radiology report generation

**Dataset** For the radiology report generation experiment, we utilized the labeled MIMIC-CXR and MIMIC-CXR-JPG datasets [26]. The MIMIC-CXR dataset can be accessed at https://physionet.org/content/mimic-cxr/2.0.0/ under the PhysioNet Credentialed Health Data License 1.5.0. Similarly, the MIMIC-CXR-JPG dataset is available at https://physionet.org/content/mimic-cxr-jpg/2.0.0/ under the same license.

We start with the standard splits prescribed in MIMIC-CXR-JPG. However, we further divide the training set into a train set and a dev set using a 0.9/0.1 ratio. The train set is used for training the model, using the validation set for early stopping. We then exclusively use the dev set for conformal prediction experiments. Subsequently, we filtered the dataset to include only anterior to posterior (AP) or posterior to anterior (PA) views and retained only one image per report. Furthermore, we removed examples where the report did not start with the phrase "FINAL REPORT" as these reports often contained a summary of the findings at the beginning, inadvertently leaking the answer we aimed to generate with the model. Table F.1 provides a statistical overview of the resulting dataset.

Table F.1: Dataset statistics for preprocessed MIMIC-CXR. The split indices and preprocessing scripts are available within our code release. The train and validation split is used for to train the encoder-deocder model with early stopping. The dev set is used for conformal prediction. The test set is unused.

Split	Train	Dev	Validation	Test
Number of Images	176,078	19,658	1,594	2,799
Number of Studies	176,078	19,658	1,594	2,799
Number of Patients	54,482	6,053	463	286

Each image was resized and cropped to a resolution of 224x224. Following prior methodology [46], we split each report into a *prompt* part and a *findings* part (which may also contain the *impressions* section) by identifying one of the following phrases: "FINDINGS AND IMPRESSION", "FINDINGS" or "IMPRESSION".

**Model** The image encoder used in our experiment was a Vision Transformer (ViT) model pretrained on ImageNet-21k at a resolution of 224x224. Specifically, we utilized the google/vit-base-patch16-224-in21k model available in the Transformers library [75]. The text decoder was a GPT2-small model (gpt2 on HuggingFace). We trained the model with a batch size of 128 distributed over 8 GPUs, resulting in a batch size of 16 per GPU. The AdamW optimizer was employed with  $\beta_1=0.9,\,\beta_2=0.999,\,$  and  $\epsilon=10^{-8}.$  The learning rate was set to  $5\times10^{-5}.$  The training process consisted of 10 epochs, and the total training time on 8 RTX A6000 GPUs was approximately 11 hours.

**Generations** Candidate reports were sampled from the model using default arguments from the Transformers library, i.e.  $top\_k = 50$ ,  $top\_p = 1.0$  and temperature = 1. Each generated report is then evaluated using a trained CheXbert model [62]. The CheXbert model is available at https://stanfordmedicine.box.com/ under the Stanford Academic Software License. The CheXbert model labels each report for 14 conditions, assigning one of the following labels: "Blank," "Positive," "Negative," or "Uncertain."

To determine the admission of a candidate report, we compare it with a reference (human) report from the MIMIC dataset. If the candidate report matches all 14 labels of the reference report, the admission function returns 1; otherwise, it returns 0.

**Components** We define a component as a sentence delimited by a period. The component-level admission function is defined based on how well a sentence "almost matches" one of the reference sentences. Two sentences are considered to "almost match" if their ROUGE score is above 0.4. If a sentence almost matches a reference sentence, the component-level admission function returns 1; otherwise, it returns 0.

```
Answer these questions
```

```
Q: Which American-born Sinclair won the Nobel Prize for Literature in 1930?
A: Sinclair Lewis
Q: Where in England was Dame Judi Dench born?
A: York
Q: In which decade did Billboard magazine first publish and American hit chart?
A: 30s
Q: From which country did Angola achieve independence in 1975?
A: Portugal
Q: Which city does David Soul come from?
A: Chicago
Q: Who won Super Bowl XX?
A: Chicago Bears
Q: Which was the first European country to abolish capital punishment?
Q: In which country did he widespread use of ISDN begin in 1988?
A: Japan
Q: What is Bruce Willis' real first name?
A: Walter
Q: Which William wrote the novel Lord Of The Flies?
A: Golding
Q: Which innovation for the car was developed by Prince Henry of Prussia in 1911?
A: Windshield wipers
Q: How is musician William Lee Conley better known?
A: Big Bill Broonzy
Q: How is Joan Molinsky better known?
A: Joan Rivers
```

Figure F.1: Truncated replication of the prompt used to generate answer on the TriviaQA dev set. The actual prompt contains 32 question-answer pairs.

## F.2 Open-domain question answering

We use the TriviaQA [28] dataset available at https://nlp.cs.washington.edu/triviaqa/ under the Apache License Version 2.0.

To generate candidate responses, we used LLaMA-13B [66]. We considered the closed-book setting, where the model does not have access to supporting text for answering the questions. We performed experiments in the few-shot setting by providing 32 example question-answer pairs sampled from the training set.

A truncated prompt used for generating answers on the TriviaQA dev set is reproduced as an illustration in Figure F.1. Please note that the actual prompt used in the experiment contains 32 question-answer pairs.

For generating answers in the open-domain question answering task, we use the default Transformers parameters reported in the previous section. We extract an answer by considering the text until the first line break, comma, or period is encountered. We then normalize the answers: this involves converting the generated answers to lowercase, removing articles, punctuation, and duplicate whitespace. Generated answers are then compared using the exact match metric: an answer is considered correct only if it matches the provided answer exactly.

## F.3 News summarization

We use the CNN/DM dataset [19; 60] that includes news articles from CNN and the Daily Mail paired with their human written summaries, and is available at https://github.com/abisee/cnn-dailymail under MIT License. We use the standard train set for finetuning, the validation set for selecting the best checkpoint, and the test set for all reported conformal experiments.

We use a T5 1.1 XL model, which includes roughly 3B parameters, and was further pretrained for 100k steps with a multilayer objective [59]. We finetune the model on the train set for 200k steps with

a batch size of 128 using 64 TPUv4 chips for approximately 40 hours. We use the Adafactor [61] optimizer with a deacy rate of 0.8, initial learning rate of 0.001 and 1k warm-up steps.

To generate candidate responses, we use Nucleus sampling [21] with top-p set to 0.95, temperature 0.7, and maximum output length set to 256 tokens.

To get the response components we use a simple sentence spliter and treat each sentence as a component. As a classifier for evaluating the correctness of each component, we use an independent T5 XXL model trained on a mixture of NLI datasets [22; 58]. Specifically, we leverage the model used in the TRUE benchmark [22] and is available at https://huggingface.co/google/t5\_xxl\_true\_nli\_mixture. This model was trained on SNLI [8], MNLI [74], FEVER [65], SciTail [30], PAWS [79], and VitaminC [56] to make a binary prediction of whether an hypothesis sentence is entailed by the given premise (in three-way datasets, the neutral class was merged with the negative class). We query the model with each component as the hypothesis, and the source summary as the premise, and measure the log-probability of predicting "entailment".

#### F.4 Length-normalization

For all tasks, we apply length-normalization [76] to the model logits, i.e. we compute:

$$Q(x, y_k) = \exp\left(\frac{\log p_{\theta}(y_k|x)}{lp(y_k)}\right)$$

where

$$lp(y) = \frac{(5+|y|)^{0.6}}{(5+1)^{0.6}}.$$

## **G** Additional results

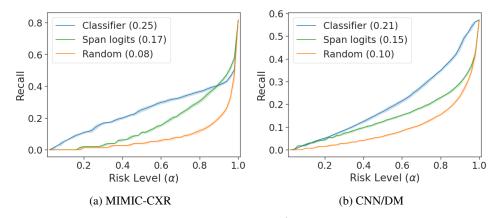


Figure G.1: Conformal component selection results for  $C_{\gamma}^{\text{inner}}$  as a function of  $\alpha$ . We report the recall achieved by  $C_{\gamma}^{\text{inner}}$ , which we want to maximize. We also report the AUC over  $\alpha$ .

We describe another metric useful to characterize the effectiveness of the components identified by our component selection method.

Given an input x and a component set  $\mathcal{C}\gamma^{\mathrm{inner}}(x)$ , we compute the recall by counting the number of reference sentences that "almost match" at least one element in  $\mathcal{C}\gamma^{\mathrm{inner}}(x)$ . We then divide this count by the total number of reference sentences for that particular example. This gives us a measure of how much of the human reference is covered by the selected components. To obtain the expected recall, we average the recall values over all examples. The expected recall is reported in Figure G.1.

In particular, we observe that component sets generated using scoring functions based on an auxiliary CLASSIFIER outperform uncertainty measures based solely on the span logits provided by the model.

## **H** Qualitative results

We present qualitative results for radiology report generation and news summarization. In this section, we use the SUM method and consider  $\mathcal{F}_{\text{SUM}}(\mathcal{C}) = \sum_{y \in C} \mathcal{Q}(y)$ . The choice of  $\alpha$  and  $\epsilon$  is reported in Table H.7. We use 30% of the dev dataset (chosen uniformly at random) to determine  $\hat{\lambda}$  as described in §4.3, and reserve the remaining 70% of the dataset for qualitative inspection. The corresponding values of  $\hat{\lambda}$  and  $\gamma$  are reported in Table H.7. Notably, the method produces  $\lambda_2 = -\infty$  for the CNN/DM task, indicating that individual summaries are not rejected based on their quality but only for redundancy reasons.

In Figure H.1, an X-ray example is shown, depicting left basilar opacities while the rest of the X-ray appears normal. Table H.1 indicates that our method terminates the generation process after producing three samples. The third generation correctly identifies "apical scarring"; however, it mistakenly attributes it to the right lung instead of the left lung. This highlights a limitation of using CheXbert as the basis for the admission function, as its label granularity does not differentiate between left and right. Our component selection method accurately identifies several sentences that align with the reference report. These sentences are displayed in bold. Notably, our method avoids emphasizing low-confidence findings such as "right apical scarring" and instead focuses on the absence of an acute cardiopulmonary process.

A more challenging example is described in Figure H.2. The report mentions an enlarged heart, signs of cardiomegaly, and edema. Samples 4 and 5 correctly capture these findings but are considered incorrect due to the inclusion of "effusion." The conformal selection of components chooses not to highlight any sentences since none of them meet the confidence threshold defined by  $\epsilon$ .

In Tables H.3–H.6, we illustrate how our method continues sampling candidate summaries until the produced set is deemed acceptable. Specifically, Table H.3 demonstrates that the component selection process highlights the main idea while excluding minor ideas, which exist in multiple variations. Table H.4 exemplifies that the method stops after Sample 9, not because Sample 9 has the highest score, but because the sum of the scores collectively exceeds the target threshold of  $\lambda_3=1.02$ . Indeed, as shown in Table H.5, a higher individual score does not necessarily imply that a generation is more acceptable than one with a lower score. Finally, Table H.6 reveals a model failure, where the scores indicate high confidence in Sample 2, but the proposed generations are missing some main ideas from the reference summary.



AP and lateral views of the chest. Streaky biapical and left basilar opacities are most compatible with scarring. The lungs are clear of confluent consolidation. There is no effusion. Cardiomediastinal silhouette is within normal limits. No acute osseous abnormalities detected. IMPRESSION: No definite acute cardiopulmonary process.

Figure H.1: Chest X-ray and reference radiology report for study id 55663120

Table H.1: Example prediction sets for study id 55663120, at  $\alpha=0.7$ ,  $\epsilon=0.7$ . Bolded sentences are sentences that are selected by the component selection process.

	Text	Score	Label
Sample 1	AP upright and lateral views of the chest provided. There	1.45e-05	False
•	is chronic left lower lobe atelectasis. There is no focal con-		
	solidation concerning for pneumonia. No large effusion		
	or pneumothorax. The cardiomediastinal silhouette is		
	<b>normal.</b> Imaged osseous structures are notable for a mild		
	compression deformity of an upper lumbar vertebral body.		
	Degenerative change is seen in the right acromioclavicular		
	joint. IMPRESSION: No acute intrathoracic process.		
Sample 2	AP and lateral views of the chest. Diffusely calcified pleu-	1.98e-05	False
r .	ral plaques are identified bilaterally suggesting prior asbestos		
	exposure. There is no pleural effusion. <b>The cardiomediasti-</b>		
	nal silhouette is within normal limits. No acute osseous		
	abnormalities detected. Surgical clips project over the up-		
	per abdomen. IMPRESSION: No definite acute cardiopul-		
	monary process.		
Sample 3	AP and lateral views of the chest. There is right apical	5.36e-03	True
r	scarring. Elsewhere, the lungs are clear. The cardiomedi-		
	astinal silhouette is within normal limits. Atherosclerotic		
	calcifications noted at the aortic knob. No acute osseous		
	abnormality detected. IMPRESSION: No acute cardiopul-		
	monary process.		
	monary process		



In comparison with the study of \_\_\_\_, there is continued enlargement of the cardiac silhouette with increasing fullness and indistinctness of central pulmonary vessels, consistent with worsening pulmonary edema. Mild asymmetry at the left base could represent developing aspiration or even infectious

Figure H.2: Chest X-ray and reference radiology report for study id 55770135

Table H.2: Example prediction sets for study id 55770135, at  $\alpha=0.7$ ,  $\epsilon=0.7$ . No sentences are selected by the component selection process.

	Text	Score	Label
Sample 1	In comparison with the study of, there is little overall change. Again there is enlargement of the cardiac silhouette with elevated pulmonary venous pressure and bilateral opacification is consistent with developing pulmonary edema or pneumonia in the appropriate clinical setting. The nasogastric tube again extends at least to the lower body of the stomach, where it crosses the lower margin of the image.	1.96e-05	False
Sample 2	Compared to chest radiographs through Moderate pulmonary edema is exaggerated due to the low lung volumes, but is new, including mild interstitial edema and engorgement of the mediastinal veins. Mediastinal veins are still engorged, but not large. Pleural effusions are presumed, but not large. Indwelling right subclavian line ends in the low SVC.	7.10e-08	False
Sample 3	Compared to chest radiographs through Moderate pulmonary edema is improving, although heart remains moderately enlarged and mediastinal veins are substantially dilated due to volume status. Bilateral pleural effusions are presumed, but not large. No pneumothorax. NOTIFICATION: I discussed the findings with the referring physician by telephone on at 3:08 PM.	2.42e-07	False
Sample 4	Compared to chest radiographs through Moderate to severe pulmonary edema has worsened. Moderate cardiomegaly is chronically large, exaggerated by lower lung volumes. Pleural effusions are small if any. No pneumothorax.	2.35e-04	False
Sample 5	No previous images. The cardiac silhouette is enlarged and there is some indistinctness of pulmonary vessels consistent with mild elevation of pulmonary venous pressure. In view of the prominence of the pulmonary vasculature, it would be difficult to unequivocally exclude superimposed pneumonia, especially in the absence of a lateral view.	4.69e-04	False

Table H.3: Example prediction sets for example from CNN/DM dataset, at  $\alpha=0.3$ ,  $\epsilon=0.7$ . Bolded sentences are sentences that are selected by the component selection process.

	Text	Score	Label
Ref	Debris from boat to be dried, inspected and taken to landfill.		
	The debris contained fish normally found in Japanese waters.		
	The earthquake and tsunami hit Japan in March 2011.		
Sample 1	Section of boat believed to be from 2011 Japan tsunami is	3.62e-01	False
	<b>found off Oregon coast</b> . Biologists say the environmental		
	threat is small.		
Sample 2	Ship debris found off Oregon coast is suspected to be	2.63e-01	False
	from 2011 Japan tsunami. Biologists say the invasive		
	species threat is small.		
Sample 3	Ship fragment found off Oregon coast . It's suspected to be	1.71e-01	False
	from 2011 Japan tsunami . Yellowtail jack fish were found		
	inside the boat .		
Sample 7	Ship debris found off Oregon coast may be from 2011	2.76e-01	False
	<b>Japan tsunami</b> . Yellowtail jack fish were found inside the		
	vessel.		
Sample 12	Ship debris found off Oregon coast and towed to harbor.	1.22e-01	False
	Biologists say it poses no threat to the environment.		
Sample 13	Section of boat found off Oregon coast suspected to be	2.63e-01	False
	<b>from 2011 Japan tsunami</b> . Biologists say the boat fragment		
	will be taken to a landfill . Yellowtail jack fish, normally		
	found in Japanese waters, will be taken to an aquarium.		
Sample 16	Section of boat found off Oregon coast may be from 2011	3.62e-01	False
	<b>Japan tsunami</b> . Biologists say the environmental threat is		
	small.		
Sample 19	Section of boat found off Oregon coast suspected to be	1.40e-01	True
	from 2011 Japan tsunami. Biologists say the environmen-		
	tal threat posed by the boat is small.		

Table H.4: Example prediction sets for example from CNN/DM dataset, at  $\alpha=0.3$ ,  $\epsilon=0.7$ . Bolded sentences are sentences that are selected by the component selection process.

	Text	Score	Label
Ref	Jordan Ibe showed off the impressive dance move on his Instagram. The Liverpool star has broken into the first team during this campaign. Ibe is currently on the sidelines after		
	suffering a knee injury. CLICK HERE for all the latest Liverpool news.		
Sample 1	Jordon Ibe has been a key player for Liverpool this season. The 19-year-old winger has been sidelined with a knee injury. Ibe has been performing the moonwalk while recovering from the injury. He posted a video on Instagram of him performing the move. Liverpool face Newcastle in their next Premier League game.	2.63e-01	True
Sample 2	Jordon Ibe has been a key player for Liverpool this season. The 19-year-old winger has been sidelined with a knee injury. Ibe took to Instagram to show off his skills performing the moonwalk.	1.60e-01	False
Sample 3	Jordon Ibe has been a key player for Liverpool this season. The 19-year-old is currently out with a knee injury. But Ibe showed off some impressive moves on his Instagram account. The Liverpool winger posted a video of him performing the moonwalk.	2.63e-01	True
Sample 5	Jordon Ibe has been a key player for Liverpool this season. The 19-year-old took to Instagram to show off his dance moves. Ibe is currently out with a knee injury but is expected to return in the next few weeks.	2.27e-01	True
Sample 7	Jordon Ibe has been a key player for Liverpool this season. The 19-year-old took to Instagram to show off his moves. He posted a video of him performing the moonwalk. Ibe is currently out with a knee injury but is expected to return soon.	3.89e-01	True
Sample 8	Jordon Ibe has broken into the Liverpool first team this season . The 19-year-old took to Instagram to show off his skills performing the moonwalk . Liverpool face Newcastle in their next Premier League game .	3.89e-01	True
Sample 9	Jordon Ibe posted a video on Instagram of him performing the moonwalk. The Liverpool winger is currently out with a knee injury. But Ibe is expected to return in the next few weeks. Liverpool face Newcastle in the Premier League on Sunday.	2.92e-01	False

Table H.5: Example prediction sets for example from CNN/DM dataset, at  $\alpha=0.3$ ,  $\epsilon=0.7$ . No sentences are selected by the component selection process.

	Text	Score	Label
Ref	Craig Lister, 54, from Watford, is on hormone therapy for		
	prostate cancer. This starves cancer cells by reducing levels		
	of testosterone in the body. One side-effect is hot flushes: 'I		
	have about ten to 12 flushes a day'		
Sample 1	Hormone therapy for prostate cancer starves cancer cells	5.11e-01	True
	by reducing levels of testosterone in the body - and has the		
	side-effect of hot flushes. It can't cure the cancer, but can		
	help keep it under control. The majority of prostate cancers		
	rely on the hormone to grow. Lowering the amount in the		
	body means it's less able to spread.		
Sample 2	Hormone therapy is usually given in the form of regular	9.10e-01	False
_	injections or implants. It can't cure the cancer, but can help		
	keep it under control. The majority of prostate cancers rely		
	on the hormone to grow. Lowering the amount in the body		
	means it's less able to spread.		

Table H.6: Example prediction sets for example from CNN/DM dataset, at  $\alpha=0.3$ ,  $\epsilon=0.7$ . Bolded sentences are sentences that are selected by the component selection process.

	Text	Score	Label
Ref	Independent Commission for Reform in Cycling (CIRC) con-		
	cluded that the UCI colluded with Lance Armstrong to cover		
	up allegations. Hein Verbruggen was criticised as events		
	occurred under his leadership. Verbruggen has revealed he is		
	having the report analysed by lawyers.		
Sample 1	Hein Verbruggen is unhappy with the CIRC report ver-	5.18e-01	False
	dict. The former head of international cycling has sent		
	<b>the report to lawyers</b> . Verbruggen claims the report is a		
	'character assassination'		
Sample 2	Hein Verbruggen is unhappy with the CIRC report ver-	6.67e-01	False
	dict. The former head of international cycling has sent		
	the report to lawyers . Verbruggen says he is having the		
	report analysed by Swiss lawyers.		

Table H.7: Choice of  $\epsilon$ ,  $\alpha$  and corresponding  $\lambda$ ,  $\gamma$  for qualitative results presented in Appendix H.

Dataset	MIMIC-CXR	CNN/DM
$\alpha$	0.7	0.3
$\epsilon$	0.7	0.7
$\lambda_1$ (similarity)	7.37e-1	8.67e-1
$\lambda_2$ (quality)	2.47e-10	$-\infty$
$\lambda_3$ (set score)	2.82e-4	1.02
$\gamma$ (component threshold)	2.04e-1	9.88e-1