MAGICBRUSH : A Manually Annotated Dataset for Instruction-Guided Image Editing

Kai Zhang^{1*} Lingbo Mo^{1*} Wenhu Chen² Huan Sun¹ Yu Su¹

¹The Ohio State University ²University of Waterloo

https://osu-nlp-group.github.io/MagicBrush




Figure 1: MAGICBRUSH provides 10K manually annotated real image editing triplets (source image, instruction, target image), supporting both single-turn and multi-turn instruction-guided editing.

Abstract

Text-guided image editing is widely needed in daily life, ranging from personal use to professional applications such as Photoshop. However, existing methods are either zero-shot or trained on an automatically synthesized dataset, which contains a high volume of noise. Thus, they still require lots of manual tuning to produce desirable outcomes in practice. To address this issue, we introduce MAGICBRUSH (https://osu-nlp-group.github.io/MagicBrush/), the first large-scale, manually annotated dataset for instruction-guided real image editing that covers diverse scenarios: single-turn, multi-turn, mask-provided, and mask-free editing. MAGICBRUSH comprises over 10K manually annotated triples (source image, instruction, target image), which supports trainining large-scale text-guided image editing models. We fine-tune InstructPix2Pix on MAGICBRUSH and show that the new model can produce much better images according to human

^{*}Equal Contribution.

evaluation. We further conduct extensive experiments to evaluate current image editing baselines from multiple dimensions including quantitative, qualitative, and human evaluations. The results reveal the challenging nature of our dataset and the gap between current baselines and real-world editing needs.

1 Introduction

Applying non-trivial semantic edits to real photos has long been an interesting task in image processing [27]. With the ever-increasing demand for visual content, image editing has become even more essential for enhancing and manipulating images in various fields including photography, advertising, and social media. Natural language, as our innate and flexible interface, serves as an easy way to guide the image editing process. As a result, text-guided image editing [21, 3, 8, 16, 14] has recently gained more popularity compared to other mask-based image editing techniques [20, 35, 23].

Many text-guided image editing methods have been proposed recently and achieved impressive results. These methods can be roughly divided into two categories: (1) zero-shot editing [2, 1, 24], these pipeline methods require massive amount of manual tuning of its hyperparameters to produce reasonable results. (2) end-to-end editing trained on synthetic datasets [4, 37, 7]. However, such silver training data may not only contain annotation errors but also not well capture the need and diversity of real-world editing cases, leading to models with limited editing and generalization abilities.

Therefore, there is an urgent need for a high-quality dataset to facilitate real-world text-guided image editing. In this paper, we present MAGICBRUSH, a large-scale and manually annotated dataset for instruction-guided real image editing. We adopt natural language instruction [29, 4, 41, 22] for its flexibility, which enables users to easily express desired edits with phrases like "Remove the crowd in the background" or others shown in Figure 1. Additionally, we extend the dataset to include the multi-turn scenario considering the editing could be conducted iteratively on an image in practice.

We employ a rigorous training and selection for crowd workers, where they need to pass a qualification quiz and undergo manual grading during a trial period. Ongoing spot-checks ensure consistent quality, and failure to maintain high standards results in elimination from the task as shown in Figure 2. During the task, qualified workers need to propose edit instructions and utilize the DALL-E 2 [31] image editing platform to interactively synthesize target image. They will interact with the DALL-E 2 platform with different prompts and hyperparameters until they harvest their desired outputs, otherwise, the example will be dropped. Workers may perform continuous edits on the input image, leading to a series of edit turns. Each turn has a source image (may be the original or output from the previous turn), an instruction, and a target image. We refer to such a complete edit process on a real input image as an edit session. Eventually, we manually check the generated images to ensure quality. MAGICBRUSH consists of 5,313 sessions and 10,388 turns, supporting various editing scenarios including single-/multi-turn, mask-provided, and mask-free for both training and evaluation.

Experiments show that an end-to-end editing method InstructPix2Pix [4], delivers much better results after fine-tuning on MAGICBRUSH and outperforms other baselines according to human preferences. Furthermore, we conduct extensive experiments to evaluate current editing methods from multiple dimensions including quantitative, qualitative, and human evaluations. All these results reveal the challenging nature of MAGICBRUSH and the gap between existing methods and real-world editing needs, calling for more advanced model development in the future.

2 Related Work

2.1 Text-guided Image Editing

Editing real images has long been an essential task in the field of image processing [27] and recent text-guided image editing has drawn considerable attention. Specifically, it can be categorized into three types in terms of different forms of text.

Global Description-guided Editing. Previous methods build fine-grained word and image region alignment for image editing [9, 17, 18]. Recently, Prompt2Prompt [14] modifies words in the original prompts to perform both local editing and global editing by cross-attention control. With the reweighting technique, follow-up work Null Text Inversion [24] further removes the need of original

Table 1: Comparison of different image editing datasets. Flower and Bird are domain-specific datasets with global description of target images. EditBench adopts masks (white regions) and local descriptions as guidance, and the size (240) may be insufficient for training. InstructPix2Pix, due to the automatic synthesis process, contains failure cases.

Datasets	Real Image?	Open-domain?	Multi-turn?	# Edits	Source	Example Text	Target
Oxford-Flower [26]	1	х	х	8,189		"numerous pale yellow petals and green pedicel with green oval leaves"	
CUB-Bird [38]	1	×	×	11,788		"this is a grey bird with a brown and yellow tail wing and a red head"	
EditBench [37]	1	1	×	240		"a flat, dark-colored skateboard with yellow wheels"	
InstructPix2Pix [4]	Х	1	х	313,010		"add a cat"	
MagicBrush	/	/	/	10,388		"make the man ride a mo- torcycle"	356

caption for editing by optimizing the inverted diffusion trajectory of the input image. Imagic [16] optimizes a text embedding that aligns with the input image, then interpolates it with the target description, thus generating correspondingly different images for editing. In addition, Text2LIVE [2] trains a model to add an edit layer and combines the edit layer and input image to enable local editing. For global description-guided editing, generally CLIP [30] can be applied to rank generated images *w.r.t* the alignment, thereby delivering higher-ranked results. However, the requirement for detailed descriptions of the target image poses an inconvenience for users.

Local Description-guided Editing. Another line of work utilizes masked regions and corresponding regional descriptions for local editing. Blended Diffusion [1] blends edited areas with the other parts of the image at different noise levels along the diffusion process. Imagen Editor [37] trains diffusion editing models by inpainting the masked objects. Local description-guided enables fine-grained control by using masks and preserves the other areas intact. However, this method places a greater burden on users, as they must provide additional masks. Also, this approach may be complicated for certain editing types, such as object removal due to the difficulty of describing missing elements.

Instruction-guided Editing. Another form of text is instruction, which describes which aspect and how an image should be edited, such as "change the season to spring". Instruction-guided editing, as initially proposed in various studies [11, 13, 42], enables users to edit images without requiring elaborate descriptions or region masking. With advancements in instruction following [29] and image synthesis [15], InstructPix2Pix [4] and SuTI [7] learn to edit images using instructions. Trained with synthetic texts by fine-tuned GPT-3 and images by Prompt2Prompt [14], InstructPix2Pix enables image editing by following instructions. Later work HIVE [41] introduces more training triplets and human ranking results to provide stronger supervision signals for better model training.

2.2 Image Editing Datasets

Table 1 compares various semantic editing datasets. Prior work [9, 40, 39, 17, 18] repurposes close-domain image caption datasets [26, 38, 32] for image editing. However, these datasets primarily focus on specific categories like birds and flowers, resulting in limited generalization abilities for the models trained on them. In contrast, open-domain editing meets real-world needs, but high-quality data for training are scarce and challenging to obtain. Although large-scale silver data can be automatically synthesized [4], Table 1 shows the quality may not be desired. EditBench [37] is manually curated while it includes only 240 examples, which is insufficient for model training and comprehensive evaluations. Consequently, there is an urgent need for a manually annotated and large-scale dataset.

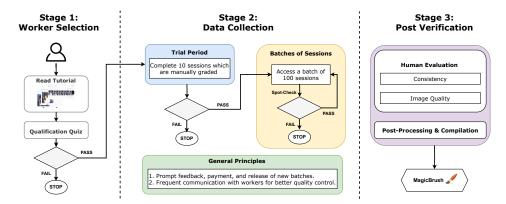


Figure 2: The three-stage crowdsourcing workflow designed for dataset construction.

3 MAGICBRUSH Dataset

3.1 Problem Definition

Instruction-guided image editing aims to edit a given image following the instruction. In terms of the editing guidance type, this task can be divided into two settings: In **mask-free setting**, given a source image I_s and a textual instruction T of how to edit this image, models are required to generate a target image I_t following the instruction. In **mask-provided setting**, models take an additional free-form mask M to limit the editing region, in addition to the source image and textual instruction. This setting is easier for models but less user-friendly as it requires extra guidance (mask) from users.

Orthogonally, depending on whether the edits are iteratively conducted, instruction-guided image editing can be categorized into single-turn and multi-turn editing scenarios: In **multi-turn scenario**, models take the source image I_s and a sequence of textual instructions $\{T_1, T_2, ..., T_n\}$ to generate intermediate images $\{\widehat{I_{t_1}}, ..., \widehat{I_{t_{n-1}}}\}$ and final image $\widehat{I_{t_n}}$. We term the entire process involving iterative edits as an edit session. The evaluation compares $\widehat{I_{t_n}}$ with the ground truth final image I_{t_n} . In **single-turn scenario**, models take both the original source images and intermediate ground truth images $\{I_s, I_{t_1}, ..., I_{t_{n-1}}\}$ as input, editing them only once with corresponding instructions to have $\{\widehat{I_{t_1}}, \widehat{I_{t_2}}, ..., \widehat{I_{t_n}}\}$, respectively. Note that $\widehat{I_{t_i}}$ and $\widehat{I_{t_i}}$ are usually different except when i=1 where models take the same source image I_s and instruction T_1 . For single-turn evaluation, we compare all generated images $\{\widehat{I_{t_1}}, \widehat{I_{t_2}}, ..., \widehat{I_{t_n}}\}$ and ground truths $\{I_{t_1}, I_{t_2}, ..., I_{t_n}\}$ pairwisely.

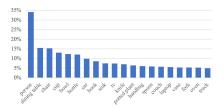
Among these scenarios, mask-free multi-turn editing is the most user-friendly yet challenging setting. Users can achieve complex editing goals with just textual instructions; however, this requires models to edit images iteratively, which easily leads to error accumulations.

3.2 Dataset Annotation Pipeline

We focus on real image editing and sample source images from MS COCO dataset [19] for subsequent annotations. We balance 80 the object class categories of COCO image to increase diversity, reducing the over-representation of the person object while keeping the image diversity. Figure 3a shows the final distribution of MAGICBRUSH, with 34.0% person-included images.

We hire crowd workers on Amazon Mechanical Turk (AMT) to manually annotate images using the DALL-E 2 platform. DALL-E 2 is a highly capable text-guided image synthesis platform that can generate high-quality candidate images for editing purposes. However, it requires expertise in providing specific editing guidance, including both global descriptions and masked regions. To ensure the workers could proficiently use the DALL-E 2 platform, we provide them with detailed tutorials, teaching them how to edit images by writing prompts and drawing masks. We employ a stringent worker selection process as shown in Figure 2, and ultimately select 19 workers after thorough filtering. In recognition of the workers' contributions, we spend around \$1 for each edit

²AMT: https://www.mturk.com, DALL-E 2: https://openai.com/product/dall-e-2



Number of	Train	Dev	Test	Overall
Edit Sessions	4,512	266	535	5,313
- Sessions with One Edit	1,789	100	216	2,105
- Sessions with Two Edits	1,151	70	120	1,341
- Sessions with Three Edits	1,572	96	199	1,867
Edit Turns	8,807	528	1,053	10,388

- (a) Top 20 object class distribution.
- (b) Statistics of edit sessions and turns in each data split.

Figure 3: Statistics for the MAGICBRUSH dataset.

turn, which includes payment for workers on AMT along with the DALL-E 2 platform fees. Qualified workers will interact with DALL-E 2 using various prompts and masks until they achieve desired target images.

Specifically, starting from the first edit turn, workers propose a textual instruction T_1 , its corresponding global description, and a free-form region mask M_1 to enable high-quality image synthesis. Then workers try to select the most description-faithful and photo-realistic synthesized image as target image. Note that workers may need to modify their descriptions and masks to find a qualified target image, or even restart with another instruction after several trials. After getting a qualified target image I_{t_1} , workers may repeat the annotation process with a new textual instruction T_2 based on the current target image I_{t_1} to obtain I_{t_2} . In practice, we limit the max number of turns n to 3 for a session, considering workers' possible lack of motivation or inspiration for annotating more turns.

3.3 Dataset Analysis and Quality Evaluation

Data Composition. Through crowdsourcing, we collect a large-scale instruction-guided image editing dataset named MAGICBRUSH, consisting of over 5K edit sessions and more than 10K edit turns. Figure 3b provides the data splits, as well as the distributions of sessions with varying numbers of edits. Meanwhile, MAGICBRUSH includes a wide range of edit instructions such as object addition/replacement/removal, action changes, color alterations, text or pattern modifications, and object quantity adjustments. The keywords associated with each edit type demonstrate a broad spectrum, covering various objects, actions, and attributes as shown in Figure 4. This diversity indicates that MAGICBRUSH well captures a rich array of editing scenarios, allowing for comprehensive training and evaluation of instruction-guided image editing models.

Data Quality Evaluation. We invite five AMT workers to manually evaluate the data quality on 500 randomly sampled edit turns in MAGICBRUSH. Given an edit turn (source image, edit instruction, and target image), the worker is required to measure the edited image from two aspects: *consistency* and *image quality*. Consistency evaluates how well the editing to the original image aligns with the instruction. Image quality assesses the overall quality of the edited image, considering factors such as maintaining the visual fidelity of the original image, seamless blending of edited elements with the original image, and the natural appearance of the changes. Workers provide a score between 1 and 5 for each criterion. The average scores for consistency and image quality are reported as 4.1 and 3.9 out of 5.0, respectively. Compared to edited images by existing methods in Section 4.4, these numbers demonstrate the high quality of the MAGICBRUSH dataset.

4 Experiments

4.1 Experiment Setup

Baselines. For comprehensiveness, we consider multiple baselines in both mask-free and mask-provided settings. For all baselines, we adopt the default hyperparameters available in the official code repositories to guarantee reproducibility and fairness. Given that some baselines may require global and local descriptions, inspired by InstructPix2Pix [4], we instruct ChatGPT [28] to generate desired text formats. Please refer to the Appendix C.4 for prompt details. Specifically, for **mask-free editing baselines**, we consider: (1) *Open-Edit* [21], (2) *VQGAN-CLIP* [8], (3) *SD-SDEdit* [23], (4)

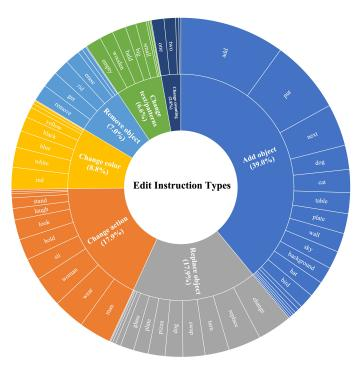


Figure 4: An overview of keywords in edit instructions. The inner circle depicts the types of edits and outer circle showcases the most frequent words used within each type.

Text2LIVE [2], (5) Null Text Inversion [24], (6) InstructPix2Pix [4] and its fine-tuned version on the training set of MAGICBRUSH. For **mask-provided baselines**, we consider: (1) GLIDE [25] and (2) Blended Diffusion [1]. Please refer to Appendix C.2 for more implementation and fine-tuning details.

Evaluation Metrics. We utilize L1 and L2 to measure the average pixel-level absolute difference between the generated image and ground truth image. In addition, we adopt CLIP-I and DINO, which measure the image quality with the cosine similarity between the generated image and reference ground truth image using their CLIP [30] and DINO [6] embeddings. Finally, CLIP-T [34, 7] is used to measure the text-image alignment with the cosine similarity between local descriptions and generated images CLIP embeddings. We use local description because the global one is not specific to the editing region and the edit instruction may not describe the target image.

4.2 Quantitative Evaluation

We evaluate mask-free and mask-provided baselines separately with the same 535 sessions from test set, as the latter requires mask as additional editing guidance, making it relatively easier. For each setting, we consider single- and multi-turn editing scenarios described in Section 3.1.

Mask-free Editing. Table 2 shows the results of mask-free methods which are given instructions only to edit images. We have the following observations: (1) In general, all methods perform worse in the multi-turn scenario due to the error accumulation in iterative editing. (2) The off-the-shelf InstructPix2Pix [4] checkpoint is not competitive compared to other baselines, in both single-turn and multi-turn scenarios. However, after fine-tuning on MAGICBRUSH, InstructPix2Pix shows significant performance improvements across all metrics, achieving the best or second-best results under most metrics. This suggests that instruction-guided image editing models could substantially benefit from training on our MAGICBRUSH dataset, demonstrating its usefulness. (3) Text2LIVE [2] performs well in L1 and L2 evaluations, likely due to the addition of an extra editing layer that minimizes changes to the source image. As a result, edited images fail to satisfy the instructions, as evidenced by the low CLIP-T score. VQGAN-CLIP [8] achieves the highest CLIP-T score because it fine-tunes the model during inference with CLIP as the direct supervision. However, the edited images may change too significantly, leading to unfavorable results on other metrics.

Table 2: Quantitative study on mask-free baselines on MAGICBRUSH test set. Multi-turn setting evaluates the final target images that iteratively edited on the first source images in edit sessions. The best results are marked in **bold**.

Settings	Methods	L1↓	L2↓	CLIP-I↑	DINO↑	CLIP-T↑		
	Global Description-guided							
	Open-Edit [21]	0.1430	0.0431	0.8381	0.7632	0.2610		
	VQGAN-CLIP [8]	0.2200	0.0833	0.6751	0.4946	0.3879		
Cinala tum	SD-SDEdit [23]	0.1014	0.0278	0.8526	0.7726	0.2777		
Single-turn	Text2LIVE [2]	0.0636	0.0169	0.9244	0.8807	0.2424		
	Null Text Inversion [24]	0.0749	0.0197	0.8827	0.8206	0.2737		
	Instruction-guided							
	InstructPix2Pix [4]	0.1122	0.0371	0.8524	0.7428	0.2764		
	w/ MagicBrush	0.0625	0.0203	0.9332	0.8987	0.2781		
	Global Description-guided							
	Open-Edit [21]	0.1655	0.0550	0.8038	0.6835	0.2527		
	VQGAN-CLIP [8]	0.2471	0.1025	0.6606	0.4592	0.3845		
Multi-turn	SD-SDEdit [23]	0.1616	0.0602	0.7933	0.6212	0.2694		
Multi-tulli	Text2LIVE [2]	0.0989	0.0284	0.8795	0.7926	0.2716		
	Null Text Inversion [24]	0.1057	0.0335	0.8468	0.7529	0.2710		
	Instruction-guided							
	InstructPix2Pix [4]	0.1584	0.0598	0.7924	0.6177	0.2726		
	w/ MagicBrush	0.0964	0.0353	0.8924	0.8273	0.2754		

Table 3: Quantitative study on mask-provided baselines on MAGICBRUSH test set. L1, L2, and CLIP-T are measured over the masked regions only. The best results are marked in **bold**.

Settings	Methods	L1↓	L2↓	CLIP-I↑	DINO↑	CLIP-T↑
Single-turn	GLIDE [25] Blended Diffusion [1]	3.4973 3.5631	115.8347 119.2813	0.9487 0.9291	0.9206 0.8644	0.2249 0.2622
Multi-turn	GLIDE [25] Blended Diffusion [1]	11.7487 14.5439	1079.5997 1510.2271	0.9094 0.8782	0.8494 0.7690	0.2252 0.2619

Mask-provided Editing. Table 3 lists the results of two mask-provided methods. As observed in the mask-free setting, the multi-turn scenario is more challenging than the single-turn scenario. While both mask-provided methods achieve high scores under the CLIP-I and DINO metrics, they fail to deliver satisfactory results according to the other three metrics (L1, L2, and CLIP-T) that evaluate local regions. Notably, after tuning on MAGICBRUSH, InstructPix2Pix [4] achieves better editing results than mask-provided Blended Diffusion [1] in terms of CLIP-I and DINO metrics. This suggests that fine-tuning with our data could maintain good image quality.

4.3 Qualitative Evaluation

We present the results of the top-performing mask-free (Text2LIVE [2]) and mask-provided (GLIDE [25]) methods in our qualitative analysis. We also compare the original and fine-tuned checkpoints of InstructPix2Pix [4]. Figure 5 illustrates the iterative results of these four models and ground truth images from MAGICBRUSH. Both Text2LIVE and GLIDE are unsuccessful in editing the man's face and clothes. The original InstructPix2Pix changes the images following the instructions; however, the resulting images exhibit excessive modification and lack photorealism. Fine-tuning InstructPix2Pix on MAGICBRUSH alleviates this issue, but the images remain notably inferior to the ground truth ones. Please see Appendix D for more examples of qualitative evaluation.

4.4 Human Evaluation

We conduct comprehensive human evaluations to assess both *consistency* and *image quality* on generated images. Our evaluations encompass three tasks: multi-choice image comparison, one-on-



Figure 5: Qualitative evaluation of multi-turn editing scenario. We provide all baselines their desired input formats (e.g., masks and local descriptions for GLIDE).

Table 4: Multi-choice comparison of four methods. The numbers represent the frequency of each method being chosen as the best for each aspect.

	Text2LIVE [2]	GLIDE [25]	InstructPix2Pix [4]	Fine-tuned InstructPix2Pix
Consistency	0	16	33	51
Image Quality	9	15	27	49

one comparison, and individual image evaluation. We randomly sample 100 image examples from test set for each task and hire 5 AMT workers as evaluators to perform the tasks. For each task, the images are evenly assigned to evaluators and the averaged scores (if applicable) are reported.

Multi-choice Comparison. The multi-choice comparison involves four top-performing methods in Table 2 and Table 3, including Text2LIVE, GLIDE, InstructPix2Pix, and fine-tuned InstructPix2Pix on MAGICBRUSH. For each example, evaluators need to select the best edited image based on consistency and image quality, respectively. The results in Table 4 indicate that fine-tuned InstructPix2Pix attains the highest performance, significantly surpassing the other three methods. This outcome validates the effectiveness of training on our MAGICBRUSH dataset. Interestingly, while Text2LIVE achieves a high score in auto evaluation, its performance in human evaluation appears to be less desirable, especially in terms of the instruction consistency. This indicates current automatic metrics that focus on the overall image quality may not align well with human preferences, emphasizing the need for future research to develop better automatic metrics.

One-on-one Comparison. The one-on-one comparison provides a detailed and nuanced evaluation of the fine-tuned InstructPix2Pix by comparing it against strong baselines and ground truth. Evaluators are asked to determine the preferred option based on consistency and image quality, respectively. We divide the comparisons into two scenarios as mentioned in Section 3.1: (1) In the single-turn scenario, we compare fine-tuned InstructPix2Pix and two other methods (InstructPix2Pix and Text2LIVE). As

Table 5: One-on-one comparisons between fine-tuned InstructPix2Pix and other methods including InstructPix2Pix and Text2LIVE, as well as ground truth (GT). The numbers in the table indicate the frequency of each method being chosen as the better option. To account for scenarios where two methods perform equally, we include a "Tie" option in each question for comprehensive evaluation.

Settings	Consistency			Image Quality			
G: I d	Fine-tuned InstructPix2Pix 40	InstructPix2Pix [4] Tie 35 25		Fine-tuned InstructPix2Pix 48	InstructPix2Pix [4]	Tie 19	
Single-turn	Fine-tuned InstructPix2Pix	Text2LIVE [2]	Tie	Fine-tuned InstructPix2Pix	Text2LIVE [2]	Tie	
	68	4	28	61	19	20	
	Fine-tuned InstructPix2Pix	GT (Turn 1)	Tie	Fine-tuned InstructPix2Pix	GT (Turn 1)	Tie	
	13	72	15	19	64	17	
Multi-turn	Fine-tuned InstructPix2Pix	GT (Turn 2)	Tie	Fine-tuned InstructPix2Pix	GT (Turn 2)	Tie	
Multi-turii	13	80	7	19	60	21	
	Fine-tuned InstructPix2Pix	GT (Turn 3)	Tie	Fine-tuned InstructPix2Pix	GT (Turn 3)	Tie	
	11	80	9	6	75	19	

shown in Table 5, fine-tuned InstructPix2Pix consistently outperforms the other two methods in terms of both consistency and image quality. (2) In the multi-turn scenario, we compare the fine-tuned InstructPix2Pix with ground truth images to observe how the quality of edited images varies across different turns. The results reveal that the performance gap generally widens as the number of edit turn increases. This finding highlights the challenges associated with error accumulation in current top-performing models and underscores the difficulties posed by our dataset.

Individual Evaluation. The individual evaluation employs a 5-point Likert scale to measure the quality of individual images generated by specific models, gathering subjective user feedback. Evaluators are asked to rate the images on a scale from 1 to 5, assessing both consistency and image quality. The results in Table 6 clearly demonstrate that fine-tuned InstructPix2Pix outperforms Text2LIVE and GLIDE, and further improves upon the performance of InstructPix2Pix. This finding highlights the advantages of training or fine-tuning models using the MAGICBRUSH dataset.

Table 6: Individual evaluation using a 5-point Likert scale. The numbers in the table represent the average scores calculated for each aspect.

	Consistency	Image Quality
Text2LIVE [2]	1.1	2.8
GLIDE [25]	1.8	2.8
InstructPix2Pix [4]	3.0	3.2
Fine-tuned InstructPix2Pix	3.1	3.6

5 Conclusion and Future Work

In this work, we present MAGICBRUSH, a large-scale and manually annotated dataset for instruction-guided real image editing. Although extensive experiments show that InstructPix2Pix fine-tuned on MAGICBRUSH achieves the best results, its edited images are still notably inferior compared to the ground truth ones. This observation indicates the effectiveness of our dataset for training and the gap between current methods and real-world editing needs. We hope MAGICBRUSH will contribute to the development of more advanced models and human-preference-aligned evaluation metrics for instruction-guided real image editing in the future.

Acknowledgements

The authors would like to thank colleagues from the OSU NLP group for their constructive feedback, Yuxuan Sun for discussing the fine-tuning of InstructPix2Pix, and the contributors from the Amazon Mechanical Turk platform for their participation in the study and assistance with data collection. This research was sponsored in part by NSF CAREER #1942980, ARL W911NF2220144, NSF OAC 2112606, and NSF OAC 2118240. The views and conclusions contained herein are those of the authors and should not be interpreted as representing the official policies, either expressed or implied, of the U.S. government. The U.S. Government is authorized to reproduce and distribute reprints for Government purposes notwithstanding any copyright notice herein.

References

- [1] O. Avrahami, D. Lischinski, and O. Fried. Blended diffusion for text-driven editing of natural images. In *IEEE/CVF Conference on Computer Vision and Pattern Recognition, CVPR* 2022, *New Orleans, LA, USA, June* 18-24, 2022, pages 18187–18197. IEEE, 2022. URL https://doi.org/10.1109/CVPR52688.2022.01767.
- [2] O. Bar-Tal, D. Ofri-Amar, R. Fridman, Y. Kasten, and T. Dekel. Text2live: Text-driven layered image and video editing. In *Computer Vision ECCV 2022 17th European Conference, Tel Aviv, Israel, October 23-27, 2022, Proceedings, Part XV*, volume 13675 of *Lecture Notes in Computer Science*, pages 707–723. Springer, 2022. URL https://doi.org/10.1007/978-3-031-19784-0_41.
- [3] D. Bau, A. Andonian, A. Cui, Y. Park, A. Jahanian, A. Oliva, and A. Torralba. Paint by word. *CoRR*, abs/2103.10951, 2021. URL https://arxiv.org/abs/2103.10951.
- [4] T. Brooks, A. Holynski, and A. A. Efros. Instructpix2pix: Learning to follow image editing instructions. CoRR, abs/2211.09800, 2022. URL https://doi.org/10.48550/arXiv. 2211.09800.
- [5] T. B. Brown, B. Mann, N. Ryder, M. Subbiah, J. Kaplan, P. Dhariwal, A. Neelakantan, P. Shyam, G. Sastry, A. Askell, S. Agarwal, A. Herbert-Voss, G. Krueger, T. Henighan, R. Child, A. Ramesh, D. M. Ziegler, J. Wu, C. Winter, C. Hesse, M. Chen, E. Sigler, M. Litwin, S. Gray, B. Chess, J. Clark, C. Berner, S. McCandlish, A. Radford, I. Sutskever, and D. Amodei. Language models are few-shot learners. In Advances in Neural Information Processing Systems 33: Annual Conference on Neural Information Processing Systems 2020, NeurIPS 2020, December 6-12, 2020, virtual, 2020. URL https://proceedings.neurips.cc/paper/2020/hash/1457c0d6bfcb4967418bfb8ac142f64a-Abstract.html.
- [6] M. Caron, H. Touvron, I. Misra, H. Jégou, J. Mairal, P. Bojanowski, and A. Joulin. Emerging properties in self-supervised vision transformers. In *Proceedings of the International Conference* on Computer Vision (ICCV), 2021.
- [7] W. Chen, H. Hu, Y. Li, N. Ruiz, X. Jia, M.-W. Chang, and W. W. Cohen. Subject-driven text-to-image generation via apprenticeship learning, 2023.
- [8] K. Crowson, S. Biderman, D. Kornis, D. Stander, E. Hallahan, L. Castricato, and E. Raff. VQGAN-CLIP: open domain image generation and editing with natural language guidance. In *Computer Vision ECCV 2022 17th European Conference, Tel Aviv, Israel, October 23-27, 2022, Proceedings, Part XXXVII*, volume 13697 of *Lecture Notes in Computer Science*, pages 88–105. Springer, 2022. URL https://doi.org/10.1007/978-3-031-19836-6_6.
- [9] H. Dong, S. Yu, C. Wu, and Y. Guo. Semantic image synthesis via adversarial learning. In IEEE International Conference on Computer Vision, ICCV 2017, Venice, Italy, October 22-29, 2017, pages 5707–5715. IEEE Computer Society, 2017. URL https://doi.org/10.1109/ ICCV.2017.608.
- [10] A. Dosovitskiy, L. Beyer, A. Kolesnikov, D. Weissenborn, X. Zhai, T. Unterthiner, M. Dehghani, M. Minderer, G. Heigold, S. Gelly, J. Uszkoreit, and N. Houlsby. An image is worth 16x16 words: Transformers for image recognition at scale. In *International Conference on Learning Representations*, 2021. URL https://openreview.net/forum?id=YicbFdNTTy.
- [11] A. El-Nouby, S. Sharma, H. Schulz, R. D. Hjelm, L. E. Asri, S. E. Kahou, Y. Bengio, and G. W. Taylor. Tell, draw, and repeat: Generating and modifying images based on continual linguistic instruction. In 2019 IEEE/CVF International Conference on Computer Vision, ICCV 2019, Seoul, Korea (South), October 27 November 2, 2019, pages 10303–10311. IEEE, 2019. URL https://doi.org/10.1109/ICCV.2019.01040.
- [12] P. Esser, R. Rombach, and B. Ommer. Taming transformers for high-resolution image synthesis. In *IEEE Conference on Computer Vision and Pattern Recognition, CVPR 2021, virtual, June 19-25, 2021*, pages 12873—12883. Computer Vision Foundation / IEEE, 2021. URL https://openaccess.thecvf.com/content/CVPR2021/html/Esser_Taming_Transformers_for_High-Resolution_Image_Synthesis_CVPR_2021_paper.html.

- [13] T. Fu, X. Wang, S. T. Grafton, M. P. Eckstein, and W. Y. Wang. SSCR: iterative language-based image editing via self-supervised counterfactual reasoning. In *Proceedings of the 2020 Conference on Empirical Methods in Natural Language Processing, EMNLP 2020, Online, November 16-20, 2020*, pages 4413–4422. Association for Computational Linguistics, 2020. URL https://doi.org/10.18653/v1/2020.emnlp-main.357.
- [14] A. Hertz, R. Mokady, J. Tenenbaum, K. Aberman, Y. Pritch, and D. Cohen-Or. Prompt-to-prompt image editing with cross attention control. *CoRR*, abs/2208.01626, 2022. URL https://doi.org/10.48550/arXiv.2208.01626.
- [15] J. Ho, A. Jain, and P. Abbeel. Denoising diffusion probabilistic models. In Advances in Neural Information Processing Systems 33: Annual Conference on Neural Information Processing Systems 2020, NeurIPS 2020, December 6-12, 2020, virtual, 2020. URL https://proceedings.neurips.cc/paper/2020/hash/4c5bcfec8584af0d967f1ab10179ca4b-Abstract.html.
- [16] B. Kawar, S. Zada, O. Lang, O. Tov, H. Chang, T. Dekel, I. Mosseri, and M. Irani. Imagic: Text-based real image editing with diffusion models. *CoRR*, abs/2210.09276, 2022. URL https://doi.org/10.48550/arXiv.2210.09276.
- [17] B. Li, X. Qi, T. Lukasiewicz, and P. H. S. Torr. Manigan: Text-guided image manipulation. In 2020 IEEE/CVF Conference on Computer Vision and Pattern Recognition, CVPR 2020, Seattle, WA, USA, June 13-19, 2020, pages 7877-7886. Computer Vision Foundation / IEEE, 2020. URL https://openaccess.thecvf.com/content_CVPR_2020/html/Li_ManiGAN_Text-Guided_Image_Manipulation_CVPR_2020_paper.html.
- [18] B. Li, X. Qi, P. H. S. Torr, and T. Lukasiewicz. Lightweight generative adversarial networks for text-guided image manipulation. In Advances in Neural Information Processing Systems 33: Annual Conference on Neural Information Processing Systems 2020, NeurIPS 2020, December 6-12, 2020, virtual, 2020. URL https://proceedings.neurips.cc/paper/2020/hash/fae0b27c451c728867a567e8c1bb4e53-Abstract.html.
- [19] T. Lin, M. Maire, S. J. Belongie, J. Hays, P. Perona, D. Ramanan, P. Dollár, and C. L. Zitnick. Microsoft COCO: common objects in context. In *Computer Vision ECCV 2014 13th European Conference, Zurich, Switzerland, September 6-12, 2014, Proceedings, Part V*, volume 8693 of *Lecture Notes in Computer Science*, pages 740–755. Springer, 2014. URL https://doi.org/10.1007/978-3-319-10602-1_48.
- [20] H. Ling, K. Kreis, D. Li, S. W. Kim, A. Torralba, and S. Fidler. Editgan: High-precision semantic image editing. In *Advances in Neural Information Processing Systems (NeurIPS)*, 2021.
- [21] X. Liu, Z. Lin, J. Zhang, H. Zhao, Q. Tran, X. Wang, and H. Li. Open-edit: Open-domain image manipulation with open-vocabulary instructions. In *Computer Vision ECCV 2020 16th European Conference, Glasgow, UK, August 23-28, 2020, Proceedings, Part XI*, volume 12356 of *Lecture Notes in Computer Science*, pages 89–106. Springer, 2020. URL https://doi.org/10.1007/978-3-030-58621-8_6.
- [22] R. Lou, K. Zhang, and W. Yin. Is prompt all you need? no. a comprehensive and broader view of instruction learning. *arXiv preprint arXiv:2303.10475*, 2023.
- [23] C. Meng, Y. He, Y. Song, J. Song, J. Wu, J.-Y. Zhu, and S. Ermon. SDEdit: Guided image synthesis and editing with stochastic differential equations. In *International Conference on Learning Representations*, 2022. URL https://openreview.net/forum?id=aBsCjcPu_tE.
- [24] R. Mokady, A. Hertz, K. Aberman, Y. Pritch, and D. Cohen-Or. Null-text inversion for editing real images using guided diffusion models. *CoRR*, abs/2211.09794, 2022. URL https://doi.org/10.48550/arXiv.2211.09794.
- [25] A. Q. Nichol, P. Dhariwal, A. Ramesh, P. Shyam, P. Mishkin, B. McGrew, I. Sutskever, and M. Chen. GLIDE: towards photorealistic image generation and editing with text-guided diffusion models. In *International Conference on Machine Learning, ICML 2022, 17-23 July 2022*,

- Baltimore, Maryland, USA, volume 162 of Proceedings of Machine Learning Research, pages 16784—16804. PMLR, 2022. URL https://proceedings.mlr.press/v162/nichol22a.html.
- [26] M.-E. Nilsback and A. Zisserman. Automated flower classification over a large number of classes. In 2008 Sixth Indian Conference on Computer Vision, Graphics & Image Processing, pages 722–729, 2008.
- [27] B. M. Oh, M. Chen, J. Dorsey, and F. Durand. Image-based modeling and photo editing. In *Proceedings of the 28th annual conference on Computer graphics and interactive techniques*, pages 433–442, 2001.
- [28] OpenAI. Chatgpt, 2022. URL https://openai.com/blog/chatgpt.
- [29] L. Ouyang, J. Wu, X. Jiang, D. Almeida, C. L. Wainwright, P. Mishkin, C. Zhang, S. Agarwal, K. Slama, A. Ray, J. Schulman, J. Hilton, F. Kelton, L. Miller, M. Simens, A. Askell, P. Welinder, P. F. Christiano, J. Leike, and R. Lowe. Training language models to follow instructions with human feedback. *CoRR*, abs/2203.02155, 2022. URL https://doi.org/10.48550/arXiv.2203.02155.
- [30] A. Radford, J. W. Kim, C. Hallacy, A. Ramesh, G. Goh, S. Agarwal, G. Sastry, A. Askell, P. Mishkin, J. Clark, G. Krueger, and I. Sutskever. Learning transferable visual models from natural language supervision. In *Proceedings of the 38th International Conference on Machine Learning, ICML 2021, 18-24 July 2021, Virtual Event,* volume 139 of *Proceedings of Machine Learning Research*, pages 8748–8763. PMLR, 2021. URL http://proceedings.mlr.press/v139/radford21a.html.
- [31] A. Ramesh, P. Dhariwal, A. Nichol, C. Chu, and M. Chen. Hierarchical text-conditional image generation with CLIP latents. *CoRR*, abs/2204.06125, 2022. URL https://doi.org/10. 48550/arXiv.2204.06125.
- [32] S. E. Reed, Z. Akata, H. Lee, and B. Schiele. Learning deep representations of fine-grained visual descriptions. In 2016 IEEE Conference on Computer Vision and Pattern Recognition, CVPR 2016, Las Vegas, NV, USA, June 27-30, 2016, pages 49–58. IEEE Computer Society, 2016. URL https://doi.org/10.1109/CVPR.2016.13.
- [33] R. Rombach, A. Blattmann, D. Lorenz, P. Esser, and B. Ommer. High-resolution image synthesis with latent diffusion models. In *IEEE/CVF Conference on Computer Vision and Pattern Recognition, CVPR 2022, New Orleans, LA, USA, June 18-24, 2022*, pages 10674–10685. IEEE, 2022. URL https://doi.org/10.1109/CVPR52688.2022.01042.
- [34] N. Ruiz, Y. Li, V. Jampani, Y. Pritch, M. Rubinstein, and K. Aberman. Dreambooth: Fine tuning text-to-image diffusion models for subject-driven generation. In *Proceedings of the IEEE/CVF* Conference on Computer Vision and Pattern Recognition (CVPR), pages 22500–22510, June 2023.
- [35] Y. Shi, X. Yang, Y. Wan, and X. Shen. Semanticstylegan: Learning compositional generative priors for controllable image synthesis and editing. In *IEEE/CVF Conference on Computer Vision and Pattern Recognition, CVPR 2022, New Orleans, LA, USA, June 18-24*, 2022, pages 11244–11254. IEEE, 2022. URL https://doi.org/10.1109/CVPR52688.2022.01097.
- [36] J. Song, C. Meng, and S. Ermon. Denoising diffusion implicit models. In 9th International Conference on Learning Representations, ICLR 2021, Virtual Event, Austria, May 3-7, 2021. OpenReview.net, 2021. URL https://openreview.net/forum?id=St1giarCHLP.
- [37] S. Wang, C. Saharia, C. Montgomery, J. Pont-Tuset, S. Noy, S. Pellegrini, Y. Onoe, S. Laszlo, D. J. Fleet, R. Soricut, J. Baldridge, M. Norouzi, P. Anderson, and W. Chan. Imagen editor and editbench: Advancing and evaluating text-guided image inpainting. *CoRR*, abs/2212.06909, 2022. URL https://doi.org/10.48550/arXiv.2212.06909.
- [38] P. Welinder, S. Branson, T. Mita, C. Wah, F. Schroff, S. Belongie, and P. Perona. Caltech-ucsd birds 200. Technical Report CNS-TR-201, Caltech, 2010. URL /se3/wp-content/uploads/2014/09/WelinderEtal10_CUB-200.pdf,http://www.vision.caltech.edu/visipedia/CUB-200.html.

- [39] T. Xu, P. Zhang, Q. Huang, H. Zhang, Z. Gan, X. Huang, and X. He. Attngan: Fine-grained text to image generation with attentional generative adversarial networks. In 2018 IEEE Conference on Computer Vision and Pattern Recognition, CVPR 2018, Salt Lake City, UT, USA, June 18-22, 2018, pages 1316–1324. Computer Vision Foundation / IEEE Computer Society, 2018. URL http://openaccess.thecvf.com/content_cvpr_2018/html/Xu_AttnGAN_Fine-Grained_Text_CVPR_2018_paper.html.
- [40] H. Zhang, T. Xu, and H. Li. Stackgan: Text to photo-realistic image synthesis with stacked generative adversarial networks. In *IEEE International Conference on Computer Vision*, *ICCV* 2017, Venice, Italy, October 22-29, 2017, pages 5908–5916. IEEE Computer Society, 2017. URL https://doi.org/10.1109/ICCV.2017.629.
- [41] S. Zhang, X. Yang, Y. Feng, C. Qin, C. Chen, N. Yu, Z. Chen, H. Wang, S. Savarese, S. Ermon, C. Xiong, and R. Xu. HIVE: harnessing human feedback for instructional visual editing. *CoRR*, abs/2303.09618, 2023. URL https://doi.org/10.48550/arXiv.2303.09618.
- [42] T. Zhang, H. Tseng, L. Jiang, W. Yang, H. Lee, and I. Essa. Text as neural operator: Image manipulation by text instruction. In MM '21: ACM Multimedia Conference, Virtual Event, China, October 20 - 24, 2021, pages 1893–1902. ACM, 2021. URL https://doi.org/10. 1145/3474085.3475343.

Appendices

A Overview

Our supplementary includes the following sections:

- **Section B: Discussions.** Discussions of Limitations, Social Impacts, Ethical Considerations, and License of Assets.
- Section C: Implementation Details. Details for implementing baselines and fine-tuning InstructPix2Pix with MAGICBRUSH.
- Section D: More Qualitative Study. More qualitative study including both single-turn and multi-turn scenarios.
- Section E: Annotation Guidelines. Details for data collection and image quality evaluation.

Wave share the following artifacts:

Table 7: Shared artifacts in this work, we protect the test split with a password to avoid web crawling for model training

Artifcat	Link	License
Homepage	https://osu-nlp-group.github.io/MagicBrush/	-
Code Repository	https://github.com/OSU-NLP-Group/MagicBrush	CC BY 4.0
Training Set	https://shorturl.at/ciMRT	CC BY 4.0
Dev Set	https://shorturl.at/gNPU3	CC BY 4.0
Test Set	https://shorturl.at/alHMO (Password: MagicBrush)	CC BY 4.0

B Discussions

B.1 Limitations

While MAGICBRUSH supports various edit types on real images, it does not contain data for global editing (e.g., style transfer) due to annotation built upon DALL-E 2. However, such edit turn could be easily obtained automatically [4] due to its less photorealism and more artistic nature.

B.2 Social Impacts

MAGICBRUSH has the potential to significantly improve the capabilities of text-guided image editing systems, enabling a broader range of users to easily manipulate images. On one hand, this could lead to numerous positive social impacts: users can achieve their editing goals through instructions alone, without the need for professional editing knowledge, such as using Photoshop or painting. Such an effort-less editing process can save users' time spent on manual operation, resulting in increased efficiency. Furthermore, it can facilitate image creation and manipulation for users with visual or motor impairments, given they can rely on language instructions as input.

On the other hand, the potential risks associated with such advanced image editing systems deserve attention. Malicious users could exploit editing tools to create realistic fake or harmful content, leading to the spread of misinformation. It is essential to implement appropriate safeguards and responsible AI frameworks when developing user-friendly image editing systems.

B.3 Ethical Considerations

The COCO [19] dataset focuses on common objects and context, rather than specific people or places. In our annotation guidelines, we also forbid annotators from creating any identifiable information (e.g., human faces). Furthermore, DALL-E 2 adheres to strict rules to exclude prompts related to harmful, inappropriate, or sensitive content. As a result, MAGICBRUSH inherently minimizes the potential for privacy or harmful concerns as it relies on images sourced from the COCO dataset and annotations built upon DALL-E 2.

To ensure the collection of high-quality data and fair treatment of our crowdworkers, we have implemented a meticulous payment plan for the AMT task. We conduct a pilot study to estimate the average time required to complete a session. It reveals that the average duration ranges from 4 to 8 minutes, depending on the number of edit turns performed by the workers in each session. This information allows us to appropriately adjust the payment, ensuring it exceeds the minimum wage amount in our state. As a result, we offer an initial payment of 80 cents for the first edit turn in each session, along with a bonus of 40 cents for each additional edit turn within the same session. This allows workers to potentially earn up to \$1.6 per session, encouraging their active participation and rewarding their efforts accordingly. In total, the cost of creating the MAGICBRUSH dataset amounts to approximately \$11,000 which includes the payments made on AMT and DALL-E 2 platform fees.

B.4 License of Assets

For baselines, VQGAN-CLIP [8], Text2LIVE [2], and Blended Diffusion [1] are under the MIT License. SD-SDEdit [33, 23] is released under the Creative ML OpenRAIL-M License, and Instruct-Pix2Pix [4] inherits this license as it is built upon Stable Diffusion. Null Text Inversion [24] and GLIDE [25] are under the Apache-2.0 License.

For dataset, COCO [19] is under Creative Commons Attribution 4.0 License. According to DALL-E 2, we own the images created with DALL-E 2, including the right to reprint, sell, and merchandise. We decide to release MAGICBRUSH under Creative Commons Attribution 4.0 License for easy access in the research community. The license allows users to share and adapt the dataset for any purpose, even commercially, as long as appropriate credit is given and any changes made are indicated. By providing the dataset under this license, we hope to encourage researchers and practitioners to explore and advance the field of text-guided image editing further.

C Implementation Details

C.1 COCO Image Sampling

Given the highly unbalanced distribution of objects in COCO, where 54.2% of images contain a person, we employ a class-balanced sampling strategy for the 80 classes. In particular, for each class, we select one image containing an object from the target class, ensuring it has no overlap with the current image pool. This process is repeated as we move through each class. Notably, one COCO image may contain multiple objects from different classes, so it is possible to sample images with a person for non-person classes. To mitigate the over-representation of person class, we prioritize selecting images without a person for non-person classes by reducing the sampling probability of images containing a person by half.

C.2 Baseline Details

For all baselines, we adopt the default hyperparameters available in the official code repositories to guarantee reproducibility and fairness. Specifically, for **mask-free editing baselines**, we consider:

- (1) Open-Edit [21] is a GAN-based method pre-trained with reconstruction loss and fine-tuned on the given image with consistency loss. It edits image by performing arithmetic operations on word embeddings within a shared vector space with visual features.
- (2) VQGAN-CLIP [8] fine-tunes VQGAN [12] with CLIP embedding [30] similarity between generated image and target text. Then it generates the image with the optimized VQGAN embedding.
- (3) SD-SDEdit [23] is a tuning-free method built upon Stable Diffusion [33]. Based on the target description, SDEdit adds stochastic differential equation noise to the source image and then denoises the target image through that prior.
- (4) *Text2LIVE* [2] fine-tunes Vision Transformer [10] to generate the edited object on the extra edited layer with data augmentation and CLIP [30] supervision. The target image is the composite of the extra edit layer and the original layer.
- (5) *Null Text Inversion* [24] optimizes DDIM [36] trajectory to restore the source image and then performs image editing on the denoising process with text-image cross-attention control [14].
- (6) *InstructPix2Pix* [4] is pre-trained with automatically curated instruction-following editing data, initialized from Stable Diffusion [33]. It edits the source image by controlling the faithfulness to instruction and similarity with the source image, without any test-time tuning.

For mask-provided baselines, we consider:

- (1) *GLIDE* [25] is trained with 67M text-image pairs where all images are person-free. To edit, it fills in the masked region of an image conditioned on the local description with CLIP [30] guidance.
- (2) Blended Diffusion [1] resorts to CLIP [30] guidance during a masked region denoising process and blends it with the context in the noisy source image at each denoising timestep to increase the region-context consistency of the generated target image.

C.3 InstructPix2Pix Fine-tuning Details.

We continually fine-tune the checkpoint with the training set of MAGICBRUSH. Specifically, we train 168 epochs on 2×40 GB NVIDIA A100 GPUs with a total batch size of 64. Following prior work [4], we use a 256 \times 256 image resolution and the same training strategies and hyper-parameters.

C.4 ChatGPT Prompts

To transform the edit instruction to global description and local description required by other baselines and facilitate future research. Inspired by InstructPix2Pix [4], we instruct ChatGPT (davinci-turbo-0301) to generate the target text formats given the input image caption and instruction. Specifically, as shown in Tab 8, we provide clear instructions and three in-context learning examples [5] for ChatGPT to learn the generation rules, thus generating the desired text formats for baselines.

Table 8: Prompts on ChatGPT for global and local description generation.

Given the original caption and a edit instruction, write a caption after editing. Original Caption: Painting of The Flying Scotsman train at York station Edit Instruction: add airplane wings Final Caption: Painting of The Flying Scotsman train with airplane wings at York station Original Caption: Old Boat at Sunderland Point by Steve Liptrot Global Edit Instruction: remove the boat Description Final Caption: Empty Sunderland Point by Steve Liptrot Original Caption: "Charles Lindbergh ""Spirit of St. Louis""" Edit Instruction: have it be about Beijing Final Caption: "Charles Lindbergh ""Spirit of Beijing""" Original Caption: [CAPTION] Edit Instruction: [INSTRUCTION] Final Caption: Given the original caption and an edit instruction, write a local short description for specific location to describe the object. If it's removing, leave it blank. Original Caption: Painting of The Flying Scotsman train at York station Edit Instruction: add airplane wings Local Caption: airplane wings Original Caption: Old Boat at Sunderland Point by Steve Liptrot Edit Instruction: remove the boat Local Local Caption: Description Original Caption: A demonic looking chucky like doll standing next to a white clock. Edit Instruction: Make the doll wear a hat Local Caption: hat Original Caption: [CAPTION] Edit Instruction: [INSTRUCTION] Local Caption:

D More Qualitative Study

Figure 6 shows the results of top-performing baselines in multi-turn editing scenarios. And the observation is consistent with that shown in Figure 5.

In addition, we show more baselines in the single-turn editing scenario in Figure 7. Even in such a relatively easier scenario, most baselines fail to edit precisely. Although InstructPix2Pix edits the images following the instruction to some extend, it tends to modify the images too much, resulting in the loss of some important details or incorrect changes.

E Annotation Guidelines

E.1 Data Collection

In order to facilitate clear comprehension and proper execution of the task, we provide the workers with a detailed tutorial comprising step-by-step instructions on utilizing the DALL-E 2 platform effectively. Additionally, it includes editing rules and guides them on coming up with textual instructions and obtaining the desired images. Figure 8 illustrates a series of screenshots that accompany the tutorial for reference.

We conduct the task and deploy the interfaces on AMT. Our approach involves a meticulous design of the entire process to streamline the procedure and enhance its efficiency. Furthermore, we ensure that each step of the interface is accompanied by detailed instructions, making it self-contained and easy to follow. Additionally, we provide a tutorial link that remains accessible at all times for reference purposes. Throughout the task, workers are encouraged to provide comments and feedback after each session. Figure 9 displays the interfaces used in our crowdsourcing task for data collection, offering a visual representation of the user experience.

E.2 Human Evaluation

We conduct multiple human evaluation tasks on AMT to assess the quality of our dataset (Section 3.3) and evaluate the generated images from different models (Section 4.4). For these tasks, we design three different types of interfaces. The first type (Figure 10) involves individual evaluation using a 5-point Likert scale to measure the quality of the images. The second type (Figure 11) is a multi-choice comparison task, where evaluators compare four top-performing methods in Table 2 and Table 3, including Text2LIVE, GLIDE, InstructPix2Pix, and fine-tuned InstructPix2Pix on MAGICBRUSH. The last type (Figure 12) is a one-on-one comparison task, providing a more nuanced evaluation between fine-tuned InstructPix2Pix and other strong baselines as well as the ground truth. Both consistency and image quality are assessed in each human evaluation task, with the original image and the textual instruction provided at the beginning.




Figure 6: Qualitative evaluation of multi-turn editing scenario. We provide all baselines their desired input formats (e.g., masks and local descriptions for GLIDE).




Figure 7: Qualitative evaluation of single-turn editing scenario. We provide all baselines their desired input formats (e.g., masks and local descriptions for Blended Diffusion and GLIDE).

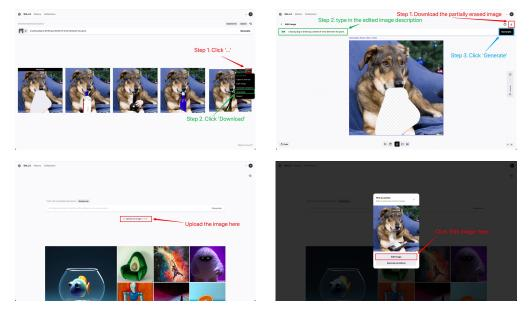


Figure 8: Screenshots we provide in the tutorial to visually illustrate the step-by-step instructions for conducting the task.

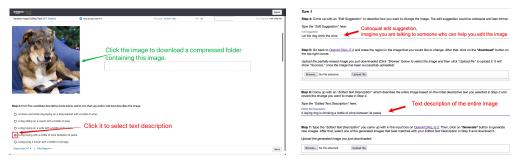


Figure 9: Data collection interface on AMT.




Figure 10: The interface of individual evaluation on AMT to assess the dataset quality as well as generated images by different models.

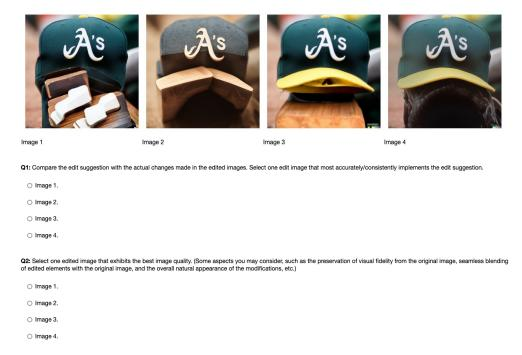


Figure 11: The interface of multi-choice comparison on AMT to evaluate generated images by different models.



Figure 12: The interface of one-on-one comparison on AMT to assess generated images by different models.