# Artificial intelligence adoption in the physical sciences, natural sciences, life sciences, social sciences and the arts and humanities: A bibliometric analysis of research publications from 1960-2021

Stefan Hajkowicz, Conrad Sanderson, Sarvnaz Karimi, Alexandra Bratanova, Claire Naughtin

CSIRO, Australia

Abstract—Analysing historical patterns of artificial intelligence (AI) adoption can inform decisions about AI capability uplift, but research to date has provided a limited view of AI adoption across various fields of research. In this study we examine worldwide adoption of AI technology within 333 fields of research during 1960-2021. We do this by using bibliometric analysis with 137 million peer-reviewed publications captured in The Lens database. We define AI using a list of 214 phrases developed by expert working groups at the Organisation for Economic Cooperation and Development (OECD). We found that 3.1 million of the 137 million peer-reviewed research publications during the entire period were AI-related, with a surge in AI adoption across practically all research fields (physical science, natural science, life science, social science and the arts and humanities) in recent years. The diffusion of AI beyond computer science was early, rapid and widespread. In 1960 14% of 333 research fields were related to AI (many in computer science), but this increased to cover over half of all research fields by 1972, over 80% by 1986 and over 98% in current times. We note AI has experienced boom-bust cycles historically: the AI "springs" and "winters". We conclude that the context of the current surge appears different, and that interdisciplinary AI application is likely to be sustained.

Index Terms—artificial intelligence, machine learning, bibliometric analysis, technology adoption, technology diffusion

# I. INTRODUCTION

The field of artificial intelligence (AI) is generally considered to have got its name at the Dartmouth University conference in the United States in the summer of 1956 [37]. Since that time the field has experienced some ups and downs but has, overall, grown robustly as covered by numerous historical accounts [9], [21], [25], [38], [61]. However, there has been an explosion of AI activity in recent times.

The past few years have seen a surge of investment, research, education, training and scholarly publishing in AI and machine learning [8], [58]. Since 2017 over 700 AI policy initiatives have been launched by over 60 national governments and sub-national jurisdictions [45], [56]. Collectively, these announcements were estimated to include over US\$62 billion of new spending [22]. During 2020, private-sector investment in AI increased by a record 9.3% reaching US\$40 billion [77]. Five out of the seven most influential papers announced by Google Scholar for 2020 were about AI [10]; afterwards, papers related to the COVID-19 pandemic dominated. During 2017–2020 the number of university courses teaching AI increased by 103% at the undergraduate level and 42% at the postgraduate level [77].

Out of all industry and economic sectors, the science and research sector is among the earliest and most enthusiastic adopters of AI technology. AI is a general-purpose technology that can improve the cost-effectiveness, speed, safety and quality of research in practically all fields of endeavour [23]. However, AI may be more than just useful; it could be paradigm-shifting. Some researchers [5] argue that AI will "reshape the nature of the discovery process and affect the organisation of science". A recent workshop hosted by the Organisation for Economic Cooperation and Development (OECD) in Paris [43] examined the potential for AI to address the ongoing productivity slump in science where more research effort is being expended to achieve the same, or lesser, outcomes [6], [7].

Understanding patterns of AI adoption can help researchers anticipate the future potential of this general-purpose technology and invest wisely in capability uplift. However, while there has been much work to explore and understand AI adoption within select fields of research, there have been comparatively few studies examining the diffusion of AI technology across all fields of research. Prior work has also taken narrowly scoped definitions of AI (e.g., machine learning) and limited time-periods relating to the past few decades only. We seek to contribute by analysing the adoption and diffusion of AI technology across all fields of physical sciences, natural sciences, life sciences, social sciences as well as the arts and humanities over history from 1960 to 2021. We have a broad definition of AI encompassing 214 phrases that capture practically every facet of this vast technological capability.

We continue this paper by reviewing prior research relating to the application of bibliometric analysis to analyse patterns of AI adoption within and across fields. We explain how our study contributes. We next describe our methods, including our main data source, The Lens. The Lens may be a comparatively new tool for many researchers alongside well-known databases such as Scopus, Web of Science and Google Scholar. We describe what The Lens is, how we used it and how it compares to existing databases. We then present our results relating to the development, application and diffusion of AI across the fields of research over history. This is followed by a discussion exploring the implications of AI for approaches to human knowledge discovery. We explore whether the AI

<sup>\*</sup> Published in: Technology in Society, Vol. 74, 2023. DOI: 10.1016/j.techsoc.2023.102260

boom-bust cycles of the past are likely to return and the issue of productivity uplift. The paper concludes by arguing that the future impact of AI on knowledge discovery will land somewhere on a spectrum from useful through to paradigmchanging for researchers in most disciplines.

### II. RELATED RESEARCH AND OUR CONTRIBUTIONS

There have been several studies using bibliometric analysis, and related approaches, to examine the adoption and diffusion of AI in various contexts. For example, the Stanford University 2020 AI Index used the Scopus database of peer-reviewed literature to find that 3.8% of all publications were on the topic of AI by 2019 with steep growth in recent years [77]. This is up from 0.82% in the year 2000. The Stanford University study finds the total number of peer reviewed AI publications increased almost 12 times over the 20-year period leading up to 2019.

Another recent prior study [5] examined the diffusion of "neural networks" (NN) – a subset of AI in our schema – across 6 research fields of technology, physical sciences, life sciences, biomedicine, health sciences, social sciences, as well as the arts and humanities. The authors tracked adoption trends during 1990–2018. They identified 260,459 documents on NN in total based on 30 search phrases. They found a "burst of research activity" leading up to 2018 in all research fields. They concluded that AI would likely reshape the process of scientific discovery and change the way science is organised. They also argued that AI will emerge as a new general method of invention.

An earlier study by Frank et al. [17] examined the extent to which major research fields were cited within AI research. Using a bibliometric analysis, it was found that mathematics and computer science were most commonly cited in modern AI research references, with fewer references to philosophy, geography and art. The authors argued that AI research needed to bring in more of the social sciences, and the arts and humanities, to ensure that it would hold relevance to policy makers and society more broadly. A related study using bibliometric analysis with Web of Science data examined AI publishing patterns across countries, academic institutes, collaboration networks, research sponsors and scientific disciplines [34]. This study found that diverse disciplines contributed to the multi-disciplinary development of AI technology.

There have been numerous studies using bibliometric analysis into the impacts of AI within specialised disciplines. For example, Palos-Sánchez et al. [47] examined 73 articles in Web of Science and Scopus in the field of human resources management. Using the Bibliometrix tool they found that AI applied to human resources management was growing constantly and this was likely to continue into the future. They also found that AI applications within this field were focused on topics relating to recruitment and job-applicant selection. They noted an opportunity to expand AI research into other sub-fields within human resources management. Other subjectspecific bibliometric analyses have examined AI application in engineering contexts [62], healthcare settings [19], supply chains [54], renewable energy [78] and education [65]. These studies generally concluded that AI adoption is growing within the given field of research and that it's enabling and changing processes of knowledge discovery. Most studies also pointed towards the likelihood of continued increased AI adoption.

Our analysis supports and extends upon the previous research summarised above. We examine the development and application of AI across practically all fields of research. Our focus is upon the differences and complementarities between research fields; not within a single field of research. We have also introduced new methods and datasets to enable complementary insights in three main ways. First, our analysis is from 1960 to 2021 which covers a longer timespan than previous studies (e.g., 1991 to 2020 by Liu et al. [34], and 1990 to 2018 by Bianchini et al. [5]), including the first two AI springs and winters and the early diffusion of AI outside of computer science fields in the 1980s. Second, we use a more comprehensive set of 214 AI search phrases derived from multiple expert working groups at the OECD [3]. This compares to 30 phrases used by Bianchini et al. [5] which relate to neural networks only (a subfield of AI), and a search strategy by Liu et al. [34] involving partial phrases which, by our estimate, accounts for under half of our AI phrases. Lastly, we examine diffusion across all fields of research with a comprehensive classification system widely used by Scopus [59], called the All Science Journal Classification (ASJC). This captures a much wider range of research disciplines at a more granular scale. We are able to apply the ASJC consistently over the entire 62 year period by using The Lens database [50].

#### III. METHODS AND DATA SOURCES

As the volume, variety and velocity of research publishing continues to grow, bibliometric analysis is becoming an increasingly popular and effective method for understanding patterns and trends in various fields of research [26], [63]. Bibliometric analysis can help by handling large amounts of data (e.g., scholarly publications or citations) and provide quantitative insights into the structural relationships that exist in fields of interest [14]. It has been used to study knowledge diffusion patterns in blockchain technology [48], biotechnology [13] and digital transformation [51]. We used the approach for analysing patterns associated with AI adoption over the past 62 years. Consistent with the bibliometric analysis procedure developed by Donthu et al. [14], this section outlines the methodology for the bibliometric analysis, including the data sources, research field taxonomy, AI search strategy and reporting metrics used in the analysis.

#### A. The Lens Database of Scholarly Publications

Scholarly publication data was sourced from The Lens database (version 8.2), a global database which contains over 224 million scholarly publications and over 137 million intellectual property patents with records dating back to the 1950s [50]. With early work commencing in 1998, The Lens database resulted from a partnership between the Queensland University of Technology and Cambia (both based in Australia). Cambia is a not-for-profit organisation aiming to create tools and technologies that facilitate knowledge sharing and problem solving. The Lens has a non-commercial nature and receives funding from the Bill and Melinda Gates Foundation, the Rockefeller Foundation, and other organisations. The Lens database has previously been used for bibliometric analysis for genetic science [28] and COVID-19 research [27].

Scholarly publication data were extracted for records published up until 31 December 2021. Data in The Lens was accessed using its graphical user interface (GUI) as well as its application programming interface (API) via Python scripts. We used the API to perform customised searches. Data in The Lens is sourced from Microsoft Academic Graph [69], the CrossRef Open Researcher and Contributor IDentifier [20], PubMed [72], Impactstory [46] and Connecting Repositories (CORE) [52].

We note numerous repositories containing research publication data which can be used for bibliometric analyses (e.g., Scopus, Web of Science and Google Scholar). These databases have been reviewed and compared in prior research [68]. The Lens is a relative newcomer and while it is being used by researchers for bibliometric analyses [27], [28] and is well documented [50] it has not yet featured in comparative analyses with existing mainstream databases. Nevertheless, we used The Lens due to its open-access non-commercial model, comprehensive dataset on scholarly publishing drawing upon multiple databases, and high levels of transparency on data provenance. Moreover, some databases like Google Scholar do not have a publicly accessible API. This requires manual searches which are not feasible in a bibliometric analysis with thousands or millions of publications [15]. The Lens provides both an API with comprehensive functionality and a GUI with detailed metadata. The Lens removes some of the constraints built into commercial databases which limit transparency and data access, which in turn enables improved bibliometric analysis.




Fig. 1. Screening of research publications about artificial intelligence.

# B. The All-Science Journal Classification (ASJC)

We used the Elsevier ASJC taxonomy [59] to examine the diffusion of science. The ASJC has three levels. At the most detailed level the ASJC contains 333 unique fields of research. These are grouped under 26 subject level fields which are further grouped under 4 fields of physical sciences, life sciences, health sciences, social sciences and the arts and humanities. Research publications in The Lens are assigned one or more of the 333 third-level fields. The information is derived from the International Standard Serial Number (ISSN) descriptions in the Crossref metadata. The pros and cons of the ASJC versus other subject matter classification systems have been explored by researchers [71]. Both classifications are widely used and well-accepted; we consider the ASJC suitable for our purposes, but note other classifications are possible.

# C. Defining Artificial Intelligence and Identifying Publications for Bibliometric Analysis

There are several publications reviewing paradigms, approaches and concepts about the definition of AI [32], [64], [70]. Consistent with previous analyses conducted by the OECD [3], in this study the definition of AI is operationalised via a set of search phrases. These search phrases are used to identify publications that are related to AI. We used the list of 214 AI-related phrases provided by the OECD [3]. This OECD list of AI-related phrases was developed from a bibliometric analysis of publications classified as AI in the Scopus database, which were then interrogated and refined further using text mining techniques. The candidate list of AI-related phrases was also validated by a panel of AI experts working in business and academic sectors [3].

Other authors, such as Liu et al. [34], have compiled lists of AI search phrases for literature review and bibliometric analysis purposes. We compared the Liu et al. [34] and the OECD lists, and found 113 of the 214 OECD phrases had no matching entry in Liu et al. [34], 76 had a possible matching entry, and 25 had an exact matching entry. These differences are due to the OECD list of AI-related phrases including more granular subfields of AI, such as *pattern recognition* and *computer vision*, which comprise a large share of AI research and publishing. We adopted the OECD list of phrases as we sought a more comprehensive and inclusive definition of AI.

The initial dataset contained all scholarly publications on The Lens during 1960–2021. We chose 1960 as the start year as this was relatively soon after the 1956 summer workshop at Dartmouth University in New Hampshire where the field of AI was first formally given a name. This dataset was filtered by document type, including only records that corresponded to peer-reviewed books, book chapters, journal articles and conference papers/proceedings. These scholarly publication records were then refined using our search strategy to identify AI-related publications. To be selected as an AI-related scholarly publication, a paper needed to contain one or more of the 214 AI phrases developed by the OECD in the title, abstract or keywords. A total of 224 million scholarly publication records

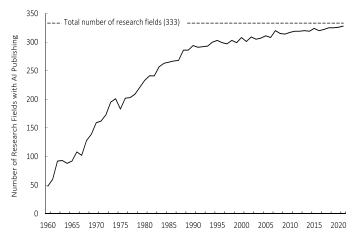


Fig. 2. Diffusion of artificial intelligence technology into research fields.



Fig. 3. Concentration of artificial intelligence publishing across research fields (Gini coefficient).

were identified in The Lens database between 1960 and 2021, approximately 87 million records of which were eliminated as they did not correspond to one of the included document types. A further 137 million records titles, abstracts and keywords were screened for AI-related terms. The final pool consisted of 3,126,436 records which were included in the bibliometric analysis (Fig. 1).

## **IV. RESULTS**

In the year 1960 there were 48 research fields with AIrelated publications, representing 14% of 333 ASJC fields. Most of these were in the fields of computer science, engineering and decision science. AI soon spread into other fields; by 1972 over half of all research fields were related to AI. In 1986 over 80% of research fields had publications related to AI, and today it is over 98%. AI started in the physical sciences and then spread into the life sciences, social sciences, arts and humanities (Fig. 2).

AI diffusion can be measured and visualised with the Gini-Coefficient (GC). Often used to measure wealth inequality, GC is a statistical measure of how evenly distributed a quantity is

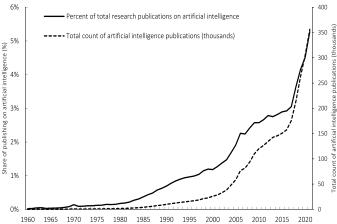


Fig. 4. Artificial intelligence publishing intensity and volume over history.

among a set of categories. The GC value ranges from 0 to 1. When GC = 0, each category has a perfectly equal quantity. When GC = 1, one category has everything with none in the others. We use GC here to determine the spread of AI-related publishing across all 333 fields of research over time. In the year 1960, GC = 0.91 indicating a high concentration of AI publishing in a few fields of research. AI did not diffuse from computer science until the 1970s. However, by 1980 the GC had fallen to 0.72 and has stayed within the range of 0.71–0.76 since that time. One of the reasons it has not fallen further is because the computer science field has increased AI publishing intensity and volume at a faster pace than any other field. As such, the computer science field has maintained a high concentration of AI-related publications in the total publication output (see Fig. 3).

We define AI publishing intensity as the share (percentage) of total publications that are AI-related within a field of research. For all fields of research AI-related publishing started at a tiny fraction; 0.02% of total publication output in 1960. It remained under 1% until 1995. From then until 2017 it increased to 3%. Over the five-year period 2017-2021 it increased to 5.3%. This shows that most of the AI adoption in research has been happening in the past few years. More specifically, over 50% of the total volume of AI research has been published in the past 5 years. The year-on-year growth in AI publishing has averaged at 26% over the past 5 years, compared to 17% for all preceding history (Fig. 4). One of the drivers of recent adoption-growth is the release of accessible AI tools and platforms which have emerged over the past several years [1], [11], [49], [60], such as scikit-learn, TensorFlow, Theano, Caffe, Keras, MXNet, mlpack, PyTorch, CNTK, Auto ML, Open NN and H2O. These and other such tools made AI much more readily available to scientists and researchers from diverse disciplinary backgrounds.

By examining the science domains and second-level research fields (Fig. 5, Table I), it can be seen that the physical sciences have, overall, been the largest adopter and developer of AI research. However, practically all fields of research show

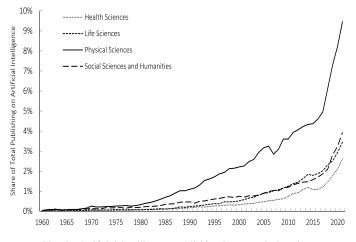


Fig. 5. Artificial intelligence publishing in research domains.

substantial increases in the past 3–5 years. The five fields of research with the biggest 2020 to 2021 year-on-year increases in AI publishing intensity include: dentistry (by 1.9 times); arts and humanities (by 1.4 times); economics econometrics and finance (by 1.3 times); health professions (by 1.3 times); and social sciences (by 1.3 times).

The rising intensity of AI publishing in the arts and humanities is a recent phenomenon; throughout much of history there has been low, or negligible, AI publishing in these fields. Rising share of AI publications in economics is partly being driven by the use of data-driven and AI based approaches for econometric modelling and forecasting. A recent review of machine learning for economic modelling is provided in [40]. The social sciences field captures a highly diverse range of disciplines and contains some fields, such as geography, which are early adopters of AI and are driving recent increases [31]. Overall, there is an unambiguous pattern in the data; AI adoption in research has accelerated in the past few years and AI is now playing an important role in most disciplines. It represents a quarter of total research output in computer science.

## V. DISCUSSION

The results from our bibliometric analysis across all fields of research are consistent with previous reviews of AI conducted within single, or more narrowly defined, fields of research. We found rates of adoption increasing sharply over recent years with the likelihood of continuing into the future. This was found in bibliometric analysis of human resources management [47], engineering [62], healthcare [19], supply chains [54], renewable energy [78] and education [65]. Similar patterns of AI adoption rates have been observed in [31], which examined the use of machine learning in geography and found AI techniques were applied by geographers in cartography, spatial statistics and remote sensing during the 1980s. More recent observations have been made in literature reviews of AI for dentistry [67], chemistry [4], food science [30], agriculture [57], marine science [36], econometrics [40] and veterinary science [16]. There have also been several studies [5], [17], [34], [77] identifying rising multi-disciplinary AI application albeit with different scope, definitions and data sources to our own.

Our results add to this evidence base, further demonstrating how AI is enabling and most likely reshaping longstanding processes of human knowledge discovery. This is demonstrated within numerous well-defined and specialised research fields via bibliometric analysis and systematic literature reviews. Here we show these AI adoption trends are also observable at higher levels across all fields of research in the physical sciences, natural sciences, life sciences, social sciences and the arts and humanities. However, there are some critical uncertainties about how AI development and application by researchers will unfold over the decades ahead. One critical unknown relates to the extent to which the AI boom can be sustained. It is not the first time in history we have seen a boom in AI activity which is followed by a bust [23]. The second critical unknown relates to productivity gains. Evidence of widespread application is not the same as evidence of productivity enhancements. There is every possibility that AI will experience some form of Solow's paradox [2], where information and communications technologies are associated with modest or even negative productivity growth due to adaptation challenges.

We first consider the risk of a downturn in AI adoption of opposite, and potentially equal, magnitude to the current upturn. Historical analyses suggest that there have been two significant surges in AI referred to as "AI springs", followed by two downturns called the "AI winters". The dominant narrative is that the first AI spring was from 1956 to 1974, followed by the first AI winter from 1974 to 1981; the second AI spring was from 1981 to 1987 and the second AI winter was from 1987 to 1993 [61], [9]. Most historic analyses suggest the causes of the winters were related to hype and inflated expectations [21], [25], [38]. In the AI springs, there was much confusion and misunderstanding about what AI was and what it would be capable of doing. Investment money attracted more investment money and AI-related activity increased rapidly. However, when investors realised that AI could not deliver on the perceived promises, research funding was substantially and suddenly reduced. So, are we currently within a third AI spring likely to be followed by a third AI winter? Some researchers have suggested this could be the case, noting that many of the conditions present shortly before the two previous winters are happening today [25], [66], [75].

However, we suggest there is reason to believe the next AI winter is not imminent and may not come at all, at least not in the same form as earlier winters. First, our analyses show that the current surge in AI research far exceeds anything before in history both in the depth (quantity) and breadth (diversity) of AI publishing. Second, the current surge in AI applications is coinciding with advances in hardware, software and cost-effective cloud computing resources, including the recent rise of specialised computing hardware that can handle matrix algebra and support machine learning algorithms [79]. Historical technical and financial barriers that previously limited AI adoption and use are less significant today. With quantum

Fields of Research (second-level ASJC)	1970	1980	1990	2000	2010	2015	2020	2021
Agricultural and Biological Sciences	0.1	0.1	0.3	0.7	1.2	1.5	2.5	2.8
Arts and Humanities	0.0	0.1	0.3	0.4	0.6	0.7	2.3	3.2
Biochemistry Genetics and Molecular Biology	0.1	0.1	0.2	0.4	1.3	1.9	3.2	3.8
Business Management and Accounting	0.5	0.5	0.9	1.3	2.2	2.6	4.8	5.0
Chemical Engineering	0.1	0.0	0.2	0.7	1.0	1.1	4.1	4.8
Chemistry	0.0	0.1	0.2	0.4	0.6	1.0	2.7	3.2
Computer Science	3.7	1.9	6.9	12.4	16.0	17.1	22.7	25.7
Decision Sciences	2.3	1.4	2.1	4.5	7.1	8.5	9.8	11.3
Dentistry	0.0	0.0	0.1	0.3	0.3	0.3	0.9	1.7
Earth and Planetary Sciences	0.1	0.2	0.5	0.9	1.7	2.5	4.4	5.5
Economics Econometrics and Finance	0.0	0.1	0.3	0.8	0.9	1.1	2.7	3.5
Energy	0.1	0.2	0.3	0.8	1.5	2.1	4.5	5.2
Engineering	0.3	0.4	1.6	3.0	4.4	5.2	10.1	11.3
Environmental Science	0.1	0.2	0.3	0.7	1.3	1.7	2.9	3.3
Health Professions	0.1	0.2	0.4	1.1	1.4	2.2	3.2	4.1
Immunology and Microbiology	0.1	0.1	0.1	0.3	0.7	1.4	1.9	2.3
Materials Science	0.1	0.1	0.3	0.5	0.7	0.9	4.2	4.1
Mathematics	0.6	0.8	1.9	4.9	7.9	9.0	12.7	14.1
Medicine	0.0	0.1	0.2	0.3	0.8	1.1	2.2	2.7
Neuroscience	0.1	0.1	0.5	1.1	2.3	3.5	5.1	6.1
Nursing	0.0	0.0	0.1	0.2	0.3	0.5	1.1	1.2
Pharmacology Toxicology and Pharmaceutics	0.0	0.0	0.1	0.3	0.6	0.9	1.7	2.0
Physics and Astronomy	0.1	0.2	0.6	0.8	1.2	1.7	5.6	7.0
Psychology	0.2	0.4	0.7	1.2	1.7	2.2	2.7	2.9
Social Sciences	0.1	0.1	0.3	0.4	0.8	1.2	2.8	3.6
Veterinary	0.0	0.0	0.1	0.1	0.2	0.4	1.0	1.1

TABLE I ARTIFICIAL INTELLIGENCE PUBLISHING INTENSITY IN SECOND-LEVEL RESEARCH FIELDS OVER HISTORY.

computing on the horizon, there is the opportunity to achieve step changes in what is possible in AI and with AI [41], [76].

Next, we can consider the issue of productivity. A key driver for adopting AI in scientific research is its potential to boost the productivity of researchers. Productivity declines in science have been a focus of scientific conferences [43] and some economists have noted that research outcomes have been declining despite increasing research efforts in fields such as agriculture, electrical engineering and medicine [6], [7], [39]. AI could serve as a general-purpose technology that can be applied to lift science and research productivity in all fields of study, similar to the impact of electricity in the early 1920s. Here electricity was attributed to productivity gains in the manufacturing sector and a period of rapid economic growth across the globe known as the "roaring twenties" [24]. While there is emerging evidence that AI is creating a productivity uplift in business [12], [33], [35], [42], [44], [74] it is not yet well demonstrated in the science, research, innovation and technology sectors. More research is needed to examine this issue.

We also tend to hear more about the AI successes than the failures; it is hard to publish a failed AI study. However, the failures do happen and they can be costly. An evaluation of 62 published scientific studies using machine learning for COVID-19 diagnosis and prognosis found none of the models could be used for clinical purposes as they were subject to methodological flaws or biases [55]. Other reviews of machine learning applications in COVID-19 diagnostics have similarly identified a high prevalence of bias in these AI applications which limits their clinical potential [73]. AI-based computer vision applications in radiology have also been criticised [53]. Recognising the shortcomings of AI, and problems for which it is not well-suited, will be an important part of its adoption in application domains.

Despite the challenges AI capability uplift is likely to be firmly on the agenda for individual researchers and research organisations over the coming decade. It is one of the most significant disruptors to the scientific method, and processes of knowledge discovery, throughout history. The current era is when the adoption rates are steepest. There are two perspectives about how the future could unfold. From one perspective AI will be a useful tool which, if used properly, will help researchers do what they already do faster, safer, cheaper and better. This is already a huge boon to the research profession which is experiencing a productivity slump [6] and urgently needs a boost. From the other perspective AI is a game changer that reshapes the fundamentals of knowledge discovery. For example, Gobble [18] explores a roadmap to general artificial intelligence, and Kitano [29] has proposed the "Nobel Turing Challenge" which "aims to develop a highly autonomous AI system that can perform top-level science, indistinguishable from the quality of that performed by the best human scientists".

# VI. CONCLUSION

We are amid a worldwide surge in AI development and application for research. This is happening in the physical sciences, natural sciences, life sciences, social sciences and the arts and humanities. While AI has surged in the past, none of the prior events come close to the magnitude and breadth of the current situation. While some component of this surge may be hype or trend-following, there is likely to be an important and long-lasting substantive component. AI is likely to continue improving the speed, cost-efficiency, safety and overall productivity of scientific research. Beyond mere efficiency gains, over the coming two decades, AI might fundamentally change the scientific method and human approaches to knowledge discovery. The overall implication of this study for researchers, and research organisations, is to invest in the many dimensions of AI capability uplift.

#### REFERENCES

- M. Abadi, P. Barham, J. Chen, Z. Chen, A. Davis, J. Dean, et al. TensorFlow: a system for large-scale machine learning. In USENIX Symposium on Operating Systems Design and Implementation, pages 265–283, 2016.
- [2] D. Acemoglu, D. Autor, D. Dorn, G. H. Hanson, and B. Price. Return of the Solow paradox? IT, productivity, and employment in US manufacturing. *American Economic Review*, 104(5):394–399, 2014.
- [3] S. Baruffaldi, B. van Beuzekom, H. Dernis, D. Harhoff, N. Rao, D. Rosenfeld, and M. Squicciarini. Identifying and measuring developments in artificial intelligence. OECD Science, Technology and Industry Working Papers, No. 2020/05, OECD Publishing, 2020.
- [4] Z. J. Baum, X. Yu, P. Y. Ayala, Y. Zhao, S. P. Watkins, and Q. Zhou. Artificial intelligence in chemistry: Current trends and future directions. *Journal of Chemical Information and Modeling*, 61(7):3197–3212, 2021.
- [5] S. Bianchini, M. Müller, and P. Pelletier. Artificial intelligence in science: An emerging general method of invention. *Research Policy*, 51(10):104604, 2022.
- [6] N. Bloom, C. I. Jones, J. Van Reenen, and M. Webb. Are ideas getting harder to find? *American Economic Review*, 110(4):1104–1144, 2020.
- [7] P. Boeing and P. Hünermund. A global decline in research productivity? evidence from China and Germany. *Economics Letters*, 197:109646, 2020.
- [8] A. Bratanova, H. Pham, C. Mason, S. Hajkowicz, C. Naughtin, E. Schleiger, C. Sanderson, C. Chen, and S. Karimi. Differentiating artificial intelligence activity clusters in Australia. *Technology in Society*, 71:102104, 2022.
- [9] A. Brown. A brief history of AI. Techopedia, 2022.
- [10] B. Crew. Google Scholar reveals its most influential papers for 2020. *Nature Index*, 13 July 2020.
- [11] R. Curtin, M. Edel, O. Shrit, S. Agrawal, S. Basak, J. Balamuta, et al. mlpack 4: a fast, header-only C++ machine learning library. *Journal of Open Source Software*, 8(82):5026, 2023.
- [12] G. Damioli, V. Van Roy, and D. Vertesy. The impact of artificial intelligence on labor productivity. *Eurasian Business Review*, 11(1):1– 25, 2021.

- [13] I. De la Vega, J. Requena, and R. Fernández-Gómez. The colors of biotechnology in Venezuela: A bibliometric analysis. *Technology in Society*, 42:123–134, 2015.
- [14] N. Donthu, S. Kumar, D. Mukherjee, N. Pandey, and W. M. Lim. How to conduct a bibliometric analysis: An overview and guidelines. *Journal* of Business Research, 133:285–296, 2021.
- [15] H. Else. How I scraped data from Google Scholar. Nature News Q&A, 11 April 2018.
- [16] P. Ezanno, S. Picault, G. Beaunée, X. Bailly, F. Muñoz, R. Duboz, H. Monod, and J.-F. Guégan. Research perspectives on animal health in the era of artificial intelligence. *Veterinary Research*, 52(1), 2021.
- [17] M. R. Frank, D. Wang, M. Cebrian, and I. Rahwan. The evolution of citation graphs in artificial intelligence research. *Nature Machine Intelligence*, 1(2):79–85, 2019.
- [18] M. M. Gobble. The road to artificial general intelligence. Research-Technology Management, 62(3):55–59, 2019.
- [19] Y. Guo, Z. Hao, S. Zhao, J. Gong, and F. Yang. Artificial intelligence in health care: Bibliometric analysis. *Journal of Medical Internet Research*, 22(7):e18228, 2020.
- [20] L. L. Haak, M. Fenner, L. Paglione, E. Pentz, and H. Ratner. ORCID: a system to uniquely identify researchers. *Learned Publishing*, 25(4):259– 264, 2012.
- [21] M. Haenlein and A. Kaplan. A brief history of artificial intelligence: On the past, present, and future of artificial intelligence. *California Management Review*, 61(4):5–14, 2019.
- [22] S. Hajkowicz, S. Karimi, T. Wark, C. Chen, M. Evans, N. Rens, et al. Artificial intelligence: Solving problems, growing the economy and improving our quality of life. Report, Data61/CSIRO, Australia, 2019.
- [23] S. Hajkowicz, C. Naughtin, C. Sanderson, E. Schleiger, S. Karimi, A. Bratanova, and T. Bednarz. Artificial intelligence for science - adoption trends and future development pathways. Report, Data61/CSIRO, Australia, 2022.
- [24] S. Harrison and M. Weder. Technological change and the roaring twenties: A neoclassical perspective. *Journal of Macroeconomics*, 31(3):363–375, 2009.
- [25] J. Hendler. Avoiding another AI winter. IEEE Intelligent Systems, 23(2):2–4, 2008.
- [26] Q. Hu, S. Khosa, and N. Kapucu. The intellectual structure of empirical network research in public administration. *Journal of Public* Administration Research and Theory, 26(4):593–612, 2015.
- [27] O. A. Jefferson, D. Koellhofer, B. Warren, T. Ehrich, S. Lang, K. Williams, A. Ballagh, B. Schellberg, R. Sharma, and R. A. Jefferson. Mapping innovation trajectories on SARS-CoV-2 and its variants. *Nature Biotechnology*, 39(4):401–403, 2021.
- [28] O. A. Jefferson, S. Lang, K. Williams, D. Koellhofer, A. Ballagh, B. Warren, B. Schellberg, R. Sharma, and R. Jefferson. Mapping CRISPR-Cas9 public and commercial innovation using the Lens institutional toolkit. *Transgenic Research*, 30(4):585–599, 2021.
- [29] H. Kitano. Nobel Turing Challenge: creating the engine for scientific discovery. npj Systems Biology and Applications, 7(1), 2021.
- [30] I. Kumar, J. Rawat, N. Mohd, and S. Husain. Opportunities of artificial intelligence and machine learning in the food industry. *Journal of Food Quality*, 2021:1–10, 2021.
- [31] A. Lavallin and J. A. Downs. Machine learning in geography past, present, and future. *Geography Compass*, 15(5), 2021.
- [32] S. N. Lehman-Wilzig. Frankenstein unbound: Towards a legal definition of artificial intelligence. *Futures*, 13(6):442–457, 1981.
- [33] U. Lichtenthaler. Substitute or synthesis: The interplay between human and artificial intelligence. *Research-Technology Management*, 61(5):12– 14, 2018.
- [34] N. Liu, P. Shapira, and X. Yue. Tracking developments in artificial intelligence research: constructing and applying a new search strategy. *Scientometrics*, 126(4):3153–3192, 2021.
- [35] E. Malcolm. Flexible solar panels: new stretch of the imagination. CSIRO, Australia, 2021.

- [36] K. Malde, N. O. Handegard, L. Eikvil, and A.-B. Salberg. Machine intelligence and the data-driven future of marine science. *ICES Journal* of Marine Science, 77(4):1274–1285, 2019.
- [37] J. McCarthy. The Dartmouth workshop as planned and as it happened. Stanford University, 2006. http://wwwformal.stanford.edu/jmc/slides/dartmouth/dartmouth/node1.html.
- [38] W. J. McClay. Surviving the AI winter. In Proceedings of the International Symposium on Logic Programming, pages 33–47. MIT Press, 1995.
- [39] T. Miyagawa and T. Ishikawa. On the decline of R&D efficiency. RIETI Discussion Paper Series 19-E-052, Research Institute of Economy, Trade and Industry, Japan, 2019.
- [40] S. Mullainathan and J. Spiess. Machine learning: An applied econometric approach. *Journal of Economic Perspectives*, 31(2):87–106, 2017.
- [41] C. Naughtin, S. Hajkowicz, E. Schleiger, A. Bratanova, A. Cameron, T. Zamin, and A. Dutta. Our future world: Global megatrends impacting the way we live over coming decades. Report, CSIRO, Australia, 2022.
- [42] P. Nikolaev, D. Hooper, F. Webber, R. Rao, K. Decker, M. Krein, J. Poleski, R. Barto, and B. Maruyama. Autonomy in materials research: a case study in carbon nanotube growth. *npj Computational Materials*, 2(1), 2016.
- [43] A. Nolan. Artificial intelligence and the future of science. OECD.AI Policy Observatory, 25 Oct 2021.
- [44] M. S. Norouzzadeh, A. Nguyen, M. Kosmala, A. Swanson, M. S. Palmer, C. Packer, and J. Clune. Automatically identifying, counting, and describing wild animals in camera-trap images with deep learning. *Proceedings of the National Academy of Sciences*, 115(25), 2018.
- [45] OECD.AI. Database of national AI policies. EC/OECD, 2021. https://oecd.ai/en/dashboards/overview.
- [46] E. Orduna-Malea and E. Delgado López-Cózar. Performance behavior patterns in author-level metrics: A disciplinary comparison of Google Scholar citations, ResearchGate, and ImpactStory. *Frontiers in Research Metrics and Analytics*, 2:14, 2017.
- [47] P. Palos-Sánchez, P. Baena-Luna, A. Badicu, and J. Infante-Moro. Artificial intelligence and human resources management: A bibliometric analysis. *Applied Artificial Intelligence*, 36(1), 2022.
- [48] V. Pandey, M. Pant, and V. Snasel. Blockchain technology in food supply chains: Review and bibliometric analysis. *Technology in Society*, 69:101954, 2022.
- [49] A. Paszke, S. Gross, F. Massa, A. Lerer, J. Bradbury, G. Chanan, et al. PyTorch: An imperative style, high-performance deep learning library. In Advances in Neural Information Processing Systems, volume 32, 2019.
- [50] R. Penfold. Using the Lens database for staff publications. Journal of the Medical Library Association, 108(2):341–344, 2020.
- [51] S. Pizzi, A. Venturelli, M. Variale, and G. P. Macario. Assessing the impacts of digital transformation on internal auditing: A bibliometric analysis. *Technology in Society*, 67:101738, 2021.
- [52] N. Pontika, P. Knoth, M. Cancellieri, and S. Pearce. Developing infrastructure to support closer collaboration of aggregators with open repositories. *Liber Quarterly*, 25(4):172–188, 2016.
- [53] S. Purkayastha, H. Trivedi, and J. W. Gichoya. Failures hiding in success for artificial intelligence in radiology. *Journal of the American College* of Radiology, 18(3):517–519, 2021.
- [54] Y. Riahi, T. Saikouk, A. Gunasekaran, and I. Badraoui. Artificial intelligence applications in supply chain: A descriptive bibliometric analysis and future research directions. *Expert Systems with Applications*, 173:114702, 2021.
- [55] M. Roberts, D. Driggs, M. Thorpe, J. Gilbey, M. Yeung, et al. Common pitfalls and recommendations for using machine learning to detect and prognosticate for COVID-19 using chest radiographs and CT scans. *Nature Machine Intelligence*, 3(3):199–217, 2021.
- [56] V. V. Roy, F. Rossetti, K. Perset, and L. Galindo-Romero. AI watch - national strategies on artificial intelligence: A European perspective, 2021 edition. Technical Report KJ-NA-30745-EN-N, Publications Office of the European Union, Luxembourg, 2021.

- [57] J. L. Ruiz-Real, J. Uribe-Toril, J. A. Torres Arriaza, and J. de Pablo Valenciano. A look at the past, present and future research trends of artificial intelligence in agriculture. *Agronomy*, 10(11):1839, 2020.
- [58] C. Sanderson, D. Douglas, Q. Lu, E. Schleiger, J. Whittle, J. Lacey, G. Newnham, S. Hajkowicz, C. Robinson, and D. Hansen. AI ethics principles in practice: Perspectives of designers and developers. *IEEE Transactions on Technology and Society*, 4(2):171–187, 2023.
- [59] Scopus. What are Scopus subject area categories and ASJC codes? Elsevier, 2023. https://service.elsevier.com/app/answers/detail/a\_id/12007.
- [60] H. A. Shehu, R. A. Ramadan, and M. H. Sharif. Artificial intelligence tools and their capabilities. *PLOMS Journal of Artificial Intelligence*, 1(1):13–19, 2021.
- [61] Y. Shin. The spring of artificial intelligence in its global winter. *IEEE* Annals of the History of Computing, 41(4):71–82, 2019.
- [62] A. K. Shukla, M. Janmaijaya, A. Abraham, and P. K. Muhuri. Engineering applications of artificial intelligence: A bibliometric analysis of 30 years (1988-2018). *Engineering Applications of Artificial Intelligence*, 85:517–532, 2019.
- [63] V. Shum, A. Park, E. Maine, and L. F. Pitt. A bibliometric study of research-technology management, 1998-2017. *Research-Technology Management*, 62(1):34–43, 2019.
- [64] A. Simmons and S. Chappell. Artificial intelligence definition and practice. *IEEE Journal of Oceanic Engineering*, 13(2):14–42, 1988.
- [65] P. Song and X. Wang. A bibliometric analysis of worldwide educational artificial intelligence research development in recent twenty years. Asia Pacific Education Review, 21(3):473–486, 2020.
- [66] E. Strickland. The turbulent past and uncertain future of AI: Is there a way out of AI's boom-and-bust cycle? *IEEE Spectrum*, 58(10):26–31, 2021.
- [67] D. Tandon, J. Rajawat, and M. Banerjee. Present and future of artificial intelligence in dentistry. *Journal of Oral Biology and Craniofacial Research*, 10(4):391–396, 2020.
- [68] L. Waltman. A review of the literature on citation impact indicators. *Journal of Informetrics*, 10(2):365–391, 2016.
- [69] K. Wang, Z. Shen, C. Huang, C.-H. Wu, Y. Dong, and A. Kanakia. Microsoft Academic Graph: When experts are not enough. *Quantitative Science Studies*, 1(1):396–413, 2020.
- [70] P. Wang. On defining artificial intelligence. Journal of Artificial General Intelligence, 10(2):1–37, 2019.
- [71] Q. Wang and L. Waltman. Large-scale analysis of the accuracy of the journal classification systems of Web of Science and Scopus. *Journal* of Informetrics, 10(2):347–364, 2016.
- [72] J. White. PubMed 2.0. Medical Reference Services Quarterly, 39(4):382–387, 2020.
- [73] L. Wynants, B. Van Calster, G. S. Collins, R. D. Riley, G. Heinze, et al. Prediction models for diagnosis and prognosis of covid-19: systematic review and critical appraisal. *BMJ*, 369:m1328, 2020.
- [74] C.-H. Yang. How artificial intelligence technology affects productivity and employment: Firm-level evidence from Taiwan. *Research Policy*, 51(6):104536, 2022.
- [75] L. N. Yasnitsky. Whether be new "winter" of artificial intelligence? Lecture Notes in Networks and Systems, 78:13–17, 2019.
- [76] M. Ying. Quantum computation, quantum theory and AI. Artificial Intelligence, 174(2):162–176, 2010.
- [77] D. Zhang, S. Mishra, E. Brynjolfsson, J. Etchemendy, D. Ganguli, B. Grosz, T. Lyons, J. Manyika, J. C. Niebles, M. Sellitto, Y. Shoham, J. Clark, and R. Perrault. The AI Index 2021 Annual Report. arXiv:2103.06312, 2021.
- [78] L. Zhang, J. Ling, and M. Lin. Artificial intelligence in renewable energy: A comprehensive bibliometric analysis. *Energy Reports*, 8:14072– 14088, 2022.
- [79] W. Zhang, B. Gao, J. Tang, P. Yao, S. Yu, M.-F. Chang, H.-J. Yoo, H. Qian, and H. Wu. Neuro-inspired computing chips. *Nature Electronics*, 3(7):371–382, 2020.