# A Cloud-based Machine Learning Pipeline for the Efficient Extraction of Insights from Customer Reviews

Róbert Lakatos, Gergő Bogacsovics\*, Balázs Harangi\*, István Lakatos\*, Attila Tiba\*, János Tóth\*, Marianna Szabó\*, András Hajdu\*

Abstract—The efficiency of natural language processing has improved dramatically with the advent of machine learning models, particularly neural networkbased solutions. However, some tasks are still challenging, especially when considering specific domains. In this paper, we present a cloud-based system that can extract insights from customer reviews using machine learning methods integrated into a pipeline. For topic modeling, our composite model uses transformer-based neural networks designed for natural language processing, vector embedding-based keyword extraction, and clustering. The elements of our model have been integrated and further developed to meet better the requirements of efficient information extraction, topic modeling of the extracted information, and user needs. Furthermore, our system can achieve better results than this task's existing topic modeling and keyword extraction solutions. Our approach is validated and compared with other stateof-the-art methods using publicly available datasets for benchmarking.

*Index Terms*— natural language processing; machine learning; neural networks; unsupervised learning; clustering; keyphrase extraction; topic modeling

# I. INTRODUCTION

Users of social platforms, forums, and online stores generate a significant amount of textual data. One of the most useful applications of machine learning-based text processing is to find words and phrases that describe the content of these texts. In e-commerce, the knowledge contained in data such as customer reviews can be of great value and provide a tangible and measurable financial return. However, it is impossible to efficiently extract information from such large amounts of data using human labor alone.

The difficulty in solving this problem effectively with automated methods is that human-generated texts often contain a lot of noise in addition to substantive details. Filtering the relevant information is further complicated by the fact that different texts can have different characteristics. For example, the document to be analyzed may contain words too common to be distinctive or, for example, information irrelevant to the analysis objective. In fact, different parts of

\* These authors contributed equally.

the text may be considered noise, depending on how we view the data and what we think is relevant. This in turn makes it difficult to solve this task: it is not enough to find some specific information in texts, but we also have to decide what information we need based on the texts.

Our aim is to extract information from textual data in the field of e-commerce. Our application is an end-to-end system that runs on a cloud-based infrastructure and can be used as a service by small and medium-sized businesses. Our system uses machine learning tools developed for natural language processing and can identify those sets of words and phrases in customer reviews that characterize their opinion. We have built a system based on machine learning solutions that effectively handles such text-processing tasks and, in some aspects, outperforms currently available approaches.

To build an application that can be used in an e-commerce environment, we needed a model that could identify topics in texts and provide a way to determine which topics are relevant, given our analysis goals. Therefore, before developing our system, we investigated the N-gram model [1], dependency parsing [2] and embedded vector space-based keyword extraction solutions, and various distance or density-based and hierarchical clustering [3] [4] techniques. In addition, we tested the LDA [5], [6], Top2Vec [7], and BERTopic [8] complex topic modeling methods. We focused on these tools because we found them to be the most appropriate for our goals based on the available literature. It was also important to us that these methods and complex models have a stable implementation, are verifiably executable in our cloud-based environment, and can be adequately integrated.

Extracting information from customer feedback and reviews will achieve the desired result if we can identify the words and phrases that describe the customers' opinions and thus help to further improve a product or service, both from a sales and technical point of view. In other words, it can help increase revenue or avoid potential loss. However, it is not enough to know the frequency of certain words and phrases; it is also necessary to provide the possibility of grouping the phrases according to different criteria. For example, different sentiment features can affect the information value of a frequent phrase. Furthermore, highly negative or positive reviews should be excluded from the analysis due to their bias.

To produce good-quality results, it is important to identify

the text passages that we consider noise. Certain parts of texts are generally considered noise. These include stop words [9], special characters, and punctuation. Removing these words is often one of the first steps in text preprocessing. However, noise is often more difficult to identify. In the case of stop words, for example, a complicated problem is the removal of elements that express negation. While this may seem trivial, it may result in a loss of information, depending on the model's behavior. In addition, removing certain punctuation marks can distort the semantics and lead to information loss. Therefore, it is not possible to address these high-level issues with the general word-level methods. As a result, we needed an adaptive approach to deal with these issues.

We run into further difficulties if we take a higher perspective and look at this problem at the sentence level. Namely, customer reviews can consist of several separate parts describing different problems. These topics are easier to capture in more complex situations at the sentence or sub-sentence level. Therefore, solving the aforementioned problems requires a specialized approach.

Suppose we identify separate text parts, phrases, sentences, or sub-sentences with different meanings. In this case, they can be grouped into useful and useless texts according to their meaning. This is another level of abstraction with its own difficulties in information extraction. One of the critical problems with organizing text into topics is that the number of topics is unknown in advance, and this number changes as the amount of text increases. Finding these semantically distinct sets of text belongs to the topic modeling and text clustering subfields of natural language processing. This is an unsupervised machine learning problem, which is particularly difficult because it requires finding the optimal clusters. Optimal results are obtained when we can create sufficiently dissimilar clusters in the useful customer reviews about a given product. The corpus should be clustered according to the product's substantive information, not word frequency or other properties common to textual data.

In our experience, among the topic modelers, distance or density-based and hierarchical clustering methods, and keyword extraction solutions we have investigated, LDA, Top2Vec, and BERTopic could meet our requirements. However, none of them offered a comprehensive solution for all problems. The clustering and keyword extraction solutions cannot be considered complex enough. The topic modeling tools did not provide us with adequate results without requiring significant modifications in their implementation to adjust their functionality. Therefore, we decided to build our own model. Of course, our solution draws on the experience gained with the models and tools listed above. However, we have taken the building blocks of these approaches and reworked them to better address the problems described.

In the end-to-end system we designed, we used a semantic embedding approach for keyword extraction and applied recursive hierarchical clustering to find relevant topics. It enabled our system to perform parameterizable contentdependent clustering using cosine distance for semantic similarity measurement. With this architecture, we could achieve that our system could adapt to the specific structure of the text.

As a result, we created a model integrated into a pipeline to group the extracted sets based on their semantic meaning. Furthermore, we could influence the density of the resulting sets and remove outliers. Our model can address all these issues by making the extracted words and phrases retain as much information content as possible. To validate this claim, the words and phrases extracted by our model were compared with those extracted by the topic modeling methods LDA, Top2Vec, and BERTopic. We tested their loss of information during the comparison process using a text classification task. As a result, we were able to build a solution better suited to our needs and, based on our measurements, more sophisticated and usable in terms of the resulting topic/keyword groups. Moreover, after removing the irrelevant text passages according to the topic modeling, the extracted text yielded better classification results using a regression model than the text extracted by the topic modeling methods in the literature.

The rest of the paper is organized as follows. In section II, we overview the recent related work. Our methodology, including the dataset used during development and our topic modeling pipeline details, is presented in section III. Then, in section IV, we provide the results of our experiments regarding the performance of the keyword and phrase extraction methods as well as the performance of our model compared to the state-of-the-art. Finally, some conclusions are drawn in section V.

### II. RELATED WORK

#### A. Keyphrase extraction

There are several approaches to extracting keywords from natural language texts. On the one hand, this problem can be approached by deciding which words and phrases are relevant to us depending on the frequency of words. Approaches based on word frequency [10] can be an effective solution for a comprehensive analysis of large texts. However, this approach is less efficient for shorter texts, unless we have some general information about the frequency of words in that language. Furthermore, such approaches can be sensitive to the quality of the text cleaning, depending on the nature of the text.

Dependency parsing [2] is another approach that can be used to extract information from text. This technique attempts to identify specific elements of a text based on the grammatical rules of the language. It can be particularly useful if we have prior knowledge about the type of words that carry the information we are looking for. In our experience, dependency parsing-based solutions tend to work better for smaller texts and sentence fragments compared to frequency-based approaches. When dealing with large amounts of text, it is often helpful to break it down into smaller parts, e.g., into sentences. This approach can improve the accuracy of information extraction. One potential drawback of using dependency parsing is that it can be sensitive to the preprocessing of the text.

Semantic approaches based on text embedding [11]-[13] can also be used to identify keywords. Such an approach involves identifying the relationship between words and parts of the text. This can be done by vectorizing the elements of the text and their larger units, such as sentences, using embedding techniques, and measuring the similarity between them using some metric. The advantage of methods based on this approach is that they are less sensitive to the lack of text cleaning. Their disadvantage is that the quality of the vector space required for similarity measurement largely determines the model's functionality. Furthermore, unlike the previous two approaches, it currently imposes a higher computational burden and works better on smaller texts than on larger texts. However, because of the semantic approach, if the choice of text splitting rules, similarity metrics, and vector space are well chosen, better results can be obtained than with approaches based on frequency or dependency parsing.

In the case of frequency-based techniques, dependency parsing, or semantic embedding, it can generally be said that, although they offer the possibility of finding the essential elements of a text, none of them provides a clear answer to the question of the relationship between the words found and the topics of the text. If we need to find the main terms of the text but also group them according to their content to answer higher-level questions, we need to use clustering or topic modeling.

# B. Clustering

The effectiveness of text clustering is determined by what can be done to transform the text into an embedded vector space that best represents the documents regarding the target task.

There are several ways to vectorize a text. There are frequency-based techniques, such as one-hot encoding or count vectorization [14]. However, there are solutions using more complex statistical methods, such as term frequency [15] and inverse document frequency-based [16] (TF-IDF) techniques or the transformation mechanism of LDA [17]. In addition, we can use semantic embedding like GloVe [11] as a first pioneer, which generates vectors for each word on a statistical basis. However, statistical models were soon replaced by neural networks-based solutions with the rise of word2vec [12], and fastText [13]. With the advent of transformers [18], neural networks with special architectures have emerged that can create semantically superior embedded vector spaces.

Several clustering techniques are available to group the entities in the embedded vector space. In our work, we investigated the k-means [19], agglomerative [4], DBSCAN [20], and HDBSCAN [21] clustering. The source of our problem was that we found that embedded textual entities do not usually form dense regions in the vector space, even for terms with the same meaning. For this reason, either centroid, hierarchical, or density-based methods, in our experience,

would have difficulty handling vector spaces considered for text and word embeddings.

Another problem of working with text-based embedded vector spaces is that, in order to achieve good semantic quality, textual data is currently converted into high-dimensional vectors, which is resource intensive to develop. Although the resource demand can be reduced by various dimension reduction techniques such as PCA [22]–[24], UMAP [25], [26] or T-SNE [27], it results in a loss of information, which in turn can lead to distortions due to the particular structure of the embedded vector space generated from the text.

# C. LDA

Latent Dirichlet Allocation (LDA) is a popular model for extracting text topics. It has the advantage of having efficient and reliable implementations, making it easy to integrate into machine learning systems. To adapt it to a specific context, Batch [28] or Online Variational Bayes [29] methods have become popular. To measure the quality of the topics generated by LDA and thus find the right number of topics, the perplexity [17] values of each topic are computed. For dictionary construction, the bag-of-words [30] technique is a common choice, with lemmatization and stop word removal.

Considering our system, a drawback of this model is that it is a probabilistic statistical method that ignores word order and semantics and is less sensitive to finding smaller topics. It means that it finds fewer topics and cannot isolate finer details. In practice, when using LDA, we tend to focus on e.g., the top 10 words, which narrows down the list of key terms, especially when there are few topics. Although these properties of the model are parameterizable, our experience shows that the more words we select from a given topic, the more the quality of the words or phrases associated with that topic deteriorates. This leads to greater overlap between the words of the topics, which requires further corrections.

### D. Top2Vec

Unlike LDA, Top2Vec uses semantic embedding and does not require stop word removal or lemmatization. Such preprocessing steps can even be detrimental to the model's performance, as they can distort the semantic meaning of the text in the documents.

The quality of semantic embedding-based methods is determined by the embedded vector space they use. This makes Top2Vec sensitive to the vector space of the model it uses on the target corpus. It has the advantage that the model offers a compact topic number determination method and is, therefore, able to search for topics that it considers to be related automatically. In our tests, its main disadvantage was that, like LDA, it proved to be less capable of finding smaller topics.

Although, in our experience, there have been cases where Top2Vec has performed better than LDA, its performance is not consistently better than LDA. In addition, the implementation available for it was not always stable in our development environment.

#### E. BERTopic

BERTopic is also a topic modeling technique that uses semantic embedding. It forms dense clusters using c-TF-IDF [8] for easier clustering. The model is based on the BERT transformer-based neural network [31] and considers the internal representation of BERT to generate the embedded vector space. Like Top2Vec, it does not require stop word removal or lemmatization. As with techniques based on semantic embedding, the model's effectiveness is highly dependent on the quality of the embedded vector space it uses. However, the use of BERT can certainly be considered an effective tool to achieve this goal.

Based on our research, the main drawback is the limitations of the model's implementation, which the developers have encoded. This problem was an unnecessary inconvenience despite the open-source implementation. Unfortunately, the number of words that could be extracted from the topics found was limited by the developers to a total of 30 words, which for us, made the ability to extract targeted information impaired and inflexible. In fact, the low number of retrievable words causes a similar phenomenon as in the case of LDA, where we only focus on the top 10 words per topic.

#### III. METHODOLOGY

Now we present the proper background of our methodology including the dataset used during the development and the details of our topic modeling pipeline.

#### A. Dataset

We used data from the Amazon Review (2018) [32] dataset to evaluate our system. The Amazon Review dataset contains 233.1 million Amazon product reviews (review text, ratings, and auxiliary votes), along with corresponding product metadata and links. For our purposes, we selected the electronic subset of this dataset, which contains 7,824,482 reviews, and created a dataset (hereafter Electronics 50K) as follows. Firstly, we tokenized the review text using the vocabulary and tokenization method of the BERT neural network architecture. The vocabulary used for BERT tokenization is built using the WordPiece [33] subword tokenization algorithm. After tokenization, we kept only those reviews with lengths between 16 and 128 tokens since BERT was used for sentence and word embedding. The maximum input size of BERT is 512 tokens, so we fixed the input size to 128 to fit our own development environment for efficiency reasons. We then performed a uniform sampling to obtain 10,000 reviews for each rating (1 to 5, without fractions). This resulted in a dataset of 50,000 reviews covering 8281, 8267, 8388, 8219, and 8063 different products for ratings from 1 to 5. For a quick impression of how the dataset looks like, see Figures 1 and 2 for its 2D visualizations obtained by PCA and TSNE, respectively.

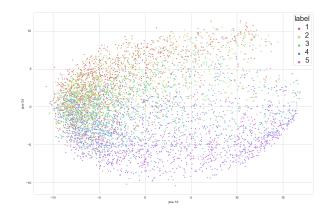


Fig. 1. Embedded vector space from the Amazon dataset depicted by PCA.

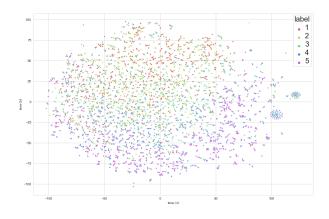


Fig. 2. Embedded vector space of the Amazon dataset depicted by TSNE.

#### B. Keyphrase extraction

1) N-gram-based keyphrase extraction: An established method for extracting the semantic meaning of texts based on the N-gram approach is to examine keywords and the text fragments containing them. In the case of N-grams, the "N" denotes the length of the text fragments (e.g., 2grams, 3-grams); see also Figure 3. This method can generate the sentence narrow context of our keywords, potentially allowing us to examine a few words reviews. The method can be further improved by stop words removal, where the most commonly used words in a given language are omitted from our analysis, and we focus on words with stronger meanings.

The following steps summarise the extraction of keywords using classical language processing tools. Firstly, the text is pre-processed and cleaned, and stop words are removed using an appropriate dictionary. This is followed by extracting noun phrases from which a dictionary can be defined. The last step




Fig. 3. An N-gram example containing a simple review.

is the extraction of keywords and keyphrases, taking into account the noun phrases. This is the contextual extraction of 1, 2, or 3 words depending on the position of the noun phrases in the sentence.

2) Dependency parsing based keyphrase extraction: Once we had broken down the reviews into sentences and identified their respective keywords, we began looking for the contexts of these keywords. We achieved this by applying dependency parsing, an example of which is shown in Figure 4. During this process, we parsed the whole sentence to obtain its grammatical structure and identify "head" words and words that are grammatically connected to them. After this, we identified the keyword kw and its "head" word h, then looked for words that were connected to h while keeping the original order of the words in the sentence. We looked for words connected to h instead of kw because most of the time kw was either an adjective, adverb, or some other word that expressed emotions, sentiments, or qualities and had no particular meaning by itself. So instead of looking for words connected to this term, we focused on the word that is grammatically connected to kw (e.g., a noun). During the search procedure, we excluded common words, such as prepositional modifiers and words representing coordinating conjunctions. This way, the resulting phrase contained the most important parts (nouns, adjectives, etc.) while still being relatively short.

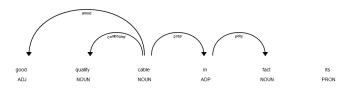


Fig. 4. An example for dependency parsing.

This procedure resulted in very long phrases that were sometimes not much shorter than the original sentence. To decrease their lengths, we integrated a thresholding mechanism into the search procedure to decide which keywords to keep and which to discard. This thresholding was based solely on the sentiment of the keyword: positive keywords were kept if their sentiment score [34] was above 0.89, while negative and neutral ones were kept if their score was above 0.79. The exact thresholding levels were calculated based on our training set and were optimized based on the average length of the resulting contexts and their interpretability. Optimization was a step-by-step method with expert reinforcement. During which, starting from a still meaningful lower value of 0.49 with a step size of 0.1 we produced all possible outputs of a 100-item randomly sampled validation set, based on which the optimal parameters were defined relying on evaluation by human experts. This step-by-step optimization was performed for both positive and negative keywords.

3) Cosine similarity based keyphrase extraction: It is a complex problem to extract the words and phrases from a text that contain the most relevant information with respect to a given analysis goal. This problem has several approaches; each may perform better for different text types. Next, we describe the methods tested on the review dataset detailed above.

One commonly used metric to measure the similarity of two words or even phrases is the cosine similarity measure. Mathematically, it measures the cosine of the angle between two vectors  $x = (x_1, \ldots, x_n), y = (y_1, \ldots, y_n) \in \mathbb{R}^d$ projected in a vector space:

$$\cos(xy) = \frac{xy}{\|x\| \|y\|} = \frac{\sum_{i=1}^{n} x_i y_i}{\sqrt{\sum_{i=1}^{n} (x_i)^2} \sqrt{\sum_{i=1}^{n} (y_i)^2}} \quad (1)$$

The smaller the angle, the higher the cosine similarity. The similarity value is between -1 and 1; full similarity (identity) is described by 1, full dissimilarity by -1, and neutral behavior (orthogonality) by 0. The main advantage of it is that it measures the similarity of the documents irrespective of their size. In contrast, the method of counting the maximum number of common words between the documents can give a false result. For example, if a document grows in size, the number of common words tends to increase, even if the topic is not the same in the two documents.

KeyBERT [35] is a simple-to-use method for keyword extraction based on BERT embeddings. An example of a KeyBERT output is shown in Figure 5.

Supervised learning is the machine learning task of learning a function that maps an input to an output based on example input-output pairs. It infers a function from labeled training data consisting of a set of training examples. In supervised learning, each example is a pair consisting of an input object (typically a vector) and a desired output value (also called the supervisory signal). A supervised learning algorithm analyzes the training data and produces an inferred function, which can be used for mapping new examples. An optimal scenario will allow for the algorithm to correctly determine the class labels for unseen instances. This requires the learning algorithm to generalize from the training data to unseen situations in a 'reasonable' way (see inductive bias).

Fig. 5. An example for keywords extracted by KeyBERT.

#### C. Pre-trained models

1) BERT+R architecture: Dataset labels are formed by user ratings. This means that users rated its elements on a scale of 1 to 5. However, we wanted to build an unsupervised machine learning system that could separate multiple details of the dataset, even if it had a simpler (e.g., binary) scale.

We have designed our system so that, in theory, any other method can be incorporated into the architecture to improve the detection capability. In practice, however, we have built on our own needs and created a sentiment analysis system at this level. We believe a more detailed sentiment-based rating scale would allow for a more efficient sentiment-based evaluation of texts.

We have therefore created a model that can predict the sentiment of a sentence containing a statement on a scale of 1 to 5 with high accuracy. For this we used a pre-trained BERT network and modified its architecture by adding a regression layer to the output instead of a classification layer. We then fine-tuned the specific BERT+R model on our dataset. The resulting model, depicted in Figure 6, allows us to predict sentiment values with finer granularity. Furthermore, our system has become more sensitive to the differences between negation and assertion sentences.

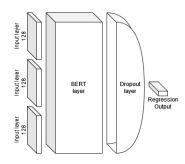


Fig. 6. The BERT+R architecture modified for our system.

2) Sentence BERT: Sentence BERT [36] is a special transformer-based architecture designed for sentence embedding. The network is designed to assign vectors to each sentence such that their similarity is measured by cosine similarity. Basically, Sentence-BERT (SBERT) is a modification of the pre-trained BERT network that uses Siamese and triplet network structures to derive semantically meaningful sentence embeddings.

### D. The modules of the pipeline

For later integration into a commercial application, the information extraction process is implemented as a single pipeline. This pipeline was designed to ensure that the model applied can evolve with the growth and changes of the dataset. In addition, it needs to be stable and easy to maintain so that it can be made available as a service to other applications.

1) Text cleaning: The purpose of text cleaning is to remove characters and text elements from the raw data that do not contain relevant information and may distort the results obtained by the model. This is the first level of our pipeline, where these text transformations are performed to ensure that the text meets the tokenization requirements of the model.

As described in more detail in section III-A, our requirement of tokenization is to work properly with the specialized BERT+R neural network. Text cleaning

removes punctuation and unnecessary spaces that we think might cause noise. In addition, the entire text has been lower-cased, and language-specific abbreviations have been removed to meet the tokenization requirements of the BERT+R model used.

2) Splitting the text into sentences: A single review may contain multiple relevant topics that express the opinion of the customer. We, therefore, needed to find a way to separate the different topics. One sentence or subsentence usually contains one or more statements about the same topic. However, less frequently, users make several statements within a sentence without using punctuation.

Our implementation at this level divided the text along the sentence and sub-sentence ending punctuation used in English. Thus, the information carried by each statement is extracted sentence by sentence.

3) Generating regression-based sentiment values: We predicted sentiment scores after decomposing user reviews into sentences. For this purpose, we used our BERT+R model, which we applied to each sentence. As mentioned earlier, this pipeline uses a modular approach, which means that the module implementing a step can be replaced by any other solution if it improves the performance of the pipeline, i.e., in this case, leads to better sentiment scores.

4) Sentiment-based classification: Based on the sentiment scores predicted by the regression model, each sentence was classified with 3 labels (negative, neutral, positive). Sentences with sentiment scores less than 2 were classified as negative, and sentences with sentiment scores greater than 4 were classified as positive. Consequently, sentences with a sentiment score between 2 and 4 were classified as neutral.

Our research focused mainly on negative statements, so we considered these 3 groups sufficient for further investigation. Of course, the regression values we generated also allow for a finer resolution. This can be seen as a parameter of the pipeline that can be chosen depending on the application.

#### E. Keyphrase extraction

We apply semantic embedding to extract the keywords. For this, the text split into sentences, and the words belonging to each sentence and their bigram and trigram combinations we embedded separately in a 768-dimensional vector space using SBERT. Then we measured the cosine distance of the given words and their bigrams and trigrams from the sentence that contained them. In the next step, we selected from each sentence the top 3 expressions whose semantic meaning is closest to the sentence containing it.

This gave us an item triplet for each sentence, which could contain words and phrases or their negation auxiliaries. In addition, combinations of bigrams and trigrams were used with elementary words since these are the N-gram combinations that still make sense in natural languages. In fact, by maximizing the value of N, we can eliminate redundant combinations.

# F. Keyphrase embedding

After cleaning, classifying, and extracting key terms from the text, to group words and phrases according to their meaning, we need to vectorize them. In other words, we need to represent them so that words and phrases describing similar topics can be identified. To do this, we used the text embedding technique SBERT. It generated a 768-dimensional embedded vector from each extracted key expression. In the resulting embedded vector space, we could apply our own clustering approach for topic search.

# G. Hierarchical and density-based recursive clustering

Embedded vectors were used to group terms with similar meanings. A special property of embedded vector spaces generated from text data is that they are difficult to cluster, as the distances between adjacent vectors are usually similar. However, slightly dense clusters appear in the vector space for similar contents. To extract these slightly dense clusters, we need to remove outliers. To achieve this, we used our own solution. This consists of using hierarchical clustering with recursive execution, as shown in Figure 7.

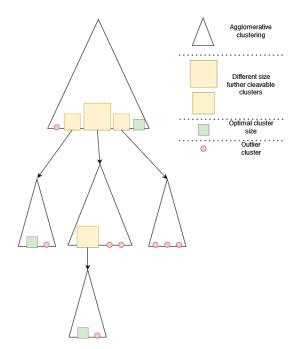


Fig. 7. Recursive clustering considered in our system.

Based on our tests, the elements of slightly dense clusters describe the same topics. Our experience shows that the cosine similarity between these clusters is above 0.7. These slightly denser clusters could be extracted by recursively applying hierarchical clustering. This method re-clusters the clusters with densities below 0.7 in the next clustering cycle. This is repeated until the minimum number of elements (in our case, chosen as 5) or the density value 0.7 is reached. Of course, these hyperparameters of the pipeline can be freely adjusted to improve the generalization ability of our system concerning the nature of the text. The resulting clusters have sufficiently good descriptive properties.

#### H. Computational and development environment

During development and research, we worked in a cloud environment. For data storage, text data was stored in JSON and CSV files in a Hadoop-based storage system [37]. We also used two different clusters for computations for cost efficiency.

We worked with a CPU-optimized virtual environment for operations requiring more CPU computations. This environment was configured with a 16-core AMD EPYC 7452 processor, 128 GB RAM and 400 GB of storage.

For operations with transformer-based neural networks, we used a GPU-optimized virtual environment that was configured with a 12-core Intel Xeon E5-2690 processor, 224 GB RAM, 1474 GB (SSD) cache, and two NVIDIA Tesla P100 (32GB) GPUs.

#### IV. EXPERIMENTAL RESULTS

In this section, we present the methods and results of our experiments. First, we present our experimental results that informed our choice of keyword and phrase extraction methods for our pipeline. Then, in a supervised classification problem, we compare the efficiency of our complex model with that of LDA, Top2Vec, and BERTopic topic modeling solutions.

#### A. Evaluation of keyword extraction solutions

Three solutions were compared to find the best keyword extraction method. 7 independent human experts evaluated their results. To be able to compare and evaluate each model by independent experts, we needed to produce a dataset that human experts could process. For our experiments, we used the Cell Phones and Accessories (CPA) subset of the Amazon Review dataset, from which we randomly sampled 100 sentences (see Supplementary Material 1).

We randomly selected 100,000 products from this subset and chose the 4 products with the most reviews. This step was introduced to ensure that there would be a sufficient number of reviews for the same product, including a sufficient number of explicitly positive and negative samples. The 4 products with the most reviews already provided a sufficient sample for further narrowing. In the next step, we removed the neutral reviews with a rating of 3. This step was introduced because our experience has shown that extracting information from extreme emotional expressions is more difficult. Words with a strong emotional charge and negative sentences can obscure the information, making it difficult to extract. The remaining reviews have been split into sentences, and grammatical abbreviations have been corrected. We then removed sentences containing fewer than 6 or more than 14 words. In our experience, sentences shorter than 6 words generally do not contain meaningful information, and the 14-word upper limit fits well with the length of an average English sentence. From the remaining sentences, we randomly selected 100.

Finally, N-gram, dependency parsing, and semantic embedding-based keyword extraction methods were applied to each of the 100 sentences. The keywords generated by the tested models were evaluated by independent experts, who voted for each sentence which method best extracted the meaning of that sentence. The experts could vote for multiple models or choose the "none of them" category.

The evaluation's result (see Table I) showed that the embedding-based technique dominated in 61% of the cases. Therefore we implemented this method into our framework. In Figure IV-A, the different models' correlation can also be checked regarding this task.

#### TABLE I

EVALUATION OF KEYWORD EXTRACTION MODELS.

Model	votes
None Of Them	15
Embbeded	61
N-gram	15
Dependency Parsing	9

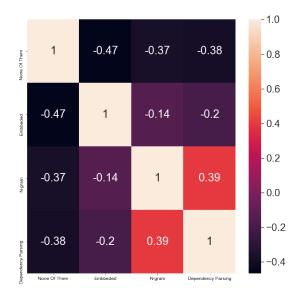


Fig. 8. Correlation between the models based on the votes.

#### B. Topic modeling evaluation

1) Approach: To assess our own and referenced models' information retention capabilities, we trained unsupervised keyword retrieval on a supervised text classification task. Evaluating unsupervised learning models often involves relating them to a supervised classification task, as seen in the case of LDA where binary classification is used to measure its effectiveness.

We hypothesized that if the models can extract meaningful keywords, the accuracy of an independent classification model using only those extracted keywords should be correlated with the information value of the words. This assumption is supported by the observation that text cleaning, which removes noise, improves classification accuracy. However, this improvement is only seen when elements considered noise are removed. Consequently, if words with information value for classification are eliminated, the accuracy of classification models will decrease.

While keyword extraction does not aim to enhance classification accuracy, it is plausible that the quality of the extracted words can impact classification outcomes. If the classification accuracy significantly drops compared to using all text elements, it suggests that the topics and their associated words might not have been correctly extracted. Conversely, when relevant words are extracted, classification accuracy should ideally increase. It is important to note that a keyword extraction system will not always improve classification accuracy in every case. Nevertheless, this evaluation method allows for comparing the relevance of words extracted by different models for information retention.

2) Dataset: For the evaluation, we used the 20newsgroups and Amazon Reviews databases. 20newsgroups is a widely used benchmarking dataset that provides training and test subsets. Furthermore, software packages allow quick and easy use without pre-processing steps. From the 20newsgroups dataset, binary classification tasks were created as follows. The dataset contains 20 classes in 6 categories, so a single class from each category was chosen to obtain sufficiently different elements for binary classification. Finally, from the 6 classes selected (comp.graphics, rec.autos, sci.med, misc.forsale, talk.politics.guns, soc.religion.christian), we created as classification tasks all possible binary combinations with comparing each pair of classes. For an impression of this dataset, see Figures 9 and 10 for its 2D visualizations obtained by PCA and TSNE, respectively.

We have created several classification tasks from the Amazon Reviews dataset. Due to its relatively large size compared to the available resources, a reduced set was used in this case, as it was in the development phase. In this case, the CPA subset was used, as in the evaluation of the keyword extraction models. From the dataset, we selected products with a uniform set of 100 reviews for each class (ratings from 1 to 5). Thus, we created a classification task with 6000 train and 1500 test records, which we used for a 5-label multi-classification.

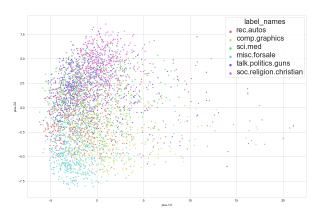


Fig. 9. Embedded vector space of the 20newsgroups dataset depicted by PCA.

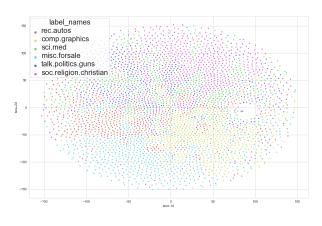


Fig. 10. Embedded vector space of the 20newsgroups dataset depicted by TSNE.

3) Setup: Because of the different approaches of the different models, each model has been set up to maximize their perfromance.

BERTopic has limited configuration options, so we maximized the keyword extraction capability of the model. This means that the maximum number of words that can be defined for a topic is 30.

For Top2Vec, the mincount parameter of the model is responsible for the number of words to extract. Therefore, we tried numbers from 10 to 500. 500 was the maximum value as long as the model was stable in our development environment.

Automatic determination of the number of topics is not built into the LDA by default, so a more complex optimization was performed for this model. In the LDA, a separate parameter can be used to set the number of topics searched for. This parameter was set to be between 2 and 50. Within this range, we tried both online and batch optimization techniques to find the best number of topics. The optimal topic number for the LDA always has the best average perplexity among the selected topics.

In the case of our own model, we left the parameters at the values we had found in our development experience and set them as defaults. This means that each of the topics selected by our model had more than 5 elements and the cosine similarity value between the elements of each topic was greater than 0.7. Sets outside this range were treated as outliers and irrelevant topics.

The topic words extracted from the models were used as a dictionary, and only these words were retained from the datasets for each evaluation of the model for the classification tasks. The texts filtered by the model dictionaries were vectorized using one-hot, count vectorization, and TF-IDF techniques. We then used a simple regression model for each model evaluation. The advantage of the regression model is that it is simple, and the operation of the model can be clearly explained using weights. In each case, the models were trained on a training dataset filtered by the dictionaries generated by the models, and their accuracy was measured on the test set.

4) *Results:* Since we tested several parameters for the LDA and Top2Vec models, we considered their average performances.

On the binary classification tasks, we measured an average accuracy of 89.82% for our own model, 82.75% for LDA with batch optimization, 82.38% for LDA with online optimization, 76.21% for Top2Vec and 79.46% for BERTopic (see Table II). In terms of the number of topics found, our model found 58 topics on average, LDA with batch optimization 7 topics, LDA with online optimization 7 topics, To2Vec 3 topics, and BERTopic 7 topics as enclosed also in Table III. The detailed results for each binary classification task and topic modeling approach are enclosed in Supplementary Material 1.

TABLE II

AVERAGE ACCURACY FOR BINARY CLASSIFICATION.

Model	TF-IDF	Count vect.	One-hot
BERTopic	80.21%	79.57%	78.61%
Keyphrases embedding	90.92%	89.18%	89.35%
LDA (batch)	83.99%	82.09%	82.25%
LDA (online)	83.58%	81.69%	81.86%
Top2Vec	77.11%	76.04%	75.48%

For the multi-classification tasks, our model provided an average accuracy of 45.24%, we got 35.73% for LDA with batch optimization, 35.48% for LDA with online optimization, 39.41% for Top2Vec and 42.8% for BERTopic; see Table IV. In terms of the number of topics found, our model found 64 topics on average, LDA with batch optimization 2 topics, LDA with online optimization 2 topics, Top2Vec 17 topics, and BERTopic 94 topics; see Table V.

#### TABLE III

#### NUMBER OF TOPICS AND VOCABULARY SIZES FOR BINARY CLASSIFICATION.

Model	Topic number	Vocabulary size
BERTopic	7	127
Keyphrase embedding	58	3867
LDA (batch)	7	5859
LDA (online)	7	6061
Top2Vec	3	100

#### TABLE IV

AVERAGE ACCURACY FOR MULTI-CLASSIFICATION.

Model	TF-IDF	Count vect.	One-hot
BERTopic	46.13%	40.27%	42.00%
Keyphrase embedding	48.47%	43.33%	43.93%
LDA (batch)	37.29%	34.87%	35.03%
LDA (online)	36.98%	34.41%	35.03%
Top2Vec	41.88%	37.89%	38.47%

# TABLE V

# NUMBER OF TOPICS AND VOCABULARY SIZES FOR MULTI-CLASSIFICATION.

Average values						
Model	Topic number	Vocabulary size				
BERTopic	92	1357				
Keyphrase embedding	64	2860				
LDA (batch)	2	2242				
LDA (online)	2	2275				
Top2Vec	17	371				

#### V. CONCLUSIONS

This paper outlines the difficulties of applying information retrieval from texts when accounting market considerations. In doing so, we have pointed out that the popular literary methods we have studied and tested in natural language text processing cannot comprehensively address these considerations. Indeed, in order to solve a target task effectively, we need to focus on aspects for which the solutions we tested did not work satisfactorily. Our experience, therefore, suggests that there is currently no general solution to the problems of information retrieval and topic modeling.

In our development work, we have tried to review the various possible solutions and combine and refine them to meet our needs. By doing the necessary research, we could develop solutions that could put together these elements in a uniform pipeline. As a result, we have created a complex pipeline model that performs the minimum necessary steps of data cleansing, finds key terms, and organizes them into coherent topics. The process is consistent and produces a result that proves to be more efficient than the available literature models.

The complex pipeline we propose is a computational cloud-based system that, based on our measurements, has good information retention and can use semantic embedding to find key terms and the topics around which they cluster. This provides us with more responsive and usable system results than other solutions. In addition, the steps of the overall process have been designed and implemented in a well-separated way so that additional elements needed for other target tasks can be easily inserted between each step.

#### ACKNOWLEDGEMENT

This work is partly funded by the projects GINOP-2.3.2-15-2016-00005 supported by the European Union, cofinanced by the European Social Fund, and by the project TKP2021-NKTA-34, implemented with the support provided by the National Research, Development, and Innovation Fund of Hungary under the TKP2021-NKTA funding scheme. Further funding was provided by the Project no. KDP-2021 that has been implemented with the support provided by the Ministry of Culture and Innovation of Hungary from the National Research, Development and Innovation Fund, financed under the C1774095 funding scheme.

# Supplementary Material 1 Result of the human evaluation of the performance of different keyword extraction approaches

Here, we summarize all the human expert evaluations on the performance of the different keyword extraction approaches we studied. The Amazon Review (2018) dataset was used for this evaluation. Next, we present the extracted keywords and the corresponding votes for 100 reviews from this dataset.

#### TABLE VI

Rev	views/Models/Extracted k	eywords	Ex	perts	vot	es
Embedded (E)	N-gram (N)	Dependency parsing (DP)	None	E	Ν	DP
	if anyone has had a sim	ilar failure post a comment	1		1	
anyone similar failure	failure post	failure post	0	6	1	2
	well this past weekend i v	went on a kayak camping trip	1			
ak camping trip	weekend camping trip	weekend camping trip	0	1	7	2
		phone while it is in a case	1		1	
not charge phone	charge phone case	charge phone case	0	7	1	0
	this is the best quality	powerbank i have owned				
best quality power	best quality	best quality	0	1	2	7
		gging in you phone				1
better plug ging	better plugging phone		3	0	3	0
		looking for a good, quick car	charger			
good quick car	car charger	car charger	0	0	2	7
		her would be more reliable				
money wish ker	wish anker	wish anker	7	0	0	0
he	eats up your phone a lot ar	nd does not charge up past 609	6			
heats phone lot	heats phone lot	heats phone lot	0	7	7	2
		vy and has a super sleek look				
sleek look	love sleek look	love sleek look	0	7	4	4
	didt work a	as the first one				
first one	work didt	work didt	0	3	2	5
	got that all figu	red out after a bit				
figured out after	figured bit	figured bit	1	6	0	0
	it is a little he	avy but it is good				
little heavy good	little heavy good	little heavy good	0	3	3	5
then i		works fine did not notice any	thing			
car works fine	car works	car works	3	4	0	0
	i enjoyed us	ing this i guess				
enjoyed using guess	enjoyed guess	enjoyed guess	0	1	1	7
	got it for my	brother as a gift				
my brother gift	brother gift	brother gift	0	6	6	3
	it for 3 days and now it sta	arts to charge and stops immed	liately			
loved 3 days	stops immediately	stops immediately	0	1	7	7
	i am so sick of	poor quality imports				1
sick poor quality	sick quality	sick quality	0	7	0	0
		for the price point	1			
always best price	best price	best price	0	5	5	1
	now i have to shop agai	n and it will not be for this	1			
shop again not	shop not	shop not	1	5	1	0
		cking for new releases				
constantly checking new		constantly releases	2	4	1	0
. · ·	•	•	L	1	1	

#### Expert evaluation of keyword extraction models for reviews 1 to 20.

#### TABLE VII

#### EXPERT EVALUATION OF KEYWORD EXTRACTION MODELS FOR REVIEWS 21 TO 40.

	Reviews/Models/Extracted key	words	Ex	perts	' vot	es
Embedded (E)	N-gram (N)	Dependency parsing (DP)	None	Е	Ν	DP
	works well in my subaru outback does r	not pop out from regular road vibrations	1	1		
regular road vibrations	works subaru outback	works subaru outback	1	1	6	0
	no cables, not	ning to plug in		1		
no cables nothing	cables nothing	cables nothing	0	7	0	3
	i thought this was a fast chargin		1	1		1
charging realized not	fast charging	fast charging	2	5	0	0
	i have to admit i a	m an anker addict				
ker addict	anker addict	anker addict	0	0	7	1
	charges her battery pack, iphone, ipad, a	and lipstick battery all at the same time	1	1	1	
pack iphone ipad	pack iphone battery	pack iphone battery	7	0	0	0
	it charges 5 t	hings at once	1	1		
charges 5 things	charges things	charges things	0	7	1	1
	anker apologized for my inconvenience a	and sent me a replacement within 2 days		1		
within 2 days	anker apologized inconvenience	anker apologized inconvenience	0	0	7	3
•	i bought this not to long ago an					<u> </u>
ago already not	bought not long ago already not working		0	7	2	0
<u> </u>	working great using the b			1		<u> </u>
wall unit apple	unit apple	unit apple	5	2	0	0
	this charger does n					L
not do quick	charger charge	charger charge	1	6	0	3
	no big deal, right, still hav					
three port chargers	port chargers	port chargers	0	6	1	1
1 0	its subtle enough to be					
subtle enough class	classy informative	classy informative	0	1	6	6
	i use it to power my ho					<u> </u>
use power hot	power hotspot device	power hotspot device	1	0	6	1
	good but it is t					
long size	long size	long size	0	7	7	5
	i need something dep		1			
need something depend	need something	need something	3	3	1	1
0 1	does not stay plugged in		1		1	1
not stay plug	stay accessory	stay accessory	0	7	0	0
J 1 8	it will also not c		-		-	
not charge phone	charge phone	charge phone	0	7	0	0
0 1	it will not supply pow		1	1	I	L
not supply power	power iphone	power iphone	0	7	0	0
11 2 1	must be in the center of the pho-		1	1	I	L
must center phone	phone charge	phone charge	1	6	0	0
1	that is not the case w		1	-	-	
not case an	case anker charger	case anker charger	3	0	2	1

### TABLE VIII

# Expert evaluation of keyword extraction models for reviews 41 to 60.

i did not return it in time,	Dependency parsing (DP)	None	E	Ν	DD
i did not return it in time,		Tione	Ľ	IN	DP
	so i get to eat the cost				
get eat cost	get eat cost	2	5	5	0
the problem is, this new one,	only charges it normally				
charges normally	charges normally	0	7	3	0
i used both, but more so	the smaller model				
smaller model	smaller model	1	6	1	1
super glad i got	one of these				
super glad got	super glad got	0	7	7	7
then within second	ds it turns off		1	1	
within seconds turns	within seconds turns	1	5	2	0
is a little disappointing because	i expected more from anker		1	1	
		0	7	0	0
not issue work	not issue work	5	2	2	0
ker is very reliable though so i	would stick with this brand				
anker reliable though		0	6	5	3
one remaining works					
time works	time works	1	5	0	0
an easily take 8-12 hours becau	se it used micro usb to charge				
		1	6	6	0
		0	7	6	0
when anker let me give you m					
opinion testing	opinion testing	0	6	1	0
ust got it so will add on if som					
		2	2	0	3
		2	4	1	1
		2	5	1	1
		night			
		0	7	1	7
		0	6	0	1
			_	_	
		1	6	0	1
			-	-	
		0	7	0	0
		-		-	
		4	3	0	2
	i used both, but more so smaller model super glad got then within second within seconds turns is a little disappointing because disappointing anker not an issue for me bec not issue work tker is very reliable though so i anker reliable though one remaining works time works an easily take 8-12 hours becau micro usb charge s was not any different and live lives brands reputation when anker let me give you n opinion testing ust got it so will add on if som something significant still a good h charg charger price hard to get phone in hard get er to charge the actual product forever charge works better than samsung pod i love the first one so much love gift as such, it is not a replacement replacement original charger	i used both, but more so the smaller model   smaller model   super glad got   super glad got   within seconds turns   within seconds turns   within seconds turns   is a little disappointing because i expected more from anker   disappointing anker   not an issue for me because i am at work   not issue work   anker reliable though   anker reliable though   anker reliable though   one remaining works 75% of the time   time works   an easily take 8-12 hours because it used micro usb to charge   micro usb charge   micro usb charge   micro usb charge   swas not any different and lives up to the brands reputation   lives brands reputation   lives brands reputation   lives brands reputation   when anker let me give you my opinion after testing it out   opinion testing   ust got it so will add on if something significant   something significant   something significant   something signifi	i used both, but more so the smaller model smaller model   smaller model smaller model   super glad got super glad got   of then within seconds it turns off   within seconds turns within seconds turns   is a little disappointing because i expected more from anker   disappointing anker 0   not an issue for me because i am at work   not issue work not issue work   not issue work not issue work   anker reliable though anker reliable though   anker reliable though anker reliable though   an easily take 8-12 hours because it used micro usb to charge 1   s was not any different and lives up to the brands reputation 0   opinion testing opinion testing 0   opinion testing opinion testing 2   still a good h charger for the price 2   hard get hard get 2   hard get hard get 2   opinion testing 0 0   opinion testing 0 0   opinion testing opinion testing 0   owthen anker let me give you my opinion after testing it out <td>i used both, but more so the smaller model smaller model smaller model 1 6 super glad got one of these super glad got super glad got 0 7 then within seconds it turns off within seconds turns it turns off disappointing because i expected more from anker disappointing anker 0 7 not an issue for me because i am at work not issue work not issue work 5 2 iker is very reliable though so i would stick with this brand anker reliable though so i would stick with this brand one remaining works 75% of the time time works 1 5 an easily take 8-12 hours because i tused micro usb to charge micro usb charge micro usb to charge 1 6 s was not any different and lives up to the brands reputation lives brands reputation lives brands reputation 0 7 when anker let me give you my opinion after testing it out opinion testing opinion testing 0 6 ust got it so will add on if something significant 2 2 something significant something significant 2 2 something significant something significant 2 2 still a good h charger for the price charger price charge for the price 2 thard get 1 6 hard get 1 6 hard get 2 5 er to charge 1 6 forever charge 0 7 works better than samsung pod which does not work at all works better than samsung pod which does not work at all works better than samsung pod which does not work at all works better pod 1 6 i love gift 1 6 as usuch, it is not a replacement for the original charger replacement original charger 7 but mine come with one usb port not working on day one</td> <td>i used both, but more so the smaller model i used both, but more so the smaller model   smaller model smaller model 1 6 1   super glad got super glad got 0 7 7   then within seconds it turns off within seconds turns 1 5 2   is a little disappointing because i expected more from anker 0 7 0   not an issue for me because i am at work 5 2 2   her is very reliable though so i would stick with this brand anker reliable though 0 6 5   one remaining works 75% of the time 1 5 0 0 7 6   micro usb charge micro usb charge 1 6 6 5   one remaining works 75% of the time 1 5 0   micro usb charge micro usb charge 1 6 6   s was not any different and lives up to the brands reputation 1 7 6   owhen anker let me give you my opinion after testing it out opinion testing 0 6 1   ust got it so will add on if something significant 2 2 0</td>	i used both, but more so the smaller model smaller model smaller model 1 6 super glad got one of these super glad got super glad got 0 7 then within seconds it turns off within seconds turns it turns off disappointing because i expected more from anker disappointing anker 0 7 not an issue for me because i am at work not issue work not issue work 5 2 iker is very reliable though so i would stick with this brand anker reliable though so i would stick with this brand one remaining works 75% of the time time works 1 5 an easily take 8-12 hours because i tused micro usb to charge micro usb charge micro usb to charge 1 6 s was not any different and lives up to the brands reputation lives brands reputation lives brands reputation 0 7 when anker let me give you my opinion after testing it out opinion testing opinion testing 0 6 ust got it so will add on if something significant 2 2 something significant something significant 2 2 something significant something significant 2 2 still a good h charger for the price charger price charge for the price 2 thard get 1 6 hard get 1 6 hard get 2 5 er to charge 1 6 forever charge 0 7 works better than samsung pod which does not work at all works better than samsung pod which does not work at all works better than samsung pod which does not work at all works better pod 1 6 i love gift 1 6 as usuch, it is not a replacement for the original charger replacement original charger 7 but mine come with one usb port not working on day one	i used both, but more so the smaller model i used both, but more so the smaller model   smaller model smaller model 1 6 1   super glad got super glad got 0 7 7   then within seconds it turns off within seconds turns 1 5 2   is a little disappointing because i expected more from anker 0 7 0   not an issue for me because i am at work 5 2 2   her is very reliable though so i would stick with this brand anker reliable though 0 6 5   one remaining works 75% of the time 1 5 0 0 7 6   micro usb charge micro usb charge 1 6 6 5   one remaining works 75% of the time 1 5 0   micro usb charge micro usb charge 1 6 6   s was not any different and lives up to the brands reputation 1 7 6   owhen anker let me give you my opinion after testing it out opinion testing 0 6 1   ust got it so will add on if something significant 2 2 0

# TABLE IX

# Expert evaluation of keyword extraction models for reviews 61 to 80.

Re	views/Models/Extracted keyw		Ex	perts	' vot	es
Embedded (E)	N-gram (N)	Dependency parsing (DP)	None	Е	Ν	DP
	v at the receiving end of a					
3 foot cable	foot cable load	foot cable load	0	5	1	0
i have o	whed this battery bank for over	er a year and could not be happ	ier			
battery bank year	bank year	bank year	6	1	0	0
	takes forever to c	harge a phone	1			
forever charge phone	forever charge	forever charge	0	3	1	6
	will not charge my phone for	longer than a few seconds	1			1
not charge phone	phone seconds	phone seconds	1	6	0	0
a	nd now after 1month use the c	charger will not fully charge				1
not fully charge	use charger charge	use charger charge	0	7	0	0
	after troubleshooting, 2 of the	ports must have gone bad			1	I
must gone bad	troubleshooting ports	troubleshooting ports	1	5	1	1
	only worked for a	couple weeks				
worked couple weeks	only worked couple weeks	only worked couple weeks	0	6	6	0
	because it looks nice s	o i give it a 2 stars				
nice give 2	nice stars	nice stars	0	4	0	4
	also when i have any question	on they are nicely to help				
question nicely help	also question nicely help		0	7	4	1
· · ·	i ordered this for my					
ordered myself christmas	ordered christmas	ordered christmas	0	6	3	3
anker	has recently become my go to	brand for charging accessories				
brand charging accessories	anker brand charging	anker brand charging	2	5	1	0
did not work	well with my phone switched	to samsung and now have no p	roblems			
samsung no problems	phone samsung problems	phone samsung problems	0	7	0	0
i am	very happy with it and definit	ely would recommend to others				
happy definitely would	happy others	happy others	0	2	0	6
the	best charger we have ever had	and we have used quite a few				
ever used quite	best charger	best charger	0	3	5	5
2	i can not say enough abou	it this portable charger				
portable charge r	portable charger	portable charger	1	4	4	3
· · · ·	nope, anker did not p					1
not pay say	nope anker	nope anker	1	5	1	1
		can accommodate all my charge	ing need	s	1	
accommodate charging needs		bought charger	0	6	1	0
	does a great job stayi					
great job staying	job staying way	job staying way	4	3	1	3
	this is a powerf		1	1	1	1
powerful little guy	powerful guy	powerful guy	0	7	6	7
this powe		d worked well, but only for a w	hile		1	1
	bank huge capacity	bank huge capacity	0		5	5

# TABLE X

# Expert evaluation of keyword extraction models for reviews 81 to 100.

	Reviews/Models/Extracted keyw		Experts' votes			±S
Embedded (E)	N-gram (N)	Dependency parsing (DP)	None	E	Ν	DP
	chargers my s7 edge faster than any	other charger that i have or tried				
faster charge r	chargers faster charger	chargers faster charger	0	3	3	3
	purchased on 3-sep-2015, worked	fine till it died on 3-jun-2016	1		1	
2015 worked fine	till till	till till	4	2	0	0
	we bought two of these anker 40	w/5-port chargers a while back				1
two ker 40	anker chargers	anker chargers	2	4	2	0
	this is an update to my revi	ew of this product earlier				
update review product	update review	update review	0	6	5	2
X X	purchased a powerp	ort 5 in sep 2014				L
5 sep 2014	sep 2014	sep 2014	4	2	0	0
1	overall i am still satisfied v	with the wireless charger	1			<u> </u>
still satisfied wireless	satisfied charger	satisfied charger	0	3	4	5
	does not give a	a true charge				<u> </u>
not give true	does not give true charge	does not give true charge	1	1	6	0
6	wish i could give thi	is product no stars			-	
product no stars	wish product	wish product	1	6	0	0
r	they were great w					
great they lasted	great lasted	great lasted	3	3	0	2
8	i have tried two different email					
email addresses marketing	email addresses	email addresses	0	4	0	4
8	it is been dead for past several month	h, i should probably throw in trash				
dead past several	dead past several month probably throw trash		0	2	3	3
I	i really like it					
really like it	really like portability	really like portability	0	1	7	5
	totally safe to use and			-		
totally safe use	safe use	safe use	0	7	4	4
	pretty light does not					
light does not	light alot	light alot	4	0	1	2
	this is a great product and cha			~	-	
great product charges	great product	great product	0	3	7	7
great product entrages	it charges my phone just			0		
charges phone placed	charges phone	charges phone	1	4	5	5
enarges phone placed	i made sure to charge it before,		1		5	
charge packed pack	charge pack	charge pack	3	4	1	0
enange puened puen	we have a few of these and no					
having problems	problems	problems	0	6	4	5
naving problems	this one was	1	0	U	-	
one no better	no better	no better	0	3	5	3
one no better	i have gotten better response times from		0	5	5	
3rd party seller	party seller ratings	party seller ratings	4	3	0	0
Sid party seller	party series ratings	party series ratings		5	0	

# Supplementary Material 2 Average number of topics and vocabulary sizes found by the different models and their classification results

Here we summarize all the models and their outputs in terms of the number of topics and vocabulary sizes they found for the 20newsgroups dataset. We also present their results for a classification task using different embedding strategies. The results for each model are presented in separate tables below. The columns *Topic number* and *Vocabulary size* contain the averages of the different runs for each model. It can be seen that our approach outperforms the others with respect to the classification problem investigated.

Classes	Topic number	Vocabulary size	TF-IDF	Count vectorization	One-hot
0 vs 1	11	161	83.95%	86.62%	85.35%
0 vs 2	2	58	63.31%	62.29%	60.76%
0 vs 3	21	374	90.63%	87.8%	87.29%
0 vs 4	3	67	81.54%	75.56%	78.88%
0 vs 5	3	69	83.99%	82.85%	82.59%
1 vs 2	4	71	75.38%	77.27%	75.51%
1 vs 3	7	134	86.01%	86.13%	85.24%
1 vs 4	5	89	77.11%	76.84%	75.53%
1 vs 5	4	70	83.5%	85.01%	84.76%
2 vs 3	12	216	90.08%	91.09%	88.8%
2 vs 4	2	60	67.89%	65.53%	62.5%
2 vs 5	2	60	67.0%	68.01%	67.38%
3 vs 4	16	318	92.04%	91.91%	90.58%
3 vs 5	5	98	91.24%	90.86%	92.01%
4 vs 5	2	60	69.42%	65.75%	61.94%

#### TABLE XI RESULTS OF THE BERTOPIC MODEL.

#### TABLE XII

#### RESULTS OF THE LDA MODEL WITH BATCH OPTIMIZATION.

Classes	Topic number	Vocabulary size	TF-IDF	Count vectorization	One-hot
0 vs 1	4	4730	84.67%	82.22%	82.42%
0 vs 2	4	5626	82.99%	78.83%	78.99%
0 vs 3	10	6130	84.78%	82.46%	82.13%
0 vs 4	4	6067	84.58%	82.38%	82.25%
0 vs 5	3	5008	84.88%	83.26%	83.42%
1 vs 2	5	5568	81.09%	78.55%	78.46%
1 vs 3	4	4382	83.41%	82.21%	82.3%
1 vs 4	4	5489	81.71%	80.21%	80.15%
1 vs 5	3	4526	84.98%	83.7%	83.88%
2 vs 3	30	8714	86.66%	84.63%	85.19%
2 vs 4	5	6364	80.66%	77.98%	78.67%
2 vs 5	10	7186	84.18%	82.26%	83.34%
3 vs 4	5	6220	86.32%	85.28%	85.27%
3 vs 5	10	6580	86.41%	85.68%	85.8%
4 vs 5	3	5307	82.56%	81.7%	81.55%

#### TABLE XIII

### RESULTS OF THE LDA MODEL WITH ONLINE OPTIMIZATION.

Classes	Topic number	Vocabulary size	TF-IDF	Count vectorization	One-hot
0 vs 1	4	4910	84.76%	82.37%	82.19%
0 vs 2	4	5790	82.39%	78.2%	78.59%
0 vs 3	10	6247	84.6%	82.44%	82.13%
0 vs 4	4	6147	83.72%	81.35%	81.47%
0 vs 5	3	5049	84.98%	83.33%	83.67%
1 vs 2	5	5775	80.16%	77.41%	77.29%
1 vs 3	4	4647	83.37%	82.34%	82.45%
1 vs 4	4	5721	80.89%	79.44%	79.31%
1 vs 5	3	4645	84.79%	83.63%	83.88%
2 vs 3	30	9135	86.55%	84.62%	85.21%
2 vs 4	5	6772	80.02%	77.43%	78.08%
2 vs 5	10	7307	83.27%	81.44%	82.23%
3 vs 4	5	6342	86.03%	85.22%	85.26%
3 vs 5	10	6765	86.23%	85.29%	85.29%
4 vs 5	3	5671	81.96%	80.88%	80.85%

# TABLE XIV

#### RESULTS OF THE TOP2VEC MODEL.

Classes	Topic number	Vocabulary size	TF-IDF	Count vectorization	One-hot
0 vs 1	2	66	73.86%	71.83%	71.89%
0 vs 2	2	56	62.25%	61.19%	60.72%
0 vs 3	4	142	81.73%	80.12%	80.17%
0 vs 4	3	94	76.98%	75.21%	75.23%
0 vs 5	3	132	84.16%	83.84%	83.02%
1 vs 2	2	86	67.61%	66.27%	66.44%
1 vs 3	4	138	84.31%	83.99%	83.04%
1 vs 4	4	150	77.57%	75.46%	75.64%
1 vs 5	3	116	82.58%	82.56%	81.19%
2 vs 3	3	120	81.79%	80.98%	80.34%
2 vs 4	2	86	68.99%	67.87%	67.24%
2 vs 5	1	51	67.38%	67.86%	66.18%
3 vs 4	2	62	84.31%	83.07%	82.52%
3 vs 5	2	90	88.13%	87.12%	86.8%
4 vs 5	3	106	75.0%	73.21%	71.81%

#### TABLE XV

# RESULTS OF OUR MODEL.

Classes	Topic number	Vocabulary size	TF-IDF	Count vectorization	One-hot
0 vs 1	49	3238	90.96%	89.04%	88.79%
0 vs 2	73	4404	86.24%	85.35%	86.11%
0 vs 3	55	3266	93.2%	89.86%	89.73%
0 vs 4	63	4088	91.24%	88.45%	90.44%
0 vs 5	79	4608	91.99%	91.87%	92.12%
1 vs 2	42	3367	87.25%	84.22%	83.71%
1 vs 3	35	2567	92.37%	89.44%	89.31%
1 vs 4	45	3311	87.63%	85.13%	86.18%
1 vs 5	51	3777	91.81%	91.18%	91.81%
2 vs 3	54	3645	92.62%	91.09%	90.46%
2 vs 4	62	4381	88.42%	85.92%	86.58%
2 vs 5	76	5010	90.43%	88.79%	88.04%
3 vs 4	50	3698	94.43%	94.69%	93.5%
3 vs 5	64	4059	94.29%	93.91%	93.91%
4 vs 5	70	4630	90.94%	88.71%	89.5%

### REFERENCES

- [1] C. Zhai, "Statistical language models for information retrieval," *Synthesis lectures on human language technologies*, vol. 1, no. 1, pp. 1–141, 2008.
- [2] S. Kübler, R. McDonald, and J. Nivre, "Dependency parsing," *Synthesis lectures on human language technologies*, vol. 1, no. 1, pp. 1–127, 2009.
- [3] A. K. Jain, M. N. Murty, and P. J. Flynn, "Data clustering: A review," ACM computing surveys (CSUR), vol. 31, no. 3, pp. 264–323, 1999.
- [4] R. Xu and D. Wunsch, *Clustering*. John Wiley & Sons, 2008, vol. 10.
- [5] D. Falush, M. Stephens, and J. K. Pritchard, "Inference of population structure using multilocus genotype data: Linked loci and correlated allele frequencies," *Genetics*, vol. 164, no. 4, pp. 1567– 1587, 2003.
- [6] J. K. Pritchard, M. Stephens, and P. Donnelly, "Inference of population structure using multilocus genotype data," *Genetics*, vol. 155, no. 2, pp. 945–959, 2000.
- [7] D. Angelov, "Top2vec: Distributed representations of topics," *arXiv preprint arXiv:2008.09470*, 2020.
- [8] M. Grootendorst, Bertopic: Leveraging bert and c-tf-idf to create easily interpretable topics. Version v0.9.2, 2020. DOI: 10.5281/zenodo.4381785. [Online]. Available: https:// doi.org/10.5281/zenodo.4381785.
- [9] A. Rajaraman and J. D. Ullman, *Mining of massive datasets*. Cambridge University Press, 2011.
- [10] M. F. Dicle and B. Dicle, "Content analysis: Frequency distribution of words," *The Stata Journal*, vol. 18, no. 2, pp. 379–386, 2018.
- [11] J. Pennington, R. Socher, and C. D. Manning, "Glove: Global vectors for word representation," in *Proceedings of the 2014 conference on empirical methods in natural language processing* (*EMNLP*), 2014, pp. 1532–1543.
- [12] Y. Goldberg and O. Levy, "Word2vec explained: Deriving mikolov et al.'s negative-sampling word-embedding method," *arXiv preprint arXiv:1402.3722*, 2014.
- [13] A. Joulin, E. Grave, P. Bojanowski, M. Douze, H. Jégou, and T. Mikolov, "Fasttext. zip: Compressing text classification models," *arXiv preprint arXiv:1612.03651*, 2016.
- [14] S. Raschka, *Python machine learning*. Packt publishing ltd, 2015.
- [15] H. P. Luhn, "A statistical approach to mechanized encoding and searching of literary information," *IBM Journal of research and development*, vol. 1, no. 4, pp. 309–317, 1957.
- [16] K. S. Jones, "A statistical interpretation of term specificity and its application in retrieval," *Journal of documentation*, 1972.
- [17] D. M. Blei, A. Y. Ng, and M. I. Jordan, "Latent dirichlet allocation," *the Journal of machine Learning research*, vol. 3, pp. 993–1022, 2003.
- [18] A. Vaswani, N. Shazeer, N. Parmar, *et al.*, "Attention is all you need," in *Advances in neural information processing systems*, 2017, pp. 5998–6008.
- [19] D. Arthur and S. Vassilvitskii, "K-means++: The advantages of careful seeding," Stanford, Tech. Rep., 2006.
- [20] M. Ester, H.-P. Kriegel, J. Sander, X. Xu, *et al.*, "A density-based algorithm for discovering clusters in large spatial databases with noise.," in *kdd*, vol. 96, 1996, pp. 226–231.
- [21] R. J. Campello, D. Moulavi, A. Zimek, and J. Sander, "Hierarchical density estimates for data clustering, visualization, and outlier detection," ACM Transactions on Knowledge Discovery from Data (TKDD), vol. 10, no. 1, pp. 1–51, 2015.
- [22] K. Pearson, "Liii. on lines and planes of closest fit to systems of points in space," *The London, Edinburgh, and Dublin philosophical magazine and journal of science*, vol. 2, no. 11, pp. 559–572, 1901.

- [23] N. Halko, P.-G. Martinsson, and J. A. Tropp, "Finding structure with randomness: Stochastic algorithms for constructing approximate matrix decompositions," 2009.
- [24] A. Szlam, Y. Kluger, and M. Tygert, "An implementation of a randomized algorithm for principal component analysis," *arXiv preprint arXiv:1412.3510*, 2014.
- [25] N. D. Lawrence, "A unifying probabilistic perspective for spectral dimensionality reduction: Insights and new models," *The Journal of Machine Learning Research*, vol. 13, no. 1, pp. 1609– 1638, 2012.
- [26] J. A. Lee and M. Verleysen, *Nonlinear dimensionality reduction*. Springer Science & Business Media, 2007.
- [27] L. Van der Maaten and G. Hinton, "Visualizing data using t-sne.," *Journal of machine learning research*, vol. 9, no. 11, 2008.
- [28] M. D. Hoffman, D. M. Blei, C. Wang, and J. Paisley, "Stochastic variational inference.," *Journal* of Machine Learning Research, vol. 14, no. 5, 2013.
- [29] M. Hoffman, F. Bach, and D. Blei, "Online learning for latent dirichlet allocation," *advances in neural information processing systems*, vol. 23, pp. 856–864, 2010.
- [30] Z. S. Harris, "Distributional structure," Word, vol. 10, no. 2-3, pp. 146–162, 1954.
- [31] J. Devlin, M.-W. Chang, K. Lee, and K. Toutanova, "Bert: Pre-training of deep bidirectional transformers for language understanding," *arXiv preprint arXiv:1810.04805*, 2018.
- [32] J. Ni, J. Li, and J. McAuley, "Justifying recommendations using distantly-labeled reviews and fine-grained aspects," in *Proceedings of the 2019 Conference on Empirical Methods in Natural Language Processing and the 9th International Joint Conference on Natural Language Processing (EMNLP-IJCNLP)*, Hong Kong, China: Association for Computational Linguistics, Nov. 2019, pp. 188–197. DOI: 10.18653/v1/D19-1018. [Online]. Available: https://www.aclweb.org/anthology/D19-1018.
- [33] M. Schuster and K. Nakajima, "Japanese and korean voice search," in 2012 IEEE International Conference on Acoustics, Speech and Signal Processing (ICASSP), IEEE, 2012, pp. 5149–5152.
- [34] M. V. Mäntylä, D. Graziotin, and M. Kuutila, "The evolution of sentiment analysis—a review of research topics, venues, and top cited papers," *Computer Science Review*, vol. 27, pp. 16–32, 2018.
- [35] M. Grootendorst, Keybert: Minimal keyword extraction with bert. Version v0.3.0, 2020. DOI: 10.5281/zenodo.4461265. [Online]. Available: https://doi.org/10.5281/ zenodo.4461265.
- [36] N. Reimers and I. Gurevych, "Sentence-bert: Sentence embeddings using siamese bert-networks," *arXiv preprint arXiv:1908.10084*, 2019.
- [37] Apache Software Foundation, *Hadoop*, version 0.20.2, Accessed: 2023-05-25, Feb. 19, 2010. [Online]. Available: https://hadoop.apache.org.
- [38] J. Rennie, 20 newsgroups dataset, May 2012. [Online]. Available: http://people.csail. mit.edu/jrennie/20Newsgroups/.