# PASTE, INPAINT AND HARMONIZE VIA DENOISING: SUBJECT-DRIVEN IMAGE EDITING WITH PRE-TRAINED DIFFUSION MODEL

Paul Yoo

Yusuke Iwasawa

Xin Zhang\* Jiaxian Guo\*

Yutaka Matsuo




Figure 1: Qualitative comparisons with previous subject-driven image editing methods, where PbE denotes Paint-by-Example [83]. The area outlined by red line denotes the editing area.

#### ABSTRACT

Text-to-image generative models have attracted rising attention for flexible image editing via userspecified descriptions. However, text descriptions alone are not enough to elaborate the details of subjects, often compromising the subjects' identity or requiring additional per-subject fine-tuning. We introduce a new framework called Paste, Inpaint and Harmonize via Denoising (PhD), which leverages an exemplar image in addition to text descriptions to specify user intentions. In the pasting step, an off-the-shelf segmentation model is employed to identify a user-specified subject within an exemplar image which is subsequently inserted into a background image to serve as an initialization capturing both scene context and subject identity in one. To guarantee the visual coherence of the generated or edited image, we introduce an inpainting and harmonizing module to guide the pre-trained diffusion model to seamlessly blend the inserted subject into the scene naturally. As we keep the pre-trained diffusion model frozen, we preserve its strong image synthesis ability and text-driven ability, thus achieving high-quality results and flexible editing with diverse texts. In our experiments, we apply PhD to both subject-driven image editing tasks and explore text-driven scene generation given a reference subject. Both quantitative and qualitative comparisons with baseline methods demonstrate that our approach achieves state-of-the-art performance in both tasks. More qualitative results can be found at https://sites.google.com/view/phd-demo-page.

<sup>\*</sup>Equal Contribution

# 1 Introduction

Subject-driven image editing [63, 59, 18, 19, 39] is an emerging field that seeks to create realistic, high-quality images by blending user-specified subjects into existing scenes, with potential applications in areas such as photo editing, personalization, entertainment, and gaming. For example, one might want to see their pets appearing in a particular movie scene or historical setting. Recent advances in diffusion models have led to increased interest in text-to-image synthesis [26, 71, 61, 65, 56]. Large-scale diffusion models, trained on vast amounts of text-image pair data [66, 55], excel at generating high-quality and diverse images based on provided textual descriptions [56, 65]. However, because of the limited expressiveness of text, *i.e.*, even with detailed descriptions, it remains difficult to accurately portray the appearance of a user-specific subject, these models still face challenges in subject-driven image editing.

Going beyond text instruction, Paint by Example (PbE) [83] proposes a subject-driven editing approach, which enables users to transfer a subject from an exemplar image to a scene image, as illustrated in Figure 1. PbE utilizes CLIP [55] image embedding to extract subject information from the exemplar image in place of the textual embedding as the condition for the pre-trained diffusion model. By fine-tuning the diffusion model on a self-constructed dataset, PbE is capable of performing subject-driven editing tasks. Despite its potential, Paint by Example faces several challenges: 1) Due to the information extraction bottleneck of CLIP, PbE, while capable of preserving the subject's semantics, compromises low-level details. This can result in distortion of the subject's identity. As shown in Figure 1, PbE can recognize the subject's class but often generates inaccurate details, such as the color of a hydrant and the texture of the vase. 2) Since PbE replaces the textual embedding with that of image embedding from CLIP, the diffusion model loses its text-driven generation capabilities. This limitation hinders the model's ability to leverage textual guidance for fine-grained control over the generated output. 3) PbE fine-tunes pre-trained diffusion models [61], which may hinder the original creativity of these models [48, 90]. These problems limit the flexibility of Paint-by-Example when applying it to real applications,

In this paper, we present *Paste, Inpaint and Harmonize via Denoising* (PhD). Unlike PbE, PhD does not require finetuning the pre-trained diffusion models and thus does not hinder its original scene generation and text-driven control ability. In addition, PhD does not convert exemplar images into text embedding to prevent potential information loss. Instead, PhD comprises two steps: the *Paste Step* and the *Inpaint and Harmonize via Denoising* step. In the *Paste Step*, instead of converting the subject information into a textual embedding [18, 19, 63], we first utilize an off-theshelf segmentation model to extract the subject from a user-provided exemplar image, and then directly paste the subject onto a background scene. This way, we encompass both the scene context and the subject into a single image, avoiding the need to fuse the concepts via time-consuming fine-tuning to learn the subject identity.

However, pasting alone does not lead to visually realistic results because, in most cases, the scene context surrounding the subject from the exemplar image and scene image differs significantly, *e.g.*, illumination intensity and direction. To tackle this issue, we implement the inpainting and harmonizing module. This module aims to blend images in a semantically meaningful manner. Specifically, it takes the pasted image as input and learns to consider both subject and global context information. Drawing inspiration from ControlNet [90], we incorporate the output of the inpainting and harmonizing module into the feature map of the pre-trained diffusion model [60] rather than replacing the textual embedding. This approach allows us to guide the pre-trained diffusion model in generating context-consistent and photo-realistic images while preserving its text-driven capabilities.

In order to train such an inpainting and harmonizing module, we construct a training dataset in a self-supervised manner inspired by the prior work [83]. This involves randomly selecting a subject from an image and applying data augmentations, specifically color distortion, shape change, and rotation, to the chosen subject. The inpainting and harmonizing model is then trained to reconstruct the original image based on the augmented subject, allowing it to learn how to naturally blend the subject into the image according to the surrounding context. Because the inpaint and harmonize module is the only trainable part in PhD, it offers the following advantages by not training the pre-trained diffusion model's parameters: (1) With fewer learnable parameters, both training time and training data size can be reduced. (2) PhD can preserve the strong image synthesize and concept composition capabilities of the pre-trained diffusion models, thus enabling high-quality image synthesis and text-driven scene generation, as illustrated in Table 1.

In our experiments, we implemented our framework to conduct subject-driven editing tasks on the COCOEE dataset [83]. We conduct a variety of evaluations to qualitatively and quantitatively assess the effectiveness of our proposed approach and compare it to existing methods in multiple aspects, including visual quality, subject identity preservation, and semantics preservation. The result demonstrates that our framework surpasses the baselines in most evaluation metrics, especially for visual quality and subject identity preservation. Moreover, our framework is capable of subject-driven scene-generation tasks using only a single exemplar image featuring the subject. By incorporating textual input, we can further enhance the versatility of subject-driven image synthesis tasks, *e.g.* style transfer. This offers a

Table 1: Comparison with prior methods. The columns indicate each method. 1) denotes that editing the existing image with the given subject, 2) denotes that generates the background scene with the given subject, 3) denotes performing editing or generation with a novel subject without training and 4) denotes generating or editing images based on the textual prompt.

	S-D [60]	PbE [83]	DCCF [82]	B-D [2]	Ours
1) Subject-Driven Editing	X	<ul> <li>Image: A set of the set of the</li></ul>	$\checkmark$	×	<ul> <li>Image: A second s</li></ul>
2) Scene Generation	×	×	×	×	<ul> <li>Image: A second s</li></ul>
3) Train-Free for Novel Subject	×	<ul> <li>Image: A set of the set of the</li></ul>	<ul> <li>Image: A second s</li></ul>	×	1
4) Text Control	$\checkmark$	×	×	$\checkmark$	1

broader range of possibilities for generating realistic and contextually appropriate images in a variety of subject-driven scenarios.

# 2 Related Work

## 2.1 Text-Guided Image Synthesis

Text-Guided Image Synthesis aims to generate high-quality images based on given textual descriptions. Early methods [76, 81, 84, 89, 94, 32, 33, 34] attempted to train Generative Adversarial Networks (GANs)[21] on large-scale image-text data. However, GAN-based methods suffer from training instability[8] and mode collapse issues [74]. Subsequently, approaches like [17, 57, 87, 16, 79] treated images as sequences of discrete tokens and stabilized the training process. Recently, works such as [2, 35, 26, 71, 60, 65, 64] have exploited the strong modeling capabilities of diffusion models, achieving superior performance over GANs and demonstrating unprecedented diversity and fidelity [51, 56, 65, 60]. Our model aims to harness the robust image synthesis abilities of pre-trained text-to-image models for subject-driven image editing tasks.

## 2.2 Subject-Driven Image Editing and Generation

Subject-Driven Image Editing focuses on incorporating specific subjects into a given scene. A growing body of research [1, 6, 58, 67, 68, 52, 91] investigates the optimization and interpolation of GAN latent codes to generate images featuring particular subjects. In the context of diffusion models, [2] enables image editing based on subjects from reference images. Textual Inversion [18] refines textual embeddings to represent new subjects, while Dreambooth [63] fine-tunes pretrained models using concept images. CustomDiffusion [39] combines the benefits of Textual Inversion and Dreambooth by learning new textual embeddings and fine-tuning cross-attention to capture multiple concepts simultaneously. Recent studies [20] suggest developing specialized encoders within specific domains to enhance concept learning efficiency. Unlike these methods, Paint-by-Example [83] performs subject-driven image editing by extracting subject information using CLIP and fine-tuning pretrained diffusion models, which restricts its flexibility. In contrast, our method streamlines the process by eliminating the need to learn specific objects during inference and can perform both subject-driven image editing and generation tasks. The concurrent work [37] emphasizes placing the same person in various scenes, while our method is capable of positioning not only humans but also other subjects in diverse scenes.

## 2.3 Image Inpainting

Early works on image inpainting focused on local appearance diffusion methods [3, 7, 14] and patch matching techniques [5, 15]. More recent approaches leverage larger datasets for feature matching [24, 53]. A learning-based approach was introduced by [53], which inspired subsequent works using CNNs [43, 70, 85, 86, 92, 93] and Transformers [4, 16, 88]. GANs are also widely used for inpainting, but often require auxiliary objectives related to structures, context, edges, contours, and hand-engineered features [29, 73, 49, 85, 80]. Recently, diffusion models have gained popularity in inpainting tasks [26, 72, 47, 64]. Notably, some works [50, 61, 2] have explored guided inpainting using diffusion-based models informed by text. PbE [83] uses an exemplar image of the target object instead of text, while [38] employs an image of a person to be inserted into the scene as an alternative to text. In comparison to these methods, this paper aims to preserve low-level features from the exemplar while maintaining the controllability offered by text guidance.

## 2.4 Image Harmonization

In photo editing, creating realistic composite images often involves cutting the foreground from one picture and pasting it onto another. Deep learning methods for color harmonization treat it as an image-to-image translation task, using techniques such as encoder-decoder U-net structures [77], learnable alpha-blending masks [69], domain transfer [11, 12], attention mechanisms [13, 23], and generative adversarial networks [10]. Recent works have focused on high-resolution images using self-supervised learning [31], global parameters [28, 30], and pixel-wise curves to adjust

image attributes such as lightness and saturation [22]. The recent DCCF [82] method introduces four novel neural filters and a simple handler for user cooperation, achieving state-of-the-art performance on the color harmonization benchmark. However, these methods presume a harmonious relationship between foreground and background, only adjusting low-level color space and keeping the structure intact. This paper tackles semantic image composition under challenging semantic disharmony.

#### **3** Preliminary

**Diffusion model** is a family of generative models that can sample realistic images from Gaussian noise by progressively reducing noise [70, 71, 51, 26]. They consist of two processes: diffusion and reverse. In the diffusion process, an image  $x_0$  is gradually corrupted by injecting random noise of increasing variance through T timesteps with noise level schedules  $\{\beta_t\}_{t=1}^T$ . A noisy variable  $x_t$  at timestep t is constructed via the following equation:

$$x_t = \sqrt{\bar{\alpha}_t} x_0 + \sqrt{1 - \bar{\alpha}_t} \epsilon \tag{1}$$

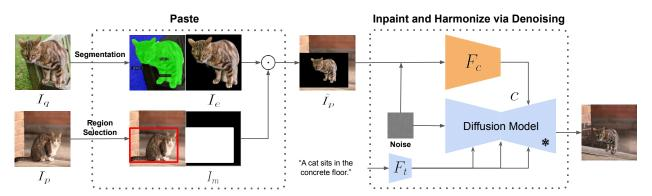
where  $\epsilon \sim \mathcal{N}(0, 1)$ ,  $\alpha_t = 1 - \beta_t$ , and  $\bar{\alpha_t} = \prod_{s=1}^t \alpha_s$ .

In the reverse process, noisy image  $x_{t+1}$  is denoised by estimating the noise  $\epsilon$  with a neural network  $\epsilon_{\theta}(x_{t+1}, t)$ . The network parameters  $\theta$  are trained by minimizing the  $\ell_2$  loss:

$$L = E_{x_0,t,\epsilon} ||\epsilon_{\boldsymbol{\theta}}(x_{t+1},t) - \epsilon||_2^2 \tag{2}$$

**Conditional diffusion model** samples an image from a conditional distribution  $x_0 \sim p_{\theta}(x|c)$  given conditioning information c such as a class label, an image, or text prompt. The resulting noise estimation network can be formulated as  $\epsilon_{\theta}(x_{t+1}, t, c)$ . In classifier-free guidance[27], a linear combination of conditional and unconditional estimates is computed to enhance sample quality at the cost of diversity.

$$\tilde{\epsilon} = (1+w)\epsilon_{\theta}(x_{t+1}, t, c) - w\epsilon_{\theta}(x_{t+1}, t)$$
(3)



## 4 Method

Figure 2: The illustration of our proposed Paste, Inpaint and Harmonize via Denoising (PhD) framework. In the Paste step, we extract the subject from exemplar image  $I_q$  using segmentation model and removed the background of the objects within the mask  $I_m$  to obtain  $I_e$ . Then we paste  $I_e$  onto the masked scene image to obtain the pasted image  $\hat{I}_p$ . In the Inpaint and Harmonize via Denoising step, the Inpainting and Harmonizing module  $F_c$  takes  $\hat{I}_p$  as the input, and output editing information c to guide the frozen pre-trained diffusion models. The text encoder  $F_t$  takes textual prompts as input so that it is able to adjust the style or scene in the edited image.

Given an exemplar image  $I_q$ , users expect to generate or edit the input image  $I_q$  referring to the subjects in the exemplar image. We propose a two-step processing framework called PhD, comprising the *Paste*, Inpaint and *Harmonize via Denoising* steps. As illustrated in Figure 12, we first extract the subject from the exemplar image  $I_q$  and seamlessly paste it into the scene image  $I_p$  during the *Paste* step. Subsequently, we utilize a pre-trained diffusion model in the *Harmonize via Denoising* step to render the edited image photorealistic. In the following sections, we will elaborate on the components of our PhD framework.

#### 4.1 Paste step

Given an exemplar image,  $I_q$ , and a scene image  $I_p$ , users first select an editing area within the scene image  $I_p$ . For instance, when editing a family courtyard image, users can flexibly select a bounding box in the left or right side of the yard as the editing area. Simultaneously, we extract the user-specific subject from the exemplar image  $I_q$  using a pre-trained segmentation module, such as U<sup>2</sup>Net [54] or SAM [36]. Upon extracting the subject from the exemplar image, we resize the subject so that its size fits the editing area, and then directly paste it onto the editing area of the background scene image instead of encoding it into an embedding, allowing the subject's details to be directly incorporated into the scene image without losing the information. Typically, the editing area's shape is larger than the subject in PhD, so that the inpainting and harmonizing model in the subsequent stage is able to adjust the subject's geometry, direction and even complete the partial subject to match the context of the scene image, as Figure 12 shows. For convenience, we denote a binary mask image  $I_m$  to distinguish the editing area and the unchanged area within the scene image  $I_p$ . We denote the extracted object as  $I_e$  and the pasted image as  $\hat{I}_p$ , respectively.

#### 4.2 Inpaint and Harmonize via Denoising step

In the *Paste* step, we obtain the editing image, denoted as  $\hat{I}_p$ , which includes the pasted subject from the exemplar image  $I_q$ . However, the editing image may appear unrealistic due to differences in context information between  $I_p$  and  $I_q$ , such as illumination intensity and the unreasonable direction of the subject. To solve this, one naive solution in Paint-by-Example [83] directly fine-tunes a pre-trained diffusion model to harmonize  $\hat{I}_p$ . However, this approach struggled to generalize to unseen test images, as altering the parameters in the original pre-trained diffusion models could lead to trivial solutions and the forgetting of concepts learned from large-scale datasets during pre-training as shown in Section 5.3. To prevent this issue, we propose freezing the parameters of the pre-trained diffusion model, preserving its robust image generation and concept composition capabilities [44]. Our goal is to minimize the context gap between  $I_p$  and  $I_q$ , making the edited image  $\hat{I}_p$  realistic. We introduce the Inpaint and Harmonize via Denoising step, where an inpainting and harmonizing module is designed to guide the pre-trained diffusion model to inpaint the masked area according to the context information and generate context-consistent images. As shown in Figure 12, the inpainting and harmonizing module takes the edited image  $\hat{I}_p$  and mask information as input and learns how to blend the subject within the mask area into the background.

According to the experimental analysis in the recent ControNet method [90] and [78], the encoder blocks from U-nets [62] are able to extract sufficient structure and texture information from the image. In this way, we adopt the same architecture as the recent ControlNet [90], which includes the encoder blocks from U-nets with convolution layers in diffusion models, to extract subject details and recognize the relationship between the subject and the background. Instead of replacing the textual embedding, we add the extracted information from the painting and harmonizing module into the latent in the pre-trained diffusion model, guiding it to inpaint the masked area and harmonize the subject with the context-consistent images. Specifically, we initialize the inpainting and harmonizing module using the U-net encoder from the pre-trained diffusion model to leverage its learned information from large-scale training datasets.

This design provides the following advantages: (1) The parameter sizes are smaller compared to the pre-trained diffusion model, which reduces both the training time and the size of the required dataset. (2) Since the pre-trained diffusion model is non-trainable, we can utilize its strong image generation and concept composition capabilities while avoiding the overfitting issue that may arise in a small training dataset. Next, we will present how we train our inpainting and harmonizing module.

#### 4.3 Training

**Dataset Preparation** In order to train our inpainting and harmonizing module that can flexibly blend any subject into the background scene, it is essential to first construct a training dataset containing paired exemplar objects, input images, and their corresponding edited images. To construct such a dataset, we use 130k images from the open-images v7 dataset, which comprises 1.9 million photographs reflecting daily life across 600 object categories. Following the self-supervised approach of PbE [83], we begin by extracting subjects from the bounding box of the OpenImage dataset [40] and removing the background using the U<sup>2</sup>Net [54] to obtain the subject information.

**Augmentation Strategy** To prevent the model from merely copying and pasting, we employ the albumentations library [9] to perform data augmentation on the extracted subjects. Techniques used include HorizontalFlip, Rotate, HueSaturationValue, Blur, and ElasticTransform, each applied with a 10% probability. By learning how to reconstruct from the image with augmented subjects, the inpainting and harmonizing module is able to learn how to change the geometry and illustration of subjects to fit them in the background scene.

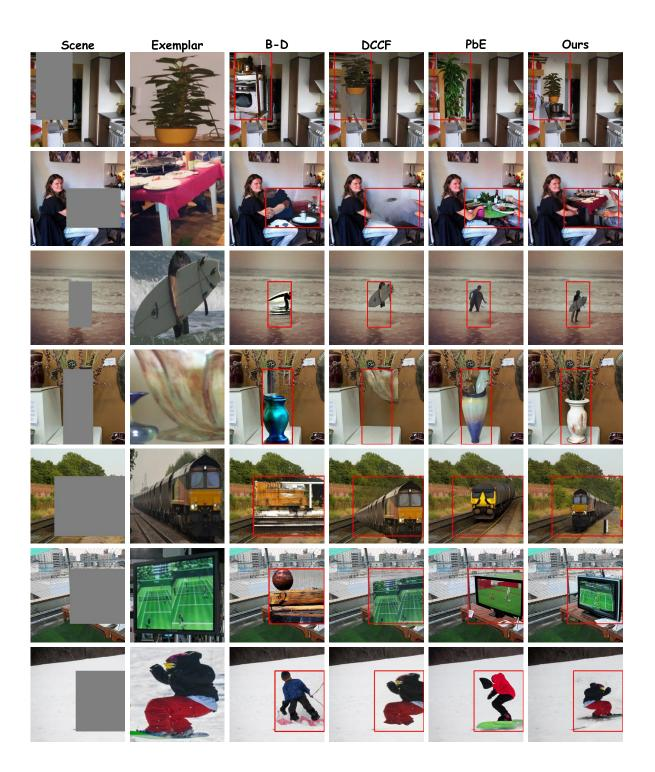


Figure 3: Qualitative results of subject-driven image editing methods, where B-D denotes blended-diffusion model [2] and PbE denotes Paint-by-Example [83]. The results are generated by our method without any further optimization. More quantitative results can be found in Appendix.

Subsequently, we add noise into the bounding box to transform it into an irregularly shaped mask with a 50% probability. This approach makes the mask more closely resemble what users would provide during actual inference. To generate the final edited image, we resize the previously obtained exemplar and place it at the centre of the mask,

thereby obtaining the desired edited image for our training dataset. This process ensures a comprehensive and diverse dataset to effectively train our inpainting and harmonizing module.

**Training Objective function** Our algorithm takes as inputs an edited image  $\hat{I}_p$  and an original scene image  $I_p$ . We first add noise iteratively to  $I_p$  to produce a noisy image  $I_p^t$ . Then, we use the inpainting and harmonizing module  $F(\cdot)$  to convert  $I_p^t$  into a condition c. Given the time step t, text prompts  $c_t$ , and the extracted subject condition c, our goal is to optimize the parameters  $\phi$  of the Inpainting and Harmonizing module to predict the noise  $\epsilon$  that was added to  $I_p$  using the following loss function [26, 71, 60, 90]:

$$\mathcal{L} = \mathbb{E}_{I_p, t, \epsilon \sim \mathcal{N}(0, 1)} \left[ \left\| \epsilon - \epsilon_{\theta}(I_p^t, t, c_t, F_{\phi}(\hat{I_p})) \right\|^2 \right]$$
(4)

where  $\epsilon_{\theta}$  is the parameter of the pre-trained diffusion model.

**Training Details** We employ the StableDiffusion v1.5 [61] as the backbone for our approach and freeze all its parameters. To coordinate the images, we utilized ControlNet, which was created by copying the encoder of the unet and served as the condition module. During the training process, we set the image resolution as 512x512, the learning rate as 1e-4, and the batch size as 8, We trained the inpainting and harmonizing module for 24 hours with the AdamW optimizer [46] and CosineAnnealingLR learning rate adjuster [45] while maintaining a stable diffusion. Additionally, we used a 50% probability of classifier-free guidance to enforce inpainting and harmonizing module focuses on the details of the subjects. These prompts were generated by captioning the ground truth image with BLIP2 [41].

## **5** Experiment

In this section, we first validate the efficacy of our PhD framework on both subject-driven editing and generation tasks by comparing it with other baselines. Then, we perform ablation studies on important design choices, such as the inpainting and harmonizing module and data augmentation training, to understand thier effect. We also present qualitative examples and include a discussion on observations.

## 5.1 Subject-Driven Image Editing

## 5.1.1 Test Benchmark

Following Paint-by-Example [83], we evaluate our method on COCO Exemplar-based Image Editing Benchmark. It comprises 3500 source images from the MSCOCO validation set [42]. Given a scene image with a corresponding mask and a reference image, the model is tasked with seamlessly blending the subject from the exemplar image into the scene image. To ensure a reasonable combination, the original scene image shares similar semantics with the reference image.

## 5.1.2 Competing Methods

We select recently published state-of-the-art subject-driven image editing methods, Blended diffusion [2], DCCF [82] and paint-by-example [83], as baselines. Specifically, Blended Diffusion utilizes a text prompt "a photo of C" to generate the target image, where C represents the subject's class. In terms of DCCF [82], we first use LAMA [75] to inpaint the masked area, then paste the inpainted region into the scene image, and finally use DCCF to harmonize the result. In the case of [83], we follow its original implementation, taking the subject image, mask information, and scene image as the model's inputs.

Table 2: Quantitative comparisons of subject-driven image editing task.					
Method	$\text{CLIP}_{\text{I}}\uparrow$	$\text{CLIP}_{\text{T}}\uparrow$	$FID_{scene} \downarrow$	$FID_{ref} \downarrow$	$FID_{coco} \downarrow$
Blended [2]	72.19	30.24	3.169	12.600	5.023

Method	$CLIP_I \uparrow$	$\operatorname{CLIP}_{\mathrm{T}} \uparrow$	$FID_{scene} \downarrow$	$FID_{ref} \downarrow$	$FID_{coco} \downarrow$
Blended [2]	72.19	30.24	3.169	12.600	5.023
DCCF [82]	76.68	29.34	2.147	11.206	4.354
PbE [83]	76.69	29.65	2.074	12.671	4.069
Ours	78.32	30.53	1.711	12.285	4.017

## 5.1.3 Quantitative Evaluation

Subject-driven image editing focuses on seamlessly integrating a user-specific subject into a given scene image. To ensure both image quality and subject identity preservation, we evaluate this task using the following metrics. 1)  $CLIP_I$  computes the CLIP score [55] between the exemplar image and the edited image to assess subject identity

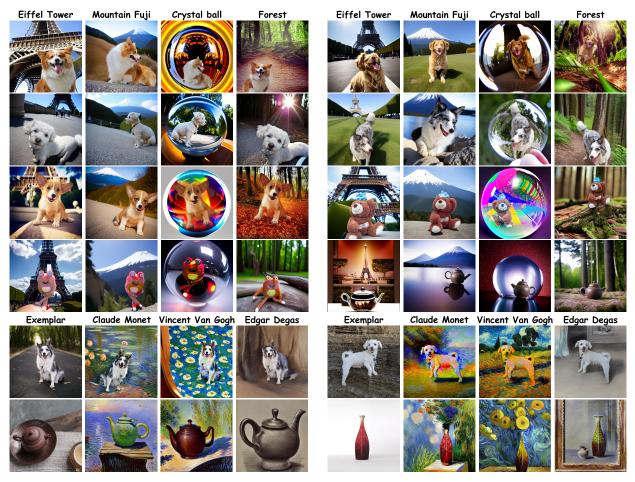


Figure 4: Qualitative results of subject-driven scene generation and style transfer with texts, where the title denotes the name of scene and style.



Figure 5: Ablation Study. Compare with the naive Stable Diffusion approach. I2I denotes the image-to-image pipeline with the edited image  $\hat{I}_p$  as input. Inpaint denotes inpainting  $\hat{I}_p$ , Inpaint\* is Inpaint with a null prompt, and ldm refers to directly fine-tuning the latent diffusion model.

preservation. 2)  $\text{CLIP}_{T}$  computes the CLIP score between the text captions of the original image from BLIP-2 [41] and the edited image to evaluate the preservation of semantics. 3)  $\text{FID}_{\text{scene}}$  evaluates background preservation quality by computing the FID score [25] between the edited image and the original scene images. 4)  $\text{FID}_{\text{ref}}$  assesses subject identity preservation by computing the FID score between the edited image and the exemplar image. 5)  $\text{FID}_{\text{coco}}$  metric evaluates overall image quality by calculating the FID score between the edited image and the entire COCO image dataset.

The main quantitative results are shown in Table 2. We can see that our PhD surpasses PbE, the best subject-driven image editing method, by a significant margin (1.71 *versus* 2.07 on  $FID_{scene}$ ), thereby establishing a new state-of-the-art. In addition, DCCF achieves the best  $FID_{ref}$  because the subject in images generated from DCCF is always the same as the exemplar image but exhibits inconsistencies with the background, resulting in less realistic images, as indicated by other evaluation metrics. In comparison, our method excels in almost all metrics while preserving subject identity, achieving the second-best performance in  $FID_{ref}$ .



Figure 6: Ablation Study. The augmentations help PhD to adapt the exemplar to the scene in a more nature way.

## 5.1.4 Qualitative Evaluation

We provide the qualitative comparisons as Figure 3 shows, and we can see that Blended Diffusion struggles to maintain the identity of user-specific subjects within the masked area. On the other hand, DCCF effectively preserves the subject's identity, but it often fails to seamlessly integrate the subject into the scene image, leading to results that lack photorealism. These observations are consistent with our quantitative analysis. Paint-by-Example (PbE) employs CLIP to extract the semantic features of subjects, enabling it to successfully retain high-level semantic information. However, the limited expressiveness of CLIP may cause the edited image to lose important low-level details. For instance, PbE can successfully transfer a TV subject from an exemplar image to a scene image, but it may struggle to preserve the content displayed on the TV in the edited image. In contrast, because our method directly paste the subject into the scene, we can effectively preserve low-level details of the subject. In addition, benefited from our inpainting and harmonizing model trained on the augmented subjects, our method can also preserve the semantics of the subject, and even complete the partial subjects to match the contexts in the scene, *e.g.*, PhD is able to complete the human body and vase in the 2nd row of Figure 1 and 4th row of Figure 3, while other methods cannot. The results clearly demonstrate the superiority of our approach over existing techniques.

## 5.1.5 User Study

Table 3: The ratio of the best-selected image among four images. "Quality" represents the overall quality of the image. "Similarity" refers to how closely a user's image matches an exemplar image. Users rated ours as the best quality.

Method	Quality ↑	Similarity $\uparrow$	Average ↑
Blended [2]	15.5%	11.4%	13.5%
DCCF [82]	13.9%	39.1%	26.5%
PbE [83]	21.6%	10.6%	16.1%
Ours	48.9%	38.9%	43.9%

Because the quantitative metrics may be not perfect for image synthesis tasks, we carried out a user study involving 25 participants. The study consists of 30 sets of images, with each set containing the scene image, exemplar images and four images output from editing models. The images in each set are displayed in a random sequence for participants. The participants are required to select the best image for two separate aspects: the overall quality of the edited image and the similarity of the subjects in the edited image with it in the exemplar image. As Table 3 shows, the proportion of participants who chose the results edited by our method as having the best quality is significantly higher than that of the baselines. (48.9% verse 21.6%). Because ours and DCCF directly copy the subject from the exemplar image, the ratios of our method and DCCF are comparable in terms of subject consistency. However, our method exhibits significantly higher quality in the edited images.

## 5.2 Scene Generation and Style Transfer

Since we keep the parameters of the pre-trained diffusion model frozen and do not replace the textual embedding as in other work [83], we are able to perform subject-driven scene generation and style transfer via textual guidance given a subject. To demonstrate our method's capability for subject-driven scene generation with textual control, we first extract subject information from datasets proposed by DreamBooth [63]. We then paste the subject onto a black

scene image and designate the entire mask image as the editing area. Using these inputs, our framework can perform scene generation tasks prompted by "a photo of ¡subject-name¿ in ¡scene-name¿, in ¡style-name¿." We display some generation samples in Figure 4, demonstrating that our method, PhD, can generate high-quality and diverse scenes with the given subject based on textual prompts. We also conduct a quantitative comparison of performance with DreamBooth. The results shown in Table 4, indicate that PhD's performance is comparable to, and in some cases surpasses, DreamBooth, thus highlighting our framework's ability to preserve the strong scene generation capabilities of the pre-trained diffusion model. The  $FID_{ref}$  of Dreambooth is higher than ours because Dreambooth is directly fine-tuned on the reference dataset while ours does not.

Table 4: Quantitative evaluation metrics on subject-driven scene generation with textual control.

Method	$\text{CLIP}_{\text{T}}\uparrow$	$FID_{ref} \downarrow$	$FID_{coco}\downarrow$
Dreambooth [63]	30.00	20.48	40.64
Ours	32.00	28.96	35.55

#### 5.3 Ablation

#### 5.3.1 The effects of inpainting and harmonizing model

In order to evaluate the necessity of our inpainting and harmonizing module in our framework, we conduct following ablation studies: 1) In-painting Stable Diffusion (SD), 2) The I2I SD, and 3) Fine-tuned pre-trained SD on our training datasets. From the results in Figure 12, we can see that I2I and in-painting SD fail to produce satisfactory results and even cannot preserve the identity of the instance. In addition, we can see that even if SD is fine-tuned on the subject-driven image-editing datasets, it still fails to preserve the instance identity. In contrast, our PhD with inpainting and harmonizing module effectively learns how to blend the pasted subject in the scene image and generate context consistent image.

#### 5.3.2 The effects of data augmentation

In order to show the effect of the data augmentation strategy in our framework. We show qualitative comparisons between the regular PhD and a version without data augmentation training strategy in Figure 6. We can see that the model without data augmentation training strategy normally cannot naturally blend the generated content with the original image, resulting in artifacts and inconsistencies in output. In contrast, the model trained with the data augmentation strategy demonstrates improved performance, with a more seamless integration of the generated content and the scene image. This is because data augmentation strategy helps the model to generalize better by exposing it to a range of input variations during training.

## 6 Conclusion

In this paper, we present a novel framework called Paste and Harmonize via Denoising (PhD) for subject-driven image editing and generation tasks. The framework consists of two steps: the *Paste* step and the *Harmonize via Denoising* step. The *Paste* step allows for the extraction of instance information and its incorporation into the editing image, while the inpainting and harmonizing module in the *Harmonize via Denoising* step guides the pre-trained diffusion model to produce realistic editing results. Our experiments demonstrate that our framework outperforms baseline methods and achieves superior generation results on subject-driven image editing tasks, and show promising results in subject-driven scene generation and style transfer with textual controls.

**Limitation and Future Work.** By applying diverse data augmentation strategies, our PhD research effectively harmonizes the subject into the background scene by adjusting brightness and geometry considering the context. However, it struggles with generating consistent unseen regions of the subject, which we believe can be addressed by introducing 3D information into the framework in future work.

## References

- [1] Yuval Alaluf, Omer Tov, Ron Mokady, Rinon Gal, and Amit Bermano. Hyperstyle: Stylegan inversion with hypernetworks for real image editing. In *Proceedings of the IEEE/CVF conference on computer Vision and pattern recognition*, pages 18511–18521, 2022.
- [2] Omri Avrahami, Dani Lischinski, and Ohad Fried. Blended diffusion for text-driven editing of natural images. In *Proceedings* of the IEEE/CVF Conference on Computer Vision and Pattern Recognition, pages 18208–18218, 2022.
- [3] C. Ballester, M. Bertalmio, V. Caselles, G. Sapiro, and J. Verdera. Filling-in by joint interpolation of vector fields and gray levels. *IEEE Transactions on Image Processing*, 10(8):1200–1211, 2001.

- [4] Amir Bar, Yossi Gandelsman, Trevor Darrell, Amir Globerson, and Alexei Efros. Visual prompting via image inpainting. Advances in Neural Information Processing Systems, 35:25005–25017, 2022.
- [5] Connelly Barnes, Eli Shechtman, Adam Finkelstein, and Dan B Goldman. PatchMatch: A randomized correspondence algorithm for structural image editing. ACM Transactions on Graphics (Proc. SIGGRAPH), 28(3), Aug. 2009.
- [6] David Bau, Hendrik Strobelt, William Peebles, Jonas Wulff, Bolei Zhou, Jun-Yan Zhu, and Antonio Torralba. Semantic photo manipulation with a generative image prior. *arXiv preprint arXiv:2005.07727*, 2020.
- [7] Marcelo Bertalmio, Guillermo Sapiro, Vincent Caselles, and Coloma Ballester. Image inpainting. In *Proceedings of the 27th annual conference on Computer graphics and interactive techniques*, pages 417–424, 2000.
- [8] Andrew Brock, Jeff Donahue, and Karen Simonyan. Large scale gan training for high fidelity natural image synthesis. *arXiv* preprint arXiv:1809.11096, 2018.
- [9] Alexander Buslaev, Vladimir I. Iglovikov, Eugene Khvedchenya, Alex Parinov, Mikhail Druzhinin, and Alexandr A. Kalinin. Albumentations: Fast and flexible image augmentations. *Information*, 11(2), 2020.
- [10] Bor-Chun Chen and Andrew Kae. Toward realistic image compositing with adversarial learning. In *Proceedings of the IEEE/CVF Conference on Computer Vision and Pattern Recognition*, pages 8415–8424, 2019.
- [11] Wenyan Cong, Li Niu, Jianfu Zhang, Jing Liang, and Liqing Zhang. BargainNet: Background-guided domain translation for image harmonization. In *ICME*, 2021.
- [12] Wenyan Cong, Jianfu Zhang, Li Niu, Liu Liu, Zhixin Ling, Weiyuan Li, and Liqing Zhang. Dovenet: Deep image harmonization via domain verification. In *Proceedings of the IEEE/CVF conference on computer vision and pattern recognition*, pages 8394–8403, 2020.
- [13] Xiaodong Cun and Chi-Man Pun. Improving the harmony of the composite image by spatial-separated attention module, 2019.
- [14] Prafulla Dhariwal and Alexander Nichol. Diffusion models beat gans on image synthesis. Advances in Neural Information Processing Systems, 34:8780–8794, 2021.
- [15] Alexei A Efros and Thomas K Leung. Texture synthesis by non-parametric sampling. In Proceedings of the seventh IEEE international conference on computer vision, volume 2, pages 1033–1038. IEEE, 1999.
- [16] Patrick Esser, Robin Rombach, and Bjorn Ommer. Taming transformers for high-resolution image synthesis. In Proceedings of the IEEE/CVF conference on computer vision and pattern recognition, pages 12873–12883, 2021.
- [17] Oran Gafni, Adam Polyak, Oron Ashual, Shelly Sheynin, Devi Parikh, and Yaniv Taigman. Make-a-scene: Scene-based text-to-image generation with human priors. In *Computer Vision–ECCV 2022: 17th European Conference, Tel Aviv, Israel, October 23–27, 2022, Proceedings, Part XV*, pages 89–106. Springer, 2022.
- [18] Rinon Gal, Yuval Alaluf, Yuval Atzmon, Or Patashnik, Amit H. Bermano, Gal Chechik, and Daniel Cohen-Or. An image is worth one word: Personalizing text-to-image generation using textual inversion, 2022.
- [19] Rinon Gal, Moab Arar, Yuval Atzmon, Amit H Bermano, Gal Chechik, and Daniel Cohen-Or. Designing an encoder for fast personalization of text-to-image models. arXiv preprint arXiv:2302.12228, 2023.
- [20] Rinon Gal, Moab Arar, Yuval Atzmon, Amit H. Bermano, Gal Chechik, and Daniel Cohen-Or. Designing an encoder for fast personalization of text-to-image models. ArXiv, abs/2302.12228, 2023.
- [21] IJ Goodfellow, J Pouget-Abadie, M Mirza, B Xu, D Warde-Farley, S Ozair, and Y Bengio. Generative adversarial networks, 1–9. arXiv preprint arXiv:1406.2661, 2014.
- [22] Chunle Guo, Chongyi Li, Jichang Guo, Chen Change Loy, Junhui Hou, Sam Kwong, and Runmin Cong. Zero-reference deep curve estimation for low-light image enhancement. In *Proceedings of the IEEE/CVF conference on computer vision and pattern recognition*, pages 1780–1789, 2020.
- [23] Guoqing Hao, Satoshi Iizuka, and Kazuhiro Fukui. Image harmonization with attention-based deep feature modulation. In *BMVC*, volume 2, page 4, 2020.
- [24] James Hays and Alexei A Efros. Scene completion using millions of photographs. ACM Transactions on Graphics (ToG), 26(3):4–es, 2007.
- [25] Martin Heusel, Hubert Ramsauer, Thomas Unterthiner, Bernhard Nessler, and Sepp Hochreiter. Gans trained by a two timescale update rule converge to a local nash equilibrium. *Advances in neural information processing systems*, 30, 2017.
- [26] Jonathan Ho, Ajay Jain, and Pieter Abbeel. Denoising diffusion probabilistic models. *Advances in Neural Information Processing Systems*, 33:6840–6851, 2020.
- [27] Jonathan Ho and Tim Salimans. Classifier-free diffusion guidance. arXiv preprint arXiv:2207.12598, 2022.
- [28] Yuanming Hu, Hao He, Chenxi Xu, Baoyuan Wang, and Stephen Lin. Exposure: A white-box photo post-processing framework. *ACM Transactions on Graphics (TOG)*, 37(2):1–17, 2018.
- [29] Satoshi Iizuka, Edgar Simo-Serra, and Hiroshi Ishikawa. Globally and locally consistent image completion. ACM Transactions on Graphics (ToG), 36(4):1–14, 2017.
- [30] Jiaya Jia, Jian Sun, Chi-Keung Tang, and Heung-Yeung Shum. Drag-and-drop pasting. ACM Transactions on graphics (TOG), 25(3):631–637, 2006.
- [31] Yifan Jiang, He Zhang, Jianming Zhang, Yilin Wang, Zhe Lin, Kalyan Sunkavalli, Simon Chen, Sohrab Amirghodsi, Sarah Kong, and Zhangyang Wang. Ssh: a self-supervised framework for image harmonization. In *Proceedings of the IEEE/CVF International Conference on Computer Vision*, pages 4832–4841, 2021.
- [32] Tero Karras, Timo Aila, Samuli Laine, and Jaakko Lehtinen. Progressive growing of gans for improved quality, stability, and variation. *arXiv preprint arXiv:1710.10196*, 2017.

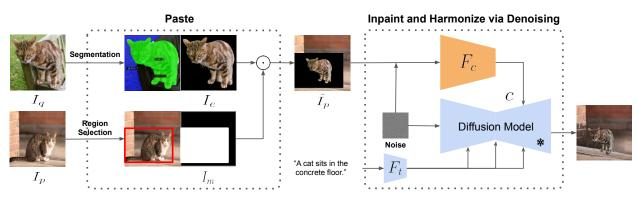
- [33] Tero Karras, Miika Aittala, Samuli Laine, Erik Härkönen, Janne Hellsten, Jaakko Lehtinen, and Timo Aila. Alias-free generative adversarial networks. Advances in Neural Information Processing Systems, 34:852–863, 2021.
- [34] Tero Karras, Samuli Laine, Miika Aittala, Janne Hellsten, Jaakko Lehtinen, and Timo Aila. Analyzing and improving the image quality of stylegan. In Proceedings of the IEEE/CVF conference on computer vision and pattern recognition, pages 8110–8119, 2020.
- [35] Gwanghyun Kim, Taesung Kwon, and Jong Chul Ye. Diffusionclip: Text-guided diffusion models for robust image manipulation. In Proceedings of the IEEE/CVF Conference on Computer Vision and Pattern Recognition, pages 2426–2435, 2022.
- [36] Alexander Kirillov, Eric Mintun, Nikhila Ravi, Hanzi Mao, Chloe Rolland, Laura Gustafson, Tete Xiao, Spencer Whitehead, Alexander C Berg, Wan-Yen Lo, et al. Segment anything. arXiv preprint arXiv:2304.02643, 2023.
- [37] Sumith Kulal, Tim Brooks, Alex Aiken, Jiajun Wu, Jimei Yang, Jingwan Lu, Alexei A Efros, and Krishna Kumar Singh. Putting people in their place: Affordance-aware human insertion into scenes. *arXiv preprint arXiv:2304.14406*, 2023.
- [38] Sumith Kulal, Tim Brooks, Alex Aiken, Jiajun Wu, Jimei Yang, Jingwan Lu, Alexei A. Efros, and Krishna Kumar Singh. Putting people in their place: Affordance-aware human insertion into scenes. In *Proceedings of the IEEE Conference on Computer Vision and Pattern Recognition (CVPR)*, 2023.
- [39] Nupur Kumari, Bingliang Zhang, Richard Zhang, Eli Shechtman, and Jun-Yan Zhu. Multi-concept customization of text-toimage diffusion. CVPR, 2023.
- [40] Alina Kuznetsova, Hassan Rom, Neil Alldrin, Jasper Uijlings, Ivan Krasin, Jordi Pont-Tuset, Shahab Kamali, Stefan Popov, Matteo Malloci, Alexander Kolesnikov, et al. The open images dataset v4: Unified image classification, object detection, and visual relationship detection at scale. *International Journal of Computer Vision*, 128(7):1956–1981, 2020.
- [41] Junnan Li, Dongxu Li, Silvio Savarese, and Steven Hoi. Blip-2: Bootstrapping language-image pre-training with frozen image encoders and large language models. arXiv preprint arXiv:2301.12597, 2023.
- [42] Tsung-Yi Lin, Michael Maire, Serge Belongie, James Hays, Pietro Perona, Deva Ramanan, Piotr Dollár, and C Lawrence Zitnick. Microsoft coco: Common objects in context. In *Computer Vision–ECCV 2014: 13th European Conference, Zurich, Switzerland, September 6-12, 2014, Proceedings, Part V 13*, pages 740–755. Springer, 2014.
- [43] Guilin Liu, Fitsum A Reda, Kevin J Shih, Ting-Chun Wang, Andrew Tao, and Bryan Catanzaro. Image inpainting for irregular holes using partial convolutions. In Proceedings of the European conference on computer vision (ECCV), pages 85–100, 2018.
- [44] Nan Liu, Shuang Li, Yilun Du, Antonio Torralba, and Joshua B Tenenbaum. Compositional visual generation with composable diffusion models. In *Computer Vision–ECCV 2022: 17th European Conference, Tel Aviv, Israel, October 23–27, 2022, Proceedings, Part XVII*, pages 423–439. Springer, 2022.
- [45] Ilya Loshchilov and Frank Hutter. Sgdr: Stochastic gradient descent with warm restarts. *arXiv preprint arXiv:1608.03983*, 2016.
- [46] Ilya Loshchilov and Frank Hutter. Decoupled weight decay regularization. arXiv preprint arXiv:1711.05101, 2017.
- [47] Andreas Lugmayr, Martin Danelljan, Andres Romero, Fisher Yu, Radu Timofte, and Luc Van Gool. Repaint: Inpainting using denoising diffusion probabilistic models. In *Proceedings of the IEEE/CVF Conference on Computer Vision and Pattern Recognition*, pages 11461–11471, 2022.
- [48] Chong Mou, Xintao Wang, Liangbin Xie, Jian Zhang, Zhongang Qi, Ying Shan, and Xiaohu Qie. T2i-adapter: Learning adapters to dig out more controllable ability for text-to-image diffusion models. arXiv preprint arXiv:2302.08453, 2023.
- [49] Kamyar Nazeri, Eric Ng, Tony Joseph, Faisal Z Qureshi, and Mehran Ebrahimi. Edgeconnect: Generative image inpainting with adversarial edge learning. arXiv preprint arXiv:1901.00212, 2019.
- [50] Alex Nichol, Prafulla Dhariwal, Aditya Ramesh, Pranav Shyam, Pamela Mishkin, Bob McGrew, Ilya Sutskever, and Mark Chen. Glide: Towards photorealistic image generation and editing with text-guided diffusion models. arXiv preprint arXiv:2112.10741, 2021.
- [51] Alexander Quinn Nichol and Prafulla Dhariwal. Improved denoising diffusion probabilistic models. In International Conference on Machine Learning, pages 8162–8171. PMLR, 2021.
- [52] Yotam Nitzan, Kfir Aberman, Qiurui He, Orly Liba, Michal Yarom, Yossi Gandelsman, Inbar Mosseri, Yael Pritch, and Daniel Cohen-Or. Mystyle: A personalized generative prior. *ACM Transactions on Graphics (TOG)*, 41(6):1–10, 2022.
- [53] Deepak Pathak, Philipp Krahenbuhl, Jeff Donahue, Trevor Darrell, and Alexei A Efros. Context encoders: Feature learning by inpainting. In *Proceedings of the IEEE conference on computer vision and pattern recognition*, pages 2536–2544, 2016.
- [54] Xuebin Qin, Zichen Zhang, Chenyang Huang, Masood Dehghan, Osmar Zaiane, and Martin Jagersand. U2-net: Going deeper with nested u-structure for salient object detection. volume 106, page 107404, 2020.
- [55] Alec Radford, Jong Wook Kim, Chris Hallacy, Aditya Ramesh, Gabriel Goh, Sandhini Agarwal, Girish Sastry, Amanda Askell, Pamela Mishkin, Jack Clark, et al. Learning transferable visual models from natural language supervision. In *International conference on machine learning*, pages 8748–8763. PMLR, 2021.
- [56] Aditya Ramesh, Prafulla Dhariwal, Alex Nichol, Casey Chu, and Mark Chen. Hierarchical text-conditional image generation with clip latents. arXiv preprint arXiv:2204.06125, 2022.
- [57] Aditya Ramesh, Mikhail Pavlov, Gabriel Goh, Scott Gray, Chelsea Voss, Alec Radford, Mark Chen, and Ilya Sutskever. Zero-shot text-to-image generation. In *International Conference on Machine Learning*, pages 8821–8831. PMLR, 2021.
- [58] Elad Richardson, Yuval Alaluf, Or Patashnik, Yotam Nitzan, Yaniv Azar, Stav Shapiro, and Daniel Cohen-Or. Encoding in style: a stylegan encoder for image-to-image translation. In *Proceedings of the IEEE/CVF conference on computer vision and pattern recognition*, pages 2287–2296, 2021.
- [59] Elad Richardson, Gal Metzer, Yuval Alaluf, Raja Giryes, and Daniel Cohen-Or. Texture: Text-guided texturing of 3d shapes. *arXiv preprint arXiv:2302.01721*, 2023.

- [60] Robin Rombach, Andreas Blattmann, Dominik Lorenz, Patrick Esser, and Björn Ommer. High-resolution image synthesis with latent diffusion models, 2021.
- [61] Robin Rombach, Andreas Blattmann, Dominik Lorenz, Patrick Esser, and Björn Ommer. High-resolution image synthesis with latent diffusion models. In Proceedings of the IEEE/CVF Conference on Computer Vision and Pattern Recognition, pages 10684–10695, 2022.
- [62] Olaf Ronneberger, Philipp Fischer, and Thomas Brox. U-net: Convolutional networks for biomedical image segmentation. In Medical Image Computing and Computer-Assisted Intervention–MICCAI 2015: 18th International Conference, Munich, Germany, October 5-9, 2015, Proceedings, Part III 18, pages 234–241. Springer, 2015.
- [63] Nataniel Ruiz, Yuanzhen Li, Varun Jampani, Yael Pritch, Michael Rubinstein, and Kfir Aberman. Dreambooth: Fine tuning text-to-image diffusion models for subject-driven generation. 2022.
- [64] Chitwan Saharia, William Chan, Huiwen Chang, Chris Lee, Jonathan Ho, Tim Salimans, David Fleet, and Mohammad Norouzi. Palette: Image-to-image diffusion models. In ACM SIGGRAPH 2022 Conference Proceedings, pages 1–10, 2022.
- [65] Chitwan Saharia, William Chan, Saurabh Saxena, Lala Li, Jay Whang, Emily Denton, Seyed Kamyar Seyed Ghasemipour, Burcu Karagol Ayan, S Sara Mahdavi, Rapha Gontijo Lopes, et al. Photorealistic text-to-image diffusion models with deep language understanding. arXiv preprint arXiv:2205.11487, 2022.
- [66] Christoph Schuhmann, Romain Beaumont, Richard Vencu, Cade Gordon, Ross Wightman, Mehdi Cherti, Theo Coombes, Aarush Katta, Clayton Mullis, Mitchell Wortsman, et al. Laion-5b: An open large-scale dataset for training next generation image-text models. arXiv preprint arXiv:2210.08402, 2022.
- [67] Yujun Shen, Jinjin Gu, Xiaoou Tang, and Bolei Zhou. Interpreting the latent space of gans for semantic face editing. In Proceedings of the IEEE/CVF conference on computer vision and pattern recognition, pages 9243–9252, 2020.
- [68] Yujun Shen and Bolei Zhou. Closed-form factorization of latent semantics in gans. In Proceedings of the IEEE/CVF conference on computer vision and pattern recognition, pages 1532–1540, 2021.
- [69] Konstantin Sofiiuk, Polina Popenova, and Anton Konushin. Foreground-aware semantic representations for image harmonization. In Proceedings of the IEEE/CVF Winter Conference on Applications of Computer Vision, pages 1620–1629, 2021.
- [70] Jascha Sohl-Dickstein, Eric Weiss, Niru Maheswaranathan, and Surya Ganguli. Deep unsupervised learning using nonequilibrium thermodynamics. In *International Conference on Machine Learning*, pages 2256–2265. PMLR, 2015.
- [71] Jiaming Song, Chenlin Meng, and Stefano Ermon. Denoising diffusion implicit models. arXiv:2010.02502, October 2020.
- [72] Yang Song, Jascha Sohl-Dickstein, Diederik P Kingma, Abhishek Kumar, Stefano Ermon, and Ben Poole. Score-based generative modeling through stochastic differential equations. *arXiv preprint arXiv:2011.13456*, 2020.
- [73] Yuhang Song, Chao Yang, Yeji Shen, Peng Wang, Qin Huang, and C-C Jay Kuo. Spg-net: Segmentation prediction and guidance network for image inpainting. arXiv preprint arXiv:1805.03356, 2018.
- [74] Akash Srivastava, Lazar Valkov, Chris Russell, Michael U Gutmann, and Charles Sutton. Veegan: Reducing mode collapse in gans using implicit variational learning. Advances in neural information processing systems, 30, 2017.
- [75] Roman Suvorov, Elizaveta Logacheva, Anton Mashikhin, Anastasia Remizova, Arsenii Ashukha, Aleksei Silvestrov, Naejin Kong, Harshith Goka, Kiwoong Park, and Victor Lempitsky. Resolution-robust large mask inpainting with fourier convolutions. In *Proceedings of the IEEE/CVF winter conference on applications of computer vision*, pages 2149–2159, 2022.
- [76] Ming Tao, Hao Tang, Songsong Wu, Nicu Sebe, Xiao-Yuan Jing, Fei Wu, and Bingkun Bao. Df-gan: Deep fusion generative adversarial networks for text-to-image synthesis. arXiv preprint arXiv:2008.05865, 2020.
- [77] Yi-Hsuan Tsai, Xiaohui Shen, Zhe Lin, Kalyan Sunkavalli, Xin Lu, and Ming-Hsuan Yang. Deep image harmonization. In Proceedings of the IEEE Conference on Computer Vision and Pattern Recognition, pages 3789–3797, 2017.
- [78] Narek Tumanyan, Michal Geyer, Shai Bagon, and Tali Dekel. Plug-and-play diffusion features for text-driven image-to-image translation. arXiv preprint arXiv:2211.12572, 2022.
- [79] Aaron Van Den Oord, Oriol Vinyals, et al. Neural discrete representation learning. Advances in neural information processing systems, 30, 2017.
- [80] Yi Wang, Xin Tao, Xiaojuan Qi, Xiaoyong Shen, and Jiaya Jia. Image inpainting via generative multi-column convolutional neural networks. *Advances in neural information processing systems*, 31, 2018.
- [81] Tao Xu, Pengchuan Zhang, Qiuyuan Huang, Han Zhang, Zhe Gan, Xiaolei Huang, and Xiaodong He. Attngan: Fine-grained text to image generation with attentional generative adversarial networks. In *Proceedings of the IEEE conference on computer* vision and pattern recognition, pages 1316–1324, 2018.
- [82] Ben Xue, Shenghui Ran, Quan Chen, Rongfei Jia, Binqiang Zhao, and Xing Tang. Dccf: Deep comprehensible color filter learning framework for high-resolution image harmonization. In *Computer Vision–ECCV 2022: 17th European Conference*, *Tel Aviv, Israel, October 23–27, 2022, Proceedings, Part VII*, pages 300–316. Springer, 2022.
- [83] Binxin Yang, Shuyang Gu, Bo Zhang, Ting Zhang, Xuejin Chen, Xiaoyan Sun, Dong Chen, and Fang Wen. Paint by example: Exemplar-based image editing with diffusion models. *arXiv preprint arXiv:2211.13227*, 2022.
- [84] Hui Ye, Xiulong Yang, Martin Takac, Rajshekhar Sunderraman, and Shihao Ji. Improving text-to-image synthesis using contrastive learning. arXiv preprint arXiv:2107.02423, 2021.
- [85] Jiahui Yu, Zhe Lin, Jimei Yang, Xiaohui Shen, Xin Lu, and Thomas S Huang. Generative image inpainting with contextual attention. In *Proceedings of the IEEE conference on computer vision and pattern recognition*, pages 5505–5514, 2018.
- [86] Jiahui Yu, Zhe Lin, Jimei Yang, Xiaohui Shen, Xin Lu, and Thomas S Huang. Free-form image inpainting with gated convolution. In Proceedings of the IEEE/CVF international conference on computer vision, pages 4471–4480, 2019.
- [87] Jiahui Yu, Yuanzhong Xu, Jing Yu Koh, Thang Luong, Gunjan Baid, Zirui Wang, Vijay Vasudevan, Alexander Ku, Yinfei Yang, Burcu Karagol Ayan, et al. Scaling autoregressive models for content-rich text-to-image generation. arXiv preprint arXiv:2206.10789, 2022.

- [88] Yingchen Yu, Fangneng Zhan, Rongliang Wu, Jianxiong Pan, Kaiwen Cui, Shijian Lu, Feiying Ma, Xuansong Xie, and Chunyan Miao. Diverse image inpainting with bidirectional and autoregressive transformers. In *Proceedings of the 29th ACM International Conference on Multimedia*, pages 69–78, 2021.
- [89] Han Zhang, Jing Yu Koh, Jason Baldridge, Honglak Lee, and Yinfei Yang. Cross-modal contrastive learning for text-to-image generation. In *Proceedings of the IEEE/CVF conference on computer vision and pattern recognition*, pages 833–842, 2021.
- [90] Lvmin Zhang and Maneesh Agrawala. Adding conditional control to text-to-image diffusion models, 2023.
- [91] Lingzhi Zhang, Tarmily Wen, and Jianbo Shi. Deep image blending. In *Proceedings of the IEEE/CVF Winter Conference on Applications of Computer Vision*, pages 231–240, 2020.
- [92] Shengyu Zhao, Jonathan Cui, Yilun Sheng, Yue Dong, Xiao Liang, Eric I Chang, and Yan Xu. Large scale image completion via co-modulated generative adversarial networks. *arXiv preprint arXiv:2103.10428*, 2021.
- [93] Haitian Zheng, Zhe Lin, Jingwan Lu, Scott Cohen, Eli Shechtman, Connelly Barnes, Jianming Zhang, Ning Xu, Sohrab Amirghodsi, and Jiebo Luo. Cm-gan: Image inpainting with cascaded modulation gan and object-aware training. arXiv preprint arXiv:2203.11947, 2022.
- [94] Jun-Yan Zhu, Philipp Krähenbühl, Eli Shechtman, and Alexei A Efros. Generative visual manipulation on the natural image manifold. In Computer Vision–ECCV 2016: 14th European Conference, Amsterdam, The Netherlands, October 11-14, 2016, Proceedings, Part V 14, pages 597–613. Springer, 2016.

# 7 Appendix

We promise that we will release codes and pre-trained models after the acceptance.



## 7.1 Details of the Inpainting and Harmonizing Module

Figure 7: The illustration of our proposed Paste, Inpaint and Harmonize via Denoising (PhD) framework. In the Paste step, we extract the subject from exemplar image  $I_q$  using the segmentation model and removed the background of the objects within the mask  $I_m$  to obtain  $I_e$ . Then we paste  $I_e$  onto the masked scene image to obtain the pasted image  $\hat{I}_p$ . In the Inpaint and Harmonize via Denoising step, the Inpainting and Harmonizing module  $F_c$  takes  $\hat{I}_p$  as the input, and output editing information c to guide the frozen pre-trained diffusion models. The text encoder  $F_t$  takes textual prompts as input so that it is able to adjust the style or scene in the edited image.

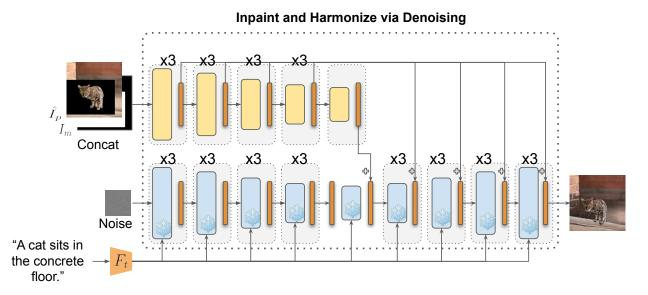


Figure 8: The illustration of the Inpainting and Harmonizing module, where the Inpainting and Harmonizing module takes  $\hat{I}_p$  and its mask as the input, and output editing information to guide the frozen pre-trained diffusion models. The text encoder  $F_t$  takes textual prompts as input and perform cross-attention with the pre-trained U-Net.

The detailed illustration is presented in Figure 8. As can be observed, the inpainting and harmonizing module processes the edited image  $\hat{I}_p$  as input and is trained to encode this information to guide the frozen pre-trained diffusion model in blending the subject with the input image. The structure of the inpainting and harmonizing module is inspired by the recent work [90], employing the encoder architecture of the pre-trained U-Net. Specifically, the feature map extracted by each U-Net block within the inpainting and harmonizing module is added to the corresponding feature map in the U-Net's decoder. This approach ensures that the output of the pre-trained diffusion is cognizant of both subject and context information.

#### 7.2 Analysis of the Inpainting and Harmonizing Module

In order to analyse the Inpainting and Harmonizing Module (IPM), we tried to disconnect the feature connections between Inpainting and Harmonizing Module and the pre-trained diffusion model, and synthesis some edited images. As Figure 9 shows, the first 3 layers of IPM preserve the background information of the edited image, the first 6 layers of IPM preserve the object information of the edited image, the first 9 layers of IPM preserve the geometry information of the edited image, and the first 12 layers of IPM preserve the geometry semantic information of the edited image.



Original

Remove First 3 Layers Remove First 6 Layers Remove First 9 Layers Remove First 12 Layers

Figure 9: The illustration of the Ablation Study of Inpainting and Harmonizing module, where synthesis edited image by selectively removing feature connections in some layers between the Inpainting and Harmonizing module and the pre-trained model.




Figure 10: Qualitative result of subject-driven image editing tasks.

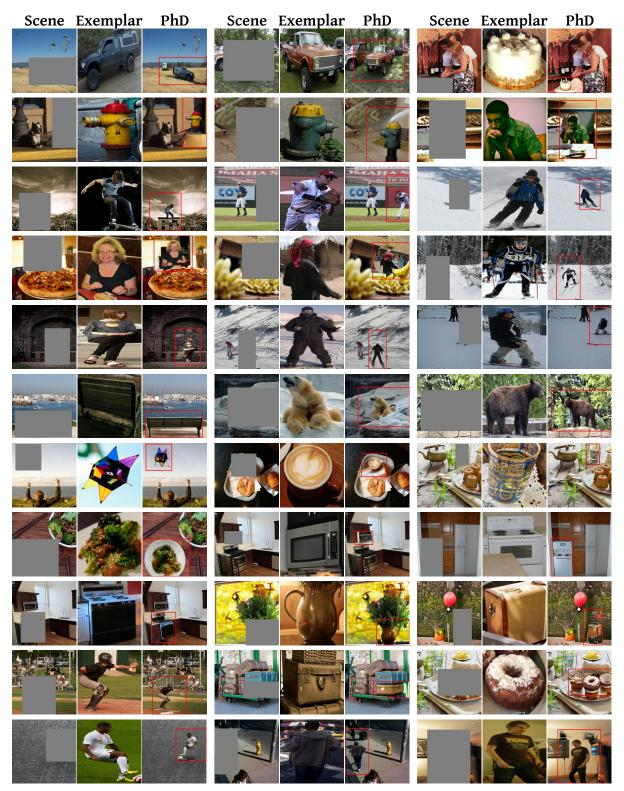


Figure 11: Qualitative result of subject-driven image editing tasks.




Figure 12: Qualitative result of subject-driven Scene generation and style transfer with texts.