Zero-shot Preference Learning for Offline RL via Optimal Transport

Runze Liu¹, Yali Du^{2,†}, Fengshuo Bai^{3,4}, Jiafei Lyu¹, Xiu Li¹

¹Tsinghua Shenzhen International Graduate School, Tsinghua University ²King's College London, ³Beijing Institute for General AI, ⁴Shanghai Jiao Tong University

Abstract

Preference-based Reinforcement Learning (PbRL) has demonstrated remarkable efficacy in aligning rewards with human intentions. However, a significant challenge lies in the need of substantial human labels, which is costly and time-consuming. Additionally, the expensive preference data obtained from prior tasks is not typically reusable for subsequent task learning, leading to extensive labeling for each new task. In this paper, we propose a novel zero-shot preference-based RL algorithm that leverages labeled preference data from source tasks to infer labels for target tasks, eliminating the requirement for human queries. Our approach utilizes Gromov-Wasserstein distance to align trajectory distributions between source and target tasks. The solved optimal transport matrix serves as a correspondence between trajectories of two tasks, making it possible to identify corresponding trajectory pairs between tasks and transfer the preference labels. However, learning directly from inferred labels that contains a fraction of noisy labels will result in an inaccurate reward function, subsequently affecting policy performance. To this end, we introduce Robust Preference Transformer, which models the rewards as Gaussian distributions and incorporates reward uncertainty in addition to reward mean. The empirical results on robotic manipulation tasks of Meta-World and Robomimic show that our method has strong capabilities of transferring preferences between tasks and learns reward functions from noisy labels robustly. Furthermore, we reveal that our method attains near-oracle performance with a small proportion of scripted labels.

1 Introduction

Recent years have witnessed remarkable achievements in Reinforcement Learning (RL), particularly in addressing sequential decision-making problems given a well-defined reward function [1, 2, 3, 4]. Nevertheless, the practical application of RL algorithms is often impeded by the considerable effort and time required for reward engineering, along with the unexpected and potentially unsafe outcomes of reward hacking, where RL agents exploit reward functions in unanticipated ways. Furthermore, infusing RL learners with societal norms or human values via crafted reward functions remains a great challenge in certain practical deployment.

An effective solution to this reward engineering problem is to learn the reward function from human preferences between trajectories. Preference-based RL [5] introduces a new paradigm that aligns RL agents with human values without the need for explicit reward function design. Despite significant advances in preference-based RL that demonstrate an agent's ability to learn novel behaviors consistent with human intentions [6, 7, 8], present algorithms are hindered by considerable limitations. First, they rely heavily on a vast number of online queries for human preference labels to learn an accurate reward function and a well-behaved policy. Second, the collected data is not reusable for subsequent tasks learning, thus requiring additional online queries for human preference

[†]Corresponding author: Yali Du (yali.du@kcl.ac.uk)

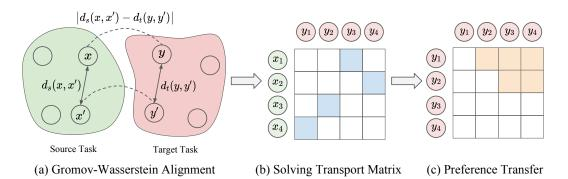


Figure 1: Diagram of POT. The circle \bigcirc represents a trajectory segment in each task. (a) POT uses Gromov-Wasserstein distance as a relational distance metric to align trajectory distributions between source and target tasks. (b) The optimal transport matrix is solved by Optimal Transport, with each element representing the correspondence between trajectories of two tasks. (c) The preference labels of trajectory pairs of the target task are computed based on trajectory correspondence by (6).

labels when a new task is encountered. While [9] leverages prior data to pre-train reward functions via meta-learning and adapts quickly with new task preference data, the need for millions of pre-collected preference labels and further online queries makes this approach impractical in many scenarios.

Recently, Gromov-Wasserstein (GW) distance [10] has shown effectiveness in a variety of structured data matching problems, such as graphs [11] and point clouds [12]. Gromov-Wasserstein distance measures the relational distance and finds the optimal transport plan across different domains. Inspired by this, we consider using Gromov-Wasserstein distance as an alignment tool between the trajectories of source and target tasks. Given two sets of trajectories from source and target tasks respectively, we can identify the corresponding trajectory pairs between tasks based on the solved optimal transport matrix. Hence, a zero-shot preference-based RL algorithm can be developed that utilizes previously annotated preference data to transfer the preference labels across tasks.

In this work, we aim to leverage data collected from existing source tasks to reduce the human labeling cost. We propose to use Gromov-Wasserstein distance to find the correspondence between trajectories from source tasks and target tasks and compute preference labels according to trajectory alignment, as shown in Figure 1. Our method only requires a small number of preference labels from source tasks, and no preference labels from the target task. However, the transferred preference labels may contain a proportion of incorrect labels, which can significantly affect the accuracy of the learned reward functions. To learn robustly from POT labels, we introduce a novel distributional reward modeling approach, which additionally considers the reward uncertainty and models the rewards as Gaussian distributions.

In summary, our contributions are three-fold. First, we introduce Preference Optimal Transport (POT), the first zero-shot preference-based RL approach that utilizes a small amount of preference data from similar tasks to infer pseudo labels via Optimal Transport. Second, we propose Robust Preference Transformer (RPT) to ensure robust learning from POT labels. Last, we validate the effectiveness of our approach through experiments on several robotic manipulation tasks of Meta-World [13] and Robomimic [14].

2 Related Work

Preference-based Reinforcement Learning. Preference-based RL algorithms have achieved great success by aligning with human feedback [5, 15, 16, 17, 18]. The main challenge of preference-based RL is feedback efficiency and many recent preference-based RL works have contributed to tackle this problem. To improve feedback efficiency, PEBBLE [19] proposes to use unsupervised exploration for policy pre-training. SURF [6] infers pseudo labels based on reward confidence to take advantage of unlabeled data, while RUNE [7] facilitates exploration guided by reward uncertainty. Meta-Reward-Net [8] further improves the efficiency by incorporating the performance of the Q-function during reward learning. However, most current preference-based RL methods still requires a large number of human preference labels for training new tasks, and the data cannot be utilized for learning other

tasks. To leverage preference data on source tasks and reducing the amount of human feedback, [9] leverages meta learning to pre-train the reward function, achieving fast adaptation on new tasks with few human preferences. Despite the success of [9] in reducing human cost, it still needs 1.5 million labels for pre-training and further online querying for the new task. Recently there is attention on offline setting and a closely related work is Preference Transformer (PT) [20]. [20] proposes to use Transformer architecture to model non-Markovian rewards and outperforms previous methods that model Markovian rewards. Nonetheless, PT still requires hundreds of human labels for learning an accurate reward function. Our method differs from prior methods that we only need a small number of human labels for the new task.

Optimal Transport for Cross-domain Learning. Optimal Transport has been widely studied in domain adaptation [21, 22], graph matching [23, 11], recommender systems [24], and imitation learning [25], with most methods aligning the representation space between different domains. For example, GWL [11] is proposed to jointly learn node embeddings and perform graph matching. [24] transfers the knowledge from the source domain to the target domain by using Gromov-Wasserstein distance to align the representation distributions. Different from representation space alignment, GWIL [25] aligns agent states between source and target tasks and computes pseudo rewards based on solved optimal transport plan. POT is the first preference-based RL algorithm that leverages optimal transport for cross-task learning. POT does not perform representation space alignment, which requires additional gradient computation. We directly use Gromov-Wasserstein distance to align trajectory distributions between tasks and compute preference labels for the target tasks according to the transport matrix.

Distributional Modeling for Robust Learning from Noisy Samples. Traditional representation learning techniques extract features as fixed points. However, such modeling fails to adequately capture data uncertainty, leading to suboptimal performance with noisy data. A series of studies have proposed modeling features as distributions to enhance robustness, seen in person Re-ID [26], face recognition [27], scene graph generation [28], Vision-Language Pre-training (VLP) [29]. Specifically, these methods utilize Gaussian distributions rather than fixed points to model features, interpreting variance as uncertainty. In preference-based RL, [30] proposes an encoder-decoder architecture for reward modeling, which encodes state-action features as Gaussian distributions. Consequently, the features can be manipulated in a latent space and they are constrained to be close to a prior distribution to stabilize reward learning process. In our work, we model reward distributions rather than feature distributions and we are the first to model reward distribution in preference-based RL to the best of our knowledge.

3 Preliminaries

3.1 Preference-based Reinforcement Learning

Preference-based RL is assumed to have no access to the ground-truth reward function and learns a reward function \hat{r}_{ψ} from human preferences. A trajectory segment of length H is represented as $x = \{\mathbf{s}_1, \mathbf{a}_1, \dots, \mathbf{s}_H, \mathbf{a}_H\}$. Given a pair of segments (x^0, x^1) , a human provides a preference label $z \in \{0, 1, 0.5\}$, where 0 indicates that x^0 is preferred over x^1 (denoted as $x^0 \succ x^1$), 1 denotes the reverse preference, and 0.5 indicates the two segments are equally preferable. The preference predictor formulated via the Bradley-Terry model [31] is:

$$P_{\psi}[x^{0} \succ x^{1}] = \frac{\exp\sum_{t} \widehat{r}_{\psi}(\mathbf{s}^{0}_{t}, \mathbf{a}^{0}_{t})}{\exp\sum_{t} \widehat{r}_{\psi}(\mathbf{s}^{0}_{t}, \mathbf{a}^{0}_{t}) + \exp\sum_{t} \widehat{r}_{\psi}(\mathbf{s}^{1}_{t}, \mathbf{a}^{1}_{t})}.$$
(1)

With a dataset containing trajectory pairs and their labels $\mathcal{D} = \{(x^0, x^1, z)\}$, the parameters of the reward function can be optimized using the following cross-entropy loss:

$$\mathcal{L}_{ce}(\psi) = -\mathop{\mathbb{E}}_{(x^0, x^1, z) \sim \mathcal{D}} \left[(1-z) \log P_{\psi}[x^0 \succ x^1] + z \log P_{\psi}[x^1 \succ x^0] \right].$$
(2)

By aligning the reward function with human preferences, the policy can be learned from labeled transitions by \hat{r}_{ψ} via RL algorithms.

3.2 Optimal Transport

Optimal Transport aims to find the optimal coupling of transporting one distribution into another with minimum cost. In optimal transport problems, Wasserstein distance and Gromov-Wasserstein distance are frequently used as distance measures. Unlike Wasserstein distance, which measures

absolute distance, Gromov-Wasserstein distance is a relational distance metric incorporating the metric structures of the underlying spaces [10, 12]. Besides, Gromov-Wasserstein distance measures the distance across different domains, which is beneficial for cross-domain learning. The mathematical definition of Gromov-Wasserstein distance is as follows:

Definition 1. (*Gromov-Wasserstein Distance*) Let $(\mathcal{X}, d_{\mathcal{X}}, \mu_{\mathcal{X}})$ and $(\mathcal{Y}, d_{\mathcal{Y}}, \mu_{\mathcal{Y}})$ denote two metric measure spaces, where $d_{\mathcal{X}}$ and $d_{\mathcal{Y}}$ represent distance metrics measuring similarity within each task, and $\mu_{\mathcal{X}}$ and $\mu_{\mathcal{Y}}$ are Borel probability measures on \mathcal{X} and \mathcal{Y} , respectively. For $p \in [1, \infty)$, the *p*-Gromov-Wasserstein distance is defined as:

$$\mathcal{GW}(\mu_{\mathcal{X}},\mu_{\mathcal{Y}}) = \left(\inf_{\gamma \in \Pi(\mu_{\mathcal{X}},\mu_{\mathcal{Y}})} \iint_{\mathcal{X} \times \mathcal{Y}, \mathcal{X} \times \mathcal{Y}} L(x,x',y,y')^p d\gamma(x,y) d\gamma(x',y')\right)^{\frac{1}{p}}, \quad (3)$$

where $L(x, x', y, y') = |d_{\mathcal{X}}(x, x') - d_{\mathcal{Y}}(y, y')|$ denotes the relational distance function, and $\Pi(\mu_{\mathcal{X}}, \mu_{\mathcal{Y}})$ is the set of joint probability distributions with marginal distributions $\mu_{\mathcal{X}}$ and $\mu_{\mathcal{Y}}$.

4 Zero-shot Preference-based RL via Optimal Transport

In this section, we present Preference Optimal Transport (POT), a zero-shot offline preference-based RL algorithm that transfers preferences between tasks via Optimal Transport. First, we propose to align the trajectories of source and target tasks using optimal transport and computes preference labels according to the solved optimal alignment matrix. Second, we introduce Robust Preference Transformer (RPT), which additionally incorporates the reward uncertainty by modeling the rewards from a distributional perspective, enabling robust learning from noisy labels.

4.1 Preference Optimal Transport

Gromov-Wasserstein distance shows great abilities in aligning structural information, such as correspondence of edges between two graphs. Therefore, we consider using Gromov-Wasserstein distance as an alignment metric between the trajectories of source and target tasks, finding the alignment of paired trajectories between tasks, and inferring preference labels based on the correspondence and preference labels of the source trajectory pairs.

POT aims to identify the correspondence between two sets of trajectories and transfer the preferences based on accordingly. In this paper, we consider preference transfer problem from a source task S to a target task T, with their distributions denoted as μ and ν , respectively. Assume we have M segments with pairwise preference labels $\{x_i\}_{i=1}^M$ from the source task and N segments $\{y_j\}_{j=1}^N$ from the target task. The trajectories can be represented by the probability measures $\mu = \sum_{i=1}^M u_i \delta_{x_i}$ and $\nu = \sum_{j=1}^N v_j \delta_{y_j}$, where δ_x denotes the Dirac function centered on x. The weight vectors $\{u_i\}_{i=1}^M$ and $\{v_j\}_{j=1}^N$ satisfy $\sum_{i=1}^M u_i = 1$ and $\sum_{j=1}^N v_j = 1$, respectively. The empirical Gromov-Wasserstein distance for aligning trajectories between source and target tasks is expressed as:

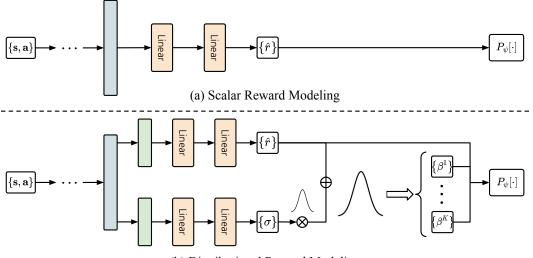
$$\mathcal{GW}^{2}(\boldsymbol{\mu}, \boldsymbol{\nu}) = \min_{\boldsymbol{T} \in \Pi(\boldsymbol{\mu}, \boldsymbol{\nu})} \sum_{i=1}^{M} \sum_{i'=1}^{M} \sum_{j=1}^{N} \sum_{j'=1}^{N} \left| d_{s}(x_{i}, x_{i'}) - d_{t}(y_{j}, y_{j'}) \right|^{2} T_{ij} T_{i'j'}, \tag{4}$$

where the optimal transport matrix is $T = [T_{ij}]$, $\Pi(\mu, \nu)$ denotes the set of all couplings between μ and ν , $\Pi(\mu, \nu) = \{T \in \mathbb{R}^{M \times N} \mid T\mathbf{1}_M = \mu, T^{\top}\mathbf{1}_N = \nu\}$, $\mathbf{1}_M$ denotes a *M*-dimensional vector with all elements equal to one, and d_s, d_t represent the distance function in each task, such as Euclidean function or Cosine function.

Upon solving (4), we obtain the optimal transport matrix T representing the correspondence between the trajectories of the two tasks. Each element, T_{ij} , indicates the probability that trajectory x_i matches trajectory y_j , and the *j*-th column represents the correspondence between y_j and all source trajectories. Therefore, for a pair of trajectories (y_j, y'_j) , we can identify the paired relations based on the optimal transport matrix. We define the trajectory pair matching matrix A by multiplying the *j*-th column T_{j} and the transpose of *j'*-th column $T_{j'}^{T}$:

$$\boldsymbol{A} = \boldsymbol{T}_{\cdot j} \boldsymbol{T}_{\cdot j'}^{\top}, \tag{5}$$

where $A \in \mathbb{R}^{N \times N}$, and each element $A_{ii'}$ of the matrix represents the correspondence of trajectory pair (y_i, y'_i) with trajectory pair (x_i, x'_i) from the source task. If we denote the preference label of



(b) Distributional Reward Modeling

Figure 2: Different types of reward modeling. (a) Scalar reward modeling, which only considers scalar rewards. This modeling type is widely used in preference-based RL algorithms [5, 19, 20]. (b) Distributional reward modeling, which adds a branch for modeling reward uncertainty in addition to reward mean.

 (x_i, x'_i) as $z(x_i, x_{i'})$, then the POT label of $(y_i, y_{i'})$ is computed as follows:

$$z(y_j, y_{j'}) = \sum_{i} \sum_{i' \neq i} A_{ii'} z(x_i, x_{i'}),$$
(6)

where $i' \neq i$ because the same segments are equally preferable. In (6), the preference labels of source task trajectory pairs are weighted by the trajectory pair correspondence. This means that the preference labels of matched trajectory pairs contribute more to the preference transfer. The full procedures for computing POT labels are shown in Algorithm 1.

4.2 Robust Preference Transformer

Obtaining preferences labels transferred according to the optimal transport matrix, we can utilize preference-based RL approaches, such as the offline preference-based RL algorithm PT [20], to learn reward functions. However, the labels may include some noise and learning from such data using previous methods will influence the accuracy of the rewards and eventually the performance of the policy.

Prior preference-based RL methods represent the rewards as fixed scalar values [5, 19, 20]. However, this type of reward modeling is vulnerable to noisy labels. Given a preference dataset comprising trajectory pairs and their preference labels, altering one preference label z of a pair (x_0, x_1) into 1 - z will dramatically shift the optimization direction of the reward function on the pair. Thus, if we respectively learn two reward models from the clean dataset and the data with an inverse label, the two reward models will predict distinct values for that trajectory pair. Subsequent, the inaccurate rewards will affect the performance of the policy. Therefore, a robust preference-based RL algorithm capable of learning from noisy labels is necessary.

Distributional Reward Modeling. To improve the robustness of preference-based RL in the presence of noisy labels, we incorporate reward uncertainty and model the rewards from a distributional perspective. Specifically, the rewards are modeled as Gaussian distributions, where the mean represents the estimated reward and the variance signifies the reward uncertainty.

As shown in Figure 2, we design two branches for modeling reward mean and variance concurrently. Given the extracted embedding of a trajectory segment represented as $\{\mathbf{x}_t\}$, we split $\{\mathbf{x}_t\}$ into two tensors of the same shape along the embedding dimension. These split tensors are separately processed by the mean and variance branches, ultimately yielding reward mean $\{\hat{r}_t\}$ and variance

 $\{\sigma_t^2\}$. With reward mean and variance, we then construct the preference predictor P_{ψ} and derive the loss function for distributional reward learning based on (2):

$$\mathcal{L}_{ce} = \mathbb{E}_{(x^0, x^1, z) \sim \mathcal{D}} \Big[CE \Big(P_{\psi}(\{\hat{r}_t^0\}, \{\hat{r}_t^1\}), z \Big) + \lambda \cdot \mathbb{E}_{\beta_t^0 \sim p(\beta_t^0), \beta_t^1 \sim p(\beta_t^1)} CE \Big(P_{\psi}(\{\beta_t^0\}, \{\beta_t^1\}), z \Big) \Big],$$
(7)

where λ balances the reward mean $\{\hat{r}_t\}$ and the stochastic term $\{\beta_t\}, \{\hat{r}_t^0\}$ and $\{\beta_t^0\}$ respectively denote the reward mean and reward samples of trajectory segment x^0 (and $\{\hat{r}_t^1\}$ and $\{\beta_t^1\}$ for x^1), preference predictor P_{ψ} in the first term takes the reward mean of two segments as inputs while the second P_{ψ} uses sampled rewards of two segments as inputs, and CE denotes the cross-entropy loss. In practical, the second expectation in (7) is approximated by the mean of K samples from the distribution of β .

Regularization Loss. The sampled rewards with large variance will make the second term of (7) a large value. If we directly optimize (7), the variance of all samples will decrease, and eventually close to zero. Therefore, to avoid the variance collapse, we introduce a regularization loss to force the uncertainty level to maintain a level η :

$$\mathcal{L}_{\text{reg}} = \max(0, \eta - h(\mathcal{N}(\hat{r}, \sigma^2))), \tag{8}$$

where $h(\mathcal{N}(\hat{r}, \sigma^2)) = \frac{1}{2} \log(2\pi e \sigma^2)$ computes the entropy of the Gaussian distribution. Combing the cross-entropy loss in (7) and regularization loss in (8), the total loss for RPT training is as follows:

$$\mathcal{L}(\psi) = \mathcal{L}_{ce} + \alpha \cdot \mathcal{L}_{reg},\tag{9}$$

where α is a trade-off factor between the two terms.

Reparameterization Trick. Directly sampling β from $\mathcal{N}(\hat{r}, \sigma^2)$ will prevent the back propagation process. Hence, we use the reparameterization trick to first sample a noise ϵ from standard Gaussian distribution $\mathcal{N}(0, 1)$, and computes the sample by:

$$\beta = \hat{r} + \sigma \cdot \epsilon. \tag{10}$$

Therefore, the reward mean and variance can be learned without the influences of sampling operation.

4.3 Practical Algorithm

The entire algorithm mainly comprises three stages. First, our approach computes POT labels based on Gromov-Wasserstein distance alignment and the procedures are shown in Algorithm 1. In Algorithm 1, we use Sinkhorn algorithm [12] to solve the optimal transport matrix, which is implemented by Python Optimal Transport [32]. Second, the RPT is trained by POT labels obtained from the first step. Last, we relabel the transitions in the offline dataset using the trained reward function and train offline RL algorithms, such as Implicit Q-Learning (IQL) [33]. The full procedures are shown in Algorithm 2 in Appendix A.

5 Experiments

In this section, we first conduct experiments to evaluate our proposed method on several pairs of robotic manipulation tasks from Meta-World [13] and Robomimic [14]. Then we demonstrate the nearly oracle performance of our approach by balancing the proportions of POT labels and scripted labels. Last, we evaluate our algorithm with different choice of cost functions and noise levels.

5.1 Compared Methods and Training Details

The following methods are included for experimental evaluation:

- PT [20]: The original PT algorithm trained from the preference labels computed by the ground-truth rewards.
- PT+Semi: This baseline combines PT with semi-supervised learning method, which is proposed in online feedback-efficient preference-based RL algorithm SURF [6]. The method infers pseudo preference labels of unlabeled data based on the reward confidence.
- PT+POT (Ours): The method is a zero-shot preference-based RL algorithm that learns PT from preference labels transferred by POT.
- RPT+POT (Ours): The method robustly learns RPT from POT labels by modeling reward distribution.

Algorithm 1 Computing POT Labels

Input: source trajectory set $\{x_i\}_{i=1}^M$, target trajectory set $\{y_j\}_{j=1}^N$, regularization parameter ω 1: Initialize $T \leftarrow \frac{1}{MN} \mathbf{1}_M \mathbf{1}_N^\top, \mathbf{p} \leftarrow \frac{1}{M} \mathbf{1}_M, \mathbf{q} \leftarrow \frac{1}{N} \mathbf{1}_N$ 2: Compute C_s, C_t with $[C_s]_{ij} = |x_i - x_j|_2$ and $[C_t]_{ij} = |y_i - y_j|_2$ 3: Compute C_{st} with $C_{st} \leftarrow C_s^2 \mathbf{p} \mathbf{1}_{T_t}^\top + \mathbf{1}_{T_s} \mathbf{q}^\top (C_t^2)^\top$ 4: for each step do Compute $C \leftarrow C_{st} - 2C_s T(C_t)^{\top}$ Set $\mathbf{u} \leftarrow \frac{1}{M} \mathbf{1}_M$, $\mathbf{v} \leftarrow \frac{1}{N} \mathbf{1}_N$, $K \leftarrow \exp(-C/\omega)$ for $k = 1, 2, \cdots$ do $\mathbf{u} \leftarrow \frac{\mathbf{p}}{K\mathbf{v}}$, $\mathbf{v} \leftarrow \frac{\mathbf{q}}{K^{\top}\mathbf{u}}$ end for 5: 6: 7: 8: 9: $T \leftarrow \operatorname{diag}(\mathbf{u}) K \operatorname{diag}(\mathbf{v})$ 10: 11: end for 12: **for** each *j* **do** for each $j' \neq j$ do 13: Compute trajectory pair matching matrix A with (5) 14: 15: Compute transferred preference label of $(y_i, y_{j'})$ with (6) 16: end for 17: end for Output: POT labels

Implementation Details. All methods are implemented based on the officially released code of PT². RPT is implemented by replacing the preference attention layer of PT with two branches, each comprising a two-layer Multi-layer Perceptrons (MLP), with the other settings identical to PT. Both PT and PT+Semi utilize scripted labels computed according to ground-truth rewards, which is a common way for the evaluation of preference-based RL algorithms [19, 8, 20]. PT+POT and RPT+POT are trained with computed POT labels. All methods initially train reward models using the preference data. Then the offline RL algorithm IQL [33] is used for policy learning following PT.

For the Meta-World benchmark, Button Press and Faucet Close serve as source tasks, while Window Open, Door Close, Drawer Open, and Sweep Into are evaluated as target tasks. For Robomimic, we set square-mh as the source task, and can-mh and lift-mh as target tasks. The used tasks and datasets are detailed in Appendix C. We set the segment length as 50 for Meta-World tasks and 100 for Robomimic tasks. For the number of preference labels, we provide 100 for Window Open and Door Close, 500 for Drawer Open, can-mh and lift-mh, and 1000 for Sweep Into. The Euclidean function is employed as the cost function in the Gromov-Wasserstein distance alignment, with different cost functions discussed in Section 5.3. Regarding RPT learning, the margin η in (8) is set to 100 for all experiments, with different margin effects evaluated in Appendix D. The number of samples K in (7) is consistently set to 5. The weight λ in (7) is 0.3 for Door Close with Button Press as the source task, and 0.01 for all other experiments. Detailed network architectures and hyperparameters of all methods and IQL are presented in Appendix C.

The tasks of Meta-World and Robomimic are evaluated through success rate. Each task is conducted with five random seeds, with the mean and standard deviation of success rates reported. Each run evaluates the policy by rolling out 50 episodes at every evaluation step, calculating performance as the mean success rate over these 50 episodes. All experiments are run on NVIDIA GeForce RTX 3080 and NVIDIA Tesla V100 GPUs with 8 CPU cores.

5.2 Results on Meta-World and Robomimic Tasks.

Table 1 shows the results on robotic manipulation tasks of Meta-World and Robomimic with different pairs of source and target tasks ³. PT and PT+Semi, directly utilizing the scripted preference labels for reward learning, yielding outstanding performance on the majority of tasks. With scripted labels, PT achieves a mean success rate of 91.7% on Meta-World Tasks and 83.8% across all tasks. The

²https://github.com/csmile-1006/PreferenceTransformer

³PT and PT+Semi do not require preference data from source tasks, so the their results are solely depend on the target tasks.

Source Task	Target Task	РТ	PT+Semi	PT+POT (Ours)	RPT+POT (Ours)	POT Acc.
Button Press	Window Open	89.2 ± 5.4	86.4 ± 3.0	85.6 ± 17.1	88.0 ± 11.6	87.0
Button Press	Door Close	94.8 ± 4.8	94.8 ± 7.6	59.6 ± 49.1	78.4 ± 29.5	78.0
Button Press	Drawer Open	96.6 ± 6.1	96.8 ± 3.3	80.8 ± 21.0	84.0 ± 16.0	76.6
Button Press	Sweep Into	$86.0{\scriptstyle~\pm 8.7}$	88.4 ± 5.2	77.2 ± 11.0	80.0 ± 6.8	69.5
Faucet Close	Window Open	89.2 ± 5.4	86.4 ± 3.0	84.8 ± 10.9	88.8 ± 6.7	87.0
Faucet Close	Door Close	94.8 ± 4.8	94.8 ± 7.6	72.8 ± 40.9	86.4 ± 8.2	72.0
Faucet Close	Drawer Open	96.6 ± 6.1	96.8 ± 3.3	79.2 ± 8.8	90.8 ± 12.0	77.0
Faucet Close	Sweep Into	$86.0{\scriptstyle~\pm8.7}$	88.4 ± 5.2	71.6 ± 17.4	75.2 ± 6.6	68.4
square-mh	can-mh	35.6 ± 11.6	30.8 ± 12.7	32.8 ± 5.9	34.8 ± 12.1	70.0
square-mh	lift-mh	68.8 ± 19.2	60.8 ± 7.3	62.0 ± 19.1	74.4 ± 23.1	63.2
Average (without Robomimic)		91.7	91.6	76.5	84.0	76.9
Average (all settings)		83.8	76.3	71.2	78.1	74.9

Table 1: Success rate of our method against the baselines on robotic manipulations tasks of Meta-World and Robomimic benchmark. The results are reported with mean and standard deviation across five random seeds.

performance of PT+Semi is almost the same with that of PT on Meta-World tasks, but has a drop on Robomimic tasks. By using Gromov-Wasserstein distance to find optimal alignment between tasks, POT attains a mean accuracy of 74.9% in computing preference labels across all tasks. PT trained with POT labels realizes a 71.2% success rate, equating to 85.1% of oracle performance (i.e., the performance of PT trained with scripted labels). RPT, incorporating reward uncertainty in reward modeling, enhances performance to 78.1% across all tasks when trained with POT labels, equivalent to 93.2% oracle performance. Remarkably, RPT+POT outperforms PT on the lift-mh task, demonstrating its powerful capabilities of zero-shot transferring and robust learning.

5.3 Ablation Study

POT with 20% **Scripted Labels.** The results in Table 1 have shown strong zero-shot transfer ability of POT. To further balance the human labeling cost and algorithm performance, we evaluate PT+POT and RPT+POT by replacing 20% POT labels with scripted labels while maintaining total label number equivalent to that of the experiments in Section 5.2.

As illustrated in Table 2, PT+POT with 20% scripted labels and 80% POT labels attains a 75.7% success rate, which is equal to 93.1% oracle performance. RPT with 20% scripted labels achieves an 80.7% success rate, equating to 99.3% oracle performance. The results demonstrate that providing RPT+POT with 20% proportion of scripted labels achieves near-oracle performance.

Source Task	Target Task	РТ	PT+POT (Ours)	RPT+POT (Ours)
Button Press	Sweep Into	86.0 ± 8.7	79.2 ± 8.9	80.0 ± 9.1
Faucet Close	Window Open	89.2 ± 5.4	88.8 ± 8.8	95.2 ± 5.0
square-mh	lift-mh	68.8 ± 19.2	59.2 ± 21.0	66.8 ± 24.0
Average		81.3	75.7	80.7

Table 2: Success rate on three pairs of source and target tasks with small number of scripted labels. The results are reported with mean and standard deviation of success rate across five runs.

Different Cost Functions. The sensitivity of POT to the cost function is examined by evaluating PT+POT and RPT+POT performance with varying cost functions, including the Euclidean and Cosine functions. Table 3 demonstrates that POT performs robustly with either cost function. Notably, POT with the Cosine function even attains 91.0% accuracy in computing POT labels on the Window Open task, with its success rate (92.4%) surpassing PT with scripted labels on this task (89.2%).

Different Noise Levels. To evaluate the performance of PT and RPT under different noise levels, we conduct experiments with 10%, 20%, 30% noisy labels induced by flipping scripted labels. The results in Figure 3 reveal the enhanced robustness of RPT to label noise, with RPT significantly outperforming PT at higher noise levels.

Source Task	Target Task	Euclidean		Cosine	
Source fusk	Turget Tusk	RPT+POT	POT Acc.	RPT+POT	POT Acc.
Button Press	Sweep Into	80.0 ± 6.8	69.5	79.2 ± 5.4	65.0
Faucet Close	Window Open	88.8 ± 6.7	87.0	92.4 ± 3.6	91.0
square-mh	lift-mh	74.4 ± 23.1	63.2	69.3 ± 9.5	66.0
Average		81.1	73.2	80.3	74.0

Table 3: Success rates on three pairs of source and target tasks with different cost functions. The results are reported with mean and standard deviation of success rate across five runs.

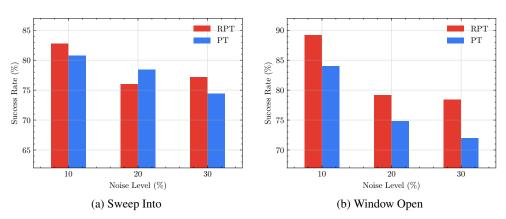


Figure 3: Success rate of Sweep Into and Window Open under different noise levels.

6 Conclusion

In this paper, we present POT, a novel zero-shot preference-based RL algorithm, which leverages Gromov-Wasserstein distance for aligning trajectory distributions across different tasks and transfers preference labels through optimal transport matrix. POT only needs small amount of preference data from prior tasks, eliminating the need for a substantial amount pre-collected preference data or any human queries. Furthermore, we propose Robust Preference Transformer, which models reward uncertainty rather than scalar rewards to robustly learn from POT labels. Empirical results on various robotic manipulation tasks of Meta-World and Robomimic demonstrate the effectiveness of our method in transferring accurate preference labels and improves the robustness of learning from noisy labels. By significantly minimizing human labeling costs, POT paves the way for the practical applications of preference-based RL algorithms.

Limitations Our method does present certain limitations. Firstly, our method is not well-suited for visual inputs due to the potential for slower processing speeds when working with high-dimensional inputs in Optimal Transport. Secondly, the efficiency of our algorithm rely on the similarity between source and target tasks. We recognize these limitations and view the mitigation of these issues as an important area for future exploration and development.

Broader Impacts Aligning AI models with human feedback has achieved great success and attracted widespread attention. However, it can align agents with both positive values and negative intents. Potential detrimental impacts could occur if a malicious user corrupts the preferences, instructing the agent to perform harmful behaviors. As our proposed method enhances the feedback efficiency of preference-based RL algorithms, it may reduce the effort required to transfer unsafe preferences if the source preference data contains labels indicative of aggressive behaviors.

References

 Volodymyr Mnih, Koray Kavukcuoglu, David Silver, Alex Graves, Ioannis Antonoglou, Daan Wierstra, and Martin A. Riedmiller. Playing atari with deep reinforcement learning. *CoRR*, abs/1312.5602, 2013.

- [2] David Silver, Aja Huang, Chris J Maddison, Arthur Guez, Laurent Sifre, George Van Den Driessche, Julian Schrittwieser, Ioannis Antonoglou, Veda Panneershelvam, Marc Lanctot, et al. Mastering the game of go with deep neural networks and tree search. *Nature*, 529(7587):484–489, 2016.
- [3] Oriol Vinyals, Igor Babuschkin, Wojciech M. Czarnecki, Michaël Mathieu, Andrew Dudzik, Junyoung Chung, David H. Choi, Richard Powell, Timo Ewalds, Petko Georgiev, Junhyuk Oh, Dan Horgan, Manuel Kroiss, Ivo Danihelka, Aja Huang, Laurent Sifre, Trevor Cai, John P. Agapiou, Max Jaderberg, Alexander Sasha Vezhnevets, Rémi Leblond, Tobias Pohlen, Valentin Dalibard, David Budden, Yury Sulsky, James Molloy, Tom Le Paine, Çaglar Gülçehre, Ziyu Wang, Tobias Pfaff, Yuhuai Wu, Roman Ring, Dani Yogatama, Dario Wünsch, Katrina McK-inney, Oliver Smith, Tom Schaul, Timothy P. Lillicrap, Koray Kavukcuoglu, Demis Hassabis, Chris Apps, and David Silver. Grandmaster level in starcraft II using multi-agent reinforcement learning. *Nature*, 575(7782):350–354, 2019.
- [4] Christopher Berner, Greg Brockman, Brooke Chan, Vicki Cheung, Przemyslaw Debiak, Christy Dennison, David Farhi, Quirin Fischer, Shariq Hashme, Christopher Hesse, Rafal Józefowicz, Scott Gray, Catherine Olsson, Jakub Pachocki, Michael Petrov, Henrique Pondé de Oliveira Pinto, Jonathan Raiman, Tim Salimans, Jeremy Schlatter, Jonas Schneider, Szymon Sidor, Ilya Sutskever, Jie Tang, Filip Wolski, and Susan Zhang. Dota 2 with large scale deep reinforcement learning. *CoRR*, abs/1912.06680, 2019.
- [5] Paul F Christiano, Jan Leike, Tom Brown, Miljan Martic, Shane Legg, and Dario Amodei. Deep reinforcement learning from human preferences. In Advances in Neural Information Processing Systems (NeurIPS), volume 30. Curran Associates, Inc., 2017.
- [6] Jongjin Park, Younggyo Seo, Jinwoo Shin, Honglak Lee, Pieter Abbeel, and Kimin Lee. Surf: Semi-supervised reward learning with data augmentation for feedback-efficient preferencebased reinforcement learning. In *International Conference on Learning Representations (ICLR)*, 2022.
- [7] Xinran Liang, Katherine Shu, Kimin Lee, and Pieter Abbeel. Reward uncertainty for exploration in preference-based reinforcement learning. In *International Conference on Learning Representations (ICLR)*, 2022.
- [8] Runze Liu, Fengshuo Bai, Yali Du, and Yaodong Yang. Meta-reward-net: Implicitly differentiable reward learning for preference-based reinforcement learning. In Advances in Neural Information Processing Systems (NeurIPS), volume 35, pages 22270–22284, 2022.
- [9] Donald Joseph Hejna III and Dorsa Sadigh. Few-shot preference learning for human-in-the-loop rl. In *Conference on Robot Learning (CORL)*, pages 2014–2025. PMLR, 2023.
- [10] Facundo Mémoli. Gromov-wasserstein distances and the metric approach to object matching. *Foundations of computational mathematics*, 11(4):417–487, 2011.
- [11] Hongteng Xu, Dixin Luo, Hongyuan Zha, and Lawrence Carin Duke. Gromov-wasserstein learning for graph matching and node embedding. In *International Conference on Machine Learning (ICML)*, pages 6932–6941. PMLR, 2019.
- [12] Gabriel Peyré, Marco Cuturi, and Justin Solomon. Gromov-wasserstein averaging of kernel and distance matrices. In *International Conference on Machine Learning (ICML)*, pages 2664–2672. PMLR, 2016.
- [13] Tianhe Yu, Deirdre Quillen, Zhanpeng He, Ryan Julian, Karol Hausman, Chelsea Finn, and Sergey Levine. Meta-world: A benchmark and evaluation for multi-task and meta reinforcement learning. In *Conference on Robot Learning (CoRL)*, volume 100, pages 1094–1100. PMLR, 2020.
- [14] Ajay Mandlekar, Danfei Xu, Josiah Wong, Soroush Nasiriany, Chen Wang, Rohun Kulkarni, Li Fei-Fei, Silvio Savarese, Yuke Zhu, and Roberto Martín-Martín. What matters in learning from offline human demonstrations for robot manipulation. In *Proceedings of the 5th Conference* on Robot Learning (CORL), volume 164, pages 1678–1690. PMLR, 2022.

- [15] Borja Ibarz, Jan Leike, Tobias Pohlen, Geoffrey Irving, Shane Legg, and Dario Amodei. Reward learning from human preferences and demonstrations in atari. In Advances in Neural Information Processing Systems (NeurIPS), volume 31. Curran Associates, Inc., 2018.
- [16] Kimin Lee, Laura Smith, Anca Dragan, and Pieter Abbeel. B-pref: Benchmarking preferencebased reinforcement learning. In *Neural Information Processing Systems Track on Datasets* and Benchmarks (NeurIPS), volume 1, 2021.
- [17] Long Ouyang, Jeffrey Wu, Xu Jiang, Diogo Almeida, Carroll Wainwright, Pamela Mishkin, Chong Zhang, Sandhini Agarwal, Katarina Slama, Alex Ray, et al. Training language models to follow instructions with human feedback. In *Advances in Neural Information Processing Systems (NeurIPS)*, volume 35, pages 27730–27744, 2022.
- [18] Yuntao Bai, Andy Jones, Kamal Ndousse, Amanda Askell, Anna Chen, Nova DasSarma, Dawn Drain, Stanislav Fort, Deep Ganguli, Tom Henighan, et al. Training a helpful and harmless assistant with reinforcement learning from human feedback. arXiv preprint arXiv:2204.05862, 2022.
- [19] Kimin Lee, Laura M Smith, and Pieter Abbeel. Pebble: Feedback-efficient interactive reinforcement learning via relabeling experience and unsupervised pre-training. In *International Conference on Machine Learning (ICML)*, volume 139, pages 6152–6163, 2021.
- [20] Changyeon Kim, Jongjin Park, Jinwoo Shin, Honglak Lee, Pieter Abbeel, and Kimin Lee. Preference transformer: Modeling human preferences using transformers for rl. In *International Conference on Learning Representations (ICLR)*, 2023.
- [21] Bharath Bhushan Damodaran, Benjamin Kellenberger, Rémi Flamary, Devis Tuia, and Nicolas Courty. Deepjdot: Deep joint distribution optimal transport for unsupervised domain adaptation. In Proceedings of the European conference on computer vision (ECCV), pages 447–463, 2018.
- [22] Jian Shen, Yanru Qu, Weinan Zhang, and Yong Yu. Wasserstein distance guided representation learning for domain adaptation. *Proceedings of the AAAI Conference on Artificial Intelligence*, 32(1), 2018.
- [23] Vayer Titouan, Nicolas Courty, Romain Tavenard, and Rémi Flamary. Optimal transport for structured data with application on graphs. In *International Conference on Machine Learning* (*ICML*), pages 6275–6284. PMLR, 2019.
- [24] Xinhang Li, Zhaopeng Qiu, Xiangyu Zhao, Zihao Wang, Yong Zhang, Chunxiao Xing, and Xian Wu. Gromov-wasserstein guided representation learning for cross-domain recommendation. In Proceedings of the 31st ACM International Conference on Information & Knowledge Management (CIKM), pages 1199–1208, 2022.
- [25] Arnaud Fickinger, Samuel Cohen, Stuart Russell, and Brandon Amos. Cross-domain imitation learning via optimal transport. In *International Conference on Learning Representations (ICLR)*, 2022. URL https://openreview.net/forum?id=xP3cPq2hQC.
- [26] Tianyuan Yu, Da Li, Yongxin Yang, Timothy M Hospedales, and Tao Xiang. Robust person reidentification by modelling feature uncertainty. In *Proceedings of the IEEE/CVF international conference on computer vision (ICCV)*, pages 552–561, 2019.
- [27] Jie Chang, Zhonghao Lan, Changmao Cheng, and Yichen Wei. Data uncertainty learning in face recognition. In *Proceedings of the IEEE/CVF conference on computer vision and pattern recognition*, pages 5710–5719, 2020.
- [28] Gengcong Yang, Jingyi Zhang, Yong Zhang, Baoyuan Wu, and Yujiu Yang. Probabilistic modeling of semantic ambiguity for scene graph generation. In *Proceedings of the IEEE/CVF Conference on Computer Vision and Pattern Recognition*, pages 12527–12536, 2021.
- [29] Yatai Ji, Junjie Wang, Yuan Gong, Lin Zhang, Yanru Zhu, Hongfa Wang, Jiaxing Zhang, Tetsuya Sakai, and Yujiu Yang. Map: Modality-agnostic uncertainty-aware vision-language pre-training model. arXiv preprint arXiv:2210.05335, 2022.

- [30] Wanqi Xue, Bo An, Shuicheng Yan, and Zhongwen Xu. Reinforcement learning from diverse human preferences. arXiv preprint arXiv:2301.11774, 2023.
- [31] Ralph Allan Bradley and Milton E Terry. Rank analysis of incomplete block designs: I. the method of paired comparisons. *Biometrika*, 39(3/4):324–345, 1952.
- [32] Rémi Flamary, Nicolas Courty, Alexandre Gramfort, Mokhtar Z Alaya, Aurélie Boisbunon, Stanislas Chambon, Laetitia Chapel, Adrien Corenflos, Kilian Fatras, Nemo Fournier, et al. Pot: Python optimal transport. *The Journal of Machine Learning Research*, 22(1):3571–3578, 2021.
- [33] Ilya Kostrikov, Ashvin Nair, and Sergey Levine. Offline reinforcement learning with implicit q-learning. In *International Conference on Learning Representations (ICLR)*, 2022. URL https://openreview.net/forum?id=68n2s9ZJWF8.

A Algorithm

The full algorithm of our approach is shown in Algorithm 2.

Algorithm 2 Robust Preference-based RL from POT Labels

- **Input:** Source task preference dataset \mathcal{D}_s , target task dataset \mathcal{B} , reward model learning rate of ρ , robust term's weight coefficient λ , regularization weight coefficient α , RPT margin η , number of reward samples K
- 1: Initialize reward model \hat{r}_{ψ} , policy π_{ϕ} , preference dataset of target task $\mathcal{D}_t \leftarrow \emptyset$
- 2: Perform K-means clustering and group the trajectories of the target dataset into 2 clusters
- 3: for each step do
- 4: Sample $\frac{N}{2}$ trajectories from each cluster within \mathcal{B}
- 5: Compute POT labels with Algorithm 1 and store $\mathcal{D}_t \leftarrow \mathcal{D}_t \cup \{(y_j, y_{j'}, z_j)\}_{i=1}^N$
- 6: **end for**
- 7: for each gradient step do
- 8: Sample minibatch preference data from \mathcal{D}_t
- 9: Sample K rewards from the reward distribution computed by the outputs of RPT
- 10: Update ψ using (9) with learning rate ρ
- 11: end for
- 12: Label rewards of the transitions in \mathcal{B} using trained \hat{r}_{ψ}
- 13: for each gradient step do
- 14: Sample minibatch transitions from \mathcal{B}
- 15: Update policy π_{ϕ} through offline RL algorithms

16: end for

Output: policy π_{ϕ}

B Preference Transformer

Preference Transformer [20] applies Transformer architecture to model non-Markovian rewards. For a pair of trajectory segments (x_0, x_1) , the non-Markovian preference predictor is given by:

$$P_{\psi}[x^{0} \succ x^{1}] = \frac{\exp\left(\sum_{t} w_{t}^{0} \cdot \hat{r}_{\psi}(\{(\mathbf{s}_{i}^{0}, \mathbf{a}_{i}^{0})\}_{i=1}^{t})\right)}{\exp\left(\sum_{t} w_{t}^{0} \cdot \hat{r}_{\psi}(\{(\mathbf{s}_{i}^{0}, \mathbf{a}_{i}^{0})\}_{i=1}^{t})\right) + \exp\left(\sum_{t} w_{t}^{1} \cdot \hat{r}_{\psi}(\{(\mathbf{s}_{i}^{1}, \mathbf{a}_{i}^{1})\}_{i=1}^{t})\right)}, \quad (11)$$

where $w_t^j = w(\{(\mathbf{s}_i^j, \mathbf{a}_i^j)\}_{i=1}^H)_t, j \in \{0, 1\}$ represents the importance weight. PT introduces a preference attention layer that models the weighted sum of rewards using the self-attention mechanism. Assume the trajectory embedding is \mathbf{x}_t , \mathbf{x}_t is projected into a key \mathbf{k}_t , query \mathbf{q}_t and value \hat{r}_t . The output z_i of self-attention is calculated as:

$$z_i = \sum_{t=1}^{H} \operatorname{softmax}(\{\langle \mathbf{q}_i, \mathbf{k}_{t'} \rangle\}_{t'=1}^{H})_t \cdot \hat{r}_t.$$
 (12)

The weighted sum of non-Markovian rewards is computed as:

$$\frac{1}{H}\sum_{i=1}^{H} z_i = \frac{1}{H}\sum_{i=1}^{H}\sum_{t=1}^{H} \operatorname{softmax}(\{\langle \mathbf{q}_i, \mathbf{k}_{t'} \rangle\}_{t'=1}^{H})_t \cdot \hat{r}_t = \sum_{t=1}^{H} w_t \hat{r}_t.$$
(13)

Obtaining a dataset containing $\mathcal{D} = \{(x^0, x^1, z)\}$, the parameters of PT can be optimized by (2).

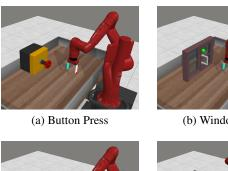
C Experimental Details

C.1 Tasks

The used tasks are shown in Figure 4 and the task descriptions are listed as follows:

Meta-World.

• Button Press: The objective is to manipulate a robotic arm to press a button. The button's initial position is arbitrarily placed.




(d) Faucet Close


(g) square



(b) Window Open



(e) Door Close





(c) Drawer Open



(f) Sweep Into



(i) can

Figure 4: Nine robotic manipulation tasks used for experiments. (a-f) Meta-World tasks. (g-i) Robomimic tasks.

- Faucet Close: The goal is to control a robotic arm to close a faucet. The initial faucet location is randomly assigned.
- Window Open: The task entails commanding a robotic arm to open a window. The window's starting position is randomly chosen.
- Door Close: The task involves guiding a robotic arm to close a door. The door's starting position is selected randomly.
- Drawer Open: The objective is to operate a robotic arm to open a drawer. The drawer's initial placement is arbitrary.
- Sweep Into: The task involves manipulating a robotic arm to propel a ball into a cavity. The ball's initial position is random.

Robomimic.

- square: The goal is to manipulate a robotic arm to lift a square nut and position it on a rod.
- lift: The task is to operate a robotic arm to elevate a cube to a predefined height.
- can: The objective is to guide a robotic arm to reposition a can from one container to another.

C.2 Datasets

Meta-World. For Meta-World tasks, the source preference datasets are collected by ground-truth policies and random policies, with the number of trajectories M = 4. For each task, both a groundtruth policy and a random policy are utilized to roll out and obtain 2 trajectories of length 50.

To generate offline dataset for target tasks, we collect the replay buffer and feedback buffer using the preference-based RL algorithm PEBBLE [19]. For Window Open and Door Close tasks, PEBBLE is run with 120000 steps and 2000 scripted preference labels. For Drawer Open, we run PEBBLE with

400000 steps and 4000 scripted labels, and for Sweep Into, PEBBLE is run with 400000 steps and 8000 scripted labels.

Robomimic. The source dataset of Robomimic tasks is obtained from the Multi-Human (MH) offline dataset of each task, with the number of trajectories M = 4. The MH dataset is collected by 6 operators across 3 proficiency levels, with each level comprising 2 operators. Each operator collect 50 demonstrations, resulting in a total of 300 demonstrations. For each task, the source dataset consists of the best 2 trajectories from the offline dataset and 2 random trajectories, and trajectory's length is 100. The offline dataset also serves as the target dataset.

C.3 Implementation Details

For all task pairs, we first perform K-means clustering and categorize trajectories segments in the feedback buffer into 2 categories, setting N = 4. Then we sample 2 trajectories from each category and employ Algorithm 1 to compute POT labels. The detailed hyperparameters of PT and IQL are presented in Table 4 and Table 5, respectively.

Hyperparameter	Value
Number of layers	1
Number of attention heads	4
Embedding dimension	256
Batch size	256
Optimizer	AdamW
Optimizer betas	(0.9, 0.99)
Learning rate	0.0001
Learning rate decay	Cosine decay
Weight decay	0.0001
Dropout	0.1

Table 4: Hyperparameters of PT.

Table 5: Hyperparameters of IQL.

Hyperparameter	Value
Network (Actor, Critic, Value network)	(256, 256)
Optimizer (Actor, Critic, Value network)	Adam
Learning rate (Actor, Critic, Value network)	0.0003
Discount	0.99
Temperature	3.0 (Meta-World), 0.5 (Robomimic)
Expectile	0.7
Dropout	None (Meta-World), 0.1 (Robomimic)
Soft target update rate	0.005

D Additional Results

In this section, we conduct additional experiments to evaluate the sensitivity of our method to several critical hyperparameters, which include the robust term's weight coefficient λ in \mathcal{L}_{ce} , the regularization weight coefficient α , and the RPT margin η . The following experiments use Button Press as the source task for Sweep Into, Faucet Close for Window Open, and square-mh for lift-mh.

Robust Term's Weight Coefficient λ in \mathcal{L}_{ce} . The hyperparameter λ balances the effects of mean and sampled rewards in (7). To assess the sensitivity of our method to the weight λ , we perform supplementary experiments with different $\lambda = \{0.001, 0.01, 0.1, 1\}$. The results in Figure 5 demonstrate our method's robustness against λ variations.

Regularization Weight Coefficient α . To examine the influence of the weight coefficient α in (9), we evaluate our approach with $\alpha = \{0.001, 0.01, 0.1, 1\}$. As Figure 6 shows, our method retains high success rate with small α values. Conversely, a larger α slightly reduce the performance, as it diminish the contribution of \mathcal{L}_{ce} to reward learning, which further affects the accuracy of the reward function.

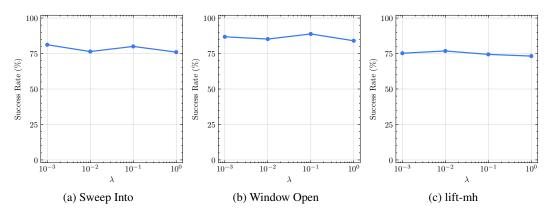


Figure 5: Success rate variations of Sweep Into, Window Open and lift-mh tasks across different λ values.

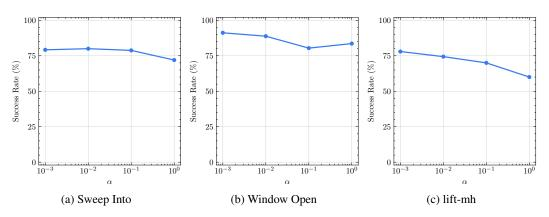


Figure 6: Success rate variations for Sweep Into, Window Open, and lift-mh tasks across different α values.

RPT Margin η . η serves as a variance constraint in (8). Further experiments are conducted to evaluate this parameter's influence. For Sweep Into, $\eta = \{50, 100, 200\}$ are used for evaluation, while $\eta = \{0.1, 1, 10\}$ are used for Window Open and lift-mh tasks. The results in Figure 7 demonstrate that our method is not sensitive to the changes of η .

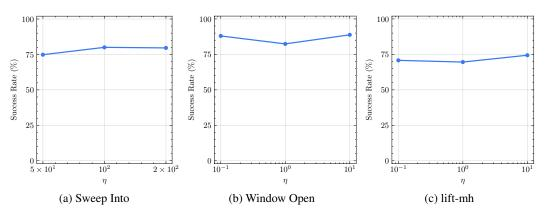


Figure 7: Success rate variations for Sweep Into, Window Open, and lift-mh tasks across different η values.