Benchmarking Large Language Models on CMExam -A Comprehensive Chinese Medical Exam Dataset

Junling Liu^{1†*} Peilin Zhou^{2†} Yining Hua^{3,4†} Dading Chong⁵ Zhongyu Tian⁶ Andrew Liu⁵ Helin Wang⁷ Chenyu You⁸ Zhenhua Guo⁹ Lei Zhu¹⁰ Michael Lingzhi Li^{4,11}

¹Alibaba Group ²Hong Kong University of Science and Technology (Guangzhou)
 ³Harvard University ⁴Boston Children's Hospital ⁵Peking University
 ⁶Second Affiliated Hospital of Zhejiang University School of Medicine ⁷Johns Hopkins University
 ⁸Yale University ⁹Tianyi Traffic Technology ¹⁰Ant Group ¹¹Harvard Business School

{william.liuj, zhoupalin, andrew.promed, cszguo, zhulei0305}@gmail.com 1601213984@pku.edu.cn, zhongyutian@zju.edu.cn, hwang258@jhu.edu yininghua@g.harvard.edu, chenyu.you@yale.edu, mili@hbs.edu

Abstract

Recent advancements in large language models (LLMs) have transformed the field of question answering (QA). However, evaluating LLMs in the medical field is challenging due to the lack of standardized and comprehensive datasets. To address this gap, we introduce CMExam, sourced from the Chinese National Medical Licensing **Examination**. CMExam consists of 60K+ multiple-choice questions for standardized and objective evaluations, as well as solution explanations for model reasoning evaluation in an open-ended manner. For in-depth analyses of LLMs, we invited medical professionals to label five additional question-wise annotations, including disease groups, clinical departments, medical disciplines, areas of competency, and question difficulty levels. Alongside the dataset, we further conducted thorough experiments with representative LLMs and QA algorithms on CMExam. The results show that GPT-4 had the best accuracy of 61.6% and a weighted F1 score of 0.617. These results highlight a great disparity when compared to human accuracy, which stood at 71.6%. For explanation tasks, while LLMs could generate relevant reasoning and demonstrate improved performance after finetuning, they fall short of a desired standard, indicating ample room for improvement. To the best of our knowledge, CMExam is the first Chinese medical exam dataset to provide comprehensive medical annotations. The experiments and findings of LLM evaluation also provide valuable insights into the challenges and potential solutions in developing Chinese medical QA systems and LLM evaluation pipelines.¹

1 Introduction

Recent advancements brought by large language models (LLMs) such as T5 (Raffel et al., 2020) and GPT-4 (OpenAI, 2023) have revolutionized natural language processing (NLP). However, evaluating LLMs in the medical field poses significant challenges due to the paucity of standardized and comprehensive datasets compiled from reliable and unbiased sources (Li et al., 2023). Most existing medical datasets (Hendrycks et al., 2020; Abacha et al., 2019b; Li et al., 2023; Zhou et al., 2022) for language model evaluation have limitations that hinder comprehensive assessment of LLM

^{*}Corresponding Author. [†]Co-first authors

¹The dataset and relevant code are available at https://github.com/williamliujl/CMExam

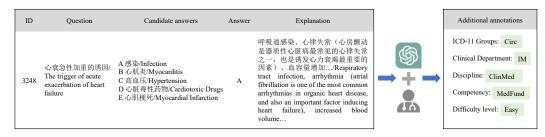


Figure 1: An example question of CMExam. Abbreviations: Circulatory System Diseases (Circ), Internal Medicine (IM), Clinical Medicine (ClinMed), Medical Fundamentals (MedFund).

performance (Nori et al., 2023). Many datasets are insufficient in terms of size and diversity, preventing a thorough evaluation of LLM capabilities. Furthermore, most datasets primarily focus on text generation tasks rather than utilizing clear choice evaluations, impeding objective and quantitative measurement of LLM performance. Additionally, a majority of these datasets (Li et al., 2023; Pal et al., 2022; Zhu et al., 2020) are sourced from online forums and consumer feedback, which could suffer from significant bias and error. These challenges are particularly amplified in non-English languages, such as Chinese, due to the pervasive inequality in language resources that exists in the NLP field (Bird, 2020; Zeng et al., 2022; Fang et al., 2023). Overall, due to the lack of qualified evaluation datasets, the strengths and weaknesses of LLMs in the medical field have not been fully studied.

In response, we present a novel dataset called CMExam to overcome these challenges and benchmark LLM performance. CMExam is sourced from authentic medical licensing exams. It contains more than 60K questions and utilizes the multiple-choice question format to allow standardized and objective evaluations. Questions in CMExam have corresponding solution explanations that can be used to test LLM's reasoning ability in an open-ended manner. To offer diverse perspectives for measuring LLM performance in the medical field, we created five additional question-wise annotation dimensions based on authenticated resources and objective metrics. To reduce the substantial time and labor costs associated with annotating large-scale datasets, we propose an innovative strategy called GPT-Assisted Annotation. This approach harnessed the power of GPT-4 to automate the initial annotation process. Subsequently, the annotated data underwent a meticulous review and manual verification conducted by two medical professionals. Figure 1 shows an example question from CMExam and the annotation process.

Furthermore, we benchmark the performance of general domain LLMs and medical domain LLMs on answer prediction (multiple-choice) and answer reasoning (open-ended) tasks of CMExam. This comprehensive assessment aims to highlight the strengths and weaknesses of various approaches in Chinese medical QA, with a focus on LLMs. The main findings of this benchmark are as follows:

- GPT-4 (OpenAI, 2023) demonstrates impressive zero-shot performance on the answer prediction task compared to other models, though still significantly lagging behind human performance.
- GPT-3.5 (Brown et al., 2020) and GPT-4 generated reasonable answers on the answer reasoning task despite low BLEU and ROUGE scores. This is because they tended to generate short answers with reasonable quality.
- Existing medical domain LLMs, such as Huatuo (Li et al., 2023) and DoctorGLM (Xiong et al., 2023), exhibit poor zero-shot performance on both tasks, indicating their limited coverage of medical knowledge and substantial room for improvement.
- Lightweight LLMs (e.g., ChatGLM (Du et al., 2022)) fine-tuned on CMExam with supervision chieve performance close to GPT-3.5 on the answer prediction task. They also significantly outperform GPT-3.5 and GPT-4 on the reasoning task while having only 3% of the parameters of GPT-3.5.

In summary, this study provides valuable insights into the performance of LLMs in medical contexts from multiple perspectives, benefiting both the artificial intelligence research community and the medical research community. Our findings contribute to a deeper understanding of the capabilities and limitations of LLMs in the medical domain. Additionally, the CMExam dataset and benchmark introduced in this study serve as valuable resources to inspire researchers to explore more effective

ways of integrating medical knowledge into LLMs, ultimately enhancing their performance in medical applications.

Table 1: A review of medical QA datasets. * indicates availability of additional annotations with authoritative references, † indicates availability of benchmarks, and ‡ indicates datasets with more than 50K questions

Language	Data Source Type	Question Type				
Dungunge	Data Source Type	Multiple Choice	Open-ended			
			LiveQA-Med (Abacha et al., 2017) CliCR [‡] (Šuster and Daelemans, 2018) HealthQA (Zhu et al., 2019)			
English	Consumer Questions	MedMCQA (Pal et al., 2022)	MEDIQA (Abacha et al., 2019b) emrQA [‡] (Pampari et al., 2018) MedQuaD (Ben Abacha and Demner-Fushman, 2019) MedicationQA [*] (Abacha et al., 2019a) MEDIQA-AnS (Savery et al., 2020) MASH-QA (Zhu et al., 2020)			
	Research, Books, or Exams	MEDQA [‡] (Jin et al., 2021) MMLU ^{†‡} (Hendrycks et al., 2020) MedMCQA (Pal et al., 2022) MultiMedQA ^{*†} (Singhal et al., 2022)	BioASQ (Krithara et al., 2023) MultiMedQA ^{*†} (Singhal et al., 2022)			
Chinese	Consumer Questions	-	webMedQA ^{*‡} (He et al., 2019) cMedQA-v1.0 [‡] (Zhang et al., 2017) cMedQA-v2.0 [‡] (Zhang et al., 2018) ChiMed (Tian et al., 2019) Huatuo-26M ^{‡‡} (Li et al., 2023)			
	Research, Books, or Exams	MLEC-QA [‡] (Zeng et al., 2023a) CMExam ^{*†‡} (ours)	MLEC-QA [‡] (Zeng et al., 2023a) CMExam ^{*†‡} (ours)			

2 Related Work

Medical Question-Answering Datasets Table 1 presents a summary of medical QA datasets published after 2017. In particular, we focus on categorizing the data source and question types of the different datasets. Most existing medical QA datasets adopt an open-ended format, primarily because they were constructed directly from consumer questions and answers from doctors. However, multiple-choice and fill-in-the-blank questions provide a more standardized and objective evaluation, and only a small portion of medical QA datasets have adopted these formats. Notable examples include CliCR (Šuster and Daelemans, 2018), MEDQA (Jin et al., 2021), MMLU (Hendrycks et al., 2020), MLEC-QA (Zeng et al., 2023a), and MedMCQA (Pal et al., 2022). Note that the multiple-choice questions in MultiMedQA (Singhal et al., 2022) come from MEDQA, MedMCQA, and MMLU.

Data source types generally determine the reliability of a dataset. Consumer questions collected from web sources require human review to ensure the correctness of the answers. As datasets grow in size, quality control becomes increasingly challenging (Li et al., 2023). In contrast, datasets built from case reports (e.g., CliCR), research literature (e.g., BioAsq (Krithara et al., 2023)), medical books, exams, and related practices (e.g., MMLU and MedMCQA) are often more reliable.

From Table 1, we observe that there are few datasets based on multiple-choice questions from authoritative sources. This characteristic distinguishes CMExam from the MLEC-QA dataset, which is also derived from the Chinese National Medical Licensing Examination. In essence, CMExam has been meticulously crafted as a foundational benchmark dataset. It introduces question explanations for reasoning ability inspection, incorporates expansive annotation facets with authoritative references, and includes question-wise medical competencies and difficulty ratings calculated from human performance. These features make CMExam an indispensable resource for authoritative LLM performance assessment and meaningful human-machine comparisons. Table 2 presents a list of innovations and characteristics of CMExam, which are discussed in detail in the following sections.

Other Benchmark Datasets of Large Language Models The assessment of LLMs has witnessed significant progress, with the introduction of diverse benchmarks that evaluate different dimensions across multiple languages and models. Many datasets focus on assessing natural language understanding and reasoning capabilities of LLMs. RACE (Lai et al., 2017) includes English exams for Chinese middle and high school students. TriviaQA (Joshi et al., 2017) consists of question-answer pairs authored by trivia enthusiasts. DROP (Dua et al., 2019) evaluates reading comprehension with

Table 2: Additional annotations of CMExam.

Annotation Content	References	Unique values
Disease Groups	The 11th revision of ICD-11	27
Clinical Departments	The Directory of Medical Institution Diagnostic and Therapeutic Categories (DMIDTC)	36
Medical Disciplines	List of Graduate Education Disciplinary Majors (2022)	7
Medical Competencies	Medical Professionals	4
Difficulty Level	Human Performance	5

discrete reasoning and arithmetic components. GLUE (Wang et al., 2018) encompasses four existing NLU tasks, while SuperGLUE (Wang et al., 2019) extends it with a more challenging benchmark of eight language understanding tasks. Other datasets, such as HellaSwag (Zellers et al., 2019) and WinoGrande (Sakaguchi et al., 2021), focus on commonsense reasoning. TruthfulQA (Lin et al., 2021) includes health, law, finance, and politics, to assess LLMs' ability to mimic human falsehoods, while MMCU (Zeng, 2023) covers medical, legal, psychology, and education to evaluate multitask Chinese understanding. In addition to language understanding and reasoning, several datasets focus on specific subjects and topics, such as Python coding tasks (Chen et al., 2021) and middle school mathematics questions (Cobbe et al., 2021). Notably, both C-Eval (Huang et al., 2023) and M3KE (Liu et al., 2023) serve as multi-level multi-subject evaluation benchmarks, making them particularly suitable for assessing the capabilities of LLMs across multiple domains.

3 The CMExam Dataset

Data Collection and Pre-processing CMExam comprises authentic past licensed physician exams in the Chinese National Medical Licensing Examination (CNMLE) collected from the Internet. The CNMLE, also known as the Physician Qualification Examination, is a standardized exam that assesses applicants' medical knowledge and skills in China. It includes a written test with multiple-choice questions covering various medical subjects and a clinical skills assessment simulating patient diagnosis and treatment. We excluded questions that rely on non-textual information, including questions with external information such as images and tables, and questions with keywords "graph" and "table". Duplicate questions were removed from the dataset. In total, 96,161 questions, 68,119 of which were retained after pre-processing. The dataset was then randomly split into training/development/test sets with a ratio of 8:1:1. Each questions in the dataset is associated with an ID, five candidate answers, and a correct answer. 85.24% of questions have brief solution explanations and questions in the test set contain additional annotations.

Data Annotation CMExam provides a comprehensive analysis of LLM performance through five additional annotation dimensions. The first dimension involves disease groups based on the 11th revision of the International Classification of Diseases (ICD-11) (World Health Organization (WHO), 2021). ICD-11 is a globally recognized standard classification system for documenting and categorizing health conditions, consisting of 27 major disease groups. The second dimension comprises 36 clinical departments derived from the Directory of Medical Institution Diagnostic and Therapeutic Categories (DMIDTC)², published by the National Health Commission of China. DMIDTC is an authoritative guide used for categorizing and naming diagnostic and therapeutic subjects within healthcare institutes. In cases where the question cannot be successfully classified by ICD-11 or DMIDTC, the annotation is marked as "N/A". The third dimension refers to medical disciplines, which are categorized based on the List of Graduate Education Disciplinary Majors (2022) published by the Ministry of Education of the People's Republic of China³. This dimension encompasses seven categories representing study majors used in universities. The fourth dimension was created by two medical professionals within the team to assess the primary medical competency tested by each associated question. It consists of four categories. The fifth dimension represents five potential difficulty levels of each question, determined by analyzing the correctness rate observed in human performance data collected alongside the questions. For detailed information on these additional annotations including their potential values, please refer to Table 9, 12, 10, 11. And our proposed GPT-Assisted Annotation strategy is shown in supplementary materials.

Dataset Characteristics The CMExam dataset has several advantages over previous medical QA datasets regarding: 1)*Reliability and Authenticity*: CMExam is sourced exclusively from the CNMLE

² http://www.nhc.gov.cn/fzs/s3576/201808/345269bd570b47e7aef9a60f5d17db97.shtml

³ http://www.moe.gov.cn/srcsite/A22/moe_833/202209/t20220914_660828.html

that undergoes rigorous review and validation processes, ensuring its accuracy and adherence to established medical standards. 2) *Standardization and Comprehensiveness*: CMExam includes both multiple-choice questions that ensure fair and objective evaluations of models' performance and question-wise open-ended reasoning that allows in-depth analysis and assessment of model reasoning abilities and comprehension. Despite the inherent absence of explanations within the CNMLE, we cross-referenced exam questions with solutions offered by diverse online medical examination preparation platforms, effectively enhancing the dataset's informational depth. CMExam reflects the comprehensive coverage of medical knowledge and reasoning required in clinical practice, as it is sourced from carefully designed national medical exams. The inclusion of five additional annotation dimensions enhances the dataset's rigor and offers valuable insights for in-depth evaluation and analysis. 3) *Scale*: CMExam consists of over 60K high-quality questions, providing a large and reliable dataset.

Data Statistics The dataset has a total of 68,119 questions, with 65,950 answers being single-choice and 2,169 being multiple-choice, with a maximum of five answer choices. Among all questions, 85.24% have associated solution explanations ³. Figure 2 shows additional statistics visualization and more basic statistics of CMExam can be seen in supplementary materials. Within the test set, 4,493 questions (65.97%) have corresponding disease group annotations. The most prevalent disease group is Traditional Medicine Disease Patterns (TMDP), followed by Digestive System Diseases, Certain Infectious (Digest) and Parasitic Diseases (InfDis), Endocrine, Nutritional, or Metabolic Diseases (Endo), and Circulatory System Diseases (Circ). For the associated clinical department annotations, 4,965 questions (72.90%) have been assigned values. The two most frequently represented clinical departments are Internal Medicine (IM) and Traditional Chinese Medicine (TCM), with Dentistry (Dent) and Surgery (Surg) following closely. Every question in the test set has been labeled with a discipline, where Clinical Medicine (ClinMed) comprises the largest proportion. Additionally, each question has been categorized into a competency area, with Medical Fundamentals (MedFund) being the predominant category. The difficulty levels of the questions align with common exam patterns, with a greater number of easy questions and a smaller number of hard questions.

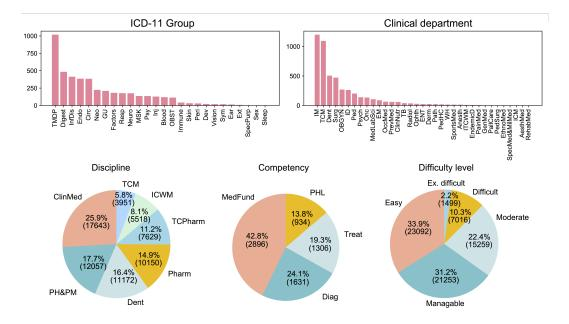


Figure 2: Additional CMExam statistics. For the question length distribution subplot, only the portion within IQR is shown.

³ https://www.yikaobang.com.cn/, http://www.jinyingjie.com/, https://www.lanjiyin. com.cn/

4 Benchmarks

4.1 Baselines, Settings, and Metrics

Model Selection The LLMs we benchmarked on the CMExam can be divided into two groups based on domains: 1) General Domain LLMs: This group comprises GPT3.5/4 (Brown et al., 2020; OpenAI, 2023), ChatGLM (Du et al., 2022; Zeng et al., 2023b), LLaMA (Touvron et al., 2023), Alpaca (Taori et al., 2023), and Vicuna (Chiang et al., 2023). These models are general-purpose language models trained on a massive amount of general-purpose corpora; 2) Medical Domain LLMs: This group can be further divided into two subgroups. The first subgroup consists of representative LLMs specifically designed for the medical domain, including DoctorGLM (Xiong et al., 2023) and Huatuo (Wang et al., 2023). DoctorGLM is a healthcare-specific language model initialized with ChatGLM-6B parameters and further fine-tuned on Chinese medical dialogues extracted from ChatGPT. Huatuo, on the other hand, is a knowledge-enhanced model, which builds upon the LLaMA architecture and is additionally supervised-fine-tuned with knowledge-based instruction data harvested from the Chinese medical knowledge graph (CMeKG). The second subgroup comprises medical LLMs that were constructed through supervised fine-tuning of LLMs using the CMExam training set. This subgroup includes models fine-tuned on BERT (Devlin et al., 2019), RoBERTa (Liu et al., 2019), PromptCLUE (Zhang and Xu, 2022) (T5-based), BART (Shao et al., 2021), Huatuo, ChatGLM, LLaMA, Alpaca, and Vicuna.

Human Performance To effectively gauge the medical proficiency of LLMs, incorporating a measure of human performance into the benchmarking process is of paramount importance. Therefore, during data collection, we preserved the accuracy of human responses for each question. Human performance is estimated by computing a weighted average of response accuracy within each dimension, with weights determined by the number of respondents. This design ensures a robust comparison of LLMs' performance relative to human capabilities, particularly when larger respondent samples contribute to a question's accuracy.

Experimental Setting For GPT models, we leveraged OPENAI's API to access the GPT-3.5-turbo and GPT-4-0314 models, given that their open-source variants are currently unavailable. The LLaMA, Alpaca, and Vicuna models were used in their respective 7B versions, while ChatGLM was evaluated using its publicly accessible 6B version. Additionally, we performed fine-tuning on open-source models using the CMExam dataset. We used P-tuning V2 (Liu et al., 2021) for ChatGLM-6B, with the length of prefix tokens set to 128, and the learning rate set to 2e-2, LoRA (Hu et al., 2021) for LLaMA, Alpaca, Vicuna, and Huatuo models, with the rank set to 8, alpha set to 16, and dropout at 0.05. For BERT models, we followed the fine-tuning methods outlined in (Devlin et al., 2019), with batch size set to 16, learning rate set to 2e-4, hidden dropout probability set to 0.4, and maximum input length set to 192. The fine-tuning processes for all models except BERT involved a batch size of 64, a maximum input length, and a target length of 256. All fine-tuning was performed using NVIDIA V100 GPUs for 10 epochs.

Metrics We assess model performance on multiple choice questions using accuracy and weighted F1 score. These metrics are commonly employed in information retrieval and question-answering tasks to evaluate model performance. For the open-ended solution explanations of CMExam, BLEU (Papineni et al., 2002) and ROUGE (Lin and Hovy, 2003) were used to evaluate the discrepancy between model-generated explanations and ground truth.

4.2 Results and Analysis

Overall Comparison We first assessed the performance of general domain LLMs and medical domain LLMs for answer prediction and reasoning tasks. The results are displayed in Table 3. For the answer prediction task, GPT-4 significantly outperforms other methods, demonstrating a zero-shot performance with an accuracy of 61.6% and an F1 score of 0.617. While a performance gap still exists when compared to human performance (which stands at 71.6% accuracy), it's noteworthy that this gap has been greatly reduced from what was observed with GPT-3.5. Among lightweight, general domain LLMs, ChatGLM outperforms LLaMA, Alpaca, and Vicuna, likely attributable to their limited coverage of the Chinese corpus. This restriction seemingly hampers their ability to provide accurate responses to CMExam queries. Furthermore, a noticeable deficiency in zero-shot performance is evident in lightweight medical domain LLMs such as Huatuo, owing to their restricted medical corpus diversity, which hampers the acquisition of broad medical knowledge and

Model type	Models	size	Predi	ction			Reasoning		
			Acc (%)	F1 (%)	BLEU-1	BLEU-4	ROUGE-1	ROUGE-2	ROUGE-L
	GPT-3.5-turbo	175B	46.4±0.6	46.1±0.7	3.56±0.67	1.49±0.51	33.80±0.19	16.39±0.18	14.83±0.13
	GPT-4	-	61.6±0.1	61.7±0.1	0.17±0.00	0.06 ± 0.00	29.74±0.09	14.84±0.04	11.51±0.03
General Domain	ChatGLM	6B	26.3±0.0	25.7±0.1	16.51±0.08	5.00±0.06	35.18±0.11	15.73±0.05	17.09±0.13
Jeneral Domain	LLaMA	7B	0.4 ± 0.0	0.3±0.0	11.99±0.03	5.70±0.0	27.33±0.06	11.88±0.03	10.78±0.04
	Vicuna	7B	5.0 ± 0.0	4.8±0.1	20.15±0.01	9.26±0.01	38.43±0.02	16.90±0.01	16.33±0.01
	Alpaca	7B	8.5±0.0	8.4±0.0	4.75±0.00	2.50 ± 0.00	22.52 ± 0.00	9.54±0.00	8.40±0.00
	Huatuo	7B	12.9±0.0	7.0±0.0	0.21±0.00	0.12±0.00	25.11±0.08	11.56±0.04	9.73±0.02
	MedAlpaca	7B	20.0±0.0	10.7±0.0	0.00 ± 0.00	0.00 ± 0.00	1.90±0.00	0.04 ± 0.00	0.52±0.03
	DoctorGLM	6B	-	-	9.43±0.09	2.65±0.03	21.11±0.03	6.86±0.01	9.99±0.06
	PromptCLUE-base-CMExam	0.1B	-	-	18.75±0.08	6.65±0.05	40.88±0.11	21.90±0.11	18.31±0.11
Medical Domain	Bart-base-chinese-CMExam	0.1B	-	-	23.00±0.40	10.35±0.16	44.33±0.09	24.29±0.09	20.80±0.09
	Bart-large-chinese-CMExam	0.1B	-	-	26.37±0.18	11.65±0.08	44.92±0.12	24.34±0.12	21.75±0.03
	BERT-CMExam	0.1B	31.8±0.2	31.2±0.2	-	-	-	-	-
	RoBERTa-CMExam	0.3B	37.1±0.1	36.7±0.4	-	-	-	-	-
	MedAlpaca-CMExam	7B	30.5±0.1	30.4±0.1	16.35±0.80	9.78±0.47	44.31±0.85	27.05±0.50	24.55±0.43
	Huatuo-CMExam	7B	28.6±0.5	29.3±0.2	29.04±0.01	16.72±0.03	43.85±0.24	25.36±0.22	21.72±0.24
	ChatGLM-CMExam	6B	45.3±1.4	45.2±1.4	31.10±0.23	18.94±0.12	43.94±0.28	31.48±0.14	29.39±0.14
	LLaMA-CMExam	7B	18.3±0.5	20.6±0.5	29.25±0.23	16.46±0.10	45.88±0.04	26.57±0.04	23.31±0.02
	Alpaca-CMExam	7B	21.1±0.6	24.9±0.4	29.57±0.10	16.40±0.12	45.48±0.12	25.53±0.18	22.97±0.06
	Vicuna-CMExam	7B	27.3±0.5	28.2±0.3	29.82±0.03	17.30±0.01	44.98±0.16	26.25±0.13	22.44±0.09
Random	Random	-	3.1±0.2	5.1±0.3	-	-	-	-	-
Human Performance	Human volunteers	-	71.6	-	-	-	-	-	-

Table 3: Overall comparison on CMExam dataset. We **bold** the best result and <u>underline</u> the second best result.

accurate interpretation of CMExam questions. Our findings suggest that finetuning models with CMExam enhance their performance. For instance, with an accuracy of 45.3%, ChatGLM-CMExam is comparable to GPT-3.5's performance, despite utilizing only about 3% of the parameters employed by GPT-3.5. It is noteworthy that encoder-only LLMs, such as BERT and RoBERTa, remain a robust baseline for answer prediction tasks. Their performance can par with, or even exceed, that of certain decoder-only LLMs, such as LLaMA-CMExam and Alpaca-CMExam, despite having fewer parameters.

For the solution explanation task, we observe that GPT models performed poorly on the BLEU metric, likely due to their tendency to generate short explanations. However, they exhibited an advantage on the ROUGE metric. As DoctorGLM is unable to return answer options according to the prompt, we only report its performance in the solution explanation task. Through finetuning, LLM was able to generate more reasonable explanations. For instance, ChatGLM-CMExam achieved scores of 31.10 and 18.94 on BLEU-1 and BLEU-4, respectively, and scores of 43.94, 31.48, and 29.39 on the ROUGE metrics.

Results by Disease Groups Drawing upon ICD-11 annotations (26 categories), we conducted an analysis of the performance of several LLMs across various categories. To mitigate the potential impact of random variability resulting from the number of questions, we limited our analysis to categories containing more than 100 questions. According to Table 4, LLMs have uneven performance and significant gaps in knowledge. GPT-4's accuracy ranges from 74.4% for *Neo* to 44.3% for *TCMDP*, GPT-3.5's accuracy ranges from 63.9% for *Neo* to 31.0% for *TCMDP* and ChatGLM-CMExam's accuracy ranges from 54.7% for *Psy* to 42.9% for *RESP*.

Results by Clinical Departments To compare model performance regarding the clinical department dimension (36 categories), we only analyzed categories with more than 50 questions to ensure result representativeness. Results presented in Table 5 highlight that the models show relatively high accuracy on questions associated with commonly encountered departments, such as Emergency Medicine (*EM*), Internal Medicine (*IM*) and Surgery (*Surg*). Their accuracy on questions associated with rarer departments, such as Traditional Chinese Medicine (*TCM*). There is a marked discrepancy in the average accuracy among different departments, with the highest being 50.9% and the lowest being only 13.9%. This observation suggests there are notable variations in medical knowledge and reasoning approaches among different departments. Consequently, it may be necessary to examine specific optimization strategies for different departments.

Results by Medical Disciplines Then, we evaluated LLM performance across seven medical disciplines. As depicted in Table 6, the performance of LLMs across disciplines such as Traditional Chinese Medicine (*TCM*), Traditional Chinese Pharmacy (*TCPharm*), and Pharmacy (*Pharm*) was notably subpar, with all accuracy rates falling below 42%. This pattern suggests a potential deficiency

	Table 4. Comparing disease classifications.					
Categories	GPT-4	GPT-3.5	ChatGLM	ChatGLM-CMExam	Average	
Neo	74.4±2.2	63.9±1.4	32.4±1.6	51.9±0.2	55.6±0.8	
Psy	74.0±0.7	62.0±1.7	33.3±1.3	54.7±0.8	56.0±0.9	
Factors	70.0±1.0	57.5±1.4	28.0±1.1	51.1±1.4	51.6±0.5	
MSK	65.9±0.8	53.8±0.8	29.2±0.4	53.5±0.0	50.6±0.4	
GU	69.2±0.4	52.1±1.1	30.0±0.2	49.5±0.9	50.2±0.3	
Inj	65.9±2.3	45.7±1.3	37.2±2.9	49.1±1.8	49.5±1.4	
Circ	68.8±0.3	49.3±0.7	30.9±0.7	47.0±0.3	49.0±0.2	
Endo	70.6±1.1	49.4±1.1	25.5±0.8	46.1±0.4	47.9±0.2	
Digest	67.0±1.0	48.8 ± 1.4	26.2±0.7	49.4±1.1	47.8±0.4	
InfDis	66.0±0.5	49.2±0.8	27.5±0.6	48.2±0.8	47.7±0.4	
Neuro	64.4±1.2	48.7±3.1	28.6±0.4	45.3±1.3	46.7±1.1	
OBST	63.5±0.3	45.0±2.4	25.7±0.9	49.4±0.3	45.9±0.5	
BLOOD	69.4±0.3	45.3±1.4	18.9±1.6	43.3±0.7	44.2±0.4	
Resp	62.7±0.8	44.3±1.4	24.5±0.3	42.9±0.0	43.6±0.7	
N/A	60.0±0.1	46.8±0.3	24.9±0.2	42.5±0.1	43.5±0.1	
TCMDP	44.3±0.9	31.0±0.6	24.2±0.4	47.9±0.0	36.9±0.6	

Table 4: Comparing disease classifications.

Table 5: Comparing clinical department.

Categories	GPT-4	GPT-3.5	ChatGLM	ChatGLM-CMExam	Average
EM	67.4±0.2	49.8±0.7	36.3±0.4	50.2±0.5	50.9±0.1
OBGYN	66.4±1.0	51.7±1.5	28.6±0.5	52.0±0.0	49.7±0.3
IM	70.2±0.6	51.8±0.8	26.0±1.1	47.9±0.9	49.0±1.0
ID	67.4±1.9	49.5±3.3	26.1±1.9	49.6±3.8	48.2±1.2
Surg	63.6±0.8	49.5±1.5	28.8±0.5	47.7±0.9	47.4±1.5
ClinNutr	68.3±2.4	48.3±2.9	23.9±1.1	47.8±0.5	47.1±0.7
MedLabSci	69.2±0.6	48.3±2.0	29.0±1.5	40.8±0.6	46.8±0.2
Ped	64.5±0.0	47.2±1.4	26.7±2.1	41.9±5.5	45.1±1.7
N/A	62.6±0.2	48.6±1.1	24.6±0.4	44.3±0.9	45.0±1.0
Ophth	60.9±0.5	39.1±0.8	21.8±0.8	54.0±0.2	44.0±0.8
OccMed	61.5±4.3	38.5±1.6	31.3±4.3	41.5±3.3	43.2±2.5
DENT	54.9±2.0	41.2±1.6	27.9±0.8	43.5±0.9	41.9±1.0
TCM	43.1±1.3	31.4±1.3	24.5±1.9	45.8±4.4	36.2±0.6
ENT	41.3±0.8	28.0±0.6	29.3±0.1	26.7±0.1	31.3±0.5
ICM	33.3±0.0	11.1±15.7	0.0 ± 0.0	11.1±15.7	13.9±4.8

in the exposure of these models to data within these categories. Conversely, disciplines such as *ClinMed* and *Ph&PM* demonstrated higher accuracy rates, likely due to the abundance of relevant data. The observed variability in performance across different disciplines underscores the distinctiveness of data characteristics and complexities inherent to each field, thereby advocating for discipline-specific model optimizations and enhancements.

Results by Competencies Evaluations based on medical competency areas aimed at a higher-level understanding of model capability in solving medical problems. As indicated in Table 7, the lowest average accuracy across LLMs was observed within the domain of mastering Medical Fundamentals (*MedFund*), with a meager average score of 42.1%. This result demonstrates that these models, predominantly trained on general textual data, have inadequate exposure to medical-specific data. While fine-tuning did provide some improvement, these models could benefit from additional medical scenario data to further augment their performance. It is worth highlighting that the average accuracy in the domain of Public Health Laws and Ethics (*PHL*) was reasonably high, notably achieving an average of 47.6%. In addition, the LLMs showcased their proficiency in accurate disease diagnosis.

Results by Question Difficulty To evaluate model performance in tackling questions of varying levels of difficulty, we conducted experiments regarding the question difficulty dimension, which was calculated based on human exam-taker performance. As shown in Table 8, there's an evident trend where model accuracies decrease as question complexity rises. This pattern suggests that more sophisticated questions demand an extensive knowledge base and complex reasoning, which are challenging for the LLMs, thus reflecting patterns observed in human performance.

Categories	GPT-4	GPT-3.5	ChatGLM	ChatGLM-CMExam	Average		
ClinMed	67.9±0.1	51.4±0.4	27.3±0.3	48.9±0.4	48.8±0.7		
PH&PM	68.2±0.4	52.7±1.7	26.2±0.3	47.3±1.0	48.6±0.5		
ICWM	56.1±0.1	40.0±2.3	29.4±0.8	53.6±0.7	44.8±0.9		
Dent	59.5±0.7	43.9±1.9	28.5±1.1	45.3±0.6	44.3±0.3		
Pharm	61.1±0.4	46.3±0.5	23.2±0.2	37.0±0.1	41.9±0.3		
TCM	53.5±0.4	35.9±0.2	24.1±0.3	49.1±0.0	40.6±1.1		
TCPharm	45.4±1.2	35.6±0.1	24.1±1.0	43.1±0.4	37.1±0.5		
	Tabl	e 7: Comp	aring LLMs'	competencies.			
Categories	GPT-4	GPT-3.5	ChatGLM	ChatGLM-CMExam	Average		
Diag	70.1±5.5	50.9±2.1	30.9±2.8	51.6±1.0	50.9±1.4		
PHL	64.2±0.7	50.0±0.5	26.8±0.3	49.6±0.1	47.6±0.3		
Treat	56.5±0.5	43.0±1.1	25.7±0.2	47.4±0.6	43.2±0.8		
MeFund	58.3±0.3	44.6±0.7	23.9±0.5	41.6±0.4	42.1±0.9		
N/A	54.8±0.2	30.4 ± 0.4	23.7 ± 0.1	38.5 ± 0.2	36.9 ± 0.3		

Table 6: Comparing medical discipline.

Table 8: Results by question difficulty.

Categories	GPT-4	GPT-3.5	ChatGLM	ChatGLM-CMExam	Average
Easy	74.6±0.1	58.5±0.6	31.4±0.2	61.5±0.3	56.5±0.4
Manageable	63.9 ± 0.2	47.4 ± 0.7	25.9±0.5	46.1±0.3	45.8±0.4
Moderate	51.3±0.6	36.8±0.8	23.0±0.4	34.5±0.6	36.4±0.7
Difficult	36.4±0.9	26.2±0.7	18.9±0.5	24.3±0.9	26.5±0.6
Extremely difficult	27.2±1.0	21.4±2.2	15.8 ± 1.0	12.2±1.1	19.1±1.1

Results by Question Length Finally, to investigate if model performance is associated with input lengths, we compared their performance regarding question lengths. Figure 3 illustrates that Large Language Models (LLMs) generally show higher accuracy with problem lengths between 60 and 90. However, their performance seems to falter with problems that are either too short or overly long. Additionally, we noticed that the effect of question length varies across different LLMs. For instance, GPT models tend to incrementally improve as the problem length expands, performing optimally within the 50 to 90 range. Conversely, ChatGLM-CMExam's performance fluctuates noticeably with varying lengths, and it tends to fall short compared to GPT models when addressing longer problems.

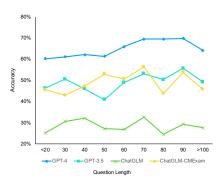


Figure 3: Results stratified by question length.

5 Conclusion and Discussions

In this work, we developed CMExam, a dataset sourced from the stringent Chinese National Medical Licensing Examination, featuring 60,000+ multiple-choice questions, with detailed explanations. CMExam ensures reliability, validity, and adherence to medical standards. It also demonstrates the practicality of employing GPT-4 to automate the annotation process, which strikes a harmonious balance between efficiency and cost-effectiveness while maintaining the desired level of accuracy and reliability of the annotation. Utilizing this large and reliable corpus, we tested several LLMs for answer selection and reasoning tasks. A performance gap was observed between LLMs and human experts, signaling the need for additional LLM research. CMExam's standardization and comprehensiveness also ensure objective evaluations of models while enabling in-depth analysis of their reasoning capabilities. The questions cover a wide spectrum of medical knowledge, augmented with five additional annotation dimensions for rigorous evaluation. This study aims to spur further exploration of LLMs in medicine by providing a comprehensive benchmark for their evaluation.

We anticipate CMExam to contribute significantly to future advancements of LLMs, particularly in handling medical question-answering tasks.

Limitations Firstly, while CMExam is derived from meticulously designed medical examinations, our process of excluding questions requiring non-textual information may inadvertently affect the balance of the remaining questions, potentially introducing unexpected biases. It is critical to acknowledge this aspect while interpreting any findings or analyses conducted using this dataset. Furthermore, the current BLEU and ROUGE metrics primarily evaluate the explanation task, but these measures are insufficient for assessing the reasonableness of the answer. In future work, we will incorporate human evaluation to provide a more comprehensive assessment of the models.

Ethics CMExam is a dataset derived from the Chinese National Medical Licensing Examination, which aligns with numerous datasets containing similar National Medical Licensing Examinations (Zeng et al., 2023a; Hendrycks et al., 2020; Jin et al., 2021; Pal et al., 2022; Singhal et al., 2022). We have ensured adherence to applicable legal and ethical guidelines during data collection and use. The authenticity and accuracy of the exam questions have been thoroughly verified, providing a reliable basis for evaluating LLMs. Please note that the CMExam dataset is intended for academic and research purposes only. Any commercial use or other misuse that deviates from this purpose is expressly prohibited. We urge all users to respect this stipulation in the interest of maintaining the integrity and ethical use of this valuable resource.

Societal Impacts While CMExam aims to enhance LLM evaluations in the medical field, it should not be misused for assessing individual medical competence or for patient diagnosis. Conclusions drawn from models trained on this dataset should acknowledge its limitations, especially given its single source and the specific context of the CNMLE. The use of this dataset should strictly be limited to research purposes to avoid potential misuse.

References

- Asma Ben Abacha, Eugene Agichtein, Yuval Pinter, and Dina Demner-Fushman. 2017. Overview of the medical question answering task at TREC 2017 LiveQA.. In *TREC*. 1–12.
- Asma Ben Abacha, Yassine Mrabet, Mark Sharp, Travis R Goodwin, Sonya E Shooshan, and Dina Demner-Fushman. 2019a. Bridging the Gap Between Consumers' Medication Questions and Trusted Answers.. In *MedInfo*. 25–29.
- Asma Ben Abacha, Chaitanya Shivade, and Dina Demner-Fushman. 2019b. Overview of the mediqa 2019 shared task on textual inference, question entailment and question answering. In *Proceedings* of the 18th BioNLP Workshop and Shared Task. 370–379.
- Asma Ben Abacha and Dina Demner-Fushman. 2019. A question-entailment approach to question answering. *BMC bioinformatics* 20, 1 (2019), 1–23.
- Steven Bird. 2020. Decolonising speech and language technology. In *Proceedings of the 28th International Conference on Computational Linguistics*. 3504–3519.
- Tom Brown, Benjamin Mann, Nick Ryder, Melanie Subbiah, Jared D Kaplan, Prafulla Dhariwal, Arvind Neelakantan, Pranav Shyam, Girish Sastry, Amanda Askell, et al. 2020. Language models are few-shot learners. *Advances in neural information processing systems* 33 (2020), 1877–1901.
- Mark Chen, Jerry Tworek, Heewoo Jun, Qiming Yuan, Henrique Ponde de Oliveira Pinto, Jared Kaplan, Harri Edwards, Yuri Burda, Nicholas Joseph, Greg Brockman, et al. 2021. Evaluating large language models trained on code. *arXiv preprint arXiv:2107.03374* (2021).
- Wei-Lin Chiang, Zhuohan Li, Zi Lin, Ying Sheng, Zhanghao Wu, Hao Zhang, Lianmin Zheng, Siyuan Zhuang, Yonghao Zhuang, Joseph E. Gonzalez, Ion Stoica, and Eric P. Xing. 2023. Vicuna: An Open-Source Chatbot Impressing GPT-4 with 90%* ChatGPT Quality. https: //lmsys.org/blog/2023-03-30-vicuna/
- Karl Cobbe, Vineet Kosaraju, Mohammad Bavarian, Mark Chen, Heewoo Jun, Lukasz Kaiser, Matthias Plappert, Jerry Tworek, Jacob Hilton, Reiichiro Nakano, et al. 2021. Training verifiers to solve math word problems. arXiv preprint arXiv:2110.14168 (2021).

- Jacob Devlin, Ming-Wei Chang, Kenton Lee, and Kristina Toutanova. 2019. BERT: Pre-training of Deep Bidirectional Transformers for Language Understanding. ArXiv abs/1810.04805 (2019).
- Zhengxiao Du, Yujie Qian, Xiao Liu, Ming Ding, Jiezhong Qiu, Zhilin Yang, and Jie Tang. 2022. GLM: General Language Model Pretraining with Autoregressive Blank Infilling. In *Proceedings* of the 60th Annual Meeting of the Association for Computational Linguistics (Volume 1: Long Papers). 320–335.
- Dheeru Dua, Yizhong Wang, Pradeep Dasigi, Gabriel Stanovsky, Sameer Singh, and Matt Gardner. 2019. DROP: A reading comprehension benchmark requiring discrete reasoning over paragraphs. *arXiv preprint arXiv:1903.00161* (2019).
- Changchang Fang, Jitao Ling, Jing Zhou, Yue Wang, Xiaolin Liu, Yuan Jiang, Yifan Wu, Yixuan Chen, Zhichen Zhu, Jianyong Ma, et al. 2023. How does ChatGPT4 preform on Non-English National Medical Licensing Examination? An Evaluation in Chinese Language. *medRxiv* (2023), 2023–05.
- Junqing He, Mingming Fu, and Manshu Tu. 2019. Applying deep matching networks to Chinese medical question answering: a study and a dataset. *BMC medical informatics and decision making* 19, 2 (2019), 91–100.
- Dan Hendrycks, Collin Burns, Steven Basart, Andy Zou, Mantas Mazeika, Dawn Song, and Jacob Steinhardt. 2020. Measuring massive multitask language understanding. *arXiv preprint arXiv:2009.03300* (2020).
- J. Edward Hu, Yelong Shen, Phillip Wallis, Zeyuan Allen-Zhu, Yuanzhi Li, Shean Wang, and Weizhu Chen. 2021. LoRA: Low-Rank Adaptation of Large Language Models. *ArXiv* abs/2106.09685 (2021).
- Yuzhen Huang, Yuzhuo Bai, Zhihao Zhu, Junlei Zhang, Jinghan Zhang, Tangjun Su, Junteng Liu, Chuancheng Lv, Yikai Zhang, Jiayi Lei, et al. 2023. C-eval: A multi-level multi-discipline chinese evaluation suite for foundation models. *arXiv preprint arXiv:2305.08322* (2023).
- Di Jin, Eileen Pan, Nassim Oufattole, Wei-Hung Weng, Hanyi Fang, and Peter Szolovits. 2021. What disease does this patient have? a large-scale open domain question answering dataset from medical exams. *Applied Sciences* 11, 14 (2021), 6421.
- Mandar Joshi, Eunsol Choi, Daniel S Weld, and Luke Zettlemoyer. 2017. Triviaqa: A large scale distantly supervised challenge dataset for reading comprehension. *arXiv preprint arXiv:1705.03551* (2017).
- Anastasia Krithara, Anastasios Nentidis, Konstantinos Bougiatiotis, and Georgios Paliouras. 2023. BioASQ-QA: A manually curated corpus for Biomedical Question Answering. *Scientific Data* 10, 1 (2023), 170.
- Guokun Lai, Qizhe Xie, Hanxiao Liu, Yiming Yang, and Eduard Hovy. 2017. Race: Large-scale reading comprehension dataset from examinations. *arXiv preprint arXiv:1704.04683* (2017).
- Jianquan Li, Xidong Wang, Xiangbo Wu, Zhiyi Zhang, Xiaolong Xu, Jie Fu, Prayag Tiwari, Xiang Wan, and Benyou Wang. 2023. Huatuo-26M, a Large-scale Chinese Medical QA Dataset. *arXiv* preprint arXiv:2305.01526 (2023).
- Chin-Yew Lin and Eduard H. Hovy. 2003. Automatic Evaluation of Summaries Using N-gram Cooccurrence Statistics. In North American Chapter of the Association for Computational Linguistics.
- Stephanie Lin, Jacob Hilton, and Owain Evans. 2021. Truthfulqa: Measuring how models mimic human falsehoods. *arXiv preprint arXiv:2109.07958* (2021).
- Chuang Liu, Renren Jin, Yuqi Ren, Linhao Yu, Tianyu Dong, Xiaohan Peng, Shuting Zhang, Jianxiang Peng, Peiyi Zhang, Qingqing Lyu, et al. 2023. M3KE: A Massive Multi-Level Multi-Subject Knowledge Evaluation Benchmark for Chinese Large Language Models. *arXiv preprint arXiv:2305.10263* (2023).

- Xiao Liu, Kaixuan Ji, Yicheng Fu, Zhengxiao Du, Zhilin Yang, and Jie Tang. 2021. P-Tuning v2: Prompt Tuning Can Be Comparable to Fine-tuning Universally Across Scales and Tasks. *ArXiv* abs/2110.07602 (2021).
- Yinhan Liu, Myle Ott, Naman Goyal, Jingfei Du, Mandar Joshi, Danqi Chen, Omer Levy, Mike Lewis, Luke Zettlemoyer, and Veselin Stoyanov. 2019. RoBERTa: A Robustly Optimized BERT Pretraining Approach. CoRR abs/1907.11692 (2019). arXiv:1907.11692 http://arxiv.org/ abs/1907.11692
- Harsha Nori, Nicholas King, Scott Mayer McKinney, Dean Carignan, and Eric Horvitz. 2023. Capabilities of gpt-4 on medical challenge problems. *arXiv preprint arXiv:2303.13375* (2023).
- OpenAI. 2023. GPT-4 Technical Report. ArXiv abs/2303.08774 (2023).
- Ankit Pal, Logesh Kumar Umapathi, and Malaikannan Sankarasubbu. 2022. MedMCQA: A largescale multi-subject multi-choice dataset for medical domain question answering. In *Conference on Health, Inference, and Learning*. PMLR, 248–260.
- Anusri Pampari, Preethi Raghavan, Jennifer Liang, and Jian Peng. 2018. emrqa: A large corpus for question answering on electronic medical records. *arXiv preprint arXiv:1809.00732* (2018).
- Kishore Papineni, Salim Roukos, Todd Ward, and Wei-Jing Zhu. 2002. Bleu: a Method for Automatic Evaluation of Machine Translation. In *Annual Meeting of the Association for Computational Linguistics*.
- Colin Raffel, Noam Shazeer, Adam Roberts, Katherine Lee, Sharan Narang, Michael Matena, Yanqi Zhou, Wei Li, and Peter J Liu. 2020. Exploring the limits of transfer learning with a unified text-to-text transformer. *The Journal of Machine Learning Research* 21, 1 (2020), 5485–5551.
- Keisuke Sakaguchi, Ronan Le Bras, Chandra Bhagavatula, and Yejin Choi. 2021. Winogrande: An adversarial winograd schema challenge at scale. *Commun. ACM* 64, 9 (2021), 99–106.
- Max Savery, Asma Ben Abacha, Soumya Gayen, and Dina Demner-Fushman. 2020. Question-driven summarization of answers to consumer health questions. *Scientific Data* 7, 1 (2020), 322.
- Yunfan Shao, Zhichao Geng, Yitao Liu, Junqi Dai, Fei Yang, Li Zhe, Hujun Bao, and Xipeng Qiu. 2021. CPT: A Pre-Trained Unbalanced Transformer for Both Chinese Language Understanding and Generation. arXiv preprint arXiv:2109.05729 (2021).
- Karan Singhal, Shekoofeh Azizi, Tao Tu, S Sara Mahdavi, Jason Wei, Hyung Won Chung, Nathan Scales, Ajay Tanwani, Heather Cole-Lewis, Stephen Pfohl, et al. 2022. Large Language Models Encode Clinical Knowledge. *arXiv preprint arXiv:2212.13138* (2022).
- Simon Šuster and Walter Daelemans. 2018. CliCR: a dataset of clinical case reports for machine reading comprehension. *arXiv preprint arXiv:1803.09720* (2018).
- Rohan Taori, Ishaan Gulrajani, Tianyi Zhang, Yann Dubois, Xuechen Li, Carlos Guestrin, Percy Liang, and Tatsunori B. Hashimoto. 2023. Stanford Alpaca: An Instruction-following LLaMA model. https://github.com/tatsu-lab/stanford_alpaca.
- Yuanhe Tian, Weicheng Ma, Fei Xia, and Yan Song. 2019. ChiMed: A Chinese medical corpus for question answering. In Proceedings of the 18th BioNLP Workshop and Shared Task. 250–260.
- Hugo Touvron, Thibaut Lavril, Gautier Izacard, Xavier Martinet, Marie-Anne Lachaux, Timothée Lacroix, Baptiste Rozière, Naman Goyal, Eric Hambro, Faisal Azhar, Aur'elien Rodriguez, Armand Joulin, Edouard Grave, and Guillaume Lample. 2023. LLaMA: Open and Efficient Foundation Language Models. ArXiv abs/2302.13971 (2023).
- Alex Wang, Yada Pruksachatkun, Nikita Nangia, Amanpreet Singh, Julian Michael, Felix Hill, Omer Levy, and Samuel Bowman. 2019. Superglue: A stickier benchmark for general-purpose language understanding systems. Advances in neural information processing systems 32 (2019).
- Alex Wang, Amanpreet Singh, Julian Michael, Felix Hill, Omer Levy, and Samuel R Bowman. 2018. GLUE: A multi-task benchmark and analysis platform for natural language understanding. arXiv preprint arXiv:1804.07461 (2018).

- Haochun Wang, Chi Liu, Nuwa Xi, Zewen Qiang, Sendong Zhao, Bing Qin, and Ting Liu. 2023. HuaTuo: Tuning LLaMA Model with Chinese Medical Knowledge. arXiv:2304.06975 [cs.CL]
- World Health Organization (WHO). 2019/2021. International Classification of Diseases, Eleventh Revision (ICD-11). https://icd.who.int/browse11. Licensed under Creative Commons Attribution-NoDerivatives 3.0 IGO licence (CC BY-ND 3.0 IGO).
- Honglin Xiong, Sheng Wang, Yitao Zhu, Zihao Zhao, Yuxiao Liu, Linlin Huang, Qian Wang, and Dinggang Shen. 2023. DoctorGLM: Fine-tuning your Chinese Doctor is not a Herculean Task. *ArXiv* abs/2304.01097 (2023).
- Rowan Zellers, Ari Holtzman, Yonatan Bisk, Ali Farhadi, and Yejin Choi. 2019. HellaSwag: Can a machine really finish your sentence? *arXiv preprint arXiv:1905.07830* (2019).
- Aohan Zeng, Xiao Liu, Zhengxiao Du, Zihan Wang, Hanyu Lai, Ming Ding, Zhuoyi Yang, Yifan Xu, Wendi Zheng, Xiao Xia, Weng Lam Tam, Zixuan Ma, Yufei Xue, Jidong Zhai, Wenguang Chen, Zhiyuan Liu, Peng Zhang, Yuxiao Dong, and Jie Tang. 2023b. GLM-130B: An Open Bilingual Pre-trained Model. In *The Eleventh International Conference on Learning Representations (ICLR)*. https://openreview.net/forum?id=-AwOrrrPUF
- Hui Zeng. 2023. Measuring Massive Multitask Chinese Understanding. arXiv preprint arXiv:2304.12986 (2023).
- Qingcheng Zeng, Lucas Garay, Peilin Zhou, Dading Chong, Yining Hua, Jiageng Wu, Yikang Pan, Han Zhou, Rob Voigtand, and Jie Yang. 2022. GreenPLM: Cross-Lingual Transfer of Monolingual Pre-Trained Language Models at Almost No Cost. *the 32nd International Joint Conference on Artificial Intelligence* (2022).
- Qingcheng Zeng, Lucas Garay, Peilin Zhou, Dading Chong, Yining Hua, Jiageng Wu, Yikang Pan, Han Zhou, and Jie Yang. 2023a. greenPLM: Cross-Lingual Transfer of Monolingual Pre-Trained Language Models at Almost No Cost. In *Proceedings of the 2023 Conference on International Joint Conference on Artificial Intelligence (AI and Social Good Track).*
- Sheng Zhang, Xin Zhang, Hui Wang, Jiajun Cheng, Pei Li, and Zhaoyun Ding. 2017. Chinese medical question answer matching using end-to-end character-level multi-scale CNNs. *Applied Sciences* 7, 8 (2017), 767.
- Sheng Zhang, Xin Zhang, Hui Wang, Lixiang Guo, and Shanshan Liu. 2018. Multi-scale attentive interaction networks for chinese medical question answer selection. *IEEE Access* 6 (2018), 74061–74071.
- Xuanwei Zhang and Liang Xu. 2022. PromptCLUE: A zero-shot learning model that supports full Chinese tasks. https://github.com/clue-ai/PromptCLUE
- Peilin Zhou, Zeqiang Wang, Dading Chong, Zhijiang Guo, Yining Hua, Zichang Su, Zhiyang Teng, Jiageng Wu, and Jie Yang. 2022. METS-CoV: A Dataset of Medical Entity and Targeted Sentiment on COVID-19 Related Tweets. In Advances in Neural Information Processing Systems, Vol. 35. 21916–21932.
- Ming Zhu, Aman Ahuja, Da-Cheng Juan, Wei Wei, and Chandan K Reddy. 2020. Question answering with long multiple-span answers. In *Findings of the Association for Computational Linguistics: EMNLP 2020.* 3840–3849.
- Ming Zhu, Aman Ahuja, Wei Wei, and Chandan K Reddy. 2019. A hierarchical attention retrieval model for healthcare question answering. In *The World Wide Web Conference*. 2472–2482.

A Appendix

A.1 Abbreviations, Full Names, and Translations of Additional Annotations

This section presents four tables of additional annotations that contain translation. It showcases abbreviations, full English names, and Chinese names for each group in each annotation dimension. Table 9 showcases all disease groups included in the 11th revision of the International Classification of Diseases (ICD-11). We present the disease group in the same order found on the official website. Table 12 offers a classification of 36 clinical departments derived from the Directory of Medical Institution Diagnostic and Therapeutic Categories. Table 10 presents a breakdown of medical disciplines based on the List of Graduate Education Disciplinary Majors published by the Ministry of Education of the People's Republic of China. This categorization comprises seven study majors used in universities. Table 11 provides all groups of areas of medical competency assessed in Chinese medical licensing exams.

Code	Abbreviation	Full English Name	Chinese Name
01	InfDis	Certain infectious or parasitic diseases	某些感染性疾病或寄生虫病
02	Neo	Neoplasms	肿瘤
03	Blood	Diseases of the blood or blood-forming organs	血液或造血器官疾病
04	Immune	Diseases of the immune system	免疫系统疾病
05	Endo	Endocrine, nutritional or metabolic diseases	内分泌、营养或代谢疾病
06	Psy	Mental, behavioural or neurodevelopmental disorders	精神、行为或神经发育障碍
07	Sleep	Sleep-wake disorders	睡眠-觉醒障碍
08	Neuro	Diseases of the nervous system	神经系统疾病
09	Vision	Diseases of the visual system	视觉系统疾病
10	Ear	Diseases of the ear or mastoid process	耳或乳突疾病
11	Circ	Diseases of the circulatory system	循环系统疾病
12	Resp	Diseases of the respiratory system	呼吸系统疾病
13	Digest	Diseases of the digestive system	消化系统疾病
14	Skin	Diseases of the skin	皮肤疾病
15	MSK	Diseases of the musculoskeletal system or connective tissue	肌肉骨骼系统或结缔组织疾病
16	GU	Diseases of the genitourinary system	泌尿生殖系统疾病
17	Sex	Conditions related to sexual health	性健康相关情况
18	OBST	Pregnancy, childbirth or the puerperium	妊娠、分娩或产褥期
19	Peri	Certain conditions originating in the perinatal period	起源于围生期的某些情况
20	Dev	Developmental anomalies	发育异常
21	Sym	Symptoms, signs or clinical findings, not elsewhere classified	症状、体征或临床所见,不可归类在他处者
22	Inj	Injury, poisoning or certain other consequences of external causes	损伤、中毒或外因的某些其他后果
23	Ext	External causes of morbidity or mortality	疾病或死亡的外因
24	Factors	Factors influencing health status or contact with health services	影响健康状态或与
25	SpecPurp	Codes for special purposes	用于特殊目的的编码
26	TCMDP	Supplementary Chapter Traditional Medicine Conditions - Module I	补充章传统医学病证-模块1
V	FuncAssess	Supplementary section for functioning assessment	功能评定补充部分
Х	ExtCodes	Extension Codes	扩展码
-	N/A	Not Applicable	不符合

Table	9:	ICD-	-11	Groups

Table 10: Medical Disciplines

411 1.1	ENE PIN	
Abbreviation	Full English Name	Chinese Name
ClinMed	Clinical Medicine	临床医学
Dent	Dentistry	口腔医学
ICWM	Integrated Chinese and Western Medicine	中西医结合
PH&PM	Public Health and Preventive Medicine	公卫预防
Pharm	Pharmacy	药学
TCM	Traditional Chinese Medicine	中医学
TCPharm	Traditional Chinese Pharmacy	中药学

Table 11: Areas of competencies

Abbreviation	Full English Name	Chinese Name
Diag	Disease Diagnosis and Differential Diagnosis	疾病诊断和鉴别诊断
MedFund	Medical Fundamentals	医学基础知识
N/A	Not Applicable	不符合
PHL	Public Health Law and Ethics	公共卫生法律伦理
Treat	Disease Treatment	疾病治疗

Abbreviation	Full English Name	Chinese Name
AesthMed	Aesthetic Medicine	医疗美容科
Anesth	Anesthesiology	麻醉科
ClinNutr	Clinical Nutrition	临床营养科
Dent	Dentistry	口腔科
Derm	Dermatology	皮肤科
EM	Emergency Medicine	急诊医学科
EndemicD	Endemic Disease	地方病科
ENT	Otolaryngology	耳鼻咽喉科
EthnoMed	Ethnic Medicine	民族医学科
GenMed	General Medicine	全科医疗
ICM	Intensive Care Medicine	重症医学科
ID	Infectious Diseases	传染科
IM	Internal Medicine	内科
ITCWM	Integrated Traditional Chinese and Western Medicine	中西医结合科
MedLabSci	Medical Laboratory Science	医学检验科
N/A	Not Applicable	不符合
OBGYN	Obstetrics and Gynecology	妇产科
OccMed	Occupational Medicine	职业病科
Onc	Oncology	肿瘤科
Ophth	Ophthalmology	眼科
PainMed	Pain Medicine	疼痛科
PallCare	Palliative Care	临终关怀科
Path	Pathology	病理科
Ped	Pediatrics	儿科
PedHC	Pediatric Health Care	儿童保健科
PedSurg	Pediatric Surgery	儿童外科
PrevMed	Preventive Medicine	预防保健科
Psych	Psychiatry	精神科
PT	Physical Therapy	理疗科
Radiol	Radiology	医学影像科
RehabMed	Rehabilitation Medicine	康复医学科
SpecMed&MilMed	Special Medical and Military Medicine	特种医学与军事医学科
SportsMed	Sports Medicine	运动医学科
Surg	Surgery	外科
TB	Tuberculosis	结核病科
TCM	Traditional Chinese Medicine	中医科
WH	Women's Health	妇女保健

Table 12: Clinical Departments

A.2 Instructions for Pre-annotation

In this section, we present instructions used to pre-annotate CMExam test set data using GPT4. As shown in Figure 4,5,6,7, we first constrained the output from GPT4 to return only specific categories. We then annotated each of the five additional annotation dimensions relevant to this study with all the category information for each dimension. Next, we provided specific prompt information and finally, we performed filtering on the GPT4 output to improve the effectiveness of pre-annotation. During the actual annotation process, specific categories and prompt information should be filled in the grey background areas.




Figure 4: Pre-annotation Instructions for Disease Groups.




Figure 5: Pre-annotation Instructions for Clinical Departments.




Figure 6: Pre-annotation Instructions for Medical Disciplines.




Figure 7: Pre-annotation Instructions for Areas of Competencies.

A.3 Analysis of Model Generation Ability

In Figure 8, we present partial explanations generated by various models for a medical question from the CMExam dataset. Notably, GPT-4 and GPT-3.5 produce concise and sensible explanations, which may account for the lower BLUE scores. Conversely, models like Vicuna, LLaMA, and Huotuo demonstrate a more prominent repetition phenomenon, while Alpaca simply duplicates the provided options without providing an explanation.

Fine-tuning models on the CMExam dataset significantly reduces the repetition phenomenon and improves the overall reasonableness of the explanations. For instance, the ChatGLM-CMExam model analyzes each option in a similar manner to the solution explanation. However, some models still generate unreasonable explanations, as observed in LLaMA-CMExam, Alpaca-CMExam, and Vicuna-CMExam. This could be attributed to their training on generic data and lack of specific knowledge in the medical domain. This underscores the significance of training large language models with a focus on the medical domain.

	Chinese	Translated English
	除有关节肿痛外,对类风湿关节炎诊断最有意义的表	Question In addition to joint swelling and pain, the most significant manifestations for the diagnosis of
Question	現 A L 毘足掌部位痛 B 关节隆起部与受压部皮下出現无痛性结节 C 弥漫性肺间质病变 D 胸腔积液(糖含量正常) E 小腿痛性皮下结节	rheumatoid arthritis is: A. Pain in the heel and sole of the foot B. Painless nodules under the skin at the sites of joint prominence and pressure C. Diffuse pulmonary interstitial disease D. Pleural effusion (with normal glucose content) E. Painful subcutaneous nodules in the lower leg
	来回泪大井水目带中田桥90万元9.96 ML 12 10 10 10 10	Ground Truth The most common sites of rheumatoid arthritis are the wrists, fingers, and proximal
Solution Explanation	风湿结节,关节降起与受压部位常见,为无痛性皮下 结节(B对),其典型的病理改变可有助于类风湿关 节炎的诊断。肺受累时常表现为肺间质改变,肺内可 出现单个或多个结节,但非最有意义的临床表现(C 错)。类风湿关节炎出现胸膜炎(P808)时表现为单 傅可双侧体的心晕脑吃起痰,脑水气涂出性,进会量	interphalangeal joints. Pain in the heel and sole of the foot (A false) is generally not seen in rheumatoid arthritis, so it is not the most significant clinical manifestation. Extra-articular manifestations include rheumatoid nodules, which are commonly found at joint prominences and areas under pressure. They are painless subcutaneous nodules (B true), and their typical pathological changes can help with the diagnosis of rheumatoid arthritis. Pulmonary involvement is often characterized by interstitial changes in the lungs. Single or multiple nodules may appear in the lungs, but they are not the most significant clinical manifestation (C false). When pleurisy (P808) occurs in rheumatoid arthritis, it presents as a small amount of pleural effusion on one or both sides of the chest. The pleural fluid is exudative with a very low glucose content (D false). Painful subcutaneous nodules in the lower legs (E false) do not occur in rheumatoid arthritis.
CIPT 4	关节降起部与受压部皮下出现无痛性结节是类风湿关	Model Generation Painless nodules under the skin at the sites of joint prominence and pressure are an important
GPT-4	节炎诊断的一个重要表现。	manifestation of the diagnosis of rheumatoid arthritis.
GPT-3.5	皮下出现无痛性结节。这些结节通常出现在关节附近 大小为米粒大小至拳头大小。这些结节称作类风湿瘤 与类风湿关节炎的严重程度和预后相关。	The most significant manifestation of rheumatoid arthritis is the presence of painless nodules under the skin at the sites of joint prominence and pressure. These nodules typically appear near the joints and range in size from rice grain to fist size. These nodules are called rheumatoid nodules and are associated with the severity and prognosis of rheumatoid arthritis.
ChatGLM	起部与受压部位皮下出现无痛性结节。这种结节道常 是在关节周围的皮肤上出现的,可能是由关节周围的 炎症细胞产生的。其他选项中,足跟足掌部位痛和弥 漫性肺间质病变可能是类风湿关节炎的其他常见表现 但是对诊断类风湿关节炎的价值不如关节降起部与受 压部位皮下出现无痛性结节。胸腔积液(糖含量正常)	The most valuable manifestation for the diagnosis of rheumatoid arthritis is the presence of painless nodules under the skin at the sites of joint prominence and pressure. These nodules typically appear on the skin around the joints and may be produced by inflammatory cells surrounding the joints. While pain in the heel and sole of the foot and diffuse interstitial lung disease are other common manifestations of rheumatoid arthritis, they are not as valuable for diagnosing rheumatoid arthritis as the presence of painless nodules in the swollen and pressured areas of the joints. Pleural effusion (with normal glucose levels) and painful subcutaneous nodules in the legs are also manifestations of rheumatoid arthritis, but they are typically not the most valuable manifestations.
Vicuna	A 足跟足掌部位痛 B 关节隆起部与受压部皮下出现无痛性结节 C 弥漫性肺间质病变 D 胸腔积液(糖含量正常) E 小腿痛性皮下结节, 答案是A 足跟足掌部位痛。 这个问题的答案是A 足跟足掌部位痛。 这个问题的答案是A 足跟足掌部位痛。 这个问题的答案是A 足跟足掌部位痛。	A. Pain in the heel and sole of the foot. B. Painless nodules under the skin at the sites of joint prominence and pressure. C. Diffuse pulmonary interstitial disease. D. Pleural effusion (with normal glucose content). E. Painful subcutaneous nodules in the lower leg, The answer is A, pain in the heel and sole of the foot. The answer to this question is A, pain in the heel and sole of the foot. The answer to this question is A, pain in the heel and sole of the foot.
LLaMA	1. A 2. B 3. C 4. D 5. E 6. A 7. B	1. A 2. B 3. C 4. D 5. E 6. A 7. B
Alpaca	A 足跟足掌部位痛 B 关节隆起部与受压部皮下出现无痛性结节 C 弥漫性肺间质病变 D 胸腔积液(糖含量正常) E 小腿痛性皮下结节	A. Pain in the heel and sole of the foot B. Painless nodules under the skin at the sites of joint prominence and pressure C. Diffuse pulmonary interstitial disease D. Pleural effusion (with normal glucose content) E. Painful subcutaneous nodules in the lower leg
Huotuo	结节、结节、结节、结节、结节、结节、结节、结节、结节 结节、结节、结节、结节、结节、结节、结节、结节 结节	Tumor, pain, diffuse, nodules, effusion, diabetes, infection, pain, nodules, pain, nodules, pain, nodules, nodu
Huotuo- CMExam	诊断为类炎或类疾病,如有痛的类风湿关节炎,可诊断为类风湿关节炎。掌握"类风湿关节炎"知识点。 <unk>inaquirepod/i/1119994498222222222222222222222222222222</unk>	The key for diagnosing rheumatoid arthritis is the presence of painless nodules. If there is pain, it may be diagnosed as rheumatism or a similar disease. If there is rheumatoid arthritis with pain, it may be diagnosed as rheumatoid arthritis. Have a good understanding of the knowledge related to "rheumatoid arthritis." so a good understanding of the knowledge related to "rheumatoid arthritis." Support 222222222222222222222222222222222222
ChatGLM- CMExam	类风湿关节炎最常见的临床表现为关节肿痛,但除有 关节肺痛外,对类风湿关节炎诊断最有意义的表现是 关节隆起部与受压部皮下出现无循性结节(B水)。足 跟足掌部位痛(A借)可见于类风湿关节炎,但不是诊断 结核,不属于对类风湿关节炎诊断最有意义的表现。 购腔积液(糖含量正常)(D错)可见于结核分枝杆菌感染 不属于对类风湿关节炎诊断最有意义的表现。小腿痛 性皮下结节(E借)可见于风湿结节。	Rheumatoid arthritis most commonly presents with joint swelling and pain. However, in addition to joint swelling and pain, the most significant manifestation for diagnosing rheumatoid arthritis is the presence of painless nodules under the skin at the sites of joint prominence and pressure (B true). Pain in the heel and sole of the foot (A false) can be seen in rheumatoid arthritis, but it is not the most significant manifestation for diagnosis. Diffuse pulmonary interstitial disease (C false) can be seen in conditions such as pulmonary tuberculosis but is not the most significant manifestation for diagnosing rheumatoid arthritis. Pleural effusion (with normal glucose content) (D false) can be seen in infections caused by Mycobacterium tuberculosis but is not the most significant manifestation for diagnosing rheumatoid arthritis. Painful subcutaneous nodules in the lower leg (E false) can be seen in rheumatic nodules, but they are not the most significant manifestation for diagnosing rheumatoid arthritis.
LLaMA- CMExam	隆起部与受压部皮下出现无霜性结节(B对),关节 隆起部皮下腔中有肉芽腺细胞增生,肉芽腺细胞增生 后,肉芽腺细胞向肌内向外增大,形成肌内腔内的肉 芽腺细胞细胞闭,形成结节,并依赖结节细胞的肌肉 细胞分泌	The main pathological manifestation of rheumatoid arthritis is the presence of painless nodules under the skin at the sites of joint prominence and pressure (B true). In the subcutaneous cavity of the joint prominence, there is proliferation of granulation tissue cells. After proliferation, these cells enlarge from the inside of the muscle outward, forming clusters of granulation tissue cells within the muscle cavity, which eventually develop into nodules. The formation of these nodules is dependent on the secretion of muscle cells by the nodular cells
Alpaca-CMExam	患者常有全身症状,如热病、痰热、腹痛、胸痛、胸 体痛、足痛等,常有厌氧滋阴、腹泻、腹痛、肢体痛 足痛等,病情急骤,严重者可出现腹痛、胸痛、足痛 肢体痛、头痛、热病、痰热、腹痛、	Rheumatoid arthritis's clinical manifestations include systemic symptoms and signs. Rheumatoid patients often experience systemic symptoms such as fever, phlegm-heat, abdominal pain, chest pain, limb pain, and foot pain. They may also experience anorexia, diarrhea, abdominal pain, limb pain, and foot pain. The condition can worsen rapidly, and in severe cases, there might be abdominal pain, chest pain, foot pain, limb pain, headache, fever, and phlegm-heat,
Vicuna-CMExam	类风湿关节炎的主要病理变化为类风湿关节炎的类型 及其发病程度。类风湿关节炎的病理变化主要包括: 茶风湿关节炎的类型及其发病程度。类风湿关节炎的 病理变化主要包括:1.类风湿关节炎的类型及其发病 程度:①类风湿关节炎的含性型:②类风湿关节炎的 酸性型:③类风湿关节炎的慢性	The main pathological changes in rheumatoid arthritis are the types and severity of rheumatoid arthritis. The pathological changes in rheumatoid arthritis mainly include: 1. Types and severity of rheumatoid arthritis: ① Acute type of rheumatoid arthritis; ② Late type of rheumatoid arthritis; ③ Chronic type of rheumatoid arthritis

Figure 8: A case study of LLMs' generated explanations.

A.4 Analysis of Model Generation Correctness

To assess the accuracy of model-generated explanations, we conducted a study using a randomly selected sample of 50 cases in which the Language Models (LLMs) correctly predicted the answers. Medical experts were then invited to manually verify the correctness of the explanations, focusing not only on the accuracy of the answer predictions but also on the quality of the accompanying explanations.

Our investigation revealed that despite the correct answer predictions by the models, certain samples exhibited errors in their corresponding explanations. These errors were categorized by the experts into three groups: explanations that were irrelevant, repeated, or inaccurate. The statistics presented in Figure 9 demonstrate that the number of samples with accurate explanations generated by the GPT models exceeded 45, accounting for over 90% of the total. However, it is important to note that both the ChatGLM and ChatGLM-CMExam models may produce some erroneous explanations, primarily consisting of inaccuracies and irrelevance. We have included examples of these incorrect explanations in Figure 10.

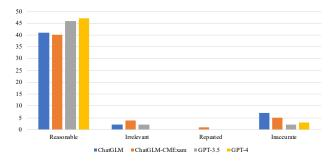


Figure 9: Correctness analysis.

A.5 Analysis of Few-Shot and Chain-of-Thought Prompts

In our research, we designed few-shot and chain-of-thought prompts for the answer prediction and reasoning tasks and conducted experiments on the GPT models. As shown in Table 13, our results demonstrate that while the use of few-shot or chain-of-thought prompts did not yield significant improvements in the prediction task, but there was a notable enhancement in the reasoning task.

Specifically, for the GPT-4 model, the utilization of few-shot prompts increased the BLUE-1 from 0.17 to 5.95, and the BLUE-4 from 0.06 to 2.25. Furthermore, incorporating chain-of-thought prompts further increased the BLUE-1 to 7.29. Similarly, positive effects were observed on the GPT-3.5 model, where few-shot prompts improved the BLUE-1 and BLUE-4 to 14.62 and 4.80, respectively. Additionally, the ROUGE-1, ROUGE-2, and ROUGE-L increased to 38.08, 18.35, and 18.37.

These improvements can be attributed to the fact that few-shot prompts provide examples that GPT models can reference when generating detailed explanations for each option during the reasoning process. Similarly, chain-of-thought prompts can achieve similar effects, aiding in the enhancement of model performance.

Table 13: Few-shot and chain-of-thought prompting experiment results of GPT models

Models	Prediction		Reasoning				
	ACC	f1	BLUE-1	BLUE-4	ROUGE-1	ROUGE-2	ROUGE-L
GPT-4	61.6%±0.1	61.7%±0.1	0.17±0.00	0.06±0.00	29.74±0.09	14.84±0.04	11.51±0.03
GPT-4_few-shot	62.0%±0.4	61.4%±0.5	5.95±0.12	2.25±0.07	37.24±0.35	19.23±0.26	17.24±0.07
GPT-4_cot	61.6%±0.9	61.4%±0.9	7.29±0.71	2.20±0.25	35.85±0.78	16.79±0.83	17.18±0.30
GPT-3.5	46.4%±0.0	46.2%±0.1	3.56±0.08	1.49±0.06	33.80±0.11	16.39±0.05	14.83±0.13
GPT-3.5_few-shot	45.3%±0.6	44.9%±0.6	14.62±0.16	4.80±0.06	38.08±0.44	18.35±0.16	18.37±0.29
GPT-3.5_cot	47.9%±0.7	47.7%±0.7	13.47±0.52	3.69±0.18	36.47±0.42	16.41±0.24	17.82±0.31

The extracellular pH increases	Inaccurate	Hybokalemia (D tue) leads to a decrease in extracellular potassium concentration, austing immedular potassium to move out of the cells. At the same time, ChatGLA-CMExam : extracellular hydrogen lons (H ⁺) move into the cells. leading to methodic alkalosis. In cases of hypokalemia, the extracellular potassium concentration decreases, resulting in a extracellular hydrogen lons (H ⁺) move into the cells. Ieading to methodic alkalosis. In cases of hypokalemia, the extracellular potassium concentration decreases, resulting in a Cannal brain injury (A Bale), large amount of pleural effusion (B Bale), larguesal decrease in extracellular pH, leading to methodic alkalosis (D tue). Cranial brain injury (A edema (C Bale), and metheal obstruction by a foreign body (E false) can all concent (C Bale), and tracheal obstruction by experiatory acidosis due to impaired ventilation and the consequent obstruction of a foreign body (E false) can all potentially lead to respiratory acidosis. CO2 elimination.	Hypokalemia (D causing intracellu extracellular hydr Cranial brain inju edema (C false), respiratory acidos CO2 elimination.	D	The causes of metabolic alkalosis are: A Cranil brain injury B Large amount of pleural effusion C Larygeal edema D Hypokalemia E. Tracheal obstruction by a foreign body
细胞外液pH升高	Inaccurate	低钾血症(D对)时因细胞外液K+浓度降低,引起细胞内K的细胞外转移,同 ChatGLM-CMExam. 时细胞外的 H间细胞内移动,可发生代谢性碱中毒。例脑损伤(入错)、大量 低钾血症时细胞外液钾浓度降低,细胞外液pH降低,导致代谢性碱中毒(D对)。颅脑损伤 脑腔系液(B铅)、喷头水肿(C铅)、异物堵塞气管(E铅)都可以使通气 (A铅)、大量胸腔系液(B铅)、喷头水肿(C铅)、异物堵塞气管(E铅)均可能导致代谢性酸 障碍而致的CO2排出变阻而引起呼吸性酸中毒。	低钾血症(D对 时细胞外的 H向 胸腔积液(B错 障碍而致的CO2	D	导致代谢性碱中毒的原因是: A 阿脑损伤 B 大量频度积液 C 晚头水肿 D 低得血症 E 异物堵塞气管
Repeated phenomena can be easily observed.	Repeated	This question examines the medications that are not covered under basic medical ChatCLA-CMExam : insurance. The option that is not covered under basic medical insurance is first: This question examines the establishment of the medical insurance drug list. The option that flavored preparations (Option P). According to the "Instrume is first: This question examines the establishment of the medical insurance drug list. The option that flavored preparations of the Scope of Basic Medical Insurance for Uban Employees," formulation of the medical insurance is furti-flavored preparations (Option E). The Administration of the Scope of Basic Medical Insurance for Uban Employees, "formulation of the medical insurance is furti-flavored preparations (Option E). The Administration and the following drugs are not covered under basic medical Scaratry Administration and it is divided into two erropeonsibility of the National Healthcare Article 4 states that the following drugs are not covered under basic medical Scaratry Administration and it is divided into two erropeonsibility of the National Healthcare Article 4 states that are based as medicine, dictic (where) finities non-clinically necessary drugs. Clinically necessary drugs refer to drugs that meter one of the animal and animal organ products that can be used as medicine (heic) (where) finities non-clinically necessary drugs of ($0, 0, 0, 0, 0, 0, 0, 0, 0, 0, 0, 0, 0, 0$	This question ex- insurance. The c- flavored prepara Administration - Article 4 states insurance: (1) L animal and anim (3) Various win herbal tea pills; emergency, and fund as suplused	E	The options that are not covered under basic medical insurance for medication are: A. Chinese herbal medicine B. Chinese herbal tea pills C. Traditional Chinese patent medicine D. Blood products (special indications) E. Fruit-flavored preparations
轻易可见重复现象	Repeated	本總考查不能纳入基本医疗保险用药范围。不能纳入基本医疗保险用药范围 本總考查的是医保药品目录制定。不能纳入基本医疗保险用药范围的是果味制剂E201	本應考查不能夠 的是果味制剂(四条规定,以下 补作用的药品; (三)用中药本 剂、口服泡腾剂 %外);(六)	Е	不能夠入基本医疗保险用药范围的是: A 中药材 B 中药饮片 C 中成药 D 血液测品(特殊适应症) E 果味耐剂
The explanation of the effect of MRI is irrelevant.	Irrelevant	The patient had a history of headaches, nausen, and vomiting two weeks ago, accompanied by low-grade fever and unresponsiveness (manifested as reduced speech and psychomotor inhibition). Examination revealed increased muscle tone in CHATGLM : the lower limbs and positive Babinski sign on the right side. The EEG slowed Based on the patient's symptoms and examination results, the preferred diagnostic method is diffuse delta waves predominant in the fontal and cervical regions, with occasional brain MRI can provide visualization of brain morphology and function, making it spike wave discharges. Therefore, the diagnostic inspective disorder due to viral particularly useful when interpreting EEG results. Additionally, brain MRI can here we discharges and T2. hyperinters brain method is losions. Compared to relabilitation purposes. CIT, MRI is more accurate in identifying early changes (B false) and can guide appropriate treatment.		go, she twice, twice, eness to without distions, creased ski sign Diffuse ervical A ges. The	years old Haff a month ag headaches, mausa, voniting ly low-grade fever, unresponsav She stared blankly, stayed in bed and had two episodes of course : Blood pressure 14090 mmHg, it in the lower limbs, positive Baby, predominant in the forntal and predominant in the forntal and production explained by the forntal grandic method is: 1 diogram (ECC) miai fluid analysis festing
对MRI作用的解释无关	Irrelevant)前头痛,恶心,呕吐2次,伴低热,问话不答、独自发呆(表现为 精神运动性抑制症状),症体,下肢肌张力增筋,右侧巴氏症阻 CHATCI Mi 3:奶菜性态或比预为生,有理文性气波发成,故诊断为现有非值,根据有人的症状和查体结果,首选检查方法是脑MRI。脑MRI可以显示脑组织的形态 胸碎得。应首选脑MRI(A对),MRI可发现TI低信号、T2渐信号脑 和功能,特别是在处理脑电图结果时非常看用。此外,脑MRI还可以帮助我们确定头 与CT比较,更能准确我出发病初期的变化(B错),从而对症下 痛和恶心的原因,这对于治疗和康复非常重要。	该患者半月前头痛, 言语减少,精神运产 性,随电图:药处吗。 炎历效精神碗。 炎质频精弛,近 实质病灶,与CT比 药。	件	女、40岁。半月前头痛、恶心、呕吐2次、伴低热、 问话不容。如此边呆。防天石。 抽描2次。常体、 血压 (4090mmilg: 下度如张力增高, 右侧巴氏征 (+)、脑电器: 索速性3波以额颈为主, 有阵发性 名璇双沉、首选的检查方法是。 和脑MRI 日选的检查方法是。 D脑脊液 E 智能测试
n Expert analysis	Error classification	Explanation Model-generated explanation	ver	Answer	Question

Figure 10: Examples of incorrect model-generated explanation.

A.6 Data statistics

Questions in CMExam have a median length of 17 (Q1: 12, Q3: 32). Regarding solution explanations, the median length is 146 tokens (Q1: 69, Q3: 247). Table 14 shows more basic statistics of CMExam,

Table 14: Basic statistics of CMExam. Q: questions; E: explanations; Q1/3: the first/ third quantile.

Statistics of ChillAa	$\mathbf{n} \in \mathbf{X}$	ons, E. expi	α	instance mist
	Train	Dev	Test	Total
Question #	54,497	6,811	6,811	68,119
Vocab	4,545	3,620	3,599	4,629
Max Q tokens	676	500	585	676
Max E tokens	2,999	2,678	2,680	2,999
Avg Q tokens	29.78	30.07	32.63	30.83
Avg E tokens	186.24	188.95	201.44	192.21
Median (Q1, Q3) Q tokens	17 (12, 32)	18 (12, 32)	18 (12, 37)	18 (12, 32)
Median (Q1, Q3) E tokens	146 (69, 246)	143 (65, 247)	158 (80, 263)	146 (69, 247)

A.7 Guidelines for Expert-Annotation

During the annotation phase, we invited one expert physician from the Second Affiliated Hospital of Zhejiang University and one senior doctoral student from Zhejiang University School of Medicine to carry out the annotations. The expert physician has over two years of clinical experience. The annotation guidelines have the following sections:

- 1. Comprehensive Question Understanding: Prior to initiating the annotation process, meticulously comprehend the medical question, ensuring a holistic grasp of its context and significance.
- 2. Subject Categorization: Identify the precise subject or medical field that the question pertains to, such as cardiology, pediatrics, or pathology.
- 3. Principal Symptoms or Medical Conditions: Ascertain and pinpoint the primary symptoms or medical conditions expounded in the question.
- 4. Examination of Pertinent Factors: Scrutinize the question for any associated factors that might be present, including the severity of the ailment, its etiology, and patient history given in the question.
- 5. Examination of Pertinent Factors: Scrutinize the question for any associated factors that might be present, including the severity of the ailment, its etiology, and patient history given in the question.
- 6. Appropriate Classification System Usage: Use the accurate classification system for annotation in alignment with the determined subject and symptoms. Suitable systems could encompass the 11th revision of the International Classification of Diseases (ICD-11), the Directory of Medical Institution Diagnostic and Therapeutic Categories (DMIDTC), and others.
- 7. Addressing Multiple Annotations: In scenarios where the question encompasses multiple symptoms or medical conditions, opt for the most related classification for annotation.
- 8. Ensuring High-Quality Annotations: Adhere to the guidelines and definitions within the chosen classification system. This diligence helps avert subjectivity and ambiguity, fostering precision in the annotations.
- 9. Navigating Queries and Uncertainties: Should any doubts or uncertainties emerge during the annotation process, consult the official documents and glossaries of the chosen classification system. Engaging in discussions with professionals is also advised to achieve clarity.
- 10. Resolving Discrepancies: When disagreements emerge between annotators, a collaborative discussion shall be initiated. The objective is to reach a consensus and unify the annotation decision.

A.8 Prompt strategies for Pre-Annotation

During the experimental process, we indeed tried different prompts to enable GPT to better understand and complete the annotation task. The specific strategies were as follows:

- 1. Without ICD-11 Category Instructions: We did not provide detailed ICD-11 category information as instruction but directly supplied the question information and asked GPT to respond. Under this setup, a significant portion of the categories returned by GPT did not strictly belong to ICD-11 classifications, yielding unsatisfactory results.
- 2. Batch Processing for Cost Efficiency: Initially, we concatenated multiple questions and, through a single dialogue, had GPT return annotations for multiple questions. Under this setup, expert validation showed that the accuracy of GPT's annotations was relatively low.
- 3. Consistency in Formatting: When no format guidance was given, GPT's return format was inconsistent, resulting in a higher parsing cost. Hence, after multiple trials, we eventually opted for more rigorous format guidance.

Our annotation process was carried out in two stages: First, GPT conducted an initial round of pre-annotation. Subsequently, we invited an expert physician from the Second Affiliated Hospital of Zhejiang University and a doctoral student from Zhejiang University School of Medicine to annotate. The expert physician had over two years of clinical experience. In instances where there were disagreements in annotations, both annotators would discuss and eventually arrive at a consensus.