Revisiting Lorentz invariance violation from GRB 221009A

Hao Li^{1,*} and Bo-Qiang Ma^{1,2,3,†}

¹School of Physics, Peking University, Beijing 100871, China

²Center for High Energy Physics, Peking University, Beijing 100871, China

³Collaborative Innovation Center of Quantum Matter, Beijing, China

As a potential consequence of Lorentz invariance violation (LIV), threshold anomalies open a window to study LIV. Recently the Large High Altitude Air Shower Observatory (LHAASO) reported that more than 5000 photons from GRB 221009A have been observed with energies above 500 GeV and up to 18 TeV. In the literature, it is suggested that this observation may have tension with the standard model result because extragalactic background light (EBL) can prevent photons around 18 TeV from reaching the earth and that LIV induced threshold anomalies might be able to explain the observation. In this work we further study this proposal with more detailed numerical calculation for different LIV scales and redshifts of the sources. We find that GRB 221009A is a rather unique opportunity to search LIV, and a LIV scale $E_{\text{LIV}} \lesssim E_{\text{Planck}} \approx 1.22 \times 10^{19}$ GeV is feasible to the observation of GRB 221009A on 9 October, 2022.

I. INTRODUCTION

Lorentz symmetry, one of the cornerstones of modern physics, although having been proven to be satisfied to very high accuracy, is continuously challenged after the proposal of searching for Lorentz invariance violation (LIV) through high energy photons from astrophysical objects such as gamma-ray bursts about thirty years ago [1, 2]. There are several constructions of theories of quantum gravity (QG) suggesting some LIV phenomena as the low-energy remnants of QG effects at the Planck scale $E_{\text{Planck}} \approx 1.22 \times 10^{19} \text{ GeV} [1, 3-18]$. Since its tight relationship to our understanding of QG, pursuing the evidence of LIV or falsifying the proposal of the existence of LIV is becoming more important and urgent.

Recently a unique opportunity to search LIV appears: the extraordinarily bright gamma-ray burst (GRB) GRB 221009A [19-25] located at redshift z = 0.1505 [26, 27] was observed in the energy range from 500 GeV to about 18 TeV by the Large High Altitude Air Shower Observatory (LHAASO), with more than 5000 photons recorded [28]. However this result seems to be an alarm that we may need new physics to interpret it since we expect that photons around 18 TeV are unlikely observable due to the attenuation of extragalactic background light (EBL) [29]. It immediately triggered the studies of whether LIV could come to the rescue [30-33]. The key point roots in the possibility of LIV induced threshold anomalies, which influence the attenuation behaviours of such energetic photons in the universe so that the excess beyond the standard results based on Lorentz invariant theories is allowed. In other words, energetic photons, which should be absorbed by background light in the universe and thus can hardly be observed now have more chances to reach the earth as a consequence of LIV induced threshold anomalies. Of course it should be

pointed out that observing the excess of high energy photons cannot be a conclusive evidence for LIV, since there exist other explanations. Indeed, in the literature, several suggestions concerning non-standard mechanisms similar to LIV are widely discussed, including utilizing axionlike particles (ALPs) [31, 34–38] and heavy/sterile neutrinos [39–43] to understand the observations. Meanwhile it is also argued that even within the framework of standard physics, room for understanding the observations of LHAASO exists and one possibility is that the above 10 TeV photons observed by LHAASO are basically secondaries produced by interactions of ultra-high-energy cosmic rays (UHECRs) on their path to Earth [44–46]. At present none of these options is ruled out, and we would like to discuss this topic in more detail in Sec. IV. Nevertheless there remains room for LIV as a candidate for understanding the unusual observations of around 18 TeV photons from GRB 221009A¹. Therefore, in this work we provide more details of understanding the observations of GRB 221009A using LIV and hope that this work will serve as a preparation and a starting point for future studies. In the following, at first, we introduce the basic background of this kind of anomalies and its impact on photon attenuation by the background light in the universe. As for the photons reported by LHAASO, it is sufficient to only consider the background light component dubbed extragalactic background light (EBL), other sources like cosmic microwave background (CMB) would not be taken into consideration in this work.

II. THEORETICAL BACKGROUND

In this section, we briefly introduce the theoretical backgrounds for the analyses of this work, including

^{*} haolee@pku.edu.cn

[†] mabq@pku.edu.cn

¹ At present we can not exclude the possibility that these around 18 TeV photons are not from GRB 221009A, and we hope in the future LHAASO will provide more information on the correlation of the 18 TeV photon event with GRB 221009A.

threshold anomalies in LIV and EBL attenuation of high energy photons in special relativity (SR) and in the LIV framework. More details about LIV can be found in the reviews [47–49] and references therein. For EBL one can refer to Refs. [50, 51] and references therein.

A. Modified dispersion relations and threshold anomalies in LIV

An intensively studied feature of LIV is the modified dispersion relations (MDRs) that differ from the SR ones by terms depending on the ratio (E/E_{Planck}) , where Erepresents the particle energy. For photons, one can adopt a model-independent form of the MDR to the leading order of $(E/E_{\text{Planck}})^2$:

$$E^{2} = p^{2} \left(1 - s \left(\frac{p}{E_{\text{LIV},n}} \right)^{n} \right), \qquad (1)$$

where $s = \pm 1$ represents the possible helicity dependence, $n = 1, 2, 3, \ldots$, and $E_{\text{LIV},n}$, the scale of the onset of LIV, is of or close to the order of the magnitude of E_{Planck} . It is clear from Eq. (1) that if s = +1, the LIV term plays the role of an effective (running) mass, and if s = -1 photons maybe superluminal but could decay rapidly through the process $\gamma \to e^- e^+$ [52], so we only focus on the subluminal case s = +1. If we further assume that the energy-momentum conservation law still holds, then the threshold of a process in which photons take part could be anomalous [53-55]. Indeed, let us consider two photons with four momenta $p_1 = (E, 0, 0, p)$, where E and p obey Eq. (1), and $p_2 = (\varepsilon_b, 0, 0, -\varepsilon_b)$ respectively, and we may imagine that the photon with p_1 is the high energy one from GRB, while p_2 is from EBL thus $\varepsilon_h \ll E$ and we can neglect the LIV of this photon. This two photons may produce an electron and a positron, then the ordinary energy-momentum conservation law states that:

$$4m_e^2 = (p_1 + p_2)^2, (2)$$

and it is noteworthy that we do not add LIV terms for electrons (or positrons) for both experimental and theoretical considerations [see 8, 9, 56, for example]. It is straight forward to show that Eq. (2) leads to [55]

$$\xi_n = \frac{4\varepsilon_b}{p^{n-1}} - \frac{4m_e^2}{p^n}, \text{ for } p > 0, \qquad (3)$$

to the leading order, where $\xi_n^{-1} := E_{\text{LIV},n}^n$ for convenience. One can easily verify Eq. (3) by restoring the SR threshold for photons by setting $\xi_n = +\infty$, obtaining

$$E_{\rm th}^{\rm SR} = \frac{m_e^2}{\varepsilon_b},\tag{4}$$

with which we could calculate the typical scales for CMB attenuation and EBL attenuation as about 411 TeV and 261 GeV respectively [29, 55], and it is obvious that our focus on EBL is reasonable from these results. There exist many analyses about Eq. (3) in the literature [53–55], and for this work we concentrate on the n = 1 case so that we rewrite $\xi = \xi_1$. The relevant results utilized in this work then are summarized as follows [55]:

- **Case I:** If $\xi > \xi_c := 16 \times \varepsilon_b^3/(27m_e^4)$, subluminal photons cannot be absorbed by background photons with energy ε_b because that the process $\gamma\gamma \to e^-e^+$ is forbidden kinematically.
- **Case II:** If $0 < \xi < \xi_c$, a subluminal photon can be absorbed only when its energy falls into a certain closed interval with its lower bound greater than $E_{\rm th}$. There is also an upper threshold and the ε_b background is again transparent to photons with energy exceeding this upper threshold.

Of course a non- π angle θ between the two photons involed in the process can raise the threshold, but the reactions are still suppressed because the pair-production process with certain permissible configurations in the standard case are not allowed to occur due to LIV, and therefore we may find excesses in the spectra of GRB photons. This picture provides the starting point of threshold anomaly studies including this work.

B. EBL attenuation without and with LIV

The distribution of EBL still needs to be constrained further, however we adopt a plausible model [50] which possesses most of the common properties of existing models, and extension to other models is straightforward.

For very high energy photons, there are two major processes that contribute to the absorption by background light: the pair-production process $\gamma\gamma \rightarrow e^-e^+$ and the double pair-production process $\gamma\gamma \rightarrow e^-e^-e^+e^+$ [57]. The process dominating the attenuation of 500 GeV to 18 TeV photons is the first one, i.e., the pair-production process [57]. For the pair-production process, the crosssection is readily obtained from quantum electrodynamics (QED) [58, 59]:

$$\sigma_{\gamma\gamma}(\beta_0) = \frac{3\sigma_T}{16} (1 - \beta_0^2) \\ \times \left[2\beta_0(\beta_0^2 - 2) + (3 - \beta_0^4) \ln \frac{1 + \beta_0}{1 - \beta_0} \right], (5)$$

where σ_T is the Thomson cross-section, and

$$\beta_0 = \sqrt{1 - \frac{2m_e^2}{E\varepsilon} \frac{1}{1-\mu}},\tag{6}$$

with $\cos \theta$ defined to be μ . As for this work, the energies in Eq. (6) are the present-day measurements of a GRB

² For our purpose, it suffices to study only the leading order LIV deviation of the MDR, while the complete knowledge of the MDR is not quite clear in general, except for those in the doubly special relativity (DSR) models [14–18].

photon and an EBL photon. It is also worth noting that Eq. (6) automatically manifests the threshold by ensuring β belonging to the real number field \mathbb{R} :

$$E \ge \frac{m_e^2}{\varepsilon} \frac{2}{1 - \cos\theta},\tag{7}$$

To use the cross-section (5) in the calculation of EBL

τ

attenuation, we should further take into consideration the expansion of the universe, and hence E and ε should be multiplied by (1 + z). Thus for convenience we define

$$\beta(E, z, \varepsilon, \mu) = \sqrt{1 - \frac{2m_e^2}{E\varepsilon} \frac{1}{1 - \mu} \left(\frac{1}{1 + z}\right)^2}, \quad (8)$$

and clearly $\beta_0 = \beta(E, 0, \varepsilon, \mu)$. With this cross-section we can calculate the optical depth³:

$$\tau_{\gamma\gamma}(E,z) = \int_0^z \mathrm{d}z' \frac{\partial l}{\partial z'}(z') \int_0^\infty \mathrm{d}\varepsilon \frac{\partial n}{\partial \varepsilon}(\varepsilon,z') \int_{-1}^1 \mathrm{d}\mu \frac{1-\mu}{2} \sigma_{\gamma\gamma} \left[\beta(E,z',\varepsilon,\mu)\right],\tag{9}$$

where $\partial n(\varepsilon, z')/\partial \varepsilon$ is the number density of EBL photons of energy ε at redshift z', and

$$\frac{\partial l}{\partial z'} = \frac{1}{H_0} \frac{1}{1+z'} \frac{1}{\sqrt{\Omega_\Lambda + \Omega_M (1+z')^3}},\qquad(10)$$

is obtained from the Friedmann-Robertson-Walker cosmology with the Hubble constant $H_0 = 70 \text{ kms}^{-1} \text{Mpc}^{-1}$ as well as the cosmological parameters $\Omega_{\Lambda} = 0.7$ and $\Omega_M = 0.3$. Then the intrinsic and observed fluxes (represented by F_{int} and F_{obs} respectively) can be related by

$$F_{\rm obs} = F_{\rm int} \times e^{-\tau_{\gamma\gamma}}.$$
 (11)

However, once LIV takes effect in the pair-production process, the modified optical depth $\tau_{\rm LIV}$ may be different from $\tau_{\gamma\gamma}$. The deviation is at least two-fold. First, the topic of this work, the threshold anomaly of the pairproduction process (3), makes the integration over ε in Eq. (9) change [60, 61], i.e., the phase space of particle kinematics in the LIV case is different from that in the standard SR case. Second, it is natural that one assumes that the functional form of the cross-section of the pair-production process, $\sigma_{\gamma\gamma}$, gets modified for reasons like extra terms in the corresponding Lagrangian. We do not have enough knowledge of the modified cross-section since this needs the complete understanding of the LIV dynamics, but we can expect that at least in the low energy limit:

$$\sigma_{\gamma\gamma}^{\text{LIV}}(E,\dots) = \sigma_{\gamma\gamma}(E,\dots) \\ \times \left(1 + \vartheta \left(\frac{E}{E_{\text{LIV}}}\right) + \dots\right), \quad (12)$$

where ϑ is a constant. Of course, there may exist other kinds of corrections to the calculation of τ_{LIV} , such as the modification of the cosmological model (the function $\partial l/\partial z'$) and the understanding of the EBL (the density $n_{\varepsilon} := \partial n/\partial \varepsilon$). In the following we first focus on the first element, i.e. the threshold anomaly of the pairproduction process, while in Sec. IV we briefly go back to the second element and discuss the possible effects. Other sources of corrections $(\partial l/\partial z' \text{ and } n_{\varepsilon})$ are left for future studies.

III. ANALYSES

In this section we perform the analyses of photon attenuation for photons of GRB 221009A observed by LHAASO [28], and meanwhile we extend our analyses into other cases: a GRB at z = 0.5 which is the typical distance of a short burst, and a GRB at z = 2.15that is the typical redshift of a long burst. To make the numerical calculation feasible, we need the information of n_{ε} and the exact form of $\sigma_{\gamma\gamma}^{\text{LIV}}$. In this work we only adopt the EBL model n_{ε} of Domínguez *et al.* [50]. Indeed replacement with other models is quite straightforward, and the difference in the results is supposed to be mild, since the adopted model captures the major features of existing EBL models already. However to know the exact form of $\sigma_{\gamma\gamma}^{\text{LIV}}$ we should understand the LIV dynamics, which is still lacking. Alternatively in the calculation of the LIV cases we assume that $\sigma_{\gamma\gamma}^{\text{LIV}} = \sigma_{\gamma\gamma}$, and only consider the LIV effects brought by the change in the threshold. The possible consequence of the modification of the cross-section is discussed in Sec. IV.

A. GRB 221009A

GRB 221009A is located at z = 0.1505 [26, 27], therefore we first draw the $E \cdot e^{-\tau}$ plot of z = 0.1505 in Fig. 1 with different LIV scales utilizing **ebltable** [62]. The vertical axis of this figure can also be understood as the survival probability of photons from the GRB after being absorbed by EBL. In the figure we choose the LIV scale

³ The integration over energy is understood to be performed above the threshold.

 $E_{\rm LIV}$ to be $3.6 \times 10^{17}~{\rm GeV} = 0.03 \times E_{\rm Planck}$ 4, $E_{\rm Planck}/10,$ E_{Planck} , $10 \times E_{\text{Planck}}$, and the non-LIV case which can also be considered as $E_{\text{LIV}} = +\infty$. From Fig. 1 we can immediately infer some useful information. First, from 500 GeV to around 10 TeV, the effects of different LIV scales are not distinguishable enough from the standard case. Second, if $E_{\rm LIV} \gtrsim 10 \times E_{\rm Planck}$, the LIV effect is not remarkable for z = 0.1505. Third, we can conclude that so long as $E_{\rm LIV} \lesssim E_{\rm Planck}$ the LIV effects become dramatic enough. However we should point out that as we can see from Fig. 1 that for the LIV scales we choose, $e^{-\tau}$ tends to one eventually, this is mainly because that the pair production process would be dramatically reduced or even forbidden due to the threshold anomalies, thus $e^{-\tau}$ tends to raise at higher energy beyond the threshold of the incident photon, and $e^{-\tau}$ then tends to approach one earlier for smaller LIV cases as the energy increases.

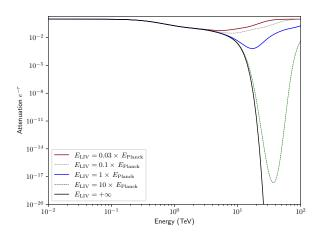


FIG. 1. The EBL attenuation of z = 0.1505 with different LIV scales E_{LIV} [50, 62].

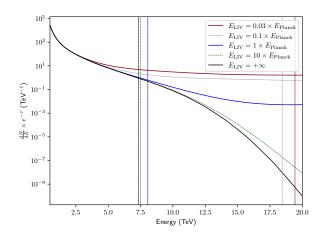


FIG. 2. The hypothetical spectrum of GRB 221009A after EBL attenuation with different LIV scales.

Next we combine the observation of GRB 221009A reported by LHAASO [28] and the EBL attenuation results in Fig. 1 and calculate the potential effects of LIV numerically. To do this, we first assume that the number density spectrum of GRB 221009A can be written as

$$\frac{\mathrm{d}N}{\mathrm{d}E} = A_0 \times E^{-\alpha},\tag{13}$$

where the spectrum index α is chosen to be 2.5 in this work ⁵, and A_0 is a constant to be normalized case by case. The spectrum (13) we adopted is only assumed to be valid from 500 GeV to 20 TeV ⁶, which is the energy range observed by LHAASO [28]. Recalling that LHAASO observed more than 5000 photons⁷ from 500 GeV to 18(20) TeV, we thus normalize the constant A_0 by the following strategy: multiplying dN/dE by $e^{-\tau}$ first, where τ is either $\tau_{\gamma\gamma}$ or $\tau_{\rm LIV}$ with the listed LIV scales, we then perform the integration below and equate the result to 5000,

$$\int_{500 \text{ GeV}}^{20 \text{ TeV}} \mathrm{d}E \frac{\mathrm{d}N}{\mathrm{d}E}(E) e^{-\tau(E,z=0.1505)} = 5000, \qquad (14)$$

 6 The upper limit of the energy range we choose is not 18 TeV since we take into consideration the uncertainty in the energy reconstruction of LHAASO.

 $^{^4}$ This is a phenomenological suggestion as a lower bound for LIV [63–73] which we list for comparison here.

⁵ We choose $\alpha = 2.5$ in this work, while other reasonable values are possible. Indeed LHAASO reported the time-dependent spectrum index for the energy band from ~ 200 GeV to ~ 7 TeV in Ref. [74], according to which one can obtain the time-averaged index as $2.41^{+0.14}_{-0.13}$, consistent with our choice of 2.5, especially when we take into account that if we extend the spectrum above 10 TeV, α is expected to be larger than that of a lower energy band. On the other hand, changing the value of α would not affect the results of this work (at least qualitatively) as long as the value is proper [75], thus choosing 2.5 as a representative value of the index will not invalidate the analysis hereafter.

 $^{^7}$ From now on we assume that there are 5000 photons observed in total.

from which we can determine A_0 . With A_0 determined for each case, we draw the spectra in Fig. 2. Just as we can see from Fig. 1, the larger the LIV scale is, the less the difference between the standard case and the LIV case. To explain the observation of 18 TeV photons observed by LHAASO, we solve the following equation:

$$\int_{E_{\text{low}}}^{20 \text{ TeV}} \mathrm{d}E \frac{\mathrm{d}N}{\mathrm{d}E} e^{-\tau(E,z)} = 1 \text{ (or } 10^{-6}) \tag{15}$$

for different LIV scales (including the standard case), where E_{low} is the variable to be determined. For clarity some remarks are in order. The left hand side of Eq. (15) represents the *predicted* observed number of photons from GRB 221009A in the energy range from $E_{\rm low}$ to 20 TeV; the right hand side represents the photon number chosen to be the threshold signaling possible excesses. The choices of the threshold number are based on the following consideration: the choice of 1 is straightforward since for LHAASO to observe photons, at least one event is expected to reach the observatory, however the resulting E_{low} is merely an estimate because of the uncertainties from, for example, the distribution of EBL, and as an alternative we also consider a stricter threshold of 10^{-6} . If we solve Eq. (15) and obtain the value of E_{low} , we then can compare it with 18 TeV. Since the spectrum drops fast as the energy increases, the situation of $E_{\rm low} \ll 18$ TeV clearly means that there is hardly any photon of around 18 TeV, leading to the conclusion that at lease we need to take into consideration the possibility of the existence of excesses. The results of choosing 1 could serve as an alarm for the possible excess, while by choosing 10^{-6} not only can we diminish the influence of uncertainties, we might obtain a stronger signal We also calculate the E_{low} for observing of excesses. 10 photons without LIV following the same logic, and the result reads ~ 4.67 TeV. We think that this number could be taken as a rough estimate of the lower limit of the realistic energies of the top 10 energetic photons.

The results for observing one photon are listed in Tab. I. From this table we can see that when $E_{\rm LIV} = \infty$, above 7.34 TeV we could observe one photon at least. In Fig. 2 we show this results schematically. In this figure, we also show the results in Tab. I by vertical lines. As we can see, in the standard case, observing one photon around 18 TeV seems to be unlikely, while with a proper LIV scale this is permissible. Indeed to observe more than 10^{-6} photon with $E_{\text{LIV}} = \infty$, *i.e.*, within the framework of standard physics, we need $E_{\text{low}} \leq 16.3 \text{ TeV}$. However this may contradict the report of observing around 18 TeV photons by LHAASO, and to observe at least one photon around 18 TeV, new physics, or a smaller index $\alpha < 2.5$, or observed photon numbers more than 5000 is required. In summary, the LHAASO result suggests the necessity to consider novel mechanisms to explain it, and LIV is a feasible candidate from our numerical results.

TABLE I. $E_{\rm low}$ for observing one photon from GRB 221009A with different LIV scales.

$E_{\rm low}$ for observing one photon (TeV)
19.4
18.4
8.06
7.51
7.34

B. General gamma-ray bursts

The above result indicates the possibility of LIV with the observation of GRB 221009A, and in the following we discuss what we could learn from this for general GRBs, including short bursts and long bursts. Some preparations are needed in order to ensure the comparability. First, we choose the GRBs with the *best guess* values of the redshifts. To be specific, we assign z = 0.5 for a typical short burst, while z = 2.15 for a typical long burst [76]. Second, we let the spectrum adopted hereafter be the same as the one in Eq. (13), just like we put the same source to different locations in the universe. However the energy range we aim to observe should be modified since we want to fix as many variables as possible. Indeed, the energy range 500 GeV to 20 TeV corresponds to 575.25 GeV to 23.01 TeV at the source of GRB 221009A, as the observed energy $E_{\rm obs}$ is related to the intrinsic one E_{int} by

$$E_{\rm int} = E_{\rm obs} \times (1+z). \tag{16}$$

We thus restrict ourselves to only analyze the corresponding energy ranges 383.5 GeV to 15.34 TeV and 182.6 GeV to 7.305 TeV for short bursts and long bursts respectively. Third, let us assume that the GRB emits photons in an isotropic way, since the effective area of the observatory is fixed and the sources are identical, we have to consider the influence of distance. As a consequence, photon numbers should be approximately multiplied by $(622.1 \text{ Mpc}/1888.6 \text{ Mpc})^2 \approx 0.109$ and $(622.1 \text{ Mpc}/5388.4 \text{ Mpc})^2 \approx 0.013$ respectively⁸.

Before analyzing GRBs with the *best guess* redshift values, we first perform a more general discussion: we still fix the same conditions aforementioned, while now we let the redshift z be a variable, and study above which energy we can observe one photon after EBL attenuation in the standard case by doing integration and solving the equation similar to Eq. 15 with the upper limit fixed but lower limit changing. The result is shown in Fig. 3 with the error estimated to be 20%. From this figure, for example, we can see that if we observe a photon above

⁸ The corresponding distances of z = 0.1505, 0.5, 2.15 are calculated with the program at https://www.astro.ucla.edu/ ~wright/CosmoCalc.html, see also Ref. [77].

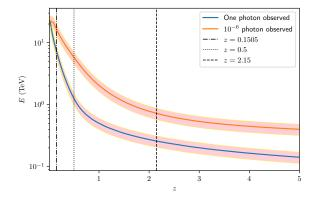


FIG. 3. The lowest energies we can observe one photon (and 10^{-6} photon) in the corresponding energy band from the same source as GRB 221009A at different redshifts.

1 TeV from a GRB at z = 1, then it could be considered as a starting point to seek for signal of LIV or other possibilities beyond the standard model.

In summary, we extend the energy band to the corresponding ones for short and long bursts, then do integration as in Eqs. (14) and (15) for different LIV scales. Finally we multiply the results by 0.109 and 0.013 respectively. As we will see, the result shows the uniqueness of GRB 221009A.

1. General short bursts

In Fig. 4, we present the $E \cdot e^{-\tau}$ curves (produced by ebltable [62]) for different LIV scales and the standard case as those in Fig. 1, with the redshift set to be the *best* guess value z = 0.5. In this case we focus on the energy band 383.5 GeV to 15.34 TeV, and it is shown in Fig. 4 that this band is affected by LIV as well, but the effects are relatively small compared to those in Fig. 1. Fig. 5 shows the spectra in this case. In the standard case, to observe one photon we have $E_{\text{low}} \approx 1.25$ TeV (the vertical line in Fig. 5) and to observe 10^{-6} photon we have $E_{\text{low}} \approx 5.76$ TeV. However, the corresponding LIV results are close to the above results, as can be seen from the vertical lines in Fig. 5. This implies that it is hard to distinguish between different cases due to experimental uncertainties. We will discuss this problem later.

2. General long bursts

Similarly, using **ebltable** [62] we draw the $E \cdot e^{-\tau}$ diagram for a long GRB with z = 2.15 in Fig. 6, from which we can see that even LIV is taken into consideration, the LIV effects are still too small to be distinguished between different cases, recalling that we focus on the energy band from 182.6 GeV to 7.305 GeV. In

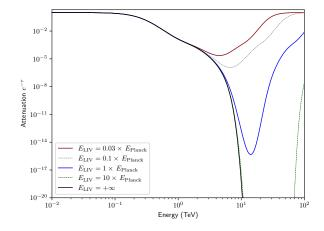


FIG. 4. The EBL attenuation of z = 0.5 with different LIV scales E_{LIV} [50, 62]

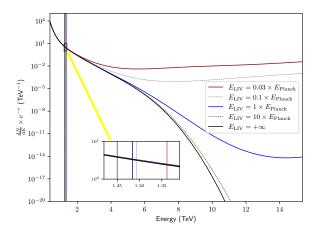


FIG. 5. The hypothetical spectrum of a short GRB at z = 0.5 after EBL attenuation with different LIV scales.

fact, in Fig. 7 we present the numerical results. To observe one photon in the standard case, we have to require $E_{\rm low} \geq 258$ GeV, while for 10^{-6} photon to be observed, $E_{\rm low} \geq 720$ GeV. Like the observation in the analysis for general short bursts, $E_{\rm low}$ for observing one (or 10^{-6}) photon in each LIV case is not distinguishable enough from the standard case. In other words, with the linear LIV term, a LIV scale E_{LIV} , which should have obvious indications in other approaches to LIV such as the study of time of light flight, is essential to make the standard case and LIV case distinguishable. However this contradicts with the present phenomenological results of LIV. Indeed from Fig. 7 we may understand this problem easily. As we can see, the spectra in Fig. 7 all drop rapidly as the energy increase, so almost all photons fall into a narrow region from 182.6 GeV to about 300 GeV. Then a mild change in E_{low} results in a dramatic change in the photon number, so the results for different cases are not distinguishable considering the experimental uncertainties of observatories. This fact is intriguing since this provides an approach to distinguish between LIV and other novel mechanisms such as axion-like particles. This is because if there exists photon number excess and meanwhile E_{low} for observation is obviously larger than that for the standard case, then both standard model and LIV are unlikely to be able to explain such observation. So LIV is likely insensible to long GRBs and alternative interpretations should be sought.

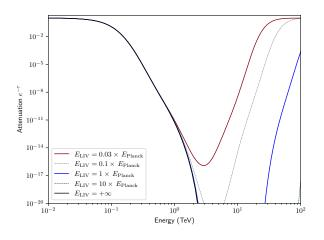


FIG. 6. The EBL attenuation of z = 2.15 with different LIV scales E_{LIV} [50, 62]

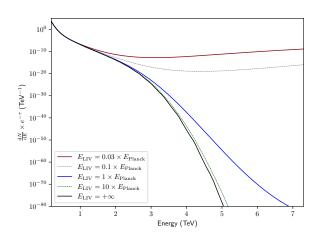


FIG. 7. The hypothetical spectrum of a long GRB at z = 2.15 after EBL attenuation with different LIV scales.

Furthermore, the uniqueness of GRB 221009A for LIV and possibly other new physics proposals is clear from the analyses of general short and long bursts. We find that for a reasonable LIV scale, there is less chance that we can distinguish excess caused by LIV from the background or the standard results. Nevertheless, this observation suggests that we can focus more on sources like GRB 221009A, with a relatively small redshift and very high energy messengers (photons, neutrinos and electrons *etc.*), since this kind of objects is very unique for our studies of LIV and other new physics speculations. We expect that with observatories such as LHAASO [78–80] and the Cherenkov Telescope Array (CTA) [81–84], more data will be available in the future.

IV. DISCUSSIONS

In this work we re-analyzed the possibility of (linear) Lorentz invariance violation (LIV) for photons as an explanation of the observation of very high energy photons from GRB 221009A reported by the Large High Altitude Air Shower Observatory (LHAASO) [28]. We also discussed if a gamma-ray burst (GRB) the same as GRB 221009A is located at z = 0.5 or z = 2.15, the best guess value of the redshifts of short bursts or long bursts respectively [76], to what extend our future observation can be influenced after fixing other conditions as possible. We find that for GRB 221009A itself, a (linear) LIV scale $E_{\rm LIV} \lesssim E_{\rm Planck}$ seems to be permissible with the observation by LHAASO. While for a typical short or long burst, such a LIV scale is not enough and a mildly lower scale is sensible for short bursts but we may not be able to observe very high energy photons from distant GRBs even LIV for photons does exist. This shows the uniqueness of GRB 221009A, while we expect that observatories such as LHAASO and the Cherenkov Telescope Array (CTA) will provide more data of sources similar to GRB 221009A, and then we can perform more detailed analyses of LIV.

Meanwhile, it is noteworthy that although LIV seems to be a candidate to render the observation of GRB 221009A reasonable, there are also other choices, as we mentioned in Sec. I. For these non-standard mechanisms, other phenomenological results are needed. For example, if we want to confirm LIV, we could also utilize approaches such as time of light flight to study and search LIV [1]; if we need to introduce new particles like heavy/sterile neutrinos [39–43] or axion-like particles (ALPs) [31, 34–38], we should be able to confirm the existence of these particles by conducting particle physics experiments at the same time. As for the standard explanations, there are also accompanied signals. It is clear that for the ultra-high-energy cosmic ray (UHECR) mechanism to be established, one key characteristic is that the interaction between UHECRs and the background photons produces high energy neutrinos which could be recorded by observatories such as IceCube [44-46]. Besides, the production mechanisms of UHECRs from gamma-ray bursts need to be established and work of comparing the predicted spectra with the observed ones is left to be finished. In summary we can only conclude that all of these interpretations about the observations of GRB 221009A are promising equally, and at this stage we can hardly distinguish and clarify the origin of the observations of these above 10 TeV photons from GRB 221009A. We anticipate that by digging further into the present data of GRB 221009A from LHAASO and other observatories, future researches will shed light on the problems of whether there are non-standard mechanisms and if so, which mechanism is more favored.

Before finishing this work, we should point out that we neglect the effects of the possible deviations in the cross-section (12). Indeed the effects of the extra terms may be important. For example, if $\vartheta < 0$ then the cross-section gets smaller and the linearity in E makes it contribute more to the observation of high energy photons and as a result a larger E_{LIV} is permissible compared to the results in this work. Otherwise a positive ϑ would imply a stronger LIV effect, thus require a smaller E_{LIV} to get

the results for explaining the recent observation of GRB 221009A. This may break the available bound on $E_{\rm LIV}$ thus may render LIV less possible as the only source for the recent observation of GRB 221009A and other interpretations are needed. But future work could still shed light on this question by further analyses in the future since the energy dependence of the change of the threshold and the extra terms in the cross-section are quite different, so that we can constrain them separately with more data.

ACKNOWLEDGMENTS

This work is supported by National Natural Science Foundation of China under Grants No. 12075003 and No. 12335006.

- G. Amelino-Camelia, J. Ellis, N. E. Mavromatos, and D. V. Nanopoulos, Distance measurement and wave dispersion in a Liouville-String approach to quantum gravity, International Journal of Modern Physics A 12, 607 (1997), arXiv:9605211 [hep-th].
- [2] G. Amelino-Camelia, J. Ellis, N. E. Mavromatos, D. V. Nanopoulos, and S. Sarkar, Tests of quantum gravity from observations of γ-ray bursts, Nature **393**, 763 (1998).
- [3] J. Ellis, N. E. Mavromatos, and D. V. Nanopoulos, Search for quantum gravity, General Relativity and Gravitation **31**, 1257 (1999), arXiv:9905048 [gr-qc].
- [4] J. Ellis, N. E. Mavromatos, and D. V. Nanopoulos, Quantum-gravitational diffusion and stochastic fluctuations in the velocity of light, General Relativity and Gravitation **32**, 127 (2000), arXiv:9904068 [gr-qc].
- [5] J. Ellis, N. E. Mavromatos, D. V. Nanopoulos, and A. S. Sakharov, Space-time foam may violate the principle of equivalence, International Journal of Modern Physics A 19, 4413 (2004).
- [6] J. Ellis, N. E. Mavromatos, and D. V. Nanopoulos, Derivation of a vacuum refractive index in a stringy space-time foam model, Physics Letters B 665, 412 (2008), arXiv:0804.3566.
- [7] T. Li, N. E. Mavromatos, D. V. Nanopoulos, and D. Xie, Time delays of strings in D-particle backgrounds and vacuum refractive indices, Physics Letters B 679, 407 (2009), arXiv:0903.1303.
- [8] C. Li and B.-Q. Ma, Light speed variation in a string theory model for space-time foam, Physics Letters B 819, 136443 (2021), arXiv:2105.06151 [hep-ph].
- [9] C. Li and B.-Q. Ma, Light speed variation with brane/string-inspired space-time foam, Results in Physics 26, 104380 (2021).
- [10] R. Gambini and J. Pullin, Nonstandard optics from quantum space-time, Physical Review D 59, 124021 (1999), arXiv:9809038 [gr-qc].
- [11] J. Alfaro, H. A. Morales-Técotl, and L. F. Urrutia, Loop quantum gravity and light propagation, Phys. Rev. D 65, 103509 (2002).
- [12] J. Alfaro and G. Palma, Loop quantum gravity correc-

tions and cosmic ray decays, Phys. Rev. D **65**, 103516 (2002).

- [13] H. Li and B.-Q. Ma, Speed variations of cosmic photons and neutrinos from loop quantum gravity, Physics Letters B 836, 137613 (2023).
- [14] G. Amelino-Camelia, Relativity in spacetimes with shortdistance structure governed by an observer-independent (Planckian) length scale, International Journal of Modern Physics D 11, 35 (2002), arXiv:0012051 [gr-qc].
- [15] J. Magueijo and L. Smolin, Lorentz Invariance with an Invariant Energy Scale, Physical Review Letters 88, 190403 (2002), arXiv:0112090 [hep-th].
- [16] G. Amelino-Camelia, Doubly-special relativity: First results and key open problems, International Journal of Modern Physics D 11, 1643 (2002), arXiv:0210063 [grqc].
- [17] G. Amelino-Camelia, G. Mandanici, A. Procaccini, and J. Kowalski-Glikman, Phenomenology of doubly special relativity, International Journal of Modern Physics A 20, 6007 (2005).
- [18] J. Kowalski-Glikman, Introduction to doubly special relativity, Lect. Notes Phys. 669, 131 (2005), arXiv:hepth/0405273.
- [19] P. Veres, E. Burns, E. Bissaldi, et al., GRB 221009A: Fermi GBM detection of an extraordinarily bright GRB, GCN Circ. 32636 (2022).
- [20] S. Lesage, P. Veres, O. J. Roberts, et al., GRB 221009A: Fermi GBM observation, GCN Circ. 32642 (2022).
- [21] E. Bissaldi, N. Omodei, and M. Kerr, GRB 221009A or Swift J1913.1+1946: Fermi-LAT detection, GCN Circ. 32637 (2022).
- [22] R. Pillera, E. Bissaldi, N. Omodei, et al., GRB 221009A: Fermi-LAT refined analysis, GCN Circ. 32658 (2022).
- [23] S. Dichiara, J. D. Gropp, J. Kennea, et al., Swift J1913.1+1946 a new bright hard X-ray and optical transient, GCN Circ. 32632 (2022).
- [24] J. A. Kennea and M. Williams, GRB 221009A: Swift detected transient may be GRB, GCN Circ. 32635 (2022).
- [25] H. A. Krimm, S. D. Barthelmy, S. Dichiara, *et al.*, GRB 221009A (Swift J1913.1+1946): Swift-BAT refined analysis, GCN Circ. 32688 (2022).

- [26] A. de Ugarte Postigo, L. Izzo, G. Pugliese, et al., GRB 221009A: Redshift from X-shooter/VLT, GCN Circ. 32648 (2022).
- [27] A. J. Castro-Tirado, R. Sanchez-Ramirez, Y.-D. Hu, et al., GRB 221009A: 10.4m GTC spectroscopic redshift confirmation, GCN Circ. 32686 (2022).
- [28] Y. Huang, S. Hu, S. Chen, et al., Lhaaso observed grb 221009a with more than 5000 vhe photons up to around 18 tev, GCN Circ. 32677 (2022).
- [29] H. Li and B.-Q. Ma, Searching Lorentz invariance violation from cosmic photon attenuation, Eur. Phys. J. C 83, 192 (2023), arXiv:2210.05563 [astro-ph.HE].
- [30] H. Li and B.-Q. Ma, Lorentz invariance violation induced threshold anomaly versus very-high energy cosmic photon emission from GRB 221009A, Astropart. Phys. 148, 102831 (2023), arXiv:2210.06338 [astro-ph.HE].
- [31] A. Baktash, D. Horns, and M. Meyer, Interpretation of multi-TeV photons from GRB 221009A (2022), arXiv:2210.07172 [astro-ph.HE].
- [32] J. D. Finke and S. Razzaque, Possible Evidence for Lorentz Invariance Violation in Gamma-Ray Burst 221009A, Astrophys. J. Lett. 942, L21 (2023), arXiv:2210.11261 [astro-ph.HE].
- [33] J. Zhu and B.-Q. Ma, Light speed variation from GRB 221009A, Journal of Physics G: Nuclear and Particle Physics 50, 06LT01 (2023).
- [34] G. Galanti, L. Nava, M. Roncadelli, and F. Tavecchio, Observability of the very-high-energy emission from GRB 221009A (2022), arXiv:2210.05659 [astro-ph.HE].
- [35] S. V. Troitsky, Parameters of axion-like particles required to explain high-energy photons from GRB 221009A, Pisma Zh. Eksp. Teor. Fiz. 116, 745 (2022), arXiv:2210.09250 [astro-ph.HE].
- [36] S. Nakagawa, F. Takahashi, M. Yamada, and W. Yin, Axion dark matter from first-order phase transition, and very high energy photons from GRB 221009A, Phys. Lett. B 839, 137824 (2023), arXiv:2210.10022 [hep-ph].
- [37] G. Zhang and B.-Q. Ma, Axion-Photon Conversion of LHAASO Multi-TeV and PeV Photons, Chin. Phys. Lett. 40, 011401 (2023), arXiv:2210.13120 [hep-ph].
- [38] L. Wang and B.-Q. Ma, Axion-photon conversion of GRB221009A, Phys. Rev. D 108, 023002 (2023), arXiv:2304.01819 [astro-ph.HE].
- [39] K. Cheung, The Role of a Heavy Neutrino in the Gamma-Ray Burst GRB-221009A (2022), arXiv:2210.14178 [hepph].
- [40] A. Y. Smirnov and A. Trautner, GRB 221009A Gamma Rays from the Radiative Decay of Heavy Neutrinos?, Phys. Rev. Lett. **131**, 021002 (2023), arXiv:2211.00634 [hep-ph].
- [41] V. Brdar and Y.-Y. Li, Neutrino origin of LHAASO's 18 TeV GRB221009A photon, Phys. Lett. B 839, 137763 (2023), arXiv:2211.02028 [hep-ph].
- [42] J. Huang, Y. Wang, B. Yu, and S. Zhou, Invisible neutrino decays as origin of TeV gamma rays from GRB221009A, JCAP 04, 056, arXiv:2212.03477 [hep-ph].
- [43] S.-Y. Guo, M. Khlopov, L. Wu, and B. Zhu, Can sterile neutrinos explain the very high energy photons from GRB221009A?, Phys. Rev. D 108, L021302 (2023), arXiv:2301.03523 [hep-ph].
- [44] R. Alves Batista, GRB 221009A: a potential source of ultra-high-energy cosmic rays (2022), arXiv:2210.12855 [astro-ph.HE].
- [45] S. Das and S. Razzaque, Ultrahigh-energy cosmic-ray sig-

nature in GRB 221009A, Astron. Astrophys. **670**, L12 (2023), arXiv:2210.13349 [astro-ph.HE].

- [46] N. Mirabal, Secondary GeV-TeV emission from ultrahigh-energy cosmic rays accelerated by GRB 221009A, Mon. Not. Roy. Astron. Soc. 519, L85 (2022), arXiv:2210.14243 [astro-ph.HE].
- [47] D. Mattingly, Modern tests of Lorentz invariance, Living Reviews in Relativity 8, 5 (2005), arXiv:0502097 [gr-qc].
- [48] G. Amelino-Camelia, Quantum-spacetime phenomenology, Living Reviews in Relativity 16, 5 (2013), arXiv:0806.0339.
- [49] P. He and B.-Q. Ma, Lorentz Symmetry Violation of Cosmic Photons, Universe 8, 323 (2022), arXiv:2206.08180 [astro-ph.HE].
- [50] A. Domínguez *et al.*, Extragalactic background light inferred from AEGIS galaxy-SED-type fractions, Monthly Notices of the Royal Astronomical Society **410**, 2556 (2011).
- [51] J. Biteau and D. A. Williams, The extragalactic background light, the Hubble constant, and anomalies: Conclusions from 20 years of TeV gamma-ray observations, The Astrophysical Journal 812, 60 (2015), arXiv:1502.04166.
- [52] C. Li and B.-Q. Ma, Ultrahigh-energy photons from LHAASO as probes of Lorentz symmetry violations, Phys. Rev. D 104, 063012 (2021).
- [53] D. Mattingly, T. Jacobson, and S. Liberati, Threshold configurations in the presence of Lorentz violating dispersion relations, Phys. Rev. D 67, 124012 (2003).
- [54] T. Jacobson, S. Liberati, and D. Mattingly, Threshold effects and Planck scale Lorentz violation: Combined constraints from high energy astrophysics, Physical Review D 67, 124011 (2003), arXiv:0209264 [hep-ph].
- [55] H. Li and B.-Q. Ma, Threshold anomalies of ultra-high energy cosmic photons due to Lorentz invariance violation, Journal of High Energy Astrophysics **32**, 1 (2021).
- [56] C. Li and B.-Q. Ma, Testing Lorentz invariance of electrons with LHAASO observations of PeV gamma-rays from the Crab Nebula, Phys. Lett. B 829, 137034 (2022), arXiv:2204.02956 [astro-ph.HE].
- [57] R. Ruffini, G. V. Vereshchagin, and S.-S. Xue, Cosmic absorption of ultra high energy particles, Astrophysics and Space Science **361**, 82 (2016), arXiv:1503.07749.
- [58] A. I. Nikishov, Absorption of high-energy photons in the universe, Sov. Phys. JETP 14, 393 (1962).
- [59] R. J. Gould and G. P. Schréder, Pair production in photon-photon collisions, Physical Review 155, 1404 (1967).
- [60] T. Kifune, Invariance violation extends the cosmic ray horizon?, Astrophys. J. Lett. 518, L21 (1999), arXiv:astro-ph/9904164.
- [61] R. J. Protheroe and H. Meyer, An Infrared background TeV gamma-ray crisis?, Phys. Lett. B 493, 1 (2000), arXiv:astro-ph/0005349.
- [62] M. Meyer, ebltable (v0.5), Zenodo (2022).
- [63] L. Shao, Z. Xiao, and B.-Q. Ma, Lorentz violation from cosmological objects with very high energy photon emissions, Astroparticle Physics 33, 312 (2010), arXiv:0911.2276.
- [64] Z. Xiao and B.-Q. Ma, Constraints on Lorentz invariance violation from gamma-ray burst GRB090510, Physical Review D 80, 116005 (2009), arXiv:0909.4927.
- [65] Z. Xiao and B.-Q. Ma, Lorentz violation dispersion relation and its application, International Journal of Modern

Physics A 24, 1359 (2009), arXiv:0805.2012 [hep-ph].

- [66] L. Shao and B.-Q. Ma, Lorentz violation effects on astrophysical propagation of very high energy photons, Modern Physics Letters A 25, 3251 (2010), arXiv:1007.2269.
- [67] S. Zhang and B.-Q. Ma, Lorentz violation from gammaray bursts, Astroparticle Physics 61, 108 (2015), arXiv:1406.4568.
- [68] H. Xu and B.-Q. Ma, Light speed variation from gamma-ray bursts, Astroparticle Physics 82, 72 (2016), arXiv:1607.03203 [hep-ph].
- [69] H. Xu and B.-Q. Ma, Light speed variation from gamma ray burst GRB 160509A, Physics Letters B 760, 602 (2016), arXiv:1607.08043.
- [70] H. Xu and B.-Q. Ma, Regularity of high energy photon events from gamma ray bursts, Journal of Cosmology and Astroparticle Physics **2018** (01), 050, arXiv:1801.08084.
- [71] Y. Liu and B.-Q. Ma, Light speed variation from gamma ray bursts: criteria for low energy photons, The European Physical Journal C 78, 825 (2018), arXiv:1810.00636.
- [72] J. Zhu and B.-Q. Ma, Pre-burst events of gamma-ray bursts with light speed variation, Physics Letters B 820, 136518 (2021).
- [73] H. Li and B.-Q. Ma, Light speed variation from active galactic nuclei, Science Bulletin 65, 262 (2020).
- [74] Z. Cao *et al.* (LHAASO), A tera–electron volt afterglow from a narrow jet in an extremely bright gammaray burst, Science **380**, adg9328 (2023), arXiv:2306.06372 [astro-ph.HE].
- [75] H. Li and B.-Q. Ma, Lorentz invariance violation from GRB221009A (2023), arXiv:2307.14256 [astro-ph.HE].
- [76] Y. Huang and B.-Q. Ma, Lorentz violation from gamma-

ray burst neutrinos, Communications Physics $\mathbf{1},~62$ (2018), arXiv:1810.01652.

- [77] E. L. Wright, A cosmology calculator for the world wide web, Publications of the Astronomical Society of the Pacific 118, 1711 (2006).
- [78] Z. Cao, A future project at Tibet: The large high altitude air shower observatory (LHAASO), Chinese Physics C 34, 249 (2010).
- [79] G. Di Sciascio, The LHAASO experiment: From gammaray astronomy to cosmic rays, Nuclear and Particle Physics Proceedings 279-281, 166 (2016), proceedings of the 9th Cosmic Ray International Seminar.
- [80] Z. Cao *et al.*, Introduction to large high altitude air shower observatory (LHAASO), Chinese Astronomy and Astrophysics **43**, 457 (2019).
- [81] M. Actis *et al.*, Design concepts for the Cherenkov Telescope Array CTA: an advanced facility for ground-based high-energy gamma-ray astronomy, Experimental Astronomy **32**, 193 (2011).
- [82] B. M. Acharya *et al.*, Introducing the CTA concept, Astroparticle Physics 43, 3 (2013).
- [83] M. Fairbairn, A. Nilsson, J. Ellis, J. Hinton, and R. White, The CTA sensitivity to Lorentz-violating effects on the gamma-ray horizon, Journal of Cosmology and Astroparticle Physics **2014** (06), 005, arXiv:1401.8178.
- [84] B. S. Acharya et al. (CTA Consortium), Science with the Cherenkov Telescope Array (WSP, 2018) arXiv:1709.07997 [astro-ph.IM].