A Conditional Generative Chatbot using Transformer Model

Nura Esfandiari ^a, Kourosh Kiani ^{a*}, Razieh Rastgoo ^a

^a Electrical and Computer Engineering Faculty, Semnan University, Semnan, 3513119111, Iran *Corresponding author (<u>Kourosh.kiani@semnan.ac.ir</u>) Email: <u>nura_esfandiari@semnan.ac.ir</u>, <u>Kourosh.kiani@semnan.ac.ir</u>, <u>trastgoo@semnan.ac.ir</u>

ARTICLE INFO ABSTRACT Keywords: A Chatbot serves as a communication tool between a human user and a machine to achieve Generative Chatbot an appropriate answer based on the human input. In more recent approaches, a combination Deep Learning of Natural Language Processing and sequential models are used to build a generative Conditional Chatbot. The main challenge of these models is their sequential nature, which leads to less generative model accurate results. To tackle this challenge, in this paper, a novel architecture is proposed using Transformer model conditional Wasserstein Generative Adversarial Networks and a transformer model for answer generation in Chatbots. While the generator of the proposed model consists of a full Dialog system transformer model to generate an answer, the discriminator includes only the encoder part of a transformer model followed by a classifier. To the best of our knowledge, this is the first time that a generative Chatbot is proposed using the embedded transformer in both generator and discriminator models. Relying on the parallel computing of the transformer model, the results of the proposed model on the Cornell Movie-Dialog corpus and the Chit-Chat datasets confirm the superiority of the proposed model compared to state-of-the-art alternatives using different evaluation metrics.

1. Introduction

Regarding the increasing use of social networks, a new technology called Chatbot has been developed as a tool for human-computer interaction. Chatbots have been widely applied in various fields such as e-commerce [1, 2], education [3], banking and insurance [4], Data collection and management [5], and Health [6]. Chatbots automatically give more attractive answers to users through easy and efficient communications. The key factor in the suitable design of Chatbots is to provide understandable answers to the user [7]. To this end, various approaches have been recently developed to build Chatbots. In general, the approaches of Chatbot development can be classified into two categories: open and closed domain (See Fig. 1). Chatbots with the ability to answer on more than one domain, are called open domains. In contrast, closed domain Chatbots can answer only to questions concerning a particular domain.

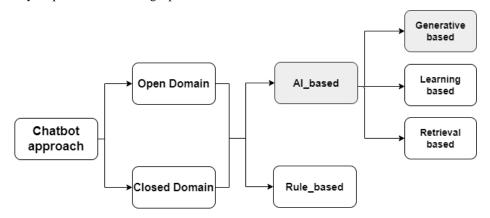


Fig. 1. Classification of Chatbot approach

Open and closed domains Chatbots can be categorized into Rule-based and Artificial Intelligence (AI)-based Chatbots. Rule-based Chatbots rely on the user's input with a base template. This type of Chatbots choose a predefined answer from a set of answers [8]. However, they are inflexible and limited to some predefined answers. ELIZA and ALICE are based on this approach [9]. AI-based Chatbots are trained to have human-like conversations using a hybrid of NLP and deep learning approaches. More concretely, AI-based Chatbot classified into three categories: Retrieval, Learning, and Generative-based methods. The first category, the retrieval-based method, chooses the most similar answer from a dataset using a functional scoring metric [10]. The second category, the learning-based method, usually learns patterns from training data, containing questions with answers, through deep learning models to generate relevant answers. The last category, the generative-based method, is usually based on the Sequence to Sequence (Seq2Seq) learning models [11-14]. However, the main challenge of these models is their sequential nature, which is led to less accurate results. To tackle this challenge, in recent years, researchers have developed some models based on the transformer models [15-19]. Relying on the parallel computing as well as the self-attention mechanism of the transformer model, the performance of the models developed using transformers has been improved in comparison with the Seq2Seq models [20]. Although, Learning-based models are not able to generate various answers. To overcome this shortcoming, the generative-based models have been developed to learn the answers distribution.

Some models such as Sequence Generative Adversarial Networks (SeqGAN) [21] and stepwise GAN (StepGAN) [22] have been developed as the third category, the generative-based model. The sequential nature of these models is led to use reinforcement learning techniques for completing the generator's answers. These models suffer from slow convergence due to their high variance and low processing speed. To tackle the challenge of sequential nature as well as the accuracy improvement in these models, a novel architecture is proposed based on conditional Wasserstein Generative Adversarial Networks (cWGAN) using transformer model which processes parallelly during the training phase. This architecture enhances the efficiency through generated human-like answers.

The main contributions of this paper can be listed as follows: 1) Model: We propose a novel model using the transformer model, which is used in both generator and discriminator of a cWGAN. To the best of our knowledge, this is the first time that such a model is proposed in Chatbot. 2) To tackle less accurate results in previous seq2seq model, we using the cWGAN and a transformer model for answer generation in Chatbots. 3) Extensive experiments conducted on two challenging datasets show that our architecture outperforms state-of- the-art methods in the field.

The rest of this paper is organized as follows: Section 2 reviews related works in Chatbot. The proposed architecture is explained in Section 3. In the following, the experimental results and discussion are presented in Section 4 and 5, respectively. Finally, conclusion and future works are provided in Section 6.

2. Literature review

In this section, we briefly review the recent works in four categories: Rule-based, Retrieval -based, Learning-based, and Generative-based.

2.1. Rule-based models

In the rule-based models, the characteristic variables of the input expression are first specified. Then, a predefined answer is provided based on the variables and rules [7]. Rule-based approaches can be divided into two categories: pattern matching methods and standard task-oriented systems [23]. In pattern matching methods, Chatbots match the user's input to the pattern of the rules and select a predetermined answer from the set of answers using pattern matching algorithms. Task-oriented systems guide the user to complete certain items. Since the 1990s, a great deal of research has been conducted into the design of Chatbots based on similar rules for providing services in specific domains. These Chatbots are known as task-oriented modular chat systems that guide the user to perform some structured tasks, such as restaurant and film reservations. Since 1966, the development of the Eliza Chatbot has begun with a pattern-based approach. This Chatbot analyzed the input sentence based on the parsing rules established by the keywords in a sentence [24]. "Pari" adds some influential variables like "fear", "anger" and "distrust" to the more complex rules. These rules have made the conversation more humane-like [25]. ALICE uses Artificial Intelligence Markup Language (AIML), which is the category constituting the unit of knowledge to combine a template and an optional field [26]. In addition, several platforms, such as Microsoft LUIS, IBM Watson Assistant, and Dialog flow, have been developed to assist the user in making Chatbots. These types of Chatbots have drawbacks despite their simplicity, quick implementation, and cost-effectiveness. Inflexibility, lack of learning, inability to create new answers, and being limited to some predefined answers are the most important challenges of rule-based Chatbots.

2.2. Retrieval-based

The retrieval-based Chatbots select the best matching answer for the user's question by searching a pre-constructed conversational repository [27]. Lowe et al. [28] developed a retrieval-based Chatbot using the Term Frequency - Inverse Document Frequency (TF-IDF) method. The TF-IDF vectors of each candidate's question and answer are computed by concatenating all TF-IDF scores. The candidate answers with the highest cosine similarity to the question vector are selected as the final answers. Lu et al. [29] proposed an architecture to overcome the short-text matching problem of the developed models. Later, Convolutional Neural Network (CNN), Recurrent Neural Network (RNN) and its extensions such as Long Short-Term Memory (LSTM) and Gated Recurrent Unit (GRU) were widely used in this field [23]. For instance, Zhou et al. proposed an approach by adding an attention mechanism to the deep network to provide question and answer matching [30]. In another work, Shu et al. [31] proposed a retrieval-based model to search for answers related to the question by combining keyword extraction modules and two-stage transformer. In overall, while the retrieval-based approach is widely used by researchers, no new answer is generated and only the most probable answer is retrieved from the database. This can restrict the Chatbot answers. Moreover, it is essential to have a database in the inference phase.

2.3. Learning-based

This approach is usually based on Seq2Seq learning model. In the case of long sentences and conversations (more than 20 words), all essential information of a source sentence should be compressed into a fixed-length vector which is challenging [20]. To tackle this challenge, different approaches have been suggested by researchers. For instance, making the structural changes, such as adding the word embedding matrix [32], modification of the encoder or decoder [33, 34], and adding the attention mechanism [11, 13, 14, 35] are some of the solutions suggested by researchers. In addition to this, some researchers have used transformer-based model, that replaces the recurrent layers commonly used in encoder-decoder architectures with multi-headed self-attention. Rao et al. [36], have developed a hybrid model for deep transfer learningbased text generation using the Elmo language model for embedding, Variational Autoencoder (VAE), and Bi-directional Long Short-Term Memory (BiLSTM). A transformer-based answer generation model, named DIALOGPT, was also presented as a pretrained model by Zhang et al. [37]. This model is publicly released to facilitate the development of more intelligent dialogue systems. Another suggested model is a Chatbot model using a Bidirectional Encoder Representations from Transformers (BERT) model, which only has an encoder [38]. Lin et al. [39] introduce CAIRE, an end-to-end empathy conversation agent. The proposed model leverages a large-scale pre-trained language model and fine-tunes it using multiple objectives, such as response language modeling, response prediction, and dialogue emotion detection. Also, Nuruzzaman and Hussain[40] suggest a domain-specific chatbot namely IntelliBot, which is a dialogue-based chatbot using multiple strategies (rule-based, retrieval-based, and learning-based) to generate a response. While the learning-based models have obtained promising results, they cannot generate various answers due to not having the ability to learn the answer distribution.

2.4. Generative-based

Generative-based methods learn the answer distribution using the generative models, such as SeqGAN [21] and StepGAN [22]. These models use the Reinforcement Learning (RL) techniques. In the SeqGAN, The RL reward signal comes from the discriminator, which is judged on a complete sequence, and fed back to the intermediate state action steps using Monte Carlo search. However, the Monte Carlo Tree Search (MCTS) used in SeqGAN has a high computational efficiency. In the StepGAN approaches, the Generative adversarial network (GAN) is evaluated in a step-wise manner. In this way, the discriminator is modified to automatically assign scores and determine the suitability of each generated subsequence. Wu and Wang added a new loss function (Truth guidance) to achieve a closer generated text to the real data [41]. Also, a discriminator network model was designed based on the self-attention mechanism to obtain richer semantic features. In another work, a Transformer-based Implicit Latent GAN (TILGAN) model was proposed [42], which combines a transformer autoencoder and GAN in the latent space with a novel design and distribution matching based on the Kullback-Leibler (KL) divergence.

To generate more relevant answers, some researchers used a hybrid models, including the generative and retrieval-based methods. For example, Zhang et al. [43] fed the retrieved answers from the retrieval-based model to a generative-based model as additional information for the discriminator and generator models. Zhu et al. [44] also used the N-best retrieved answers as evidence for calculating the reward for the generator model. Zhang et al. [45] employed the answer generated by retrieval-based models as additional information for training the generative-based models and placed a filter to select the best answer. Furthermore, an ensemble-based deep reinforcement learning was also developed for generative Chatbots by Cuayáhuitl et al. [46].

In short, recent success of ChatGPT has also encouraged researchers to discover further possibilities for chatbot applications[47]. However, despite technological advancements, there are still numerous challenges that must be addressed to create chatbots for accurately depicting human conversation and its features in specific domain. While the generative-based Chatbots are able to generate more relevant answers, these models face some challenges, such as slow convergence due to their high variance and low processing speed especially in large sentences. To overcome the challenge of sequential nature as well as the accuracy improvement in these models, in this paper, we propose a novel architecture based on the cWGAN using transformer model, processing parallelly during the training phase.

3. Proposed model

A vanilla GAN model consists of a generator (G) and a discriminator (D). Considering the scope of this paper, the GAN input is a question in the form of sequence x. The discriminator learns to maximize score $D(x, y^*)$ and minimize score $D(x, \hat{y})$, while the generator learns to generate answer \hat{y} to maximize $D(x, \hat{y})$ as expressed in Eq. (1):

minmax $E[logD(x, y^*)] + E[log(1 - D(x, \hat{y}))]$ (1)

where (x, y^*) is the joint probability distribution of (x, y). $x \sim P_R(x)$ denotes the probability distribution of x from training data. As the GAN models may never converge and have a problem of mode collapses, different variants of the GAN model have been suggested by researchers[48]. One of these variants is the Wasserstein GAN (WGAN), which is an extension of the GAN that seeks an alternate way of training the generator model to better approximate the distribution of data observed in a given training dataset. Instead of using a discriminator to classify or predict the probability of generated data as real or fake, WGAN changes or replaces the discriminator model with a critic that scores the reality or fakeness of a given data. The goal is to minimize the distance between the data distribution in the training dataset and the generated examples. This

method can promote stable training while working with gradients. Considering the superiority of the WGAN compared to the GAN model, we propose a novel architecture based on cWGAN and transformer model for generating answers in Chatbot. The intuition behind using WGAN in the proposed method is that there is no Sigmoid activation function to limit the values to 0 or 1 corresponding to real or fake. Also, the training process is more stable when a hybrid of WGAN with the transformer is used. As shown in Fig. 2, the proposed architecture consists of two modules: generator and discriminator which are connected in a single network. The reason for choosing WGAN in the proposed method and hybrid it with the transformer is to increase stability in the training process.

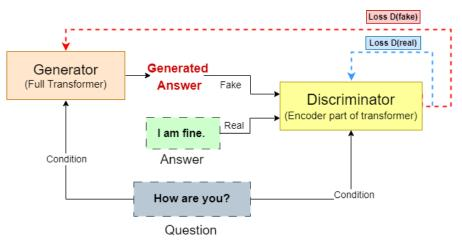


Fig. 2. General architecture of the proposed approach.

3.1. Generator modules

Generator is a full transformer model that generates fake answers in test phase. The architecture of the Generator in training phase is illustrated in Fig. 3. The transformer architecture of this figure is adapted from the [20].

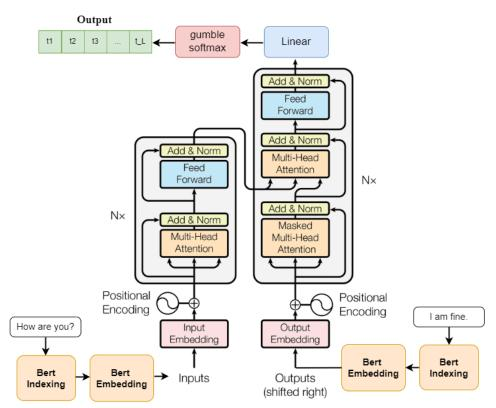


Fig. 3. Architecture of the proposed Generator in training phase.

In the training phase, the encoder and decoder input embedding need to be prepared. Therefore, for the encoder input, the real questions are tokenized and embedded by the pretrained BERT model, including 12 layers, 768 features, and 12 heads. To increase the training speed, a linear model was adopted to reduce the dimensionality of the features to 64, the functionality of this linear model is shown in Eq. (2):

$$y = f(\sum_{i=0}^{n} w_i x_i + \theta) \tag{2}$$

Subsequently, the output of the linear model is concatenated with the position encoding, preserving the word's positions in the sentence. Positional encoding is a matrix, which gives context based on the word position in a sentence as Eq. (3) and Eq. (4):

$$PE_{(pos,2i)} = \sin(pos/10000^{2i/d_{model}})$$
(3)
$$PE_{(pos,2i+1)} = \cos(pos/10000^{2i/d_{model}})$$
(4)

where "pos" refers to the position of the "word" in the sequence; while "d" means the size of the word/token embedding. "i" refers to each of dimensions of the embedding. "d" is fixed, while "pos" and "i" vary.

The same process with some variations is repeated for the decoder. In the decoder, instead of a question, we have a real answer in the input of the decoder. The transformer works slightly different during training and inference phase. During inference, only a question is presented as input sequence. There is not any real answer as target sequence that could be passed to the decoder. Since, decoder aims to generate an answer \hat{y} as close as possible to the real answer, the output is generated in a loop and fed the output sequence from the previous timestep to the decoder in the next timestep till the end token.

In Generator, a full transformer with N = 8 identical layers and 16 heads is used. Generator module is first trained separately by Maximum Likelihood Estimation (MLE) to increase the convergence probability. Then, the model is fine-tuned by adversarial network to learn the answers distribution. The linear transformation and Gumbel SoftMax function are utilized to convert the decoder output to the predicted next-token probabilities. The Gumbel-SoftMax distribution is a continuous distribution capable of approximating samples from a categorical distribution and providing a hard output by using an argmax function. So that, the output of decoder will be an index vector with L length, which is given as the input of the discriminator. In adversarial phase, the generator is updated upon obtaining the discriminator model. In GAN model, this is achieved by gradient likelihood ratios of objective function which can be derived by Eq. (5):

$$L_{G} = \nabla_{\theta_{G}} \frac{1}{m} \sum_{i=1}^{m} \log \left[D(G(Q_{i})) \right]$$
(5)

where L_G shows the loss function of generator, m is the number of generated sequences while Q denotes the question regarded as condition data. As discussed before, we employ the WGAN, aiming to overcome the challenges of GAN model and increase stability. In this way, the objective function of WGAN, L_{wG} , can be calculated by Eq. (6):

$$L_{wG} = \nabla_{\theta_G} \frac{1}{m} \sum_{i=1}^{m} f(G(Q_i))$$
(6)

where f has to be a 1-Lipschitz function.

3.2. Discriminator modules

Discriminator includes only encoder part of transformer followed by a classifier. It provides the probability of real or fake answers at the time step of t and trains k epochs. In GAN model, discriminator is updated by gradient likelihood ratios of objective function as expressed by Eq. (7):

$$L_{D} = \nabla_{\theta_{G}} \frac{1}{m} \sum_{i=1}^{m} -\log[D(A_{i}, Q_{i})] - \log[1 - D(G(Q_{i}))]$$
(7)

where L_D is loss function of discriminator, A is the real answer, and Q represents the question that is considered as the condition data. In the WGAN model, the discriminator is considered as a critic model; L_C can be calculated by Eq. (8):

$$L_{C} = \nabla_{\theta_{G}} \frac{1}{m} \sum_{i=1}^{m} f(q_{i}) - f(G(q_{i}))$$

$$(8)$$

where f has to be a 1-Lipschitz function.

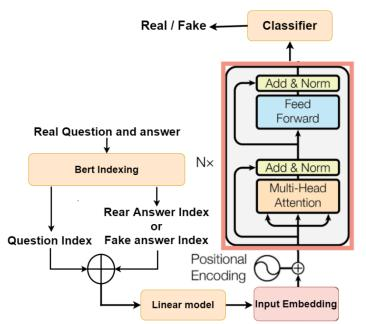


Fig. 4. Architecture of the Discriminator in the proposed model.

As we show in Fig. 4, in each iteration step, the discriminator is trained once with fake pair data and once with real pair data. Real question and answer pairs are tokenized and indexed by the pretrained BERT model. We cannot use BERT for embedding due to the computational complexity of the graph data. Therefore, the index matrix of fake answer is concatenated with index matrix of question as fake pairs. Afterward, a linear model is adopted to reduce the dimensionality of the input matrix and sentence embedding. Then, the output of linear model is concatenated with position encoding matrix to serve as the input matrix for the first layer of the encoder. The output of the last layer of the encoder is fed to a classifier which is a linear network. This network has two scores outputs: the reality or fakeness of a given answer. In the inference phase, we only have generator module while the discriminator model is removed. The decoder architecture of this Fig. 4 is adapted from the [20].

4. RESULTS

To demonstrate the performance of the generative Chatbot model, this section presents the details of the dataset and the results in comparison with other methods. First, the implementation details are explained. Then, two datasets used for the evaluation, are briefly introduced, followed by the used evaluation metrics. Finally, the results of the proposed architecture are compared with the state-of-the-art models.

4.1. Implementation details

Evaluations were carried out on a Core (TM) i5-12600K with 128GB RAM in Microsoft Windows 11 operating system and Python software with NVIDIA GeForce RTX 3090. The PyTorch library was used to implement the model. The implementation parameters are listed in Table 1.

Parameters	value	Parameters	value
Learning rate	0.00005	Number of layers	8
Batch size	64	Dataset split ration for test data	20%
Epoch numbers	400	Sentence Max Length	30
Processing way	GPU	Number of Heads	16
Dropout	0.5	BERT features size	768

Table 1. Details of the parameters used in proposed architecture

4.2. Datasets

Two datasets, Cornell Movie Dialogs Corpus and Chit-Chat, are employed to evaluate the proposed model. Cornell Dataset contains a large metadata-rich collection of fictional conversations extracted from raw movie scripts. This dataset includes 220,579 conversational exchanges between 10,292 pairs of movie characters from 617 movies and a total of 304,713 utterances. The Chit-Chat dataset also encompasses 7,168 conversations from 258,145 utterances and 1,315 unique participants. This dataset was from the Chit-Chat Challenge of the BYU Perception, Control, and Cognition Laboratory.

4.3. Evaluation metrics

The proposed model is evaluated using BiLingual Evaluation Understudy (BLEU), Recall-Oriented Understudy for Gisting Evaluation (ROUGE-L), F-measure and Metric for Evaluation of Translation with Explicit ORdering (Meteor). BLEU was originally developed for machine translation evaluation. In this measure, the degree of overlap between the generated sentence and the ground truth sentence is obtained based on n-gram. Unlike BLEU which focuses on precision, ROUGE-L is concentrated on the recall as it needs to calculate the similarity of the generated sentence and the ground truth. F-measure is a valuable metric for evaluating the performance of classification algorithms, which can be defined as a compromise between recall and precision. METEOR is a common evaluation measure that is widely used to measure the similarity between sentences. This metric provides the closest results to human judgments.

4.4. Experimental results

distribution by GAN.

Here, the effectiveness of the proposed architecture is presented on the Cornell Movie Dialogs Corpus and Chit-Chat datasets using the BLEU4, ROUGE-L, F-measure and Meteor metrics (See Table 2). As the results of this table confirm, the proposed model has a better performance on the Chit-Chat dataset. This comes from this point that the Chit-Chat dataset is based on chat and conversation while the Cornell dataset relies on movie dialogues.

Table 2. Performance of proposed architecture in terms of different metrics					
Dataset	BLEU4	ROUGE-L	F-measure	Meteor	
Cornell	0.71	0.818	0.622	0.52	
Chit-Chat	0.96	0.965	0.989	0.87	

Several state-of-the-art approaches, including S2S+Attention[31], BERT[31], Retrieval-augmented generation (RAG) [49], Open Domain Response Generation (OPRG) [31], BILSTM and Deep Transfer learning-based Text Generation (DTGEN) [36], are used to compare to the proposed model with ROUGE-L metric on Cornell dataset (Table 3). According to Table 3, the proposed model outperforms all models due to the extracting richer features by transformer as well as learning data

Table 3. The comparison results of the proposed model with the different methods on Cornell dataset using ROUGE-L metric.

Method	Approach	ROUGE-L	Year
S2S+Attention	Seq2Seq	0.337	-
BERT	BERT +LSTM	0.399	-
RAG	Retrieval model+ BERT	0.427	2020
OPRG	Retrieval model+ Transformer	0.452	2022
BILSTM	Seq2Seq	0.74	-
DTGEN	Transformer + Seq2Seq	0.815	2022
Proposed	GAN+ Transformer	0.818	-

Table 4 shows the comparison results of the proposed model with the MLE[22], SeqGAN[21], StepGAN[22] and CaiRE[39] in Chit-Chat dataset using the BLEU4 metrics. The approaches used for comparison employ GAN model for generating sequence data like text. According to Table 4, the proposed model outperforms all approaches using the BLEU-4 metric in the Chit-Chat dataset due to using an extended hybrid of transformer model and cWGAN methods. Compared to the stateof-art methods, the proposed model takes the advantage of data distribution learning in answer generation to modify all evaluation metrics. According to the experimental results, the proposed model can generate more accurate and semantically relevant answers for the Chatbot dialogue.

Table 4. The comparison results of the proposed model with the different methods on Chit-Chat dataset using BLEU-4 metric.

Method	Approach BLEU-4		Year
MLE	Seq2Seq	0.25	-
SeqGAN	GAN +MC	0.26	2017
StepGAN	GAN +QN	0.23	2019
CAiRE	Transformer	0.70	2020
Proposed	GAN+ Transformer	0.96	-

For investigating the generated answers of the proposed Chatbot, various questions from different domains were asked from the proposed Chatbot. Table 5 shows the results of the Chatbot trained using Cornell dataset in two areas of greeting and general questions and conversations. In addition, Table 6 shows the results of the proposed Chatbot trained on the Chit-Chat dataset in two areas of greeting and general questions and conversations.

Table 5. Some examples of the	generated answers using t	the proposed Chatbot of	on Cornell data set.

		Greeting and General question			
User input		Real answer		Chatbot answer	
hello Mr. parker how are	you?	hello Jo thanks you		hello Ju thank you	
I heard that was you good?		well, it was nice seeing you		well, it was good seeing you	
how much your goanna ta	kes?	I do not know how much do	you want	I do not know how much do you wan	
hey		hey what are you doing rig	ht now	hi what are you doing right now	
how many girlfriends did yo	u have?	I do not know exactl	у	I do not know truly	
feeling better?		I just cannot believe	it	I actually not believe it	
		General Conversation			
User input		Real answer		Chatbot answer	
is this for like real?		unfortunately, yes		respect yes	
how do you know that	?	she told me, he was in	jail	he told me, maybe they have in jail	
I tried talking to her at the mine it	did not work	then try again		then go again	
I think you are lying that has that is what kind of problem		what are you saying		what are you saying	
oh, I put a few games on for your daughter I hope you do not mind		of course, not		sure, course not	
I am not playing a game now		yes, you are playing word games		yes, you are playing cook games	
there is no other way?		but there is another entrance to this place		there is another answer to this place	
I have changed my mind		you cannot change your mind fully		you should not change your mind full	
y ben there were a couple of guys looking for you		what did they look like		what did they look like	
Table 6 Some ex	ramples of the ge	enerated answers using the propos	sed Chathot	on Chit-Chat dataset	
		included answers using the proposition		on entrenat dataset.	
User input		Real answer		Chatbot answer	
can you hear me?		Hello there		Hello there	
how are you today?	I am or	eat thanks for asking me		I am great thanks for asking	
can you talk with me?	-	e, ask me a question		sure, ask me a question	
what age are you?		ot so I do not have an age	I am a bot so I do not have an age		
I am leaving now		goodbye		goodbye	
	Ge	neral Conversation		8	
User input		Real answer	Chatbot	answer	
what kind of thing can you respond to?	I am here to	b help answer your questions		here to help answer your questions	
how many sisters do you have?	I do not have a	family the same way humans do	I do not	have a family the same way humans do	
do you have a gender identity?		igital, I do not actually have a gender		m digital I do not actually have a gende	
do you think you are the most intelligent		ry different ways but it has it is to say you are smarter	we think	we think in very different ways but it has it is s to say you are smarter	

5. DISCUSSION

The main challenge of most recent Chatbot approaches is their sequential nature, which is led to less accurate results and performance. Proposed model resolves this challenge by using a hybrid of cWGAN and transformer model. According to the experimental results, our model can generate more accurate and semantically relevant answers for the Chatbot dialogue. However, the proposed model benefits from the answer distribution learning, the generated answers have little diversity. This is due to the nature of the dataset used in the training phase. Both datasets lack of multiple answers for each question. Here, we discuss the proposed model from two perspectives as follows:

• Analysis of generator pretraining: Before the adversarial training of the proposed model, the generator model is trained separately by a transformer model. The point is that the pre-training of the generator model has a direct impact on the performance of the whole proposed model. In the best effort, 200 cycles are used to train the transformer as a pre-trained model of the generator. After that, the proposed model is trained by adversarial learning in 400 cycles. According to Table 7, the model that is trained only with transformer without including the adversarial learning has the lowest performance. We considered this model as a pretrained model to start training in adversarial phase. The results show that it improves the performance of the Chatbot in all metrics of the Cornell dataset.

Table 7. Performance of the proposed model with different configurations on Cornell dataset.

Type of model	BLEU4	ROUGE-L	F-measure	Meteor
Only generator pretraining	0.677	0.789	0.531	0.481
Only Adversarial	0.689	0.801	0.573	0.492
Combine generator pretraining with Adversarial	0.71	0.818	0.62	0.521

• Analysis of loss function: Loss function plays a key role in the performance of deep models. In this part, the loss functions of generator and discriminator in adversarial phase are considered and analyzed. In the adversarial training phase, the WGAN is used instead of GAN model. WGAN uses a new cost function using Wasserstein distance which has a smoother gradient and trains regardless of the implementation of the generator. Wasserstein distance is calculated by Eq. (10):

 $W(P_{real}, P_{fake}) = \sup E_{x \sim P_{real}}[f(x)] - E_{x \sim P_{fake}}[f(x)] \quad (10)$

where sup is the least upper bound, f shows a Lipschitz function, and x denotes a real or fake answer. To calculate the Wasserstein distance, we just need to find a Lipschitz function. We can build a deep network to learn it. This network is similar to the discriminator, but it has no Sigmoid function and outputs a scalar score rather than the probability. This score can be interpreted as the realness of the input data and considered as critic. The Wasserstein loss function can be summarized for generator and critic (discriminator) in proposed model in Eq. (11) and Eq. (12), respectively:

$$GLoss = - [avg critic score on fake answer]$$
(11)

CLoss = [avg critic score on real answer] - [avg critic score on fake answer] (12)

According to Fig. 5, in Cornell dataset, the loss function of the generator is first low due to having a generator pretraining model. After a few epochs, the loss function increases followed by a smooth decrease to less than its initial value. This represents the learning of data distribution in the adversarial learning. Moreover, the discriminator has a low loss function at the beginning. Upon learning the data distribution by the generator and generating better fake data, the value of the discriminator loss function smoothly increases. Eventually, both generator and discriminator loss functions are converged.

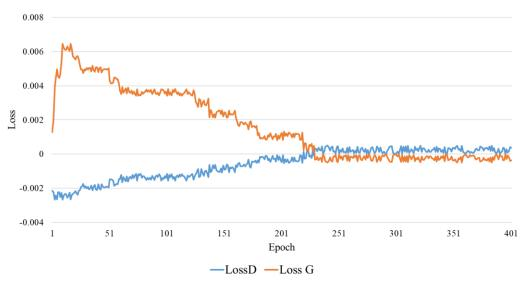


Fig. 5. Generator (LossG) and discriminator (LossD) loss in Cornell dataset.

According to Fig. 6, in Chit-Chat dataset, the loss function in the generator is initialized with a positive value close to zero, due to its generator pretraining model. After several epochs, the loss function increases followed by a slow degradation to close-zero values. This value is less than the initial value, which indicates the improvement of chatbot efficiency with the addition of the adversarial model. Furthermore, the discriminator initially has a loss function close to zero, which gradually increases to higher values as the generator learns the data distribution. This indicates better fake answer generation by the generator.

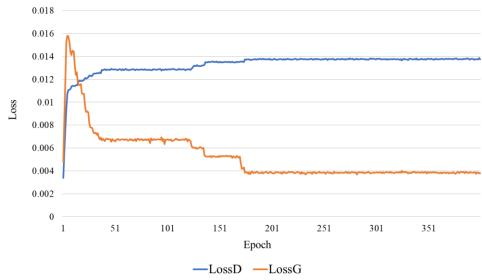


Fig. 6. Generator (LossG) and discriminator (LossD) loss in Chit-Chat dataset.

6. CONCLUSION AND FUTURE TREND

In this paper, we proposed a novel model using the combination of the cWGAN and transformer model. The proposed model consists of two networks: Generator and Discriminator. Generator is a full Transformer model and Discriminator includes only the encoder part of a transformer model followed by a classifier. We evaluated the proposed model on two datasets using different evaluation metrics. The results confirmed the superiority of the proposed model compared to state-of-the-art approaches according to BLEU4, ROUGE-L, F-measure and Meteor metrics. Relying on the cWGAN capabilities as well as the transformer model, the proposed model generates accurate, semantically relevant, and human-like answers. Future works can add reinforcement leaning to increase semantic relations between question and answer in various domains.

DECLARATIONS

Funding

This research did not receive any specific grant from funding agencies in the public, commercial, or not-for-profit sectors.

Data Availability

The datasets analyzed during the current study are available on these web pages:

Cornell_Movie-Dialogs_Corpus: <u>https://www.cs.cornell.edu/~cristian/Cornell_Movie-Dialogs_Corpus.html</u> Chit-Chat dataset: <u>https://pypi.org/project/chitchat-dataset/</u>

Declaration of competing interest

The authors certify that they have no conflict of interest.

REFERENCES

- 1. Tran, A.D., J.I. Pallant, and L.W. Johnson, Exploring the impact of chatbots on consumer sentiment and expectations in retail. Journal of Retailing and Consumer Services, 2021. 63: p. 102718.
- 2. Miklosik, A., N. Evans, and A.M.A. Qureshi, The Use of Chatbots in Digital Business Transformation: A Systematic Literature Review. IEEE Access, 2021. 9: p. 106530-106539.
- 3. Okonkwo, C.W. and A. Ade-Ibijola, Chatbots applications in education: A systematic review. Computers and Education: Artificial Intelligence, 2021. 2: p. 100033.
- 4. Mogaji, E., et al., Emerging-market consumers' interactions with banking chatbots. Telematics and Informatics, 2021. 65: p. 101711.
- 5. Tsai, M.-H., et al., Four-Stage Framework for Implementing a Chatbot System in Disaster Emergency Operation Data Management: A Flood Disaster Management Case Study. KSCE Journal of Civil Engineering, 2020. 25.
- 6. Ayanouz, S., B.A. Abdelhakim, and M. Benhmed, A Smart Chatbot Architecture Based NLP and Machine Learning for Health Care Assistance. Niss2020.
- 7. Adamopoulou, E. and L. Moussiades, Chatbots: History, technology, and applications. Machine Learning with Applications, 2020. 2: p. 100006.
- 8. Ramesh, K., et al., A Survey of Design Techniques for Conversational Agents, in In Information, communication and computing technology. 2017: Singapore: Springer. p. 336–350.
- 9. Masche, J. and N.-T. Le. A Review of Technologies for Conversational Systems. in International Conference on Computer Science, Applied Mathematics and Applications. 2017.
- 10. Zhu, Y., et al., Proactive Retrieval-Based Chatbots Based on Relevant Knowledge and Goals. Sigir '21, 2021: p. 2000–2004.
- 11. Dhyani, M. and R. Kumar, An intelligent Chatbot using deep learning with Bidirectional RNN and attention model. Materials Today: Proceedings, 2021. 34: p. 817-824.
- 12. Wang, Y., et al., Augmenting Dialogue Response Generation With Unstructured Textual Knowledge. IEEE Access, 2019. 7: p. 1-1.
- 13. Peng, Y., et al., Topic-enhanced emotional conversation generation with attention mechanism. Knowledge-Based Systems, 2019. 163: p. 429-437.
- 14. Yang, M., et al., Personalized response generation by Dual-learning based domain adaptation. Neural Networks, 2018. 103: p. 72-82.
- 15. Lin, T.-H., Y.-H. Huang, and A. Putranto, Intelligent question and answer system for building information modeling and artificial intelligence of things based on the bidirectional encoder representations from transformers model. Automation in Construction, 2022. 142: p. 104483.
- 16. Masum, A.K.M., et al. Transformer Based Bengali Chatbot Using General Knowledge Dataset. in 2021 20th IEEE International Conference on Machine Learning and Applications (ICMLA). 2021.
- 17. Peng, B., et al., GODEL: Large-Scale Pre-Training for Goal-Directed Dialog. arXiv preprint arXiv:2206.11309. 2022.
- 18. Shao, T., et al., Transformer-Based Neural Network for Answer Selection in Question Answering. IEEE Access, 2019. 7: p. 26146-26156.
- 19. Shengjie, S., J. Liu, and Y. Yang, Multi-Layer Transformer Aggregation Encoder for Answer Generation. IEEE Access, 2020. PP: p. 1-1.
- 20. Vaswani, A., et al., Attention is All You Need. Nips'17, 2017: p. 6000–6010.
- 21. Yu, L., et al. Seqgan: Sequence generative adversarial nets with policy gradient. in Proceedings of the AAAI conference on artificial intelligence. 2017.

- 22. Tuan, Y.-L. and H.-y. Lee, Improving Conditional Sequence Generative Adversarial Networks by Stepwise Evaluation. IEEE/ACM Transactions on Audio, Speech, and Language Processing, 2019. PP: p. 1-1.
- 23. Peng, Z. and X. Ma, A survey on construction and enhancement methods in service chatbots design. CCF Transactions on Pervasive Computing and Interaction, 2019. 1(3): p. 204-223.
- 24. Weizenbaum, J., ELIZA—a computer program for the study of natural language communication between man and machine. 1966. 9(1 %J Commun. ACM): p. 36–45.
- 25. Colby, K.M., Artificial Paranoia: A Computer Simulation of Paranoid Processes. 1975, Elsevier Science Inc: New York
- 26. Wallace, R.S., The Anatomy of A.L.I.C.E, in Parsing the Turing Test: Philosophical and Methodological Issues in the Quest for the Thinking Computer, R. Epstein, G. Roberts, and G. Beber, Editors. 2009, Springer Netherlands: Dordrecht. p. 181-210.
- 27. Yan, R., Y. Song, and H. Wu, Learning to Respond with Deep Neural Networks for Retrieval-Based Human-Computer Conversation System. Sigir '16, 2016: p. 55–64.
- 28. Lowe, R., et al., The Ubuntu Dialogue Corpus: A Large Dataset for Research in Unstructured Multi-Turn Dialogue Systems, in SIGDIAL Conference. 2015.
- 29. Lu, Z. and H. Li. A Deep Architecture for Matching Short Texts. in NIPS. 2013.
- 30. Zhou, X., et al., Multi-Turn Response Selection for Chatbots with Deep Attention Matching Network, in Proceedings of the 56th Annual Meeting of the Association for Computational Linguistics. 2018. p. 1118-1127.
- 31. Shu, C., et al., Open Domain Response Generation Guided by Retrieved Conversations. IEEE Access, 2022: p. 1-1.
- 32. Serban, I.V., et al., A Hierarchical Latent Variable Encoder-Decoder Model for Generating Dialogues. Aaai'17, 2017: p. 3295–3301.
- 33. Zhang, W.-N., et al., Neural Personalized Response Generation as Domain Adaptation. World Wide Web, 2019. 22(4): p. 1427–1446.
- 34. Z. L. Gu, H.L., and V. O. K. Li. Incorporating Copying Mechanism in Sequence-to-Sequence Learning. in in Proc. 54th Annu. Meeting Assoc. Comput. Linguistics. 2016.
- 35. Palasundram, K., et al., SEQ2SEQ++: A Multitasking-Based Seq2seq Model to Generate Meaningful and Relevant Answers. IEEE Access, 2021. PP: p. 1-1.
- 36. Rao K Yogeswara and K.S. Rao, Modeling text generation with contextual feature representation and dimension using deep transfer learning and BI-LSTM. Journal of Theoretical Applied Information Technology, 2022. 100(9).
- 37. Zhang, Y., et al. DIALOGPT : Large-Scale Generative Pre-training for Conversational Response Generation. in Annual Meeting of the Association for Computational Linguistics. 2019.
- 38. Yu, S., Y. Chen, and H. Zaidi, AVA: A Financial Service Chatbot Based on Deep Bidirectional Transformers. Frontiers in Applied Mathematics and Statistics, 2021. 7: p. 604842.
- 39. Lin, Z., et al., Caire: An end-to-end empathetic chatbot. in Proceedings of the AAAI conference on artificial intelligence, 2020.
- 40. Nuruzzaman, M. and O.K. Hussain, IntelliBot: A Dialogue-based chatbot for the insurance industry. Knowledge-Based Systems, 2020. 196: p. 105810.
- 41. Wu, Y. and J. Wang, Text Generation Service Model Based on Truth-Guided SeqGAN. IEEE Access, 2020. PP: p. 1-1.
- 42. Diao, S., et al. TILGAN: Transformer-based Implicit Latent GAN for Diverse and Coherent Text Generation. in Findings. Association for Computational Linguistics (ACL). 2021.
- 43. Zhang, J., et al. EnsembleGAN: Adversarial Learning for Retrieval-Generation Ensemble Model on Short-Text Conversation. in Sigir'19. Proceedings of the 42nd International ACM SIGIR Conference on Research and Development in Information.2019.
- 44. Zhu, Q., et al. Retrieval-Enhanced Adversarial Training for Neural Response Generation. In Annual Meeting of the Association for Computational Linguistics. 2018.
- 45. Zhang, L., et al., Retrieval-Polished Response Generation for Chatbot. IEEE Access, 2020. PP: p. 1-1.
- 46. Cuayáhuitl, H., et al., Ensemble-Based Deep Reinforcement Learning for Chatbots. Neurocomputing, 2019. 366.
- 47. Lin, C.-C., A.Y.Q. Huang, and S.J.H. Yang, A Review of AI-Driven Conversational Chatbots Implementation Methodologies and Challenges (1999–2022). 2023. 15(5): p. 4012.
- 48. Brownlee, J., Generative Adversarial Networks with Python: Deep Learning Generative Models for Image Synthesis and Image Translation. 2019: Machine Learning Mastery.
- 49. Patrick Lewis, E.P., et al., , Retrieval-augmented generation for knowledgeintensive nlp tasks. Advances in Neural Information Processing Systems., 2020. 33: p. 9459–9474.