# Large Language Models Converge on Brain-Like Word Representations

Jiaang Li<sup>1,†</sup>, Antonia Karamolegkou<sup>1,†</sup>, Yova Kementchedjhieva<sup>1</sup>, Mostafa Abdou<sup>3</sup>, Sune Lehmann<sup>2,4</sup> & Anders Søgaard<sup>1,2,\*</sup>

<sup>1</sup> Dpt. of Computer Science, University of Copenhagen, Lyngbyvej 2, Copenhagen Ø, DK-2300, Denmark

<sup>2</sup> Pioneer Centre for Artificial Intelligence, University of Copenhagen, Øster Voldgade
3, Copenhagen K, DK-1350, Denmark

<sup>3</sup> Princeton University, Princeton Neuroscience Institute, Rm. 234, US-08544, New Jersey

<sup>4</sup> Technical University of Denmark, Anker Engelundsvej 1, Kgs Lyngby, DK-2800, Denmark

<sup>+</sup> These authors contributed equally to this work.

\* To whom correspondence should be addressed, soegaard@di.ku.dk.

# Abstract

One of the greatest puzzles of all time is how understanding arises from neural mechanics. Our brains are networks of billions of biological neurons transmitting chemical and electrical signals along their connections. Large language models are networks of millions or billions of digital neurons, implementing functions that read the output of other functions in complex networks. The failure to see how meaning would arise from such mechanics has led many cognitive scientists and philosophers to various forms of dualism – and many artificial intelligence researchers to dismiss


large language models as stochastic parrots or jpeg-like compressions of text corpora. We show that human-like representations arise in large language models. Specifically, the larger neural language models get, the more their representations are structurally similar to neural response measurements from brain imaging.

On a daily basis, we depend heavily on interactions with dozens, if not hundreds, of other intelligent beings, some human, some artificial (your car, Alexa, ChatGPT, etc.). In this work, we address two deep, profound mysteries in one go: *whether* there is understanding taking place inside large language models (LLMs) such as Alexa TM or ChatGPT, and *how* understanding takes place in our brains. Our main research question is: Are LLMs as intelligent as they seem, or are they merely 'stochastic parrots'?<sup>1</sup> The (even more interesting) flipside of this question, however, is: Are humans as intelligent as they seem, or are they seem, or LLMs?

There are many ways to approach this question. Artificial intelligence researchers evaluate LLMs by measuring their performance on benchmark data and protocols.<sup>4,5</sup> Doing so, they aim to infer what LLMs have learned, from how they behave. The methodology is behaviorist and has obvious limitations. We instead suggest exploring the inside of LLMs and our brains – or, to be precise, their representational *geometries*. Our experimental flow is represented in Figure 1; see Methods for details.

As Leibniz remarked three centuries ago, if you could blow the brain up to the size of a mill and walk about inside, you would not find understanding. This argument is referred to as Leibniz's Mill. Nothing in how individual axons and dendrites pass messages back and forth seems to explain how we come to have thoughts about the world, how we come to *understand*. In the same way, nothing in how numbers are passed around in neural large language models, explains how semantics would arise from these activities. Several researchers have claimed, relying on arguments remark-

<sup>&</sup>lt;sup>1</sup>The term 'stochastic parrot' was coined by Emily Bender and colleagues<sup>1</sup> to suggest that an LLM 'is not grounded in communicative intent, any model of the world, or any model of the reader's state of mind.' They continue: 'It can't have been, because the training data never included sharing thoughts with a listener, nor does the machine have the ability to do that.' There is growing evidence LLMs *do* have (reasonably good) models of the world.<sup>2–4</sup> We show that, moreover, these models are increasingly brain-like.



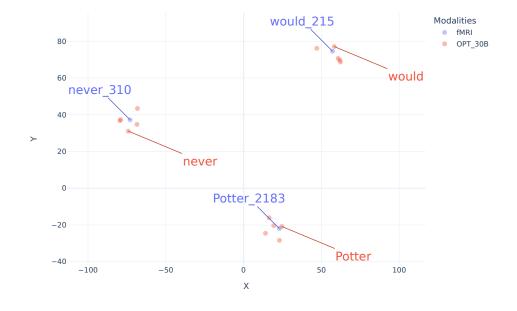
*Figure 1:* Experimental flow and main results. We run experiments with three families of LLMs (comparing LLMs of different sizes within families), three fMRI datasets, and three state-of-the-art projection algorithms, and results are the same across all 27 combinations: LLMs converge toward human-like representations, enabling precision@10 (P@10) retrieval rates of up to 25%, i.e., half of all concepts can be decoded from the fMRI signals. The datasets, our Gaussian smoothing technique, and the projection methods are described in Methods. Right side: **Convergence results for three families of LLMs across three datasets, using Procrustes Analysis**. The task here is: Given a neural response, which word (in a vocabulary of 1,291 words, was read at the time the response was recorded? Chance (baseline) P@10 is < 0.01 (the dotted red lines). Convergence is consistent, and some retrieval rates are remarkably high, decoding almost half of the words correctly to a neighborhood of 10 word forms. More results are presented in the Supplementary Materials.

ably similar to Leibniz', that LLMs are nothing but 'stochastic parrots', 'jpegs of the Internet', or 'simple pattern matchers'. We think that such metaphors are misleading and fail to explain many properties of LLMs. One such property is presented here – the structural similarity between LLM representations and neural response measurements – and we think that this property has serious implications for Leibniz's Mill and its more recent reincarnations.<sup>6,7</sup>

What we find is remarkable structural similarity between how words are represented in LLMs, and the neural response measurements of humans reading the same words. The LLM representations of a vocabulary form a geometry in a *d*-dimensional vector space; and the neural response measurements from one or more participants reading these words in a brain scanner, form in a similar way a geometry in a *d'*-dimensional space. We can compute the structural similarity (degree of isomorphism) between these two geometries by multi-way ridge regression, Representational Similarity Analysis,<sup>8</sup> and Procrustes Analysis<sup>9</sup> (if d = d'), for example. We present experiments for three families of LLMs (as well as static word embeddings), all three of these evaluation methods, across three different datasets. Across the board, we see high degrees of isomorphism, enabling decoding or retrieval performance of up to P@10≈0.2 (with random performance being P@10<0.01). Word-level brain decoding thus seems much more feasible than previously expected.

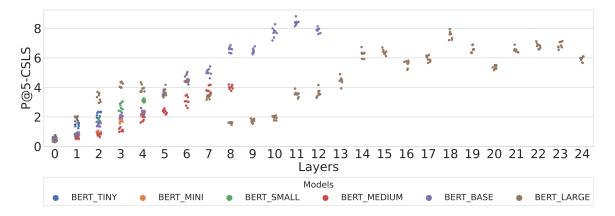
**Results:** Convergence to Word-Level fMRI Measurements. Our main results are presented in Figure 6 and in the Supplementary Material and concern the convergence of three families of LLMs on representations that are remarkably similar to those seen in neural response measurements. These results are consistent across three large-scale fMRI datasets and three mapping methods. The projections map the fMRI vectors to LLM representations, enabling direct comparison of geometries; see Figure 2. We use precision@k (P@k) to quantify the alignment precision of linear projections; see Methods for details. In brief, the P@k score is the fraction of words for which the LLM's representation is a k-nearest neighbor of the fMRI encoding. Word-level decoding thus amounts to simple nearest neighbor retrieval in the projected space. The plots show average and maximum performance across participants.

The scores are plotted by model size, showing the convergence toward brain-like rep-



TSNE for Harry Potter data after Procrustes Analysis

*Figure 2:* t-SNE plot of fMRI and LLM representations using OPT-30b (large, uncased) over select target words from dataset 10. We evaluate the retrieval performance of our alignments using precision@k, which measures the ratio of word tokens  $w_i$ , e.g., for k = 5, 'Potter<sub>2183</sub>', whose fMRI representations are projected into the LLM space such that the LLM representation for the word type w, e.g., *Potter*, is among the 5-nearest neighbors of  $w_i$ . In this case, the neural activity associated with 'never<sub>313</sub>' is not read as *writing* directly – but still with *words* as the top-5 guess. That said, the words *Potter* and *would* are decoded correctly by our alignment (top-1 guess or P@1).



*Figure 3:* Alignment precision results across layers. The alignment with fMRI improves with model depth, for BERT and Procrustes Analysis; see Supplementary Materials for similar results for other LLMs and projection methods.

resentations as LLMs increase in size. The best scores indicate that LLMs up to 1.5B parameters can achieve alignments such that a bit more than 1 in 5 words are decoded correctly,<sup>2</sup> and a bit more than 2 in 5 almost correctly (within neighborhoods of 20-30 word forms); see Supplementary Materials for more analysis. The results are obtained with limited supervision for learning the mapping. In fact, we only rely on 950 data points to induce this linear projection, a small number given the high dimensionality of the derived word representations; see Methods for details. It is likely that somewhat better mappings can be induced with more supervision – a question we briefly explore in the Supplementary Materials.

**Results: Where are LLMs Most Brain-Like?** We also consider at what layers the different language models align best with the representations extracted from the fMRI data. The results presented in Figure 3 and the Supplementary Materials are unambiguous and show that deeper representations align better with neural response measurements. This holds across all architectures and model sizes.

Interestingly, the alignment improvements at deeper layers do not wear off to reach a plateau. Our results, in fact, suggest that better alignment results can be achieved by training even deeper models. This may also explain the strong correlation between

<sup>&</sup>lt;sup>2</sup>The reason we count P@5 or P@10 as correct decoding is that a neighborhood of 5-10 words will tend to consist of inflections of the same lemma or synonymous words<sup>11</sup>. P@1 would amount to guessing the lemma, the exact inflection, and the correct spelling variant.

depth and generalization often observed in the literature.<sup>12</sup>

**Discussion**. Our results have direct philosophical and practical implications. As for the philosophical impact, there is currently a very lively debate about whether large language models exhibit 'understanding'.<sup>3,4</sup> Half of the AI community (51%) – according to a recent survey<sup>4</sup> – are willing to attribute non-trivial understanding to large language models (LLMs). The other half of the community (49%) argue that the illusion of understanding is the result of an Eliza effect. The research question, as formulated by 4, is:

"do these systems (or will their near-term successors) actually, even in the absence of physical experience, create something like the rich concept-based mental models that are central to human understanding, and, if so, does scaling these models create even better concepts?"

Our results suggest the answer to both questions are affirmative. Our finding, by the way, is also corroborated by previous results suggesting that language models for different languages converge on similar knowledge representations.<sup>13</sup> This may be a side-effect of inducing 'something like the rich concept-based mental models that are central to human understanding'.

This provides a new point of departure for studying how semantics arises in biological systems. LLMs are trained to predict the next stimulus and implicitly induce word models. Philosophers argue whether structural similarities (isomorphisms, homomorphisms, etc.) between representations and what is represented, is sufficient for content.<sup>14</sup> One observation that goes all the way back to Carnap's *Aufbau*<sup>15</sup> is: Structural similarities are generally trivial to obtain, but if the relations (distances in the vector space) serve a purpose, structural similarities can ground content. Structural similarity is evidently sufficient to solve semantic problems, such as bilingual dictionary induction<sup>16</sup> or multi-modal alignment.<sup>17</sup> The fact that fMRI vectors exhibit structural similarities to LLMs (and by transitivity, across languages and to computer vision models), is suggestive of such similarities playing a role in grounding.

# Methods

## Data description and pre-processing

## fMRI datasets

fMRI is a non-invasive neural response measurement technique that records on a spatial resolution in the region of 1 to 6 millimetres, higher than any other technique. fMRI records activity (blood flow) in the entire network of brain areas engaged when subjects undertake particular tasks. On the downside, fMRI is somewhat susceptible to influences of non-neural changes, and the temporal response is poor relative to the electrical signals that define neuronal communication. To compensate for low temporal resolution, we introduce Gaussian smoothing below.

fMRI measurements of human neural responses during reading or listening are somewhat difficult to obtain. It is expensive, requires a large number of participants, and requires the participants to lie still during reading for extended periods of time. We list three datasets below that we use in our experiments. We see small differences across the three datasets (like we see small differences across language model families and alignment methods), but the general trend remains the same.

The datasets are: Harry Potter Dataset 18 (8 subjects), Pereira Dataset 19 (16 subjects), and Natural Stories Audio Dataset 20 (19 subjects). All three datasets are publicly available.

### Gaussian smoothing

Gaussian smoothing has been used before to study speech-aligned fMRI data.<sup>21,22</sup> In cases where fMRI data is not collected at the granularity of individual words, we can use Gaussian smoothing to generate word-level fMRI information. For instance, to obtain the fMRI vector for a specific word like "Harry" at a given time point t (Harry<sub>t</sub>), we can extract the fMRI vectors for a certain timeframe T around t, such as  $t \pm T$  seconds. We then apply Gaussian smoothing to this set of vectors, resulting in a final vector that represents the fMRI information for the word "Harry<sub>t</sub>".

This approach has potential benefits for fMRI analysis in various applications, such as studies of language processing and cognitive neuroscience. By generating word-level fMRI information using Gaussian smoothing, we can potentially extend scope from sequence-level to word-level,

and improve the interpretability and accuracy of the results obtained from fMRI analyses. Extracting word-level signals differentiates our work from much other work, but was also shown to be crucial in recent work on brain decoding.<sup>23</sup>

## Models

### Non-auto-regressive models

Non-auto-regressive models are a type of machine learning models that take in an entire input sequence of text and generate a single output vector representation for the entire sequence. Training such models, we mask a fraction of the words in the input text. The language model is then expected to predict the masked words based on the other words in the text. We use the BERT family of language models<sup>24</sup> as an example of a non-auto-regressive model family.

## Auto-regressive models

Auto-regressive models generate output sequences by predicting each element in the sequence based on the previously generated elements. In other words, the output is generated one element at a time, with the model conditioned on the previous output elements. These language models are used to generate text, but typically provide slightly worse similarity estimates. We use two auto-regressive language model families: GPT2<sup>25</sup> and OPT.<sup>26</sup>

## Comparison and projection methods

### **Representational Similarity Analysis**

Relational Similarity Analysis (RSA) is a multivariate analysis technique commonly used in cognitive neuroscience and computational linguistics to compare the similarity between two sets of representations. RSA can be used to measure the similarity between the neural activity patterns observed in the fMRI data and the representations learned by LLMs. RSA operates by first representing the neural activity and language model features as vectors in a high-dimensional space. The similarity between these vectors is then quantified using a rank-based correlation metric.<sup>27</sup> Specifically, we use the second-order Spearman's correlation coefficient as a way of measuring structural similarity or degree of isomorphism.

### **Ridge regression**

Ridge regression is a widely used method in statistics and machine learning to address the issue of multicollinearity, which can arise when there are highly correlated predictor variables in a linear regression model. We use ridge regression for every target dimension in our data, modeling the relationship between the brain signals and the individual dimensions in the language model representations. Specifically, ridge regression adds a penalty term to the standard least squares regression objective function, which shrinks the magnitude of the regression coefficients towards zero, effectively reducing the impact of less informative predictors. This regularization technique helps prevent overfitting and can improve the generalization performance of the model See more details in Supplementary Materials.

#### **Procrustes Analysis**

We use Procrustes Analysis, a form of statistical shape analysis, to align brain fMRI representations with those of language models, using a bimodal dictionary. Procrustes Analysis is a method for matching corresponding points in two shapes and finding the transformation (translation, rotation, and scaling) that best aligns them. Specifically, we seek to find the orthogonal matrix  $\Omega$  that optimally maps the brain fMRI matrix *A* representing brain responses to the words onto the language model matrix *B*, i.e. the language model representations of the words, using the min<sub>*R*</sub>  $|R - M|_F$  problem subject to  $R^T R = I$ , which can be solved using singular value decomposition with  $R = UV^T$ . To evaluate the effectiveness of the alignment, we induce it from a small set of point pairs and test it on held-out data. We stress that successful alignment is contingent on the source and target spaces having the same dimensionality. If a mismatch occurs, we employ principle component analysis to reduce the dimensionality of the larger space. To evaluate the alignment, we induce it from a small set of point pairs and test it on held-out data. It is essential that the source and target spaces have the same dimensionality for successful alignment. In cases where a mismatch occurs, we employ principle component analysis to reduce the dimensionality of the larger space.

# References

- [1] Bender, E. M., Gebru, T., McMillan-Major, A. & Shmitchell, S. On the dangers of stochastic parrots: Can language models be too big? In *Proceedings of the 2021 ACM Conference on Fairness, Accountability, and Transparency,* FAccT '21, 610–623 (Association for Computing Machinery, New York, NY, USA, 2021). URL https://doi.org/10.1145/3442188.3445922.
- [2] Garneau, N. et al. Analogy training multilingual encoders. Proceedings of the AAAI Conference on Artificial Intelligence 35, 12884–12892 (2021). URL https://ojs.aaai.org/index. php/AAAI/article/view/17524.
- [3] Søgaard, A. Understanding models understanding language. Synthese 200, 1–16 (2022).
- [4] Mitchell, M. & Krakauer, D. C. The debate over understanding in ai's large language models. Proceedings of the National Academy of Sciences 120, e2215907120 (2023). URL https: //www.pnas.org/doi/abs/10.1073/pnas.2215907120.https://www.pnas.org/doi/pdf/ 10.1073/pnas.2215907120.
- [5] Lewkowycz, A. *et al.* Beyond the imitation game: Quantifying and extrapolating the capabilities of language models. Tech. Rep. (2022).
- [6] Block, N. Troubles with functionalism. *Minnesota Studies in the Philosophy of Science* 9, 261–325 (1978).
- [7] Dennett, D. C. Toward a cognitive theory of consciousness. *Minnesota Studies in the Philosophy of Science* **9** (1978).
- [8] Kriegeskorte, N., Mur, M. & Bandettini, P. Representational similarity analysis connecting the branches of systems neuroscience. *Front. Syst. Neurosci.* 2, 4 (2008).
- [9] Kementchedjhieva, Y., Ruder, S., Cotterell, R. & Søgaard, A. Generalizing Procrustes analysis for better bilingual dictionary induction. In *Proceedings of the 22nd Conference on Computational Natural Language Learning*, 211–220 (Association for Computational Linguistics, Brussels, Belgium, 2018). URL https://aclanthology.org/K18-1021.
- [10] Wehbe, L., Vaswani, A., Knight, K. & Mitchell, T. Aligning context-based statistical models of language with brain activity during reading. In *Proceedings of the 2014 Conference on Empirical Methods in Natural Language Processing (EMNLP)*, 233–243 (Association for Computational Linguistics, Doha, Qatar, 2014). URL https://aclanthology.org/D14-1030.

- [11] Kementchedjhieva, Y., Hartmann, M. & Søgaard, A. Lost in evaluation: Misleading benchmarks for bilingual dictionary induction. In *Proceedings of the 2019 Conference on Empirical Methods in Natural Language Processing and the 9th International Joint Conference on Natural Language Processing (EMNLP-IJCNLP)*, 3336–3341 (Association for Computational Linguistics, Hong Kong, China, 2019). URL https://aclanthology.org/D19–1328.
- [12] Goodfellow, I. J., Bulatov, Y., Ibarz, J., Arnoud, S. & Shet, V. Multi-digit number recognition from street view imagery using deep convolutional neural networks (2014). URL https: //arxiv.org/pdf/1312.6082.pdf.
- [13] Vulić, I., Ruder, S. & Søgaard, A. Are all good word vector spaces isomorphic? In Proceedings of the 2020 Conference on Empirical Methods in Natural Language Processing (EMNLP), 3178–3192 (Association for Computational Linguistics, Online, 2020). URL https://aclanthology.org/2020.emnlp-main.257.
- [14] Shea, N. Content and its vehicles in connectionist systems. *Mind and Language* 22, 246–269 (2007).
- [15] Carnap, R. The Logical Structure of the World (Berkeley: University of California Press, 1967).
- [16] Søgaard, A., Vulić, I., Ruder, S. & Faruqui, M. Cross-Lingual Word Embeddings. Synthesis Lectures on Human Language Technologies (Morgan & Claypool Publishers, United States, 2019), 2 edn.
- [17] Li, J., Kementchedjhieva, Y. & Søgaard, A. Implications of the convergence of language and vision model geometries (2023). 2302.06555.
- [18] Wehbe, L. *et al.* Simultaneously uncovering the patterns of brain regions involved in different story reading subprocesses. *PLoS One* **9**, e112575 (2014).
- [19] Pereira, F. *et al.* Toward a universal decoder of linguistic meaning from brain activation. *Nature Communications* **9** (2018).
- [20] Zhang, Y., Han, K., Worth, R. & Liu, Z. Connecting concepts in the brain by mapping cortical representations of semantic relations. *bioRxiv* (2020). URL https://www.biorxiv.org/ content/early/2020/03/26/649939. https://www.biorxiv.org/content/early/2020/ 03/26/649939.full.pdf.

- [21] Bingel, J., Barrett, M. & Søgaard, A. Extracting token-level signals of syntactic processing from fMRI - with an application to PoS induction. In *Proceedings of the 54th Annual Meeting* of the Association for Computational Linguistics (Volume 1: Long Papers), 747–755 (Association for Computational Linguistics, Berlin, Germany, 2016). URL https://aclanthology.org/ P16–1071.
- [22] Brodoehl, S., Gaser, C., Dahnke, R., Witte, O. W. & Klingner, C. M. Surface-based analysis increases the specificity of cortical activation patterns and connectivity results. *Scientific Reports* **10** (2020).
- [23] Tang, J., LeBel, A., Jain, S. & Huth, A. G. Semantic reconstruction of continuous language from non-invasive brain recordings. *bioRxiv* (2022). URL https://www.biorxiv.org/ content/early/2022/09/29/2022.09.29.509744. https://www.biorxiv.org/content/ early/2022/09/29/2022.09.29.509744.full.pdf.
- [24] Devlin, J., Chang, M.-W., Lee, K. & Toutanova, K. BERT: Pre-training of deep bidirectional transformers for language understanding. In *Proceedings of the 2019 Conference of the North American Chapter of the Association for Computational Linguistics: Human Language Technologies, Volume 1 (Long and Short Papers)*, 4171–4186 (Association for Computational Linguistics, Minneapolis, Minnesota, 2019). URL https://aclanthology.org/N19–1423.
- [25] Radford, A. et al. Language models are unsupervised multitask learners (2019).
- [26] Zhang, S. et al. Opt: Open pre-trained transformer language models (2022). 2205.01068.
- [27] Lepori, M. & McCoy, R. T. Picking BERT's brain: Probing for linguistic dependencies in contextualized embeddings using representational similarity analysis. In *Proceedings of the 28th International Conference on Computational Linguistics*, 3637–3651 (International Committee on Computational Linguistics, Barcelona, Spain (Online), 2020). URL https://aclanthology.org/2020.coling-main.325.
- [28] Radovanović, M., Nanopoulos, A. & Ivanović, M. Hubs in space: Popular nearest neighbors in high-dimensional data. J. Mach. Learn. Res. 11, 2487–2531 (2010).
- [29] Conneau, A., Lample, G., Ranzato, M., Denoyer, L. & Jégou, H. Word Translation Without Parallel Data. In *Proceedings of ICLR 2018* (2018). URL http://arxiv.org/abs/1710.04087. 1710.04087.

- [30] Zhu, Y. et al. Aligning books and movies: Towards story-like visual explanations by watching movies and reading books. 2015 IEEE International Conference on Computer Vision (ICCV) 19–27 (2015).
- [31] Trinh, T. H. & Le, Q. V. A simple method for commonsense reasoning. *ArXiv* abs/1806.02847 (2018).
- [32] Gao, L. et al. The pile: An 800gb dataset of diverse text for language modeling. CoRR abs/2101.00027 (2021). URL https://arxiv.org/abs/2101.00027. 2101.00027.
- [33] Baumgartner, J., Zannettou, S., Keegan, B., Squire, M. & Blackburn, J. The pushshift reddit dataset. *CoRR* abs/2001.08435 (2020). URL https://arxiv.org/abs/2001.08435. 2001. 08435.
- [34] Paszke, A. et al. Pytorch: An imperative style, high-performance deep learning library. In Advances in Neural Information Processing Systems 32, 8024-8035 (Curran Associates, Inc., 2019). URL http://papers.neurips.cc/paper/ 9015-pytorch-an-imperative-style-high-performance-deep-learning-library. pdf.
- [35] Wolf, T. et al. Transformers: State-of-the-art natural language processing. In Proceedings of the 2020 Conference on Empirical Methods in Natural Language Processing: System Demonstrations, 38–45 (Association for Computational Linguistics, Online, 2020). URL https://aclanthology.org/2020.emnlp-demos.6.

**Author Contributions.** The first and last authors designed the study and the model. The first and second authors performed the analyses and implemented the model. All authors analyzed the results and wrote the paper.

**Competing Interests.** The authors declare that they have no competing financial interests.

Additional Information. Supplementary Information is available for this paper. Code will be available at https://github.com/coastalcph/brainlm.

# **Supplementary Materials**

## **Supplementary Information**

**Ridge Regression** The models are trained to predict the signal of word w in layer l, denoted as  $y_{lw}$ , using the vector of fMRI voxels for that word,  $x^w$ . For each subject and layer l, we employ cross-validation to estimate the predictiveness of the fMRI representation of the word in each dimension i. In each fold, the fMRI data matrix, denoted as  $X = x_{w^1}, x_{w^2}, ..., x_{w^n}$ , and the semantic vector matrix, denoted as  $Z = z_{w^1}, z_{w^2}, ..., z_{w^n}$ , are split into corresponding training and validation matrices which are individually normalized to have a mean of 0 and a standard deviation of 1 for each dimension across words, ending with training matrices  $X^R$  and  $Z^{R,l}$ , as well as validation matrices  $X^V$  and  $Z^{V,l}$ . Using the training fold, we estimate a model  $\theta^{i,l}$  as follows:

$$\arg\min_{\theta^{i,l}} ||z^{R,i} - X^R \theta^{i,l}||_2^2 + \lambda^i ||\theta^{i,l}||_2^2$$

To identify the best  $\lambda^i$  for each dimension *i* that minimizes the nested cross-validation error, we employ a ten-fold nested cross-validation. Subsequently, we estimate  $\theta^{i,l}$  using  $\lambda^i$  on the entire training fold. Thus, the predictions for each dimension in the validation fold are obtained as  $p^l = X^V \theta^{i,l}$ .

**Cross-domain Similarity Local Scaling (CSLS)** Nearest neighbors are naturally asymmetric, which means if y is a K-NN of x, it does not follow that x is also a K-NN of y. In high-dimensional spaces,<sup>28</sup> the nearest neighbor rule can lead to a phenomenon called hubness, where some vectors (hubs) are nearest neighbors of many other points, while others (anti-hubs) are not nearest neighbors of any point. This is detrimental to matching pairs based on the nearest neighbor rule. To address this issue, Conneau et al. propose a bi-partite neighborhood graph,<sup>29</sup> in which each word of a given dictionary is connected to its *K* nearest neighbors in the other language. The neighborhood of a mapped source word embedding  $Wx_s$ , denoted as  $N_T(Wx_s)$ , is represented on the bipartite graph. It consists of *K* elements, all of which are words from the target language. Similarly, the neighborhood of a target word *t*, denoted as  $N_S(y_t)$ . The mean similarity between a source embedding  $x_s$  and its corresponding target neighborhood

is considered as

$$r_T(Wx_s) = \frac{1}{K} \sum_{y_t \in N_T(Wx_s)} \cos(Wx_s, y_t),$$

where cos(.,.) means cosine similarity. They use  $r_S(y_t)$  to represent the mean similarity of a target word  $y_t$  to its neighborhood. The definition of Cross-domain Similarity Local Scaling (CSLS) between mapped source words and target words is

Datasets	Total # of Params	Attention Heads	Hidden Size	Hidden Layers	LMs
	4.4M	2	128	2	BERT_TINY
	11.3M	4	256	4	BERT_MINI
BooksCorpus <sup>30</sup> ;	29.1M	8	512	4	BERT_SMALL
English Wikipedia <sup>24</sup>	41.7M	8	512	8	BERT_MEDIUM
	110.1M	12	768	12	BERT_BASE
	336M	16	1,024	24	BERT_LARGE
	117M	12	768	12	GPT2_BASE
WebText <sup>25</sup>	345M	16	1,024	24	GPT2_Medium
	762M	20	1,280	36	GPT2_LARGE
	1,542M	25	1,600	48	GPT2_XL
BooksCorpus; CC-Stories <sup>31</sup> ; CCNewsV2 <sup>26</sup> ; The Pile <sup>32</sup> ; Pushshift.io Reddit dataset <sup>33</sup>	125M 1.3B 6.7B 30B	12 32 32 56	768 1,024 4,096 7,168	12 24 32 48	OPT_125M OPT_1.3B OPT_6.7B OPT_30B

$$CSLS(Wx_s, y_t) = 2cos(Wx_s, y_t) - r_T(Wx_s) - r_S(y_t).$$

Table 1: The 14 language models used in our experiments. Table 3 lists the links of LMs.

Datasets	U.W.	P@1	P@5	P@10	P@30	P@50	P@100
Harry Potter	1291	0.07	0.36	0.71	2.14	3.56	7.12
Pereira	2561	0.04	0.20	0.39	1.17	1.95	3.90
Natural Stories (story one)	381	0.26	1.31	2.62	7.87	13.12	26.25

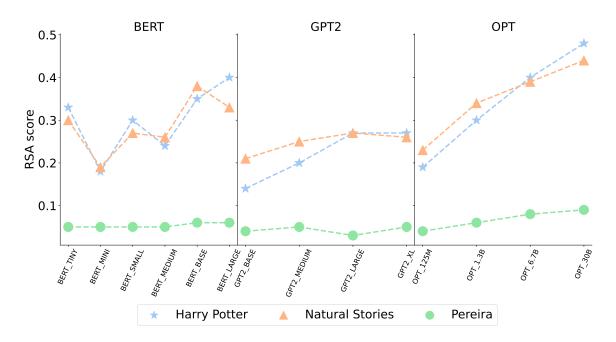
*Table 2:* The random retrieval baseline precision-at-*k* (P@*k*) with  $k \in \{1, 5, 10, 30, 50, 100\}$  of three datasets. The baselines are calculated by the U.W. in stimulus content, respectively. U.W. = the number of unique words.

**Implementation** Our implementation is based on PyTorch v.1.13.1<sup>34</sup> and Transformer v4.25.1<sup>35</sup> for Python 3.9.13 and builds on code from the repositories in Table 3.

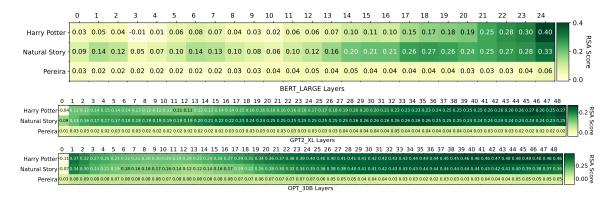
LMs	Links		
BERT_TINY	https://huggingface.co/google/bert_uncased_L-2_H-128_A-2		
BERT_MINI	https://huggingface.co/google/bert_uncased_L-4_H-256_A-4		
BERT_SMALL	https://huggingface.co/google/bert_uncased_L-4_H-512_A-8		
BERT_MEDIUM	https://huggingface.co/google/bert_uncased_L-8_H-512_A-8		
BERT_BASE	https://huggingface.co/bert-base-uncased		
BERT_LARGE	https://huggingface.co/bert-large-uncased		
GPT2_BASE	https://huggingface.co/gpt2		
GPT2_MEDIUM	https://huggingface.co/gpt2-medium		
GPT2_LARGE	https://huggingface.co/gpt2-large		
GPT2_XL	https://huggingface.co/gpt2-xl		
OPT_125M	https://huggingface.co/facebook/opt-125m		
OPT_1.3B	https://huggingface.co/facebook/opt-1.3b		
OPT_6.7B	https://huggingface.co/facebook/opt-6.7b		
OPT_30B	https://huggingface.co/facebook/opt-30b		

Table 3: Links of 14 Transformer-based language models used in our experiments.

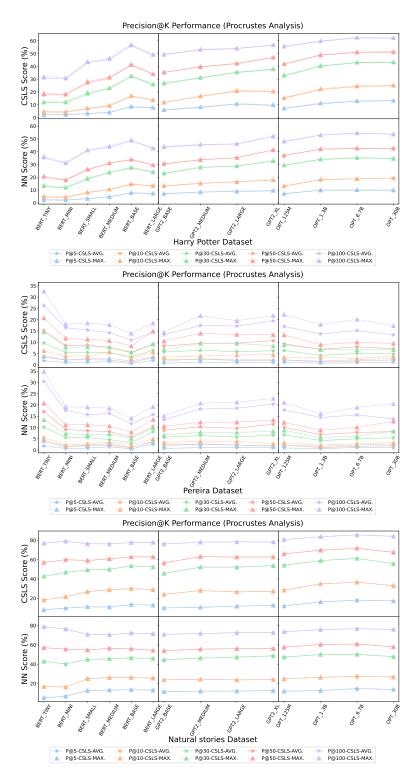
# **Supplementary Figures**



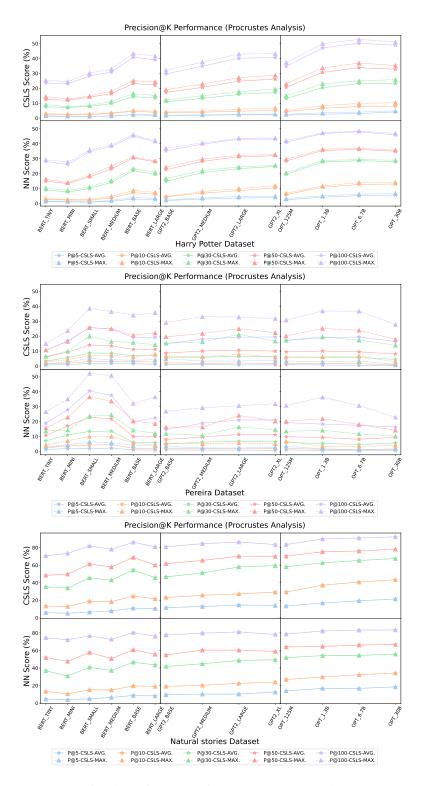
*Figure 4:* Convergence results for three families of LLMs using Relational Similarity Analysis. See Figure 6 and 8 for the results with Procrustes Analysis and Ridge Regression.



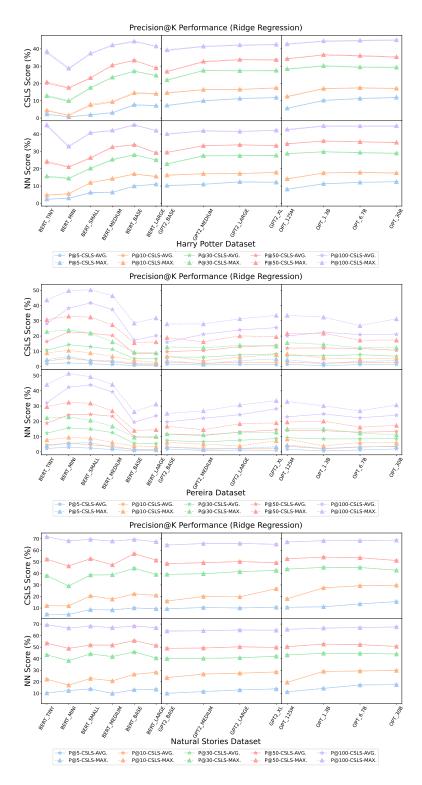
*Figure 5:* Alignment precision results across layers. The alignment with fMRI improves with model depth, for BERT\_LARGE, GPT2\_XL and OPT\_30B with Relational Similarity Analysis.



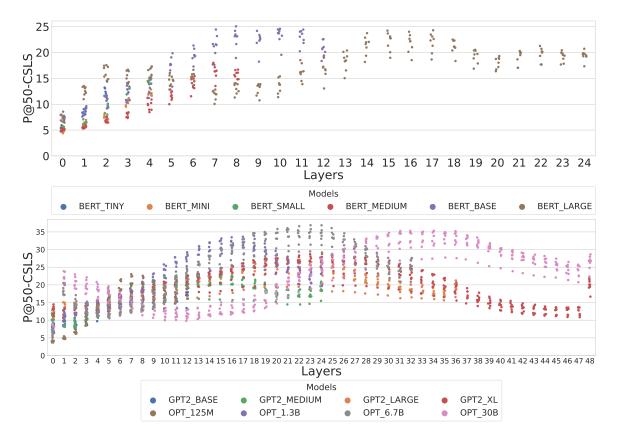
*Figure 6:* Convergence results for three families of LLMs across three datasets, using Procrustes Analysis with PCA. See the random retrieval precision baseline in Table 2. Convergence is consistent, and some retrieval rates are remarkably high, decoding almost half of the words correctly to a neighborhood of 10 word forms.



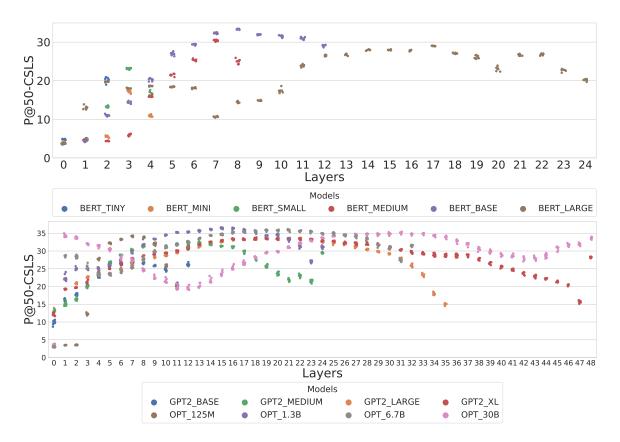
*Figure 7:* Convergence results for three families of LLMs across three datasets, using Procrustes Analysis with Gaussian random projection. See the random retrieval precision baseline in Table 2.



*Figure 8:* Convergence results for three families of LLMs using Ridge Regression. See the random retrieval precision baseline in Table 2, and Figure 6 and 7 for results with Procrustes Analysis.



*Figure 9:* Alignment precision results across layers. The alignment with fMRI (Harry Potter dataset) improves with model depth for LLMs and Procrustes Analysis with Gaussian Random Projection.



*Figure 10:* Alignment precision results across layers. The alignment with fMRI (Harry Potter dataset) improves with model depth for LLMs and Ridge Regression with Gaussian Random Projection.