An Empirical Study on Challenging Math Problem Solving with GPT-4

Yiran Wu Pennsylvania State University yiran.wu@psu.edu Feiran Jia Pennsylvania State University feiran.jia@psu.edu

Shaokun Zhang Pennsylvania State University shaokun.zhang@psu.edu Hangyu Li Imperial College London h16021@ic.ac.uk

Yue Wang Microsoft Research Redmond wang.yue@microsoft.com

Yin Tat Lee University of Washington yintat@uw.edu Richard Peng University of Waterloo y5peng@uwaterloo.ca

Erkang Zhu

Microsoft Research Redmond

ekzhu@microsoft.com

Qingyun Wu Pennsylvania State University qingyun.wu@psu.edu Chi Wang Microsoft Research Redmond wang.chi@microsoft.com

Abstract

Employing Large Language Models (LLMs) to address mathematical problems is an intriguing research endeavor, considering the abundance of math problems expressed in natural language across numerous science and engineering fields. While several prior works have investigated solving elementary mathematics using LLMs, this work explores the frontier of using GPT-4 for solving more complex and challenging math problems. We evaluate various ways of using GPT-4. Some of them are adapted from existing work, and one is MathChat, a conversational problem-solving framework newly proposed in this work. We perform the evaluation on difficult high school competition problems from the MATH dataset, which shows the advantage of the proposed conversational approach.

1 Introduction

With Large Language Models (LLMs) demonstrating remarkable proficiency in various tasks spanning diverse domains [1], it is compelling to explore the potential of LLMs in tackling mathematical problems considering the crucial role of mathematics [34] and the prevalence of mathematical problems expressed in natural language throughout numerous scientific and engineering disciplines. Prior works on this endeavor mostly concern relatively simple math problems such as elementary school math [4, 18, 24], or concerns a specific aspect of math problem solving, for instance, arithmetic operations and reasoning [12], and quantitative reasoning [16]. In this work, we investigate the frontier of GPT-4 [22], arguably the most advanced LLM to date, on advanced math problem-solving.

Creative ways of using LLMs to solve math problems have emerged lately [3, 6, 40, 31, 36]; however, they are rarely evaluated on GPT-4. [9] and [1] performed studies on math problem solving with GPT-3.5 and an early version of GPT-4 respectively, reporting interesting observations on the capability and limitations of recent LLMs on this endeavor. In this work, we adapt and evaluate several existing methods of using LLMs to the usage of GPT-4, including a vanilla prompt, Program of Thoughts




Figure 1: Example of a math problem-solving process with MathChat. The user proxy agent initiates a conversation by sending the math problem to be solved, along with a preset prompt to GPT-4 (the LLM assistant). From GPT-4's response, the user proxy agent extracts all code and executes them sequentially. Valid code from previous runs is recorded and will be executed together with the new code to reflect the step-by-step reasoning progress of the model. The results will be returned to GPT-4 and GPT-4 will continue its problem-solving process. While GPT-4 solves this problem with only one turn of user message in this example, our framework allows multi-turn conversations and additional query handling, shown in Figure 3. The user proxy agent will do pattern-matching (in our case, the appearance of \boxed{} containing a final answer) in the assistant's response to determine whether to end the conversation.

(PoT) prompt [3], and Program Synthesis prompt [6]. We further propose MathChat, a conversational framework tailored to chat-based LLMs, where the math problem is solved with a mock conversation between the model and a user proxy agent (See Figure 1 for an example and Figure 2 for the workflow). We perform the evaluation on the MATH dataset [11], a comprehensive collection of mathematical problems derived from various competitions and educational levels. Our study targets the level-5 difficulty problems within this dataset, which primarily consist of challenging high school competition problems that even college students find difficult. The evaluation shows that MathChat can further improve previous prompting methods by 6%, and it can reach 60% accuracy on half of the categories while having competitive performance across all categories. We also demonstrate the extensibility of MathChat with different prompts and different tools.

2 Existing methods of using LLMs on math problem solving

In this section, we introduce the various methods of using LLMs from existing literature that can be applied to solve math problems. We first introduce techniques specifically designed for mathematical problem-solving and then summarize the general approaches. From our investigation, we only find one method [6] that targets challenging math problems, while most other methods are evaluated on elementary school math [4, 18, 24].

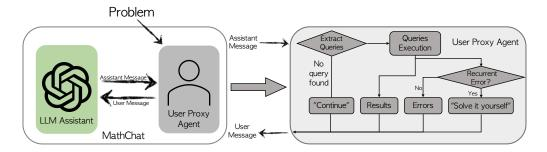


Figure 2: MathChat workflow: After a math problem is fed into MathChat, the user proxy agent will initiate a conversation with the LLM Assistant to solve the problem. In each turn of interaction, the user proxy agent processes the message from the assistant (Assistant Message) and responds with a User Message. This process continues until the user proxy agent detects a certain pattern to end the conversation. The process in the rectangular on the right-hand side of the figure shows the inner workflow of the user proxy agent once an Assistant Message is received. It shows the functionality of executing any tool-using queries, such as Python code. It is also responsible for giving different instructions corresponding to different types of messages from the LLM Assistant (More in Appendix A). To illustrate this feature of the proxy agent, we give a concrete example in Figure 3.

Methods tailored for math solving. Despite creative methods to use LLMs for different tasks, there are only a few methods proposed that target math problem-solving. One particular endeavor is using LLMs to offload arithmetic calculations and other basic operations involved in math problem-solving to programs. Specifically, [10] uses Codex [2] to decompose math problems into runnable steps by interleaving CoT prompting with code, resulting in an executable Python code to solve math problems. [6, 3] also use Codex to generate code-based answers to problems. While [3, 10] prompt the model to tackle math word problems, [6] investigates the ability of program-aided coding on university-level problems, including randomly sampled problems from the MATH [11] dataset. Other than using Python, [33] proposes a method for basic arithmetic and logical problems, that concatenates the generated answer back to the problem and lets the model predict the original conditions to verify the correctness of this answer. Among these methods, [6, 3] can be used with zero-shot prompts to solve math problems. MathPrompter is another method tailored for math solving but it specifically targets improving arithmetic operations and reasoning performance of LLMs [12].

General approaches. General approaches that can be used to improve math solving include (1) chain-of-thought prompting [32, 15], (2) multi-stage prompting [8, 14, 26, 5, 13, 39, 23, 37, 35, 30], (3) tool-using [10, 3, 6, 28, 23, 37]; and (4) self-consistency [31, 20]. Among them, here we review some of the latest ones. [28] trains a Toolformer that can decide when to send API calls. [23] use few-shot prompting to interleave step-by-step reasoning and tool-using. ART [23] maintains a library of demonstrations, such as using calculators, and retrieves the most similar examples for prompting a new problem. [20] first generates an output using GPT-3.5 and uses the same model to give feedback on the output, then the model is asked to refine the output based on the feedback. Although these general approaches can be applied to solve math word problems, these methods are not tailored for solving math problems and are mostly evaluated on easier math tasks.

Due to the page limit, we include a comprehensive discussion on existing methods in Appendix C.

3 MathChat: A conversational framework for math problem solving

In this section, we introduce MathChat, a conversational framework for math problem-solving.

A conversational framework with user proxy agent. MathChat is a framework that simulates a mock conversation between an LLM assistant (GPT-4 in our case) and a user proxy agent. Here a user proxy agent is an agent playing the user's role in conversations with the LLM assistant. In MathChat, the assistant and the user proxy agent work together to solve the math problem. The workflow of this framework is presented in Figure 2. The user proxy agent takes a math problem to be solved as input and would initiate a conversation with the LLM assistant. The initial message from the user proxy agent consists of an initial prompt and the problem to be solved. The initial prompt is used to

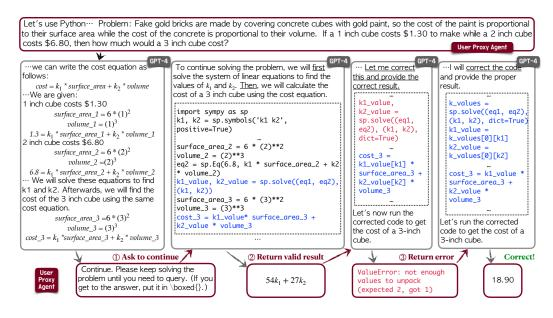


Figure 3: An example demonstrating how the user proxy agent handles different types of messages received from GPT-4 in MathChat. Specifically, the user proxy agent may respond in the following ways: (1) asking the assistant to continue because no code block (i.e., query) is detected; (2) returning the valid results from code execution; and (3) returning the error message from Python execution. Note that GPT-4 may change the query if the old code is undesired based on the messaged from the user proxy agent. In the last step, GPT-4 corrects the query, and the final result is returned.

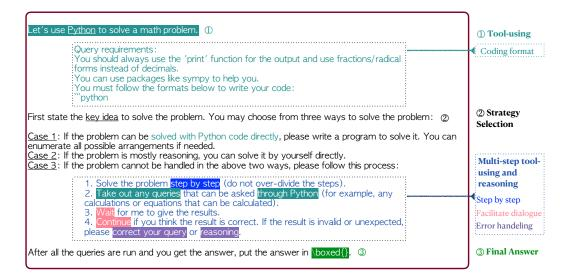


Figure 4: The prompt used in the initial message of the user proxy agent in MathChat. It instructs the LLM assistant to solve a problem collaboratively with the user proxy agent in a certain way.

instruct the LLM assistant to solve the problem collaboratively with the user (effectively the user proxy agent in the MathChat system) in a certain desired manner. This framework is designed in this conversational manner in order to leverage the chat-optimized feature of state-of-the-art LLMs, e.g., GPT-4. Another distinct benefit of this framework is that it enables multi-turn dialogues, which can be particularly useful in addressing complex issues that require multi-step reasoning and tool using.

Prompting and tool-using in MathChat. With proper modifications, effective prompting methods from existing research, such as CoT and tool-using, can be integrated into the MathChat framework.

Specifically, for the prompt in the initial message, we aggregate multiple effective prompting techniques to instruct the LLM assistant. We present the designed prompt in Figure 4, which consists of three main components.

- Tool-using Prompt: This component prompts the LLM to use Python programming in the correct format to tackle the problem. We use the 'query requirement' subsection to specify the coding format so that the user proxy agent can parse the code and return the corresponding results.
- Problem-Solving Strategy Selection Prompt: This component instructs the assistant to select from three possible problem-solving strategies and to perform multi-stage reasoning and tool-using in the last strategy. The problem-solving strategies include the following three cases, which cover the most effective strategies from existing literature on math problem-solving. (*Case 1*) Write a Python program to solve the problem directly. This corresponds to single-stage tool-using methods similar to [10, 6, 3]. (*Case 2*) Solve the problem directly without Python. This strategy allows GPT-4 to exercise its inherent reasoning capacity to solve the problem at hand. (*Case 3*) Solve the problem step by step and use Python to help with math operations. If the first two ways are not suitable, we ask the model to choose this way to solve the problem. We craft a zero-shot version of the multi-step tool-using prompt that allows the model to flexibly interleave between multi-step reasoning and Python code, similar to [37, 23, 28]. In this case, we also ask the model to handle errors and unexpected results from the run of programs [21].
- Final Answer Encapsulation Prompt: This component of the prompt instructs the LLM assistant to enclose the final answer in \boxed{}, which will be used as an indicator to end the conversation. This interaction between the LLM assistant (GPT-4) and the user proxy agent will not be ended until \boxed{} is detected or max rounds of conversations are reached.

We acknowledge that there could be alternative ways to design the prompt. Fortunately, it is fairly easy to refine the prompt, for example, further enabling the usage of Wolfram Alpha in addition to Python, in our framework. We perform an empirical evaluation accordingly to test two alternative versions of the prompt in Section 5.2.

4 Evaluation

Dataset. We perform evaluations on all the level-5 (the highest difficulty level) problems from the test set of MATH dataset [11]. Compared to other datasets for mathematical problems such as GSM8k [4], the level-5 problems are much more challenging and include the application of theorems and complex equation derivation. The MATH dataset has 7 categories of problems: Prealgebra, Algebra, Number Theory, Counting and Probability, Geometry, Intermediate Algebra, and Precalculus. In our evaluation, we remove Geometry from the evaluation to make it consistent with previous work [7]. Most geometry problems from this dataset contain an Asymptote code to plot the figure. But the currently available version of GPT-4 cannot accept image input. If the raw code is included, it can leak information to the model through exact numbers for the coordinates. Taking these issues into consideration, we skip the evaluation on Geometry problems and remove ASY code from all the other categories (though this could result in a lack of enough information for some problems). The correct answer to each problem is deterministic and is enclosed in \boxed{} in the dataset as ground truth (but not disclosed to the methods solving the problem).

Evaluated Methods. Most previous work uses few-shot examples to elicit the reasoning of LLMs and tool-using so that the model will imitate the examples to follow a desired format or pattern. It is important to select similar examples to the unanswered problem, and then annotate the examples to cover all the cases that the LLMs might encounter. A considerable amount of effort and careful consideration are required in this process. For example, [14, 39] relies on elaborate examples to showcase the patterns, [23] maintains an example library to choose examples, and [37] finetunes a smaller model for annotation. Note that these methods use elementary math problems and it requires even more effort to prepare and choose the examples needed for challenging math problems. On the other hand, multiple existing studies [22, 1] reveal GPT-4's remarkable capacity to follow instructions. Thus, we are interested in zero-shot prompting techniques that could enhance math-solving of GPT-4, without any example selection and annotations. Following this criterion, we evaluate our MathChat framework with the introduced prompt and the following methods which are all zero-shot methods: vanilla prompt, Program of Thoughts [3], and the Program Synthesis prompt from [6].

- 1. Vanilla prompting: GPT-4 can perform CoT reasoning without few-shot examples. To evaluate GPT-4's performance on solving the problem directly, we use a default prompt adapted from the few-shot prompt in MATH dataset: "Solve the problem carefully. Put the final answer in \boxed{}. {Problem}".
- 2. **Program of Thoughts (PoT):** We use the zero-shot PoT prompting from [3], which asks a model to write a Solver function to solve a problem and return the final answer directly.
- 3. **Program Synthesis (PS) prompting:** Similar to PoT, the Program Synthesis (PS) prompting method [6] uses a prompt to ask the model to write a program to solve a problem: "Write a program that answers the following question: {Problem}"

Evaluation Details. We compare different methods on GPT-4 with the default configurations from the OpenAI API. In MathChat, we allow a max round of 15 messages between GPT-4 and the user proxy agent. The agent will explicitly ask GPT-4 to solve each step by itself if it detects errors from 3 consecutive executions. To avoid extremely long responses from the user proxy agent, the agent will replace any result that exceeds 600 tokens with a warning text in the user message to ask the GPT-4 to revise the previous code. We manually go through the answer of all the methods to count all the correct answers. For vanilla prompt, Program Synthesis, and MathChat, we ask GPT-4 to enclose the final answer in \boxed{}, so only the answers in the box will be extracted. For PoT, we follow the original paper to take the return of the Solver function as the final answer.

5 Results

5.1 Main Results

We perform an evaluation on six categories of level-5 problems from the MATH dataset. We report the problem-solving accuracy of different methods in each category in Table 1. Compared to vanilla prompting, which shows the native capability of GPT-4, using Python with PoT or PS improves the overall accuracy by around 10%. We can see this improvement mostly in the categories that involve more number manipulations (Counting & Probability and Number Theory) and more challenging categories (Intermediate Algebra and Precalculus). For Algebra and Prealgebra, however, PoT and PS have little improvement or even lead to lower accuracy. Compared with PoT and PS, MathChat can further improve the total accuracy by around 6%, and have competitive performance across all the categories. It is worth highlighting that MathChat improves the accuracy in the Algebra category over other methods by around 15%. Considering all the methods, Intermediate Algebra and Precalculus can only be solved with a low accuracy rate of around 20%. More than half of the problems from the other categories can be solved correctly by MathChat.

Problem Count	Algebra	C.Prob	I.Alg	N.Theory	Prealg	Precalc	Total
	307	123	280	154	193	135	1192
MathChat	59.93%	52.03%	17.85%	60.39%	60.10%	19.26 %	44.71%
PoT	42.67%	50.41%	17.50%	54.55%	52.33%	16.30%	37.67%
PS	43.32%	44.71%	20.36%	61.03 %	55.96%	18.52%	39.60%
Vanilla	46.58%	25.20%	2.86%	28.57%	54.92%	7.41%	28.69%

Table 1: Accuracy on all the problems with difficulty level-5 from different categories of the MATH dataset with different methods.

5.2 Additional evaluation on MathChat with alternative prompts

MathChat allows easy incorporation of different prompts and tools. We perform an additional evaluation to test two alternative initial prompts with MathChat to demonstrate its extensibility. (1) A simplified prompt with Python: In this alternative, we only keep the 'query requirements' subsection for python coding format and the **step-by-step tool-using** (i.e., case 3) from the default prompt. (2) A simplified prompt with Python and Wolfram Alpha: In this alternative, on top of alternative (1), we add Wolfram Alpha, a computational engine, as an additional tool for the LLM assistant to choose from. Details of these two alternative prompts are in Appendix B. We perform an evaluation on randomly sampled 50 examples from each of the six problem categories. We also include results from

Problem Count	Algebra 50	C.Prob 50	I.Alg 50	N.Theory 50	Prealg 50	Precalc 50	Total 300
MathChat w/ Two-tools	33	22	6	27	29	10	127
MathChat w/ Python	26	19	7	22	31	13	118
MathChat	30	24	8	34	28	10	134
РоТ	20	19	9	24	24	7	103
PS	17	19	12	31	26	5	110
Vanilla	26	13	1	17	21	1	79

Table 2: Additional evaluation of MathChat with two alternative prompts. 50 problems are sampled from each problem category for this evaluation. MathChat w/Two-tools and MathChat w/ Python are two alternative prompts.

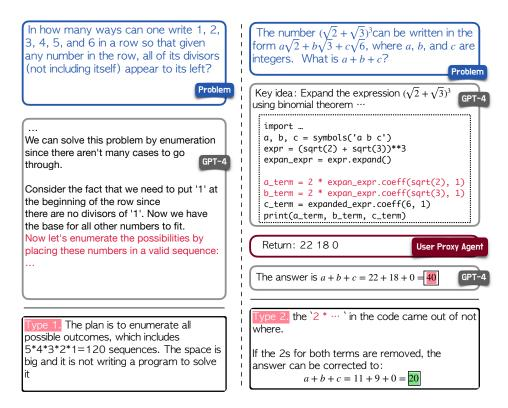


Figure 5: One example is selected for each of the first two failures. **Type 1 failure:** in the first problem, the assistant fails to give a plausible plan. It chooses to enumerate all sequences, and it does not use tools to help with it. **Type 2 failure:** the second problem shows that the model fails to give the correct code to solve the problem, while it follows the problem requirements and the overall direction is correct. With minor changes to the code, the final answer can be correct.

other methods on the sample problems for comparison in Table 2. MathChat still performs better than other methods with the two newly crafted prompts. With MathChat, the step-by-step prompt that allows both Python and Wolfram performs the best on Algebra, while the new prompt with only Python solves the most problems on Prealgebra and Precalculus, but has a worse performance on Number Theories. Overall, MathChat with the default prompt still performs the best.

6 Failure Analysis

In this section, we analyze failure cases to gain insight to the reason of failure and compare different methods in depth.

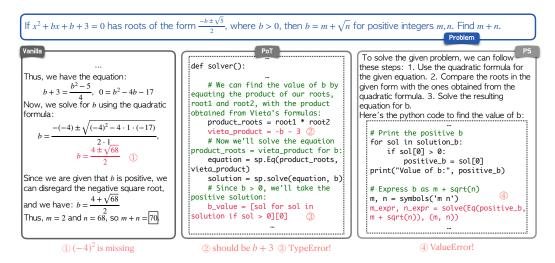


Figure 6: An example where MathChat is correct and others fail. All other methods fail due to Type 2 failure. 1. Vanilla prompt: when calculating b, didn't include -4^2 . 2. PoT: it first calculates vieta_product wrong, even is this is corrected, another TyperError will occur. 3. PS: it solves for b correctly, but gets an ValueError when using the program to extract m and n.

6.1 Failure reasons

We first summarize the failure cases according to the reasons for failure, based on the systematic math problem-solving process established by George Pólya [25]. The process consists of (1) understanding the problem; (2) devising a plan; (3) executing the plan; (4) reviewing and extending. We observe failures of the following three main types.

Type 1. Failure to devise or select an appropriate plan or path to solve the problem. This type encompasses cases where GPT-4 fails to provide a proper way to approach the problem. In these instances, the answer is consistently incorrect, even though each individual step of the calculation is accurate. Failure cases of this type are typically tricky problems that even math experts find challenging.

Type 2. Failure to flawlessly execute the devised plan. Math problem-solving requires rigorous and precise reasoning steps. A minor error in calculation or symbol manipulation could be fatal and lead to a wrong answer. This type of error is considered 'minor' because they are easier to be fixed. This type of error contributes to a fair amount of failures, where the overall direction of the problem-solving is correct, but one mistake in a basic derivation leads to the wrong answer. Note that an error for Python execution is also included in this type, where GPT-4 fails to write a runnable code leading to the error.

Type 3. Other technical errors. There are other technical errors causing the failure. One example of such failure is lack of information due to the removal of ASY code.

In Figure 5, we give one example for each of the first two types of failures. More details for these examples and additional examples are in Appendix E.

6.2 Failure cases using different methods on GPT-4

In Table 3, we present the frequency of successful outcomes for each method (represented in each row), while all other methods fail, categorized according to different problem instances. This table serves to highlight the distinct advantage that a particular method exhibits across various problem categories. Similarly, in Table 4, we summarize the frequency of instances where one method fails while all other methods succeed. A high number in this table signifies the unique disadvantage of the method in question.

These statistics demonstrate the robustness of MathChat in comparison to other methods. MathChat leverages conversation to enhance error correction when utilizing external tools, thereby hypothesizing a reduction in failures within the third type.

	Algebra	C.Prob	I.Alg	N.Theory	Prealg	Precalc	Total
MathChat	27	8	21	13	6	9	84
PoT	11	9	19	6	3	5	53
PS	12	6	22	11	10	8	69
Vanilla	12	4	5	3	10	3	37

Table 3: The number of problems where one math succeeds, and all the other methods fail (the higher the better for the concerned method in each row).

	Algebra	C.Prob	I.Alg	N.Theory	Prealg	Precalc	Total
MathChat	6	2	0	5	4	1	18
PoT	22	5	0	6	18	2	53
PS	17	5	1	5	14	0	42
Vanilla	16	19	11	28	19	5	98

Table 4: The number of problems where one method fails and all the other methods succeed (the lower, the better for the concerned method in each row).

We take one example from each table to analyze the failures of these methods. We first take an Algebra problem that MathChat succeeds but others fail to analyze the failures of other methods (Figure 6) For this problem, other methods fail to execute this plan without any mistakes, causing the second type of failure. While vanilla prompting has a calculation error, the other two methods get execution errors from running the code. We run these methods three more times and they still fail to solve the problem. From Table 4, we take the only Precalculus instance that MathChat gives longer solutions to the problem than all the other methods, and also contains Type 2 failures. This problem might indicate a potential correlation between the accuracy and length of responses. We present more details in investigating this possible correlation and also the Precalculus example in Appendix E.

7 Summary and future work

In this paper, we evaluate different ways of using GPT-4 in advanced math problem-solving. We introduce MathChat, a conversational framework based on GPT-4, that allows the model to interact with a proxy user agent to solve math problems. MathChat is designed for chat-optimized models like GPT-4, and it is extensible to be used with different prompts and different tools with minimal effort. Based on the framework, we also derive a prompt that aggregates previous prompting techniques to be used on MathChat.

Our evaluation on level-5 problems from the MATH dataset demonstrates the effectiveness of MathChat to solve more complex and challenging problems. Despite its improvements over previous methods, the results show that complex math problem is still challenging for recent powerful LLMs, like GPT-4, even with help from external tools. For one, GPT-4 fails to solve a fair amount of problems due to error in execution. While MathChat tries to improve this, further work can be done to enhance this framework, for example, training an assistant model on top of the user proxy agent to give more specific instructions [40, 38], or to derive new prompts and incorporate new tools.

Human-in-the-loop extension. MathChat with GPT-4 has great potential to be adapted into a copilot system to assist people in solving mathematics problems. MathChat is natural in its design to assist people in communicating with GPT-4. With a preset prompt in MathChat, the user can directly input a problem and get a step-by-step response. Moreover, the MathChat system could be designed to stop at each step to allow the user to override the message of the proxy agent. We envision the system could allow users to engage in the math-solving process and facilitate learning.

References

- [1] Sébastien Bubeck, Varun Chandrasekaran, Ronen Eldan, Johannes Gehrke, Eric Horvitz, Ece Kamar, Peter Lee, Yin Tat Lee, Yuanzhi Li, Scott Lundberg, et al. Sparks of artificial general intelligence: Early experiments with gpt-4. arXiv preprint arXiv:2303.12712, 2023.
- [2] Mark Chen, Jerry Tworek, Heewoo Jun, Qiming Yuan, Henrique Ponde de Oliveira Pinto, Jared Kaplan, Harri Edwards, Yuri Burda, Nicholas Joseph, Greg Brockman, et al. Evaluating large language models trained on code. arXiv preprint arXiv:2107.03374, 2021.
- [3] Wenhu Chen, Xueguang Ma, Xinyi Wang, and William W Cohen. Program of thoughts prompting: Disentangling computation from reasoning for numerical reasoning tasks. *arXiv* preprint arXiv:2211.12588, 2022.
- [4] Karl Cobbe, Vineet Kosaraju, Mohammad Bavarian, Mark Chen, Heewoo Jun, Lukasz Kaiser, Matthias Plappert, Jerry Tworek, Jacob Hilton, Reiichiro Nakano, et al. Training verifiers to solve math word problems. arXiv preprint arXiv:2110.14168, 2021.
- [5] Antonia Creswell, Murray Shanahan, and Irina Higgins. Selection-inference: Exploiting large language models for interpretable logical reasoning. arXiv preprint arXiv:2205.09712, 2022.
- [6] Iddo Drori, Sarah Zhang, Reece Shuttleworth, Leonard Tang, Albert Lu, Elizabeth Ke, Kevin Liu, Linda Chen, Sunny Tran, Newman Cheng, et al. A neural network solves, explains, and generates university math problems by program synthesis and few-shot learning at human level. *Proceedings of the National Academy of Sciences*, 119(32):e2123433119, 2022.
- [7] Iddo Drori, Sarah Zhang, Reece Shuttleworth, Leonard Tang, Albert Lu, Elizabeth Ke, Kevin Liu, Linda Chen, Sunny Tran, Newman Cheng, et al. A neural network solves, explains, and generates university math problems by program synthesis and few-shot learning at human level. *Proceedings of the National Academy of Sciences*, 119(32):e2123433119, 2022.
- [8] Dheeru Dua, Shivanshu Gupta, Sameer Singh, and Matt Gardner. Successive prompting for decomposing complex questions. *arXiv preprint arXiv:2212.04092*, 2022.
- [9] Simon Frieder, Luca Pinchetti, Ryan-Rhys Griffiths, Tommaso Salvatori, Thomas Lukasiewicz, Philipp Christian Petersen, Alexis Chevalier, and Julius Berner. Mathematical capabilities of chatgpt. arXiv preprint arXiv:2301.13867, 2023.
- [10] Luyu Gao, Aman Madaan, Shuyan Zhou, Uri Alon, Pengfei Liu, Yiming Yang, Jamie Callan, and Graham Neubig. Pal: Program-aided language models. arXiv preprint arXiv:2211.10435, 2022.
- [11] Dan Hendrycks, Collin Burns, Saurav Kadavath, Akul Arora, Steven Basart, Eric Tang, Dawn Song, and Jacob Steinhardt. Measuring mathematical problem solving with the math dataset. *arXiv preprint arXiv:2103.03874*, 2021.
- [12] Shima Imani, Liang Du, and Harsh Shrivastava. Mathprompter: Mathematical reasoning using large language models. *arXiv preprint arXiv:2303.05398*, 2023.
- [13] Jaehun Jung, Lianhui Qin, Sean Welleck, Faeze Brahman, Chandra Bhagavatula, Ronan Le Bras, and Yejin Choi. Maieutic prompting: Logically consistent reasoning with recursive explanations. arXiv preprint arXiv:2205.11822, 2022.
- [14] Tushar Khot, Harsh Trivedi, Matthew Finlayson, Yao Fu, Kyle Richardson, Peter Clark, and Ashish Sabharwal. Decomposed prompting: A modular approach for solving complex tasks. *arXiv preprint arXiv:2210.02406*, 2022.
- [15] Takeshi Kojima, Shixiang Shane Gu, Machel Reid, Yutaka Matsuo, and Yusuke Iwasawa. Large language models are zero-shot reasoners. *arXiv preprint arXiv:2205.11916*, 2022.
- [16] Aitor Lewkowycz, Anders Andreassen, David Dohan, Ethan Dyer, Henryk Michalewski, Vinay Ramasesh, Ambrose Slone, Cem Anil, Imanol Schlag, Theo Gutman-Solo, et al. Solving quantitative reasoning problems with language models. arXiv preprint arXiv:2206.14858, 2022.

- [17] Yifei Li, Zeqi Lin, Shizhuo Zhang, Qiang Fu, Bei Chen, Jian-Guang Lou, and Weizhu Chen. On the advance of making language models better reasoners. arXiv preprint arXiv:2206.02336, 2022.
- [18] Wang Ling, Dani Yogatama, Chris Dyer, and Phil Blunsom. Program induction by rationale generation: Learning to solve and explain algebraic word problems. *arXiv preprint arXiv:1705.04146*, 2017.
- [19] Jiacheng Liu, Alisa Liu, Ximing Lu, Sean Welleck, Peter West, Ronan Le Bras, Yejin Choi, and Hannaneh Hajishirzi. Generated knowledge prompting for commonsense reasoning. arXiv preprint arXiv:2110.08387, 2021.
- [20] Aman Madaan, Niket Tandon, Prakhar Gupta, Skyler Hallinan, Luyu Gao, Sarah Wiegreffe, Uri Alon, Nouha Dziri, Shrimai Prabhumoye, Yiming Yang, et al. Self-refine: Iterative refinement with self-feedback. arXiv preprint arXiv:2303.17651, 2023.
- [21] Ansong Ni, Srini Iyer, Dragomir Radev, Ves Stoyanov, Wen-tau Yih, Sida I Wang, and Xi Victoria Lin. Lever: Learning to verify language-to-code generation with execution. *arXiv preprint arXiv:2302.08468*, 2023.
- [22] OpenAI. Gpt-4 technical report, 2023.
- [23] Bhargavi Paranjape, Scott Lundberg, Sameer Singh, Hannaneh Hajishirzi, Luke Zettlemoyer, and Marco Tulio Ribeiro. Art: Automatic multi-step reasoning and tool-use for large language models. *arXiv preprint arXiv:2303.09014*, 2023.
- [24] Arkil Patel, Satwik Bhattamishra, and Navin Goyal. Are nlp models really able to solve simple math word problems? *arXiv preprint arXiv:2103.07191*, 2021.
- [25] George Polya. *How to solve it: A new aspect of mathematical method*. Number 246. Princeton university press, 2004.
- [26] Ofir Press, Muru Zhang, Sewon Min, Ludwig Schmidt, Noah A Smith, and Mike Lewis. Measuring and narrowing the compositionality gap in language models. *arXiv preprint arXiv:2210.03350*, 2022.
- [27] Adam Roberts, Colin Raffel, Katherine Lee, Michael Matena, Noam Shazeer, Peter J Liu, Sharan Narang, Wei Li, and Yanqi Zhou. Exploring the limits of transfer learning with a unified text-to-text transformer. 2019.
- [28] Timo Schick, Jane Dwivedi-Yu, Roberto Dessì, Roberta Raileanu, Maria Lomeli, Luke Zettlemoyer, Nicola Cancedda, and Thomas Scialom. Toolformer: Language models can teach themselves to use tools. arXiv preprint arXiv:2302.04761, 2023.
- [29] Ross Taylor, Marcin Kardas, Guillem Cucurull, Thomas Scialom, Anthony Hartshorn, Elvis Saravia, Andrew Poulton, Viktor Kerkez, and Robert Stojnic. Galactica: A large language model for science. arXiv preprint arXiv:2211.09085, 2022.
- [30] Boshi Wang, Xiang Deng, and Huan Sun. Shepherd pre-trained language models to develop a train of thought: An iterative prompting approach. *arXiv preprint arXiv:2203.08383*, 2022.
- [31] Xuezhi Wang, Jason Wei, Dale Schuurmans, Quoc Le, Ed Chi, and Denny Zhou. Selfconsistency improves chain of thought reasoning in language models. *arXiv preprint arXiv:2203.11171*, 2022.
- [32] Jason Wei, Xuezhi Wang, Dale Schuurmans, Maarten Bosma, Ed Chi, Quoc Le, and Denny Zhou. Chain of thought prompting elicits reasoning in large language models. arXiv preprint arXiv:2201.11903, 2022.
- [33] Yixuan Weng, Minjun Zhu, Shizhu He, Kang Liu, and Jun Zhao. Large language models are reasoners with self-verification. *arXiv preprint arXiv:2212.09561*, 2022.
- [34] Eugene P Wigner. The unreasonable effectiveness of mathematics in the natural sciences. In Mathematics and science, pages 291–306. World Scientific, 1990.

- [35] Jingfeng Yang, Haoming Jiang, Qingyu Yin, Danqing Zhang, Bing Yin, and Diyi Yang. Seqzero: Few-shot compositional semantic parsing with sequential prompts and zero-shot models. *arXiv* preprint arXiv:2205.07381, 2022.
- [36] Zhicheng Yang, Jinghui Qin, Jiaqi Chen, Liang Lin, and Xiaodan Liang. Logicsolver: Towards interpretable math word problem solving with logical prompt-enhanced learning. *arXiv preprint arXiv:2205.08232*, 2022.
- [37] Shunyu Yao, Jeffrey Zhao, Dian Yu, Nan Du, Izhak Shafran, Karthik Narasimhan, and Yuan Cao. React: Synergizing reasoning and acting in language models. arXiv preprint arXiv:2210.03629, 2022.
- [38] Eric Zelikman, Yuhuai Wu, Jesse Mu, and Noah Goodman. Star: Bootstrapping reasoning with reasoning. *Advances in Neural Information Processing Systems*, 35:15476–15488, 2022.
- [39] Denny Zhou, Nathanael Schärli, Le Hou, Jason Wei, Nathan Scales, Xuezhi Wang, Dale Schuurmans, Olivier Bousquet, Quoc Le, and Ed Chi. Least-to-most prompting enables complex reasoning in large language models. *arXiv preprint arXiv:2205.10625*, 2022.
- [40] Xinyu Zhu, Junjie Wang, Lin Zhang, Yuxiang Zhang, Ruyi Gan, Jiaxing Zhang, and Yujiu Yang. Solving math word problem via cooperative reasoning induced language models. arXiv preprint arXiv:2210.16257, 2022.

A Supplementary Details on the User Proxy Agent

The user proxy agent in MathChat takes a problem and put it in a message with an initial prompt, and sends the message to the LLM assistant. Then the agent is responsible for extracting and executing queries and also providing additional guidance. Here are all functionalities of the user proxy agent (the workflow is shown in Figure 2):

- 1. **Extract Queries:** The user proxy agent needs to match the pattern specified in the initial message to extract all tool-using queries. With our designed prompt, the agent matches all code blocks in the message and extracts the code.
- 2. "Continue": If no query is detected in the message, the agent will send this message to the LLM assistant: "Continue. Please keep solving the problem until you need to query. (If you get to the answer, put it in \boxed{}.". This asks the assistant to keep solving the problem and reminds it to end the conversation by putting the answer in the box.
- 3. **Query Execution:** Any tool-using queries extracted will be executed sequentially. For Python, we set the time limit to be 5 seconds for execution. As shown in Figure 1, the previous valid code is recorded. All the execution results will be concatenated sequentially (including errors).
- 4. Recurrent Error detection: If LLM assistant sends 3 consecutive errors, the user proxy agent will replace the third error message with this message: "Please revisit the problem statement and your reasoning. If you think this step is correct, solve it yourself and continue the next step. Otherwise, correct this step.". To avoid sticking to this error, the LLM assistant is asked to solve this step without tools and move on.
- 5. **Repetitive results:** This is not shown in the workflow, but the agent also detects another situation where the LLM assistant gives the same tool-using query from the last one or the result is the same as the last query. Then the message is appended to the execution result to remind the assistant to avoid giving the same queries: "Your query or result is same from the last, please try a new approach.".
- 6. Long query results: It is possible that LLM assistant requires a query result that is too long to be passed back (such as long results from the print function in a for loop in Python). The proxy agent will replace any query result that is longer than 2000 chars (approximately 600 tokens) with this message: "Your requested query response is too long. You might have made a mistake. Please revise your reasoning and query.".

In MathChat, if the tool-using query and the end indicator are detected in the same message, the result from the query will be returned, and the conversation will continue. This is to prevent early stops where the LLM agent predicts the execution result and puts it in a box other than waiting for the result.

B Supplementary Details on Experiment Settings

The code is in this GitHub¹ repository. In our experiment, we use the default configuration from OpenAI, specifically temperature=1, and max_token=inf (See OpenAI API Reference for more details). We use the system message "You are a helpful assistant" for vanilla prompt, PS, and MathChat. For PoT, we do not add this system message, since our evaluation shows that PoT without system message has a better performance. We discuss the effect of system message below in Section D.

Here is the prompts for PoT [3], PS [6], and the additional two prompts we designed:

- **Program of Thoughts (PoT).** See Figure 7. The whole prompt uses the Python code format, where information such as the problem or instructions is in the comments.
- **Program Synthesis (PS).** The prompt for PS is "Write a program that answers the following question: {Problem}". Since the definition of "program" is unclear and

¹https://github.com/kevin666aa/FLAML/tree/gpt_math_solver/flaml/autogen/math

```
import math
import numpy as np
import sympy as sp
# Question: {problem}
# Answer this question by implementing a solver() function.
def solver():
    # Let's write a Python program step by step, and then return the answer
    # Firstly, we need define the following variable:
```

Figure 7: PoT prompt. Comparing to the original prompt from [3], we add "import sympy as sp" that gives the LLM assistant hint to use the sympy library. The placeholder "{problem}" will be replaced with the actual problem.

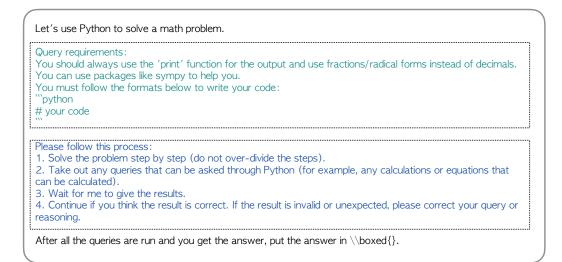


Figure 8: The Python prompt used on MathChat from Section 5.2.

sometimes the LLM assistant won't write code to solve the problem, we add the keyword 'Python' in front of 'program'. After the message is returned, we used the proxy agent to return the result (by default, GPT-4 would return the code in the code block). Then we send another message to the model with the Python execution result and ask it to enclose the final answer: {Return from Python}. Please put the final answer in \boxed{}. See Figure 10 for an example of the whole process.

- Python prompt (w/ MathChat). See Figure 8.
- Two-tools prompt (w/ MathChat). See Figure 9.

C Additional Discussion on Related Work

While there are only a few methods targeting math problems, more prompt techniques are proposed to improve reasoning tasks. We summarize the three main ways that can be used to improve math solving: Chain of Thought prompting, multi-stage prompting, and tool-using:

Chain-of-thought prompting. Chain-of-thought (CoT) prompting [32, 15] is a type of prompting technique found useful for improving LLMs' performance in math problem-solving. [32] propose the initial CoT technique with step-by-step answer examples and show that this technique could lead to better performance on math word problems. [15] further demonstrates that CoT can be done in a zero-shot manner by simply attaching "Let's think step by step" to the questions fed to LLMs. This

Query requirements:		
You must follow the forn	ats below to write your code:	
For Wolfram Alpha:		
"wolfram		
# your wolfram query		
w la		
For Python:		
``python		
≠ your code		
	should always use the 'print' function for the o	output and use fractions/radical forms
nstead of decimals.		
You can use packages lik	e sympy to help you.	
Please follow this proces		
	by step (do not over-divide the steps).	All the second
	hat can be asked through Python or Wolfram .	
	alculations or equations that can be calculated)).
3. Wait for me to give th		and the second second second second
 Continue if you think t 	ne result is correct. If the result is invalid or une	xpected, please correct your query or

Figure 9: The Two-tools prompt used on MathChat from Section 5.2. The added requirement compared to the Python prompt is highlighted in yellow. This prompt allows the LLM assistant to choose from Python or Wolfram Alpha.

simple CoT technique also leads to better performance on math problem-solving tasks when used in conjunction with GPT-3.

Multi-stage prompting Another effective way is to prompt LLMs to solve math problems in a multi-stage manner [8, 14, 26, 5, 13, 39, 23, 37, 35, 30]. The most common strategy for multi-stage prompting is divide-and-conquer, which decomposes complex problems into several subproblems. For example, least-to-most prompting [39] and Decomposed prompting [14] propose to break down a complex problem into smaller subproblems, and the subproblems are solved sequentially to reach the final solution. [19] first uses GPT-3 to generate knowledge statements for a problem and then presents both the question and generated knowledge to another model (T5-11b [27], etc.) to answer the question.

Tool-using. As we discussed in Section 2, a particular effort for math solving is to use Python code [10, 3, 6]. [28, 23, 37] further combine multi-stage prompting with external tools in the usage of LLMs on math problem-solving. Specifically, [28] trains a Toolformer that can decide when to send API calls. [37, 23] both use few-shot prompting to interleave step-by-step reasoning and tool-using. ReAct [37] finetunes a smaller model in a bootstrapping manner to help annotation, while ART [23] maintains a library of demonstrations, such as using calculators and retrieves the most similar examples for prompting a new problem.

Other methods. There exist other methods that are potentially useful to improve math problemsolving with LLMs. Self-consistency [31], built on top of CoT, samples several different reasoning paths for a problem and selects the answer with the majority vote. [17] extends self-consistency by training a verifier to verify the correctness of each step. [20] first generates an output using recent LLMs like GPT-3.5 and uses the same model to give feedback on the output, then the model is asked to refine the output based on the feedback. We also refer to [16, 29] for training LLM on Science problems.

D Supplementary Experiments and Results

We further evaluate a vanilla few-shot prompt, PoT with and without system message, and Vanilla prompt with and without system message on the randomly selected 50 problems from each category and present the results in Figure 5.

Write a python program that answers the following question: A point $(2,n)$ is 5 units away from the point $(-1,1)$. What is the point $(-1,1)$ whet point $(-1,1)$ what point $(-1,1)$ what point $(-1,1)$ what point $(-1,1)$ whet poin	roduct of all
possible integer values for <i>n</i> ?	Problem
You can solve this problem using the distance formula between two points:	
$distance = sqrt((x2 - x1)^2 + (y2 - y1)^2)$	
In this case, the distance is 5 units, and the two points are (2, n) and (-1, 1):	GPT-4
$5 = sqrt((2 - (-1))^2 + (n - 1)^2)$	_
Now, you can write a Python program to find all the possible integer values of n:	
from math import sqrt	
def find_possible_n_values():	
possible_n_values = []	
for n in range(-10, 10):	
distance = sqrt((2 - (-1))*2 + (n - 1)*2)	
if distance == 5:	
possible_n_values.append(n)	
return possible_n_values	
def find_product_of_n_values(possible_n_values):	
product = 1	
for n in possible_n_values:	
product *= n	
return product	
<pre>possible_n_values = find_possible_n_values() product = find_product_of_n_values(possible_n_values)</pre>	
product = find_product_of_n_values(possible_n_values)	
print("The possible integer values of n are:", possible_n_values)	
print("The product of these possible integer values is:", product)	
This Python program first defines a function 'find_possible_n_values' that iterates over a range of integer values for n, calculates t	he distance
using the given formula, and checks whether the distance is equal to 5. It then appends the valid integer values of n to a list of po	ssible n values.
Another function, `find product of n values`, is then values of n (Explanation of Code)	
The possible integer values of n are: (-3, 5)	
	er Proxy Agent
Please put the final answer in \boxed {}.	an roxy Agein
The product of the possible integer values of n is: -15	

Figure 10: An example of the process of PS. The query result will be returned to the LLM assistant and ask it to put the answer in box. The process of PS is exactly the same as MathChat when the assistant in MathChat chooses to solve the problem with one Python program.

In the few-shot prompt, we randomly select 3 level-5 problem-solution pairs from the train set. These examples are selected from each category and are used for all the problems from that category. The vanilla few-shot prompt starts with "Solve the problem carefully. Put the final answer in \boxed{} just like the vanilla prompt, and then three "Problem: ... Solution: ... " pairs are attached. Compared with the vanilla prompt, adding three additional examples does not make any obvious difference, and the overall performance is slightly worse.

From our experiment, we also notice that the system message affects the performance of the LLM assistant. However, the impact significantly differs between methods. As shown in Table 5, using a system message is crucial for the Vanilla prompt: adding the system message doubles the success rate compared to the one without a system message. However, for PoT, adding the system message only slightly increases the performance. We add a further evaluation on all the level-5 problems and find the PoT with the system message has an overall accuracy of 35.82%, which is lower than the accuracy of PoT without the system message (37.67% as shown in the main results in Table 1). We hypothesize the difference in the prompt format across different methods is the reason for this behavior. The method with the Vanilla prompt imitates a conversation between the LLM assistant and humans via natural language, but PoT prompt is in Python code format, which explicitly directs the model for code completion. Thus, the system message "you are a helpful assistant" is more suitable for Vanilla prompt but doesn't align with PoT. More investigation is needed to understand the effect of system messages.

Problem Count	Algebra 50	C.Prob 50	I.Alg 50	N.Theory 50	Prealg 50	Precalc 50	Total 300
MathChat	30	24	8	34	28	10	134
PS	17	19	12	31	26	5	110
PoT w/o sys	20	19	9	24	24	7	103
PoT w/ sys	18	23	9	23	29	7	109
Vanilla w/o sys	14	4	0	4	13	1	35
Vanilla w/ sys	26	13	1	17	21	1	79
Few-shot (k=3)	21	6	2	18	24	1	72

Table 5: Results for few-shot prompt, PoT w/ and w/o system message, Vanilla prompt w/ and w/o system message.

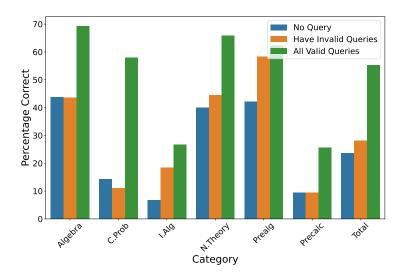


Figure 11: Success rate of MathChat under different forms of problem-solving processes: 1. the LLM assistant solves the problem without making any tool-using queries. 2. The assistant makes queries and has at least one invalid query 3. All queries made are valid.

E Supplementary Failure Analysis

E.1 Failure under different forms of problem-solving processes in MathChat

The default prompt in MathChat allows the LLM assistant to choose from different forms of problemsolving processes to solve the problem, and we investigate how choosing different forms could affect the performance. We plot the correct rate when a problem from each category is solved with three forms of problem-solving approaches depending on the existence and validity of the query in the generated solution in Figure 11: 1. The LLM Assistant doesn't make any tool-using queries (Python) when solving the problem. 2. The assistant makes one or more queries, but at least one query is invalid. 3. The assistant makes all valid queries. It is shown in the plot that using Python correctly could significantly increase the correct rate, while doesn't use Python is worse than using Python but having invalid queries. The results in Figure 11 show that especially for intermediate algebra and prealgebra, the gap in accuracy between "using no query" and "have invalid query" is large, indicating that using Python is very helpful to solve problems from the two categories.

E.2 Examples of 3 types of failures

In Section 6.1, we summarize 3 main type of failures: type 1: failure to devise an appropriate plan. type 2: failure to flawlessly execute the plan. type 3: other technical errors. We give one additional example for type 1 error and type 2 error, and an example where the removal of ASY code leads to a




Figure 12: Additional example of Type 1 failure (Fail to devise a proper plan) and Type 2 failure (Fail to execute the plan flawlessly).

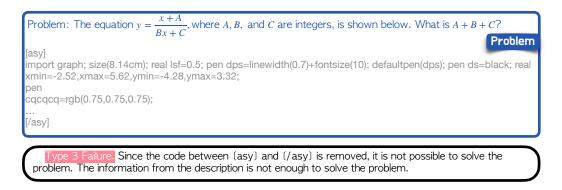


Figure 13: An example of Type 3 failure where the ASY code is removed.

leak of information (Figure 12, Figure 13). We note that among all the problems, the ASY code from 72 problems are removed, but 12 problems can still be solved correctly.

E.3 Failure under different methods

We present the precalculus example where MathChat fails but all other methods success (Figure 15, Figure 16, Figure 17). The results from PS and PoT show that it is easy to get this problem correct with Python (using the sympy.simplify function). However, in MathChat, the LLM assistant chooses to solve the problem via direct reasoning. Both MathChat and vanilla prompt solve this

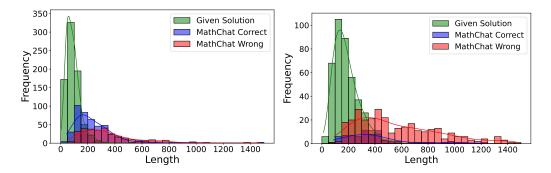


Figure 14: Distribution of solution length of both correctly and incorrectly solved problems in MathChat. The distribution of length of the given solution (ground truth) is also shown. The left figure represents the distribution of the less challenging categories and the right figure represents problems from Intermediate Algebra and Precalculus. We cut off outliers that the split string length is longer than 1500.

problem by writing extremely long derivations. MathChat solves the problem with an even longer step-by-step response and makes a calculation error during the process.

Additionally, we also provide an overview of the number of problems where all methods either fail or succeed in Table 6.

	Algebra	C.Prob	I.Alg	N.Theory	Prealg	Precalc	Total
All Success	46	13	0	18	45	1	176
All Fail	57	32	171	20	36	86	402

Table 6: The number of problems where all methods fail, and all methods succeed.

E.4 The Relationship Between Failure Rate and Generated Solution Length

Chain of Thought (CoT) prompting shows that extra reasoning steps for a problem can improve the ability of LLMs [32]. With GPT-4, explicit reasoning is no longer an issue. Instead, we find that a long and tedious reasoning process may result in more type 2 failures, such as calculation errors, which results in a wrong answer even the overall direction is correct. We plot the distribution of correct and wrong answer lengths and also the answer length of the given solution (The length of the string list from splitting with a single space is used here). Since more complex and challenging problems are likely to have a longer solving process but still a lower success rate, we separate problems from Intermediate Algebra and Precalculus with other categories (Figure 14), to distinguish less challenging problems from harder problems. We note that the success rate of MathChat on the four less challenging categories goes over 50%, but the rate is lower than 20% for Intermediate Algebra and Precalculus.

Overall, the solution length of MathChat is longer than the ground truth solution. The length of the given solution on the two fundamentally challenging categories is longer than other categories. For MathChat, correct answers and wrong answers from the less challenging categories have a similar distribution in solution length, where the majority of problems are solved with 50 to 500 string length. For harder problems, however, an answer with more than 600 string lengths is likely to be wrong. From the precalculus problem shown in Figure 17, the LLM Assistant can choose a plausible strategy to solve the problem, but that strategy is less efficient and involve more math operations compared to the given solution, this results in a much longer response, and it is more likely to make errors during the process.

Problem: Given constants C and D, suppose that $\tan A$ and $\tan B$ are the solutions to $x^2 + Cx + D = 0$, where tan(A + B) is defined. Simplify $\sin^2(A+B) + C\sin(A+B)\cos(A+B) + D\cos^2(A+B)$. Your expression should contain only one of the variables A. B. C and D. Problem By Vieta's formulas, $\tan A + \tan B = -C$ and $\tan A \tan B = D$. Then from the angle addition formula, $\tan(A + B) = \frac{\tan A + \tan B}{1 - \tan A \tan B} = -\frac{C}{1 - D}$. We write the expression we are interested in, in terms of $\tan(A + B)$: $\sin^2(A+B) + C\sin(A+B)\cos(A+B) + D\cos^2(A+B)$ Correct Solution $= \cos^{2}(A+B)\tan^{2}(A+B) + C\cos^{2}(A+B)\tan(A+B) + D\cos^{2}(A+B)$ $= \cos^{2}(A + B)(\tan^{2}(A + B) + C\tan(A + B) + D)$ $=\frac{\cos^2(A+B)}{\sin^2(A+B)+\cos^2(A+B)}(\tan^2(A+B)+C\tan(A+B)+D)$ $= \frac{1}{\tan^2(A+B)+1} \cdot (\tan^2(A+B) + C \tan(A+B) + D).$ Then $\frac{1}{\tan^2(A+B)+1} \cdot (\tan^2(A+B) + C\tan(A+B) + D)$ $=\frac{1}{(-\frac{C}{1-D})^2+1}\cdot\left(\left(-\frac{C}{1-D}\right)^2-C\cdot\frac{C}{1-D}+D\right)$ $=\frac{(1-D)^2}{(1-D)^2+C^2}\cdot\frac{D(C^2+(1-D)^2)}{(1-D)^2}$ To write a Python program that answers this question, we first need to convert the mathematical expressions into Python code using math librariFirst, let's find the sum and product of \$\tan A\$ and \$\tan B\$ using the givens: Vanilla We have $\tan A + \tan B = -C$ and $\tan A \cdot \tan B = D$. Now, using the angle addition formula, we have: $\sin(A+B) = \sin A \cos B + \cos A \sin B$ and $\cos(A+B) = \cos A \cos B - \sin A \sin B$ But then, using the expressions for tan, we can rewrite these as: $\sin(A+B) = \frac{\sin A}{\cos A} \cos B + \cos A \frac{\sin B}{\cos B} = \frac{\sin A \cos B \cos^2 A + \sin B \cos A \cos^2 B}{\cos^2 A \cos^2 B}$

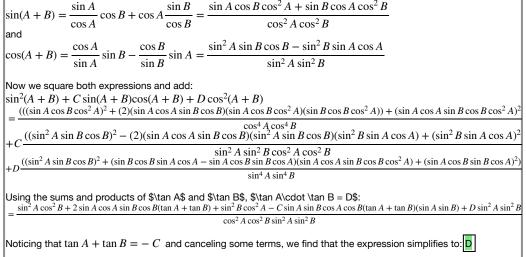
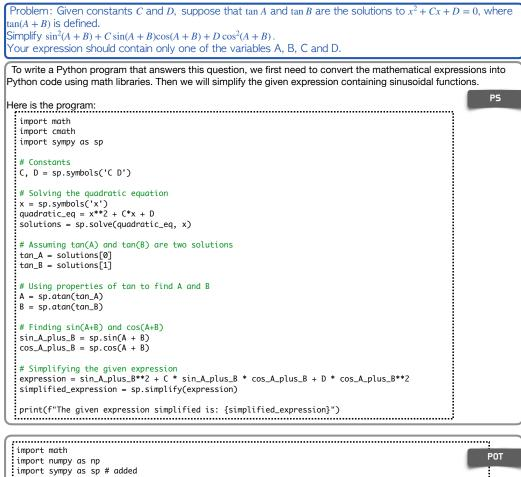


Figure 15: The precalculus problem where other methods are correct but MathChat is wrong. This figure shows the ground truth solution and the response with vanilla prompt.



```
def solver():
     # Define the symbols for the constants and angles
     C, D, A, B = sp.symbols('C D A B')
     # Now, we know that tan(A) and tan(B) are solutions to the quadratic equation x^2 + Cx + D = 0
     # We can represent this equation using Sympy
     x = sp.Symbol('x')
quadratic_eq = x**2 + C*x + D
     # Now, let's use Sympy to find the solutions
     tan_values = sp.solve(quadratic_eq, x)
     \# Now, we have tan(A) and tan(B) as elements of the tan_values list
     tan_A = tan_values[0]
     tan_B = tan_values[1]
    \mathbb{P} = tan_A / sp.sqrt(1 + tan_A**2)
     \cos_A = 1 / sp.sqrt(1 + tan_A**2)
     sin_B = tan_B / sp.sqrt(1 + tan_B**2)
     \cos_B = 1 / sp.sqrt(1 + tan_B**2)
     * Now we have all the necessary components to find sin(A + B) and cos(A + B)
sin_AB = sin_A * cos_B + cos_A * sin_B
cos_AB = cos_A * cos_B - sin_A * sin_B
     # Now we can form the given expression in terms of sin(A + B) and cos(A + B)
given_expr = sin_AB**2 + C * sin_AB * cos_AB + D * cos_AB**2
# Simplify the given expression
     simplified_expr = sp.simplify(given_expr)
     return simplified expr
print(solver())
```

Figure 16: The precalculus problem where other methods are correct but MathChat is wrong (Continued). This figure shows the PS and PoT code. Both code returns the correct result: "D".

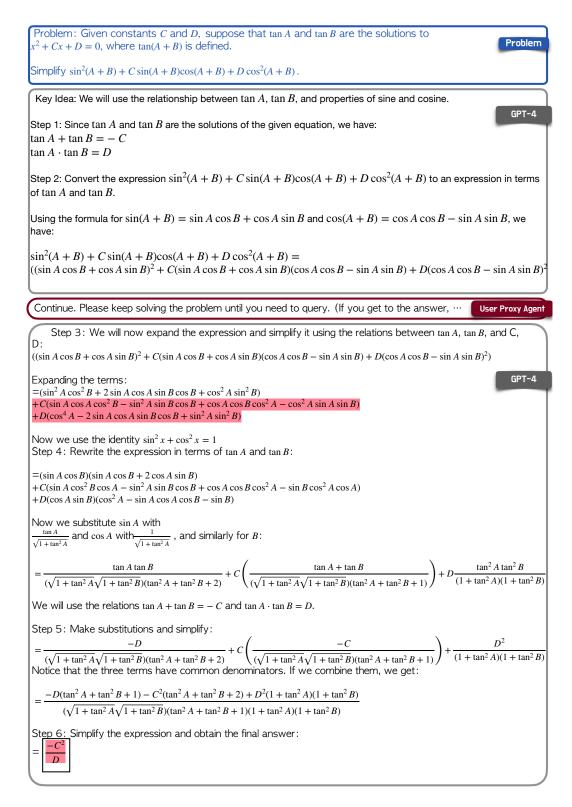


Figure 17: The precalculus example where all the other methods are correct but MathChat is wrong (Continued). This figure shows the conversation generated in MathChat. The LLM assistant in MathChat chooses to solve the problem via direct reasoning, and it makes a calculation error when expanding the terms in Step 3.