Lottery Tickets in Evolutionary Optimization: On Sparse Backpropagation-Free Trainability

Robert Tjarko Lange 12 Henning Sprekeler 12

Abstract

Is the lottery ticket phenomenon an idiosyncrasy of gradient-based training or does it generalize to evolutionary optimization? In this paper we establish the existence of highly sparse trainable initializations for evolution strategies (ES) and characterize qualitative differences compared to gradient descent (GD)-based sparse training. We introduce a novel signal-to-noise iterative pruning procedure, which incorporates loss curvature information into the network pruning step. This can enable the discovery of even sparser trainable network initializations when using black-box evolution as compared to GD-based optimization. Furthermore, we find that these initializations encode an inductive bias, which transfers across different ES, related tasks and even to GD-based training. Finally, we compare the local optima resulting from the different optimization paradigms and sparsity levels. In contrast to GD, ES explore diverse and flat local optima and do not preserve linear mode connectivity across sparsity levels and independent runs. The results highlight qualitative differences between evolution and gradientbased learning dynamics, which can be uncovered by the study of iterative pruning procedures.

1. Introduction

Evolution strategies have recently shown to provide a competitive alternative to gradient-based training of neural networks (e.g. Such et al., 2017; Salimans et al., 2017). Instead of assuming explicit access to gradient evaluations, ES refine the sufficient statistics of a search distribution using information gathered from the black-box evaluation of sampled candidate solutions. In doing so, modern ES face

Proceedings of the 40th International Conference on Machine Learning, Honolulu, Hawaii, USA. PMLR 202, 2023. Copyright 2023 by the author(s).

several scaling challenges: The memory requirements for evaluating populations of large networks quickly become infeasible for common hardware settings. Furthermore, the estimation of the search covariance is often statistically inefficient. But is it really necessary to evolve full dense networks or can these challenges in principle be circumvented by evolving sparse networks? The lottery ticket hypothesis (Frankle & Carbin, 2019, LTH) recently empirically established the existence of sparse network initializations that can be trained to similar performance levels as their dense counterparts. In this study, we set out to answer whether the existence of such winning initializations is fundamentally tied to gradient-based training or whether sparse trainability can also be achieved in the context of ES. Furthermore, the LTH has demonstrated yet another application of studying sparse trainability: The empirical analysis of learning dynamics and loss surfaces (Frankle et al., 2020a;b). We, therefore, shed light on the differences between gradient descent-based and evolutionary optimization. Evci et al. (2020) previously showed that sparse lottery tickets suffer from reduced gradient flow. GD-based lottery tickets overcome this limitation by biasing the network to retrain to its original dense solution. But does this 'regurgitating ticket interpretation' (Maene et al., 2021) also apply to the setting of gradient-free optimization? We summarize our contributions as follows:

- We apply iterative magnitude pruning (Han et al., 2015, IMP; figure 1 left) to the ES setting and establish the existence of highly sparse evolvable initializations. They consistently exist across different ES, architectures (multi-layer perceptrons/MLP, & convolutional neural networks/CNN) and tasks (9 control & 3 vision tasks). The LTH phenomenon does, therefore, not depend on gradient-based training or the implied masked gradient flow (Section 3, Figure 1 right, top).
- 2. We introduce a novel iterative pruning procedure based on the signal-to-noise ratio (SNR) of the ES search distribution, which accounts for the loss geometry information encoded by the search covariance. This pruning scheme leads to initializations, which are trainable at higher degrees of sparsity (Figure 1 right, top).

¹Technical University Berlin, Berlin, Germany ²Science of Intelligence Cluster of Excellence. Correspondence to: Robert Tjarko Lange <robert.t.lange@tu-berlin.de>.

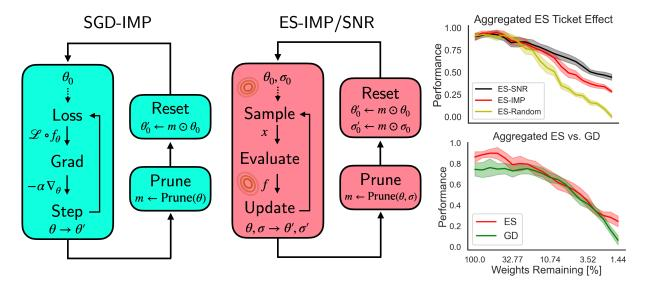


Figure 1. Left. Differences between the iterative magnitude pruning procedures applied to GD and ES training. While GD-based training relies on explicit gradient computation via backpropagation, ES adapts a search distribution based on the principles of biological evolution. In the ES setting, IMP prunes the initial search distribution based on the ratio of the evolved mean magnitude (IMP) and standard deviation (SNR) at each pruning iteration. Right, Top. Task-normalized aggregated ticket effect in ES. IMP-derived lottery ticket initializations outperform random pruning for ES-based optimization. SNR pruning provides an additional sparse trainability improvement. Right, Bottom. The ES ticket procedure yields sparse initializations with performance on par with GD. At high sparsity levels ES tickets outperform GD. The task-specific results are normalized across conditions (random, magnitude, SNR) to lie within [0, 1] range. We average the normalized scores across 12 tasks, 2 different network classes, 3 ES and over 5 independent runs & plot standard error bars.

- 3. ES tickets outperform sparse random initializations when transferred to related tasks (Section 4). They can be transferred between different evolutionary strategies and to GD-based training. Hence, ES tickets do not overfit to their training paradigm or task setting. Instead, they capture moderately task-general inductive biases, which can be amortized in different settings.
- 4. GD-based lottery tickets are not well suited for training moderately sized neural networks at very high sparsity levels (Section 3, Figure 1, bottom). For ES-derived lottery tickets, on the other hand, we find that they remain trainable at very high sparsity. For vision-based tasks the performance degradation of GD accelerates and correlates with a strong increase in the sharpness of obtained local optima. ES optima, on the other hand, remain flat for higher sparsity (Section 5).
- 5. While GD-based trained ticket initializations preserve linear mode connectivity at low levels of sparsity, ES tickets do not. Instead, they converge to a diverse set of flat local optima across sparsity levels (Section 3). This questions the 'regurgitation ticket interpretation' and the implicit loss landscape bias of ES-based tickets: ES tickets exist despite the fact that they do not repeatedly converge to the same loss basin. This highlights the potential of ES-based ensemble methods in order to compensate for the expensive pruning procedure.

2. Background & SNR Pruning Procedure

Iterative Magnitude Pruning in Deep Learning. Lottery ticket initializations are traditionally found using an expensive iterative pruning procedure (Figure 1, left; e.g. Han et al., 2015; Lange, 2020): Given a dense network initialization θ_0 , one trains the parameters using GD. The final weights θ are then used to construct a binary mask m based on a simple heuristic: Prune the fraction $p \in (0,1)$ of smallest magnitude weights. The cutoff threshold is constructed globally and thereby implies a different pruning ratio per layer. Afterwards, one resets the remaining weights to their original initialization and iterates the procedure using the remaining non-zero weights, $m \odot \theta_0$. The ticket effect for a given level of sparsity $(1-p)^k$ can be measured by the performance difference between a sparsity-matched randomly pruned network and the corresponding IMP initialization, $m_k \odot \theta_0$. Previously, it has been shown that a positive ticket effect can be observed throughout different GD-based training paradigms including computer vision (Frankle & Carbin, 2019; Frankle et al., 2020b), reinforcement learning (Yu et al., 2019; Vischer et al., 2021), natural language processing (Chen et al., 2020), graph neural networks (Chen et al., 2021) and generative models (Kalibhat et al., 2021). In contrast to previous work, we investigate whether the lottery ticket phenomenon is an idiosyncratic phenomenon for gradient-based optimization.

Evolution Strategies. ES constitute a set of random search algorithms based on the principles of biological evolution. They adapt a parametrized distribution in order to iteratively search for well performing solutions. After sampling a population of candidates, their fitness is estimated using Monte Carlo (MC) evaluations. The resulting scores are used to update the search distribution. We focus on two representative ES classes, which have been used in neuroevolution. *Finite Difference-based ES*: A subset of ES use random perturbations to MC estimate a finite difference gradient:

$$\nabla_{\theta} \mathbb{E}_{\epsilon \sim \mathcal{N}(0,I)} F(\theta + \sigma \epsilon) = \frac{1}{\sigma} \mathbb{E}_{\epsilon \sim \mathcal{N}(0,I)} [F(\theta + \sigma \epsilon) \epsilon]$$

This estimate is then used along standard GD-based optimizers to refine the search distribution mean θ (Salimans et al., 2017). They differ in their use of fitness shaping, anticorrelated noise, elite selection and the covariance structure. *Estimation-of-Distribution ES*: A second class of ES does not rely on noise perturbations or low-dimensional approximations to the fitness gradient. Instead, algorithms such as CMA-ES (Hansen & Ostermeier, 2001) rely on eliteweighted mean updates and iterative covariance matrix estimation. They aim to shift the search distribution into the direction maximizing the likelihood of fitness improvement.

Sparsity & Pruning in Gradient-Free Optimization. The NEAT algorithm (Stanley & Miikkulainen, 2002) co-evolves network architectures and their weights. The connectivity is changed throughout the procedure, which often times naturally leads to the emergence of sparse architectures. Mocanu et al. (2018) used an dynamic sparse training algorithm inspired by evolutionary principle to train networks with dynamic topology. Finally, Mocanu et al. (2016) previously investigated the performance of sparse Boltzmann Machines, which do not rely on gradient computation via backpropagation. Here, we investigate the sparse trainability of otherwise static neural networks and the LTH in ES.

Searching for Lottery Tickets in Evolution Strategies. We introduce an ES-generalized iterative pruning procedure and focus on search strategies that adapt the sufficient statistics of a multivariate diagonal Gaussian distribution. At each pruning iteration the mean initialization is pruned based on its final estimate (Figure 1, middle). Furthermore, we consider a signal-to-noise ratio pruning heuristic, which prunes weights based on the ratio of the mean magnitude and the standard deviation of the search distribution, $|\theta|/\sigma$. SNR pruning implicitly incorporates information about the loss geometry/curvature into the sparsification. The procedure is summarized in Algorithm 1. We note that (Blundell et al., 2015) previously considered a SNR criterion in the context of zero-shot pruning of Bayesian neural networks.

Importantly, pruning for ES reduces the memory requirements due to the smaller dimensionality of the stored mean and covariance estimates. While most ES initialize the

```
Algorithm 1 SNR-Based Iterative Pruning for ES
```

```
Input: Pruning ratio p \in (0,1), iterations T \in \mathbb{Z}_+, ES
algorithm, G generations, N population size.
Initialize the ES search distribution \theta_0, \sigma_0 \in \mathbb{R}^D.
Initialize a dense pruning mask m_0 = I_D \in \mathbb{R}^D.
for t = 0 to T - 1 do
   # Construct the sparse ES statistics:
   \theta_{0,t} = m_t \odot \theta_0 and \sigma_{0,t} = m_t \odot \sigma_0.
   # Evolve non-pruned weights only:
   for g = 0 to G - 1 do
      Update ES: \theta_{g+1,t}, \boldsymbol{\sigma}_{g+1,t} \leftarrow \text{ES}(\theta_{g,t}, \boldsymbol{\sigma}_{g,t}, \mathbf{x}, \mathbf{f}).
   end for
   Compute sparsity level s_t = (1 - p)^{t+1}.
   Compute SNR threshold \rho(s_t) by sorting |\theta_{G,t}|/\sigma_{G,t}.
   Construct the next mask m_{t+1} = \mathbf{1}_{|\theta_{G,t}|/\sigma_{G,t} > \rho_t}.
end for
```

search mean at zero, we instead sample the initialization according to standard network initializations allowing for an initialization effect. This ensures comparability between GD and ES-based iterative pruning. Throughout the main text, we mainly focus on 4 ES including PGPE (Sehnke et al., 2010), SNES (Schaul et al., 2011), Sep-CMA-ES (Ros & Hansen, 2008) and DES (Lange et al., 2022). They all make use of a diagonal covariance, which enables the computation of weight-specific SNRs used to compute pruning thresholds. All ES and GD training algorithms were tuned using the same amount of compute.¹

Measuring Ticket Effect Contributions. The ticket effect can be decomposed into three ingredients: The pruningderived mask, the implied initialization of the remaining non-pruned weights, and the layerwise pruning ratio. Vischer et al. (2021) proposed to estimate each contribution using a set of permutation experiments. By permuting the non-masked weights at each pruning iteration, one may estimate the contribution of the extracted weight initialization. If the performance of the sparsified networks remains unharmed, the weight effect is small. If additionally permuting the binary mask greatly damages the trainability, the mask effect is large. Finally, comparing a randomly pruned network with the doubly permuted baseline allows us to estimate the impact of the layerwise pruning ratio implied by the iterative pruning. In this work, we additionally consider the gap between IMP and SNR pruned network initializations. The difference can be attributed to the information resulting from curvature estimation of the ES covariance.

¹We compare against PPO (Schulman et al., 2017) for control tasks and simple cross-entropy minimization with Adam for image classification. We refer the interested reader to the supplementary information (SI) for task-specific hyperparameters.

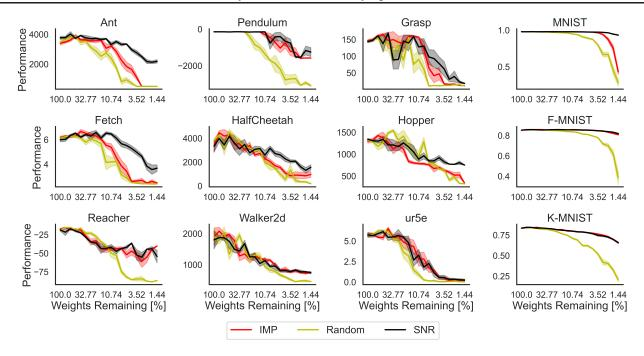


Figure 2. Existence of sparse evolvable intializations and benefits of SNR-based pruning. For the majority of considered settings we observe a lottery ticket effect (*IMP* vs. *random* pruning). Furthermore, the proposed SNR-based iterative pruning consistently discovers initializations that outperform IMP tickets across all sparsity level. This highlights the positive effect of accounting for loss curvature at the time of pruning. The size of the ticket effect depends on the task-network-ES setting, which indicates a difference in task-specific degree of overparametrization. **Top.** Sep-CMA-ES-based (Ros & Hansen, 2008) tickets. **Middle.** SNES-based (Schaul et al., 2011) tickets. **Bottom.** PGPE-based (Sehnke et al., 2010) tickets. Results are averaged over 5 independent runs & we plot standard error bars.

3. Winning Lottery Ticket Initializations Exist for Evolutionary Optimization

Previous work (Evci et al., 2020; Maene et al., 2021) suggests that GD ticket initializations overcome the sparsity-induced decrease in gradient flow by biasing initializations to retrain to the same loss basin. Given that ES are prone to higher stochasticity during the learning process, it is likely to converge to more diverse loss basins, raising the question whether the LTH phenomenon is unique to GD training using backpropagation.

In order to investigate this question, we start by exhaustively evaluating the existence of winning lottery tickets in ES. We focus on 12 tasks, different network architectures and 3 ES: First, we evolve MLP agents (1 to 3 layers) on 9 Reinforcement Learning tasks focusing on the continuous control setting. We evolve the agents to maximize episodic returns using Sep-CMA-ES, SNES and PGPE. The environments are implemented by the Brax (Freeman et al., 2021) package and the agent evaluation is done using the average return on a set of test episodes. Next, we evolve CNN architectures on both the standard MNIST, Fashion-MNIST (F-MNIST) and Kuzushiji-MNIST (K-MNIST) digit classification tasks and to minimize the cross-entropy loss. In this case we evaluate the performance via the test accuracy of the final mean

search statistic $\theta_{G,t}$. For each task-network-ES combination we run the ES-adapted pruning procedure and prune at each iteration 20 percent of the remaining non-pruned weights (p=0.2). To ensure trainability at higher levels of sparsity, we generously calibrated the amount of ES generations and refer the reader to the SI C for a detailed overview of the considered hyperparameters.

Winning lottery tickets consistently exist for various ES.

We find that the magnitude-based lottery ticket configuration outperforms the random-reinitialization baseline across the majority of tasks, network architectures and ES combinations (Figures 1 and 2, red versus yellow curves). While the qualitative effect is robust across most settings, the quantitative magnitude differs significantly across task complexities and the degree of network overparametrization: For the simpler classification and pendulum task the observed ticket effect is large compared to the more complex control tasks such as HalfCheetah and the Hopper task. This indicates a relationship between task complexity and the overparametrization required to achieve high performance.

SNR-based IMP results in sparser trainable tickets. Next, we compare ES lottery tickets resulting from magnitude-and SNR-based pruning (Figures 1 and 2, black versus red curves). We find that SNR-derived tickets are consistently

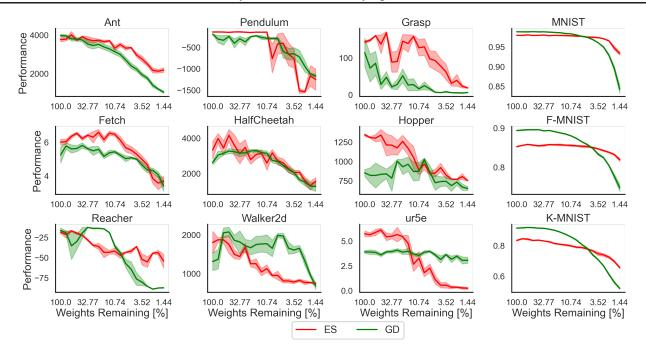


Figure 3. Performance comparison between GD and ES-based lottery ticket initializations. For the majority of considered task settings, ES-based training performs on par with GD for medium levels of sparsity. At high sparsity degrees, on the other hand, ES-SNR initializations tend to outperform the sparsity-matched GD initializations. **Top.** Sep-CMA-ES-based (Ros & Hansen, 2008) tickets. **Middle.** SNES-based (Schaul et al., 2011) tickets. **Bottom.** PGPE-based (Sehnke et al., 2010) tickets. Results are averaged over 5 independent runs & we plot standard error bars.

trainable at higher degrees of sparsity. The search standard deviation of a specific weight indirectly incorporates information about the local loss landscape geometry. Intuitively, weights with high associated standard deviation imply a strong robustness to perturbations and in turn a flat direction in the loss surface. Hence, we may expect weights with relatively small SNR to have a negligible performance contribution.

Highly sparse trainability can be achieved by ES. In Figures 1 and 3 (green versus red curves) we compare the performance of GD-based IMP and ES-based SNR pruning. We find that sparse ES initializations are capable of outperforming GD-based training methods on several tasks. More importantly, we observe that ES-based methods are robustly better at training highly sparse networks. For the control tasks, ES can also outperform GD for moderate levels of sparsity (e.g. Hopper and Grasp tasks). For the vision-based tasks, on the other hand, GD-IMP starts to degrade in performance faster as the sparsity increases. In Section 5 we investigate these dynamics and relationship between the sharpness of GD-based local optima and sparsity.

In summary, winning lottery tickets can be identified for different gradient-free ES, tasks and architectures. The size of the observed ticket effect and hence sparse trainability can be improved by considering not only the mean magni-

Task/ES	Pruning-Train	Transfer-Eval
Sep-CMA-ES	Ant Mass 10	Ant Mass 15
SNES	F-MNIST	MNIST
Ant	Sep-CMA-ES	DES
F-MNIST	SNES	PGPE
Ant	Sep-CMA-ES	PPO
F-MNIST	SNES	SGD

Table 1. Lottery Ticket ES/Task Transfer Settings

tude, but also the covariance as a reflection of loss curvature. The general phenomenon of sparse trainability of neural networks, therefore, is not unique to gradient descent and generalizes to algorithms with inherently higher stochasticity. The effect size and underlying contributions are task and network sensitive but largely robust to the optimization scheme. Finally, ES consistently train to higher performance at high sparsity levels.

4. ES-Based Lottery Tickets Transfer across Tasks, ES and to GD-Based Training

The iterative pruning-based generation of winning tickets is a costly procedure requiring the sequential evolution of network initializations at different sparsity levels. Thereby, it

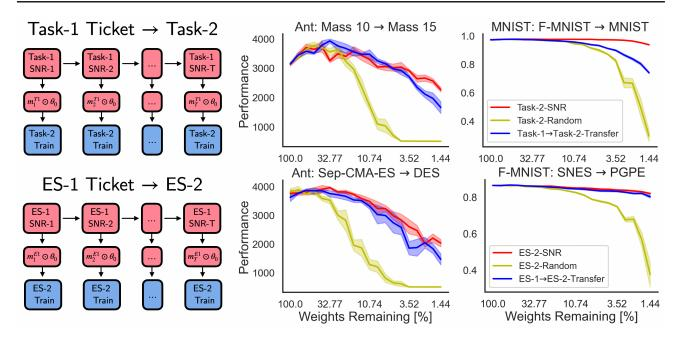


Figure 4. ES ticket initializations transfer between related tasks and between different ES. **Left.** Conceptual visualization of ticket initialization transfer between tasks/ES. We first run SNR-pruning on a task/ES setting to obtain a set of initializations at different sparsity levels. Afterwards, we evaluate their trainability in a different setting. **Top.** Task transfer between two torso masses (Ant task; Sep-CMA-ES) and image classification tasks (MNIST variants; SNES). **Bottom.** ES Transfer between Sep-CMA-ES and DES (Ant task) as well as SNES and PGPE (F-MNIST task). For both cases we can observe a positive transfer of the previously discovered pruning masks. Results are averaged over 5 independent runs & we plot standard error bars.

remains impractical for most real world application. But is it possible to amortize the costly ticket generation for one task by successfully applying it to a different one? Previous work showed that the GD-IMP-derived input layer mask captures task-specific information (Vischer et al., 2021), discarding task irrelevant dimensions. We wondered whether ES tickets extract similar useful transferable inductive biases or whether they overfit to their generating setting (i.e., task, ES algorithm or training paradigm). If they remain transferable, we can hope for a task-general application of sparse ticket initializations in the context of ES. To answer this question, we test the transferability of sparse initializations generated with ES-based SNR pruning to new unseen but related tasks. We take inspiration by the work of Morcos et al. (2019) and re-train sparse initializations generated for one task-ES configuration on a different setting with a shared network architecture.

We start by examining the transfer of SNR-based initializations between different but related task variants and consider several settings (Figure 4, top). Importantly, the source and transfer task share the same input/output dimensionality and are related (Table 1, top; different torso mass for Ant control and digit/cloth image classification transfer).

Winning ES tickets can be transferred to related tasks. The transfer of a ticket initialization derived on a related task improves the performance of a network trained on a

new 'sibling' task. The effect measured by the performance difference of the transferred initializations (blue) and the random pruning baseline (yellow) is significant across both of the considered tasks. The transferred ticket does not outperform the task-native SNR-lottery ticket (at high sparsity), indicating that tickets tend to capture both task-general and task-specific information. This positive transfer effect can be observed both for control (MLP) and vision (CNN) tasks.

Next, we investigated whether it is possible to evolve sparse initializations generated by one evolution strategy with a different optimization strategy. We consider the transfer within the class of finite difference-based ES, to a covariance matrix adaptation-style ES and to GD-based training.

Winning ES tickets can be transferred between ES. Ticket initializations also transfer well between different ES optimization algorithms (Figure 4, bottom). Oftentimes the transferred initializations train to the same performance level of the ES-specific ticket initialization, indicating that a within-task transfer is easier as compared to the previous across-task setting. This observation again holds for both task settings (control and vision) as well as different ES combinations.

Winning ES tickets can be transferred to GD Training. Finally, we repeat the procedure from the previous subparagraphs, but this time transfer sparse ES-derived initializa-

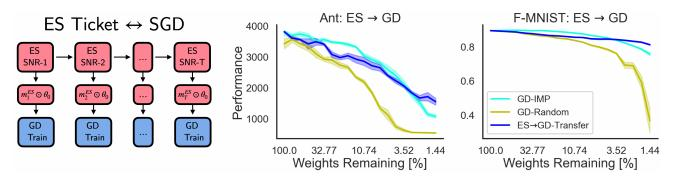


Figure 5. Transferability of ES tickets to GD-based training. **Left.** Conceptual visualization of ticket transfer between tasks. We first run SNR-based pruning using ES to obtain a set of initializations at different sparsity levels. Afterwards, we evaluate their trainability with GD. **Middle/Right.** For the two considered task-network-ES settings (Ant task and Sep-CMA-ES, F-MNIST and SNES), we observe a positive transfer effect between the two training paradigms when compared to a random pruning baseline. Furthermore, the ES initializations transfer their trainability at high levels of sparsity over to the GD training setting. The results are averaged over 5 independent runs & we plot standard error bars.

tions to downstream training with GD. Again, we find a positive effect for transferring an initialization that was obtained by ES (Figure 5). As discussed in Section 3, ES tickets can perform worse than GD-based training for moderate levels of sparsity. In line with this observation, we find that the size of the transfer effect correlates with the relative performance differences between the two paradigms. We do not find a strong positive effect for sparsity levels where the GD ticket baseline outperforms the ES ticket (e.g. for the ant task). More interestingly, for very sparse networks the ES-transferred initialization can even outperform the GD-ticket indicating that highly sparse ES pruning masks are well transferable to GD training.

5. Linear Mode Connectivity & SNR Pruning

ES and GD optima are not linearly connected. Based on the previous results, we wondered how the trained models obtained by ES and GD differed. Therefore, we compared the linear connectivity (Frankle et al., 2020a) of the local optima across sparsity levels. We compute the test accuracy (A) error barrier between two trained networks $\max_{\alpha \in [0,1]} \mathcal{A}(\alpha \theta + (1-\alpha)\theta')$ for a range of α , comparing network combinations at different IMP iterations. In line with previous work (Frankle et al., 2019), GD-based local optima remain strongly connected for moderate levels of sparsity (Figure 6, top). ES-based (ARS, Mania et al., 2018) solutions, on the other hand, already experience a performance barrier between early IMP iterations, but remain better connected at higher sparsity levels. The optima found by GD and ES are generally not linearly connectable, indicating that GD and ES find fundamentally different solutions. Furthermore, it questions a generalization of the regurgitating ticket interpretation to ES (Evci et al., 2020; Maene et al., 2021): ES ticket initializations exist despite the fact that they do not repeatedly train to the same loss

basin. In SI Figure 11, we find that the lack of ES-GD connectivity can partially be explained by different weight magnitudes for the two training paradigms. In general, GD-based solutions have higher magnitude weights and tend to prune the input layer less.

ES tends to converge to flatter optima. A natural follow-up question is: How do the curvatures of local optima obtained by the different training paradigms differ? We use one-dimensional random projections (Li et al., 2018) of the test loss $\mathcal{L}(\theta;\xi) = \mathcal{L}(\theta+\xi\eta)$ with $\eta \sim \mathcal{N}(\mathbf{0},\mathbf{I})$ to examine the sensitivity of the discovered local optimum for different strengths $\xi \in [-1,1]$. We quantify the approximate curvature by fitting a quadratic polynomial to the projected loss as a function of the perturbation strength. In Figure 6 (bottom) we observe that the approximate sharpness of the GD optima increases rapidly with the sparsity level. For ES-based optima, on the other hand, the curvature increases at a smaller rate across IMP iterations. We provide visualizations of the 2D projected loss surface in SI Figure 10.

SNR pruning dynamically accounts for fitness curvature.

Finally, we investigate conditions under which SNR-based pruning improves over IMP. In Figure 7 we plot the correlation of weight magnitudes and SNRs across pruning stages. The correlation decreases for both SNR and IMP-based pruning runs as sparsity increases. The SNR-IMP performance gap is closely related to the relative correlation dynamics: If the correlation decreases faster for IMP than SNR (left; Fetch task), one also observes a positive impact of SNR pruning on the performance. Otherwise, we do not (right; F-MNIST task). This indicates that SNR-based pruning can account for non-isotropic changes in the fitness landscape curvature caused by sparsification. Dimensions with high sharpness (small σ) will have a larger SNR, which makes them less prone to pruning. Future work will have to uncover the mechanistic underpinnings of this phenomenon.

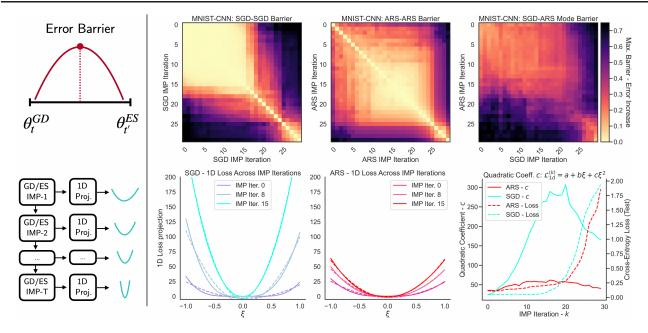


Figure 6. Connectivity barriers & local minima sharpness in GD and ES (ARS, Mania et al., 2018) on MNIST. **Top.** While for low sparsity GD-based optima can be linearly connected with nearly no drop in test accuracy, ARS-based optima suffer from small barriers. GD and ARS optima cannot be connected without strong performance drops, indicating that they find different optima. **Bottom.** Low-dimensional loss projections (Li & Zhang, 2017) and curvature estimates at different iterations. The sharpness of GD-based optima increases rapidly with the sparsity level. ES-based optima remain more flat throughout the IMP procedure. Results are averaged over 5 independent runs.

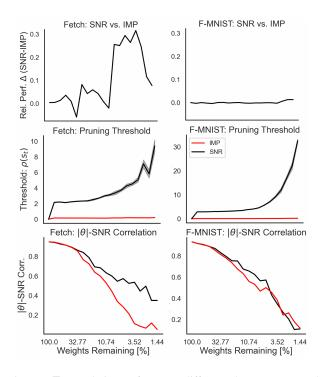


Figure 7. **Top.** Relative performance difference between IMP and SNR pruning for Fetch & F-MNIST tasks. **Middle.** Pruning thresholds for IMP & SNR. **Bottom.** Correlation between SNRs and weight magnitudes across pruning iterations. The correlation remains high in the case of a positive performance difference. The results are averaged over 5 independent runs.

6. Discussion

Summary. We establish the existence of sparse trainable initializations in evolutionary optimization. Sparse trainability, therefore, does not require a specific masked gradient flow. The exact size of the ticket effect depend on ES, architecture and task. The resulting sparse initializations are transferable across training paradigms and to related tasks. Tickets in ES do not necessarily retrain to the same loss basin but still remain trainable across sparsity levels.

Ethical Considerations. Hooker et al. (2020) show that compression can amplify bias and decrease fairness in the GD-based training setting. As we scale ES, future work will have to assess whether these problems transfer to ES model compression and how to mitigate them.

Limitations. This work is limited by its empirical nature and scalability of ES. Furthermore, our study focus on medium network sizes. This is partially due to ES suffering from a lack of hyperparameter understanding and the adoption of tools tailored towards GD-based optimization (optimizers, etc.). Finally, our analysis is based on the computationally costly iterative pruning procedure, which requires multiple sequential training runs.

Future Work. Dynamic sparse training with ES provides a direction for future work and may enable protocols which simultaneously grow and prune networks. Furthermore, a full understanding of sparse trainability requires a theoretical treatment of the effect of sparsity on the fitness landscape.

References

- Blundell, C., Cornebise, J., Kavukcuoglu, K., and Wierstra, D. Weight uncertainty in neural network. In *International* conference on machine learning, pp. 1613–1622. PMLR, 2015.
- Bradbury, J., Frostig, R., Hawkins, P., Johnson, M. J., Leary, C., Maclaurin, D., Necula, G., Paszke, A., VanderPlas, J., Wanderman-Milne, S., and Zhang, Q. JAX: composable transformations of Python+NumPy programs, 2018. URL http://github.com/google/jax.
- Chen, T., Frankle, J., Chang, S., Liu, S., Zhang, Y., Wang, Z., and Carbin, M. The lottery ticket hypothesis for pretrained bert networks. *Advances in neural information processing systems*, 33:15834–15846, 2020.
- Chen, T., Sui, Y., Chen, X., Zhang, A., and Wang, Z. A unified lottery ticket hypothesis for graph neural networks. In *International Conference on Machine Learning*, pp. 1695–1706. PMLR, 2021.
- Clune, J., Misevic, D., Ofria, C., Lenski, R. E., Elena, S. F., and Sanjuán, R. Natural selection fails to optimize mutation rates for long-term adaptation on rugged fitness landscapes. *PLoS Computational Biology*, 4(9):e1000187, 2008.
- Evci, U., Ioannou, Y. A., Keskin, C., and Dauphin, Y. Gradient flow in sparse neural networks and how lottery tickets win. *arXiv* preprint arXiv:2010.03533, 2020.
- Frankle, J. and Carbin, M. The lottery ticket hypothesis: Finding sparse, trainable neural networks. *arXiv preprint arXiv:1803.03635*, 2019.
- Frankle, J., Dziugaite, G. K., Roy, D. M., and Carbin, M. Stabilizing the lottery ticket hypothesis. *arXiv preprint arXiv:1903.01611*, 2019.
- Frankle, J., Dziugaite, G. K., Roy, D. M., and Carbin, M. Linear mode connectivity and the lottery ticket hypothesis. *arXiv* preprint arXiv:1912.05671, 2020a.
- Frankle, J., Schwab, D. J., and Morcos, A. S. The early phase of neural network training. *arXiv* preprint *arXiv*:2002.10365, 2020b.
- Freeman, C. D., Frey, E., Raichuk, A., Girgin, S., Mordatch, I., and Bachem, O. Brax–a differentiable physics engine for large scale rigid body simulation. *arXiv* preprint *arXiv*:2106.13281, 2021.
- Han, S., Pool, J., Tran, J., and Dally, W. J. Learning both weights and connections for efficient neural networks. *arXiv preprint arXiv:1506.02626*, 2015.

- Hansen, N. and Ostermeier, A. Completely derandomized self-adaptation in evolution strategies. *Evolutionary computation*, 9(2):159–195, 2001.
- Harris, C. R., Millman, K. J., van der Walt, S. J., Gommers, R., Virtanen, P., Cournapeau, D., Wieser, E., Taylor, J., Berg, S., Smith, N. J., et al. Array programming with numpy. *Nature*, 585(7825):357–362, 2020.
- Hooker, S., Moorosi, N., Clark, G., Bengio, S., and Denton, E. Characterising bias in compressed models. arXiv preprint arXiv:2010.03058, 2020.
- Hunter, J. D. Matplotlib: A 2d graphics environment. *IEEE Annals of the History of Computing*, 9(03):90–95, 2007.
- Kalibhat, N. M., Balaji, Y., and Feizi, S. Winning lottery tickets in deep generative models. In *Proceedings of the AAAI Conference on Artificial Intelligence*, volume 35, pp. 8038–8046, 2021.
- Kumar, A., Liu, B., Miikkulainen, R., and Stone, P. Effective mutation rate adaptation through group elite selection. *arXiv* preprint arXiv:2204.04817, 2022.
- Lange, R. T. The lottery ticket hypothesis:
 A survey. https://roberttlange.github.io/year-archive/posts/2020/06/lottery-ticket-hypothesis/, 2020. URL https://roberttlange.github.io/posts/2020/06/lottery-ticket-hypothesis/.
- Lange, R. T. MLE-Infrastructure: A set of lightweight tools for distributed machine learning experimentation, 2021. URL http://github.com/mle-infrastructure.
- Lange, R. T. evosax: Jax-based evolution strategies, 2022a.
 URL http://github.com/RobertTLange/
 evosax.
- Lange, R. T. gymnax: A JAX-based reinforcement learning environment library, 2022b. URL http://github.com/RobertTLange/gymnax.
- Lange, R. T., Schaul, T., Chen, Y., Zahavy, T., Dallibard, V., Lu, C., Singh, S., and Flennerhag, S. Discovering evolution strategies via meta-black-box optimization. arXiv preprint arXiv:2211.11260, 2022.
- Lange, R. T., Schaul, T., Chen, Y., Lu, C., Zahavy, T., Dalibard, V., and Flennerhag, S. Discovering attentionbased genetic algorithms via meta-black-box optimization. arXiv preprint arXiv:2304.03995, 2023.
- Li, H., Xu, Z., Taylor, G., Studer, C., and Goldstein, T. Visualizing the loss landscape of neural nets. *Advances in neural information processing systems*, 31, 2018.

- Li, Z. and Zhang, Q. A simple yet efficient evolution strategy for large-scale black-box optimization. *IEEE Transactions on Evolutionary Computation*, 22(5):637–646, 2017.
- Maene, J., Li, M., and Moens, M.-F. Towards understanding iterative magnitude pruning: Why lottery tickets win. *arXiv* preprint arXiv:2106.06955, 2021.
- Mania, H., Guy, A., and Recht, B. Simple random search of static linear policies is competitive for reinforcement learning. Advances in Neural Information Processing Systems, 31, 2018.
- Mocanu, D. C., Mocanu, E., Nguyen, P. H., Gibescu, M., and Liotta, A. A topological insight into restricted boltzmann machines. *Machine Learning*, 104(2):243–270, 2016.
- Mocanu, D. C., Mocanu, E., Stone, P., Nguyen, P. H., Gibescu, M., and Liotta, A. Scalable training of artificial neural networks with adaptive sparse connectivity inspired by network science. *Nature communications*, 9 (1):1–12, 2018.
- Morcos, A., Yu, H., Paganini, M., and Tian, Y. One ticket to win them all: generalizing lottery ticket initializations across datasets and optimizers. In *Advances in Neural Information Processing Systems*, pp. 4933–4943, 2019.
- Rechenberg, I. Evolutionsstrategien. In *Simulationsmethoden in der Medizin und Biologie*, pp. 83–114. Springer, 1978.
- Ros, R. and Hansen, N. A simple modification in cma-es achieving linear time and space complexity. In *International conference on parallel problem solving from nature*, pp. 296–305. Springer, 2008.
- Salimans, T., Ho, J., Chen, X., Sidor, S., and Sutskever, I. Evolution strategies as a scalable alternative to reinforcement learning. *arXiv preprint arXiv:1703.03864*, 2017.
- Schaul, T., Glasmachers, T., and Schmidhuber, J. High dimensions and heavy tails for natural evolution strategies.In *Proceedings of the 13th annual conference on Genetic and evolutionary computation*, pp. 845–852, 2011.
- Schulman, J., Wolski, F., Dhariwal, P., Radford, A., and Klimov, O. Proximal policy optimization algorithms. *arXiv preprint arXiv:1707.06347*, 2017.
- Sehnke, F., Osendorfer, C., Rückstieß, T., Graves, A., Peters, J., and Schmidhuber, J. Parameter-exploring policy gradients. *Neural Networks*, 23(4):551–559, 2010.

- Stanley, K. O. and Miikkulainen, R. Evolving neural networks through augmenting topologies. *Evolutionary computation*, 10(2):99–127, 2002.
- Such, F. P., Madhavan, V., Conti, E., Lehman, J., Stanley, K. O., and Clune, J. Deep neuroevolution: Genetic algorithms are a competitive alternative for training deep neural networks for reinforcement learning. arXiv preprint arXiv:1712.06567, 2017.
- Tang, Y., Tian, Y., and Ha, D. Evojax: Hardware-accelerated neuroevolution. *arXiv preprint arXiv:2202.05008*, 2022.
- Vischer, M. A., Lange, R. T., and Sprekeler, H. On lottery tickets and minimal task representations in deep reinforcement learning. *arXiv preprint arXiv:2105.01648*, 2021.
- Waskom, M. L. Seaborn: statistical data visualization. *Journal of Open Source Software*, 6(60):3021, 2021.
- Yu, H., Edunov, S., Tian, Y., and Morcos, A. S. Playing the lottery with rewards and multiple languages: lottery tickets in rl and nlp. *arXiv preprint arXiv:1906.02768*, 2019.
- Zhou, H., Lan, J., Liu, R., and Yosinski, J. Deconstructing lottery tickets: Zeros, signs, and the supermask. In *Advances in Neural Information Processing Systems*, pp. 3592–3602, 2019.

A. Additional Results

A.1. Lottery Ticket Baseline Comparison for GD-Based IMP

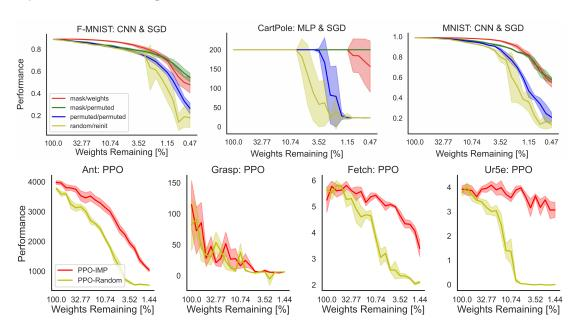


Figure 8. GD (Adam) baseline comparison (Vischer et al., 2021). The task and the architecture dictate the importance of mask, preserved weights and layerwise pruning ratio. The results are averaged over 5 independent runs and we plot one standard deviation intervals.

A.2. Impact of Network Initialization

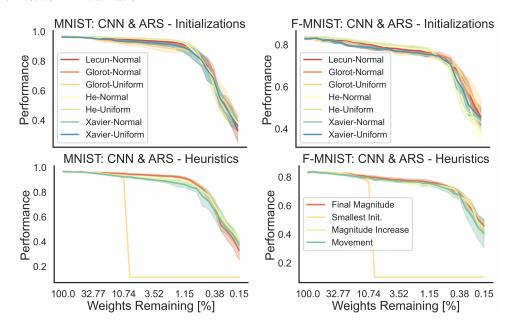


Figure 9. Top. Network initialization comparison. We validate whether the chosen network initialization has a significant influence on sparse evolvability. Across the four tasks and 3 ES we do not observe any significant differences between the considered initialization schemes. **Bottom**. Pruning heuristic comparison. We follow Zhou et al. (2019) and compare 4 different pruning heuristics: Final magnitude ($|\theta_f|$), movement ($|\theta_f - \theta_0|$), magnitude increase ($|\theta_f| - |\theta_0|$) and smallest initial value (θ_0). Across the four tasks and 3 ES we can observe that all of the heuristics which depend on θ_f provide sensible choices. The results are averaged over 5 independent runs and we plot one standard deviation intervals.

A.3. 2D Loss Projections

Following Li et al. (2018) we provide 2D visualizations of the loss surface using random projections and for different IMP iterations. We sample two random vectors $\eta_1, \eta_2 \sim \mathcal{N}(0, I)$. Afterwards, we perform a filter-/neuron-wise normalization of the random vectors based on the corresponding norms of the trained dense network at IMP iteration 0. The same normalized random vectors are then applied to the optima found after training at different IMP iterations θ_f : $\mathcal{L}(\theta_f; \alpha, \beta) = \mathcal{L}(\theta_f + \alpha\eta_1 + \beta\eta_2)$. We evaluate the loss on the test set using $\alpha, \beta \in [-1, 1]$ for a discretized range (51 steps). Afterwards, we apply spline smoothing to obtain the heat visualizations.

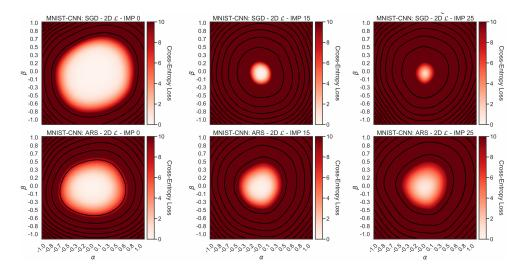


Figure 10. 2D loss projection for MNIST task (Li et al., 2018). GD optima become sharper as sparsity increases, while ES optima remain flat. The results are averaged over 5 independent runs.

A.4. Layerwise Pruning Ratios and Weight Summary Statistics

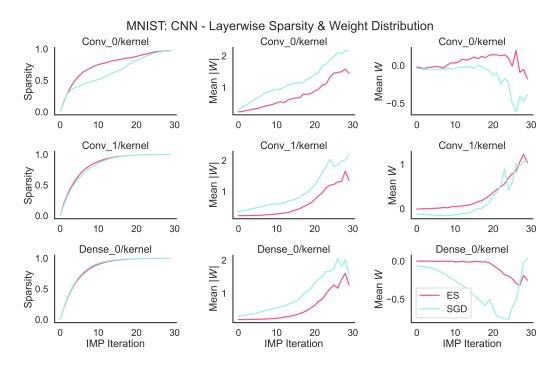


Figure 11. Layerwise pruning ratios and weight summary statistics for MNIST task. The results are averaged over 5 independent runs.

B. Software & Compute Requirements

Simulations were conducted on a high-performance cluster using 5 or more independent runs (random seeds). Depending on the setting, a single iterative pruning run (20 individual training runs at different sparsity levels) lasts between 60 minutes and 10 hours of training time:

- Brax tasks & MLP policy: 1 NVIDIA V100S GPU, ca. 10 hours.
- Pendulum task & MLP network: 1 NVIDIA RTX 2080Ti GPU, ca. 1 hour.
- MNIST/F-MNIST/K-MNIST task & CNN network: 1 NVIDIA RTX 2080Ti GPU, ca. 2 hours.

The code is publicly available under https://github.com/RobertTLange/es-lottery. The experiments were organized using the MLE-Infrastructure (Lange, 2021, MIT license) training management system. All training loops and ES are implemented in JAX (Bradbury et al., 2018). All visualizations were done using Matplotlib (Hunter, 2007) and Seaborn (Waskom, 2021, BSD-3-Clause License). Finally, the numerical analysis was supported by NumPy (Harris et al., 2020, BSD-3-Clause License). Furthermore, we used the following libraries:

• Evosax: Lange (2022a), Gymnax: Lange (2022b), Evojax: Tang et al. (2022), Brax: Freeman et al. (2021)

Note that we focus our experiments and analysis on Evolution Strategies and do not study Genetic Algorithms (e.g. Rechenberg, 1978; Clune et al., 2008; Kumar et al., 2022; Lange et al., 2023). They do not maintain an explicit search distribution and instead use an archive of parent solutions to apply selection and mutation rate adaptation. Future work may investigate pruning the network architecture based on the best parent member after running the Genetic Algorithm.

C. Hyperparameter Settings

C.1. Control - Shared MLP Task Hyperparameters

Parameter	Value	Parameter	Value
Population	256	# Generations	3k - 4k
# Train Eval	8	# Test Eval	164
Network Type	MLP	# Hidden Units	32-80
Output Layer	Tanh	# Seeds	5
Objective	Return	Evaluation	Return
ES Optimizer	Adam	# Hidden Layers	1-3

Parameter	Value	Parameter	Value
Env Steps	40-1200 Mio	Obs Norm	True
# Train Eval	8	# Test Eval	164
Network Type	MLP	# Hidden Units	32-80
Output Layer	Tanh	# Seeds	5
Objective	PPO	Evaluation	Return
Optimizer	Adam	# Hidden Layers	1-3

Table 2. ES Settings for Control MLP tasks.

Table 3. PPO Settings for Control MLP tasks.

For PPO Brax tasks we used the default settings provided in the repository (Freeman et al., 2021).

For ES Brax tasks we used the settings provided by (Lange et al., 2022).

C.2. Vision - Shared CNN Task Hyperparameters

Parameter	Value	Parameter	Value
Population	128	# Generations	4000
Batch Size	1024	Filter sizes	[5, 5]
Network Type	CNN	# Conv Layers	2
Output Layer	Dense	# Seeds	5
Objective	CE	Evaluation	Acc
ES Optimizer	Adam	Conv Filters	[8, 16]

Table 4. ES Settings for MNIST CNN.

Parameter	Value	Parameter	Value
# Epochs	20	Optimizer	Adam
Batch Size	128	Learning rate	3e-04
Network Type	CNN	# Conv Layers	2
Output Layer	Dense	# Seeds	5
Objective	CE	Evaluation	Acc
Filter sizes	[5, 5]	Conv Filters	[8, 16]

Table 5. SGD Settings for MNIST CNN.