# A PHYSICAL NOISE MODEL FOR QUANTUM MEASUREMENTS

### FAEDI LOULIDI, ION NECHITA, AND CLÉMENT PELLEGRINI

ABSTRACT. In this paper we introduce a novel noise model for quantum measurements motivated by an indirect measurement scheme with faulty preparation. Averaging over random dynamics governing the interaction between the quantum system and a probe, a natural, physical noise model emerges. We compare it to existing noise models (uniform and depolarizing) in the framework of incompatibility robustness. We observe that our model allows for larger compatibility regions for specific classes of measurements.

### Contents

| 1.   | Introduction                                                             | 1  |
|------|--------------------------------------------------------------------------|----|
| 2.   | Quantum measurements                                                     | 3  |
| 3.   | Effective noise model via indirect measurements: the two outcomes case.  | 5  |
| 3.1. | The two outcomes POVM induced by a perfect indirect measurement scheme   | 6  |
| 3.2. | The noisy two outcomes POVM induced by an imperfect indirect measurement |    |
|      | scheme                                                                   | 10 |
| 4.   | The case of arbitrary POVMs                                              | 12 |
| 4.1. | General induced POVM                                                     | 12 |
| 4.2. | Physical noise model                                                     | 13 |
| 5.   | Applications to compatibility                                            | 16 |
| 6.   | conclusion                                                               | 20 |
| Ref  | References                                                               |    |

### 1. Introduction

In quantum information theory, measurements are modelled by POVMs (Positive Operator Valued Measure). POVMs are tuples of positive semidefinite operators that sum up the identity. The POVM formalism allows one to describe the outcome probabilities of the measurement process without knowing the microscopic details of the measurement device. However, there exists another way of extracting the probability of obtaining some outcome without destroying the quantum system. This procedure is based on indirect measurement process. For a given quantum state  $\rho$  in a Hilbert space  $\mathcal{H}_S \cong \mathbb{C}^d$ , the indirect measurement process consists in performing a measurement of the probe on the evolved quantum state coupled to a general probe in a Hilbert space  $\mathcal{H}_P \cong \mathbb{C}^n$ . Initially, the quantum state is coupled to a probe, and the evolution of the total system is given by a unitary operator  $U \in \mathcal{U}(dn)$ . More precisely the evolution of the total system is given by:

$$U: \mathcal{H}_S \otimes \mathcal{H}_P \to \mathcal{H}_S \otimes \mathcal{H}_P$$
$$\rho \otimes \beta \to U(\rho \otimes \beta)U^*.$$

Now consider an observable A on the probe system with spectral decomposition  $A = \sum \lambda_i P_i$ . In the indirect measurement process, one observes the eigenvalue  $\lambda_i$  of A with probability

$$\mathbb{P}(i) := \operatorname{Tr} \left[ U(\rho \otimes \beta) U^*(I \otimes P_i) \right].$$

Date: May 21, 2024.

Models of indirect measurement have been studied in the physical and mathematical community. Such models are at the cornerstone of the understanding of major experiments in quantum optics [GBD+07a, GBD+07b] see also [Car93, HR06, WM10]. For a mathematical approach where such model are precisely studied, one can consult [BJPP18, BFPP19, BB11]. In what follows, we shall distinguish two different types of indirect measurement, a perfect measurement and an imperfect measurement which is interpreted as noisy measurement [APR13].

More precisely, we say that we obtain a perfect measurement if the probe is well prepared initially in a prescribed pure state. As an illustration, without lost of generality, consider the probe  $\beta = |0\rangle\langle 0|$ . The probability of obtaining an outcome  $\lambda_i$  is given by:

$$\mathbb{P}(i) = \operatorname{Tr} \left[ U(\rho \otimes |0\rangle\langle 0|) U^*(I \otimes P_i) \right].$$

An imperfect measurement can be understood physically as noise that occurs in a quantum measurement device. To give a description of an imperfect measurement, we shall consider that, instead of preparing the probe in the reference state  $|0\rangle\langle 0|$ , preparation errors will result in the probe being in a state  $\beta$  close to the desired state  $|0\rangle\langle 0|$ . For example,  $\beta$  could be a convex combination of two projectors with a parameter  $t \in [0,1]$ :  $\beta_t := (1-t)|0\rangle\langle 0| + t|1\rangle\langle 1|$ ; here, t plays the role of the noise parameter. In the general case, the probability of obtaining the outcome  $\lambda_i$  is given by:

$$\mathbb{P}(i) = \operatorname{Tr}\left[U(\rho \otimes \beta)U^*(I \otimes P_i)\right].$$

In both situations described above, the indirect measurement process induces an effective POVM on the system of interest

$$\mathbb{P}(i) = \text{Tr}[\rho A_i].$$

In this article, we shall describe noisy POVMs as emergent from a physical motivated model based on an indirect measurement process with an application to the compatibility of quantum measurements. The effect of noise has recently received attention for practical reasons, in noisy quantum computers or what is known as NISQ devices see [BCLK<sup>+</sup>22, LLSK22], in quantum metrology [LGRK22], and in the compatibility of quantum measurements [DFK19].

One should mention that in this work, we do not attempt a possible explanation of the measurement problem in quantum theory. However, our main focus to describe a noise model as an effective description that emerges naturally. Different noise models were introduced in the literature [DFK19] by tacking the convex sum of the original measurement device with a trivial operator as we shall describe below. These noise models are justified by their mathematical elegance, being mixtures between the original measurement and simple, trivial measurements. In this paper, we try to go beyond the introduced noise models with a simple possible justification based on an indirect measurement process, which will allow us to model the noise effect and give a possible physical justification for the form of the noise model considered (see Fig. 3). We will show the obtained noise model in our context is different from the one considered previously in the literature.

Noisy POVM  $\mathcal{A}^{\alpha} := (A_1^{\alpha}, \dots, A_n^{\alpha})$  in the literature are described, by a convex combination of an initial POVM  $\mathcal{A} = (A_1, \dots, A_n)$  and a trivial POVM  $\mathcal{T} := (t_1 I, \dots, t_n I)$  with some parameter  $\alpha \in [0, 1]$ :

$$A_i^{\alpha} := \alpha A_i + (1 - \alpha)t_i I,\tag{1}$$

where we shall distinguish two main types of noise that were previously considered:

- The uniform noise where, for all  $i \in [n]$  we have  $t_i = 1/n$ .
- The depolarizing noise where, for all  $i \in [n]$  we have  $t_i = \operatorname{Tr} A_i/d$ .

The different types of noise models above were introduced to study the effect of noise on the compatibility of quantum measurements. The notion of compatibility is highly explored in different contexts, such as the compatibility of quantum channels [HM17], the compatibility dimension [LN21, UKD<sup>+</sup>21, HMT21], and the link between incompatibility and non-locality [WPGF09, LN22].

In the following, we will give a brief overview of the different results in this work.

In the case of POVMs with two outcomes, we shall assume that the system  $\rho \in \mathbb{C}^d$  is coupled to a probe given by a two-level system  $\beta \in \mathbb{C}^2$ , that we fix initially in  $|0\rangle\langle 0|$  (in the perfect measurement context). Considering a probe observable  $A = \lambda_0 |0\rangle\langle 0| + \lambda_1 |1\rangle\langle 1|$ , the probability of obtaining the outcome  $i \in \{0,1\}$  system will induce a POVM with two outcomes  $\mathcal{A}$ . This POVM depends on the structure of the interaction between the system and the probe modelled by a bipartite unitary operator  $U \in \mathcal{U}(d \cdot 2)$ . Next, to introduce our main physical noise model based on the indirect measurement process, we shall assume that initially the probe is given by a general two-level state  $\beta \in \mathbb{C}^2$  which is interpreted as a noisy perturbation of  $|0\rangle\langle 0|$  (the probe is not perfectly prepared or is perturbed before interacting with the system). In this context we still consider the same probe observable  $A = \lambda_0 |0\rangle\langle 0| + \lambda_1 |1\rangle\langle 1|$ . This time the probability of obtaining the outcome  $i \in \{0,1\}$  will induce the POVM  $\mathcal{A}^{\beta}$  that will depend on  $\beta$  and the block elements of U (as in the perfect case). In our model, we shall assume that the unitaries generating the evolution are random. This consideration is an approximation of a possible description of different unknown degrees of freedom generating the evolution with a random Hamiltonian of the system coupled with a probe. The use of random unitaries will allow us to simplify the description of our model as a first approximation. Our noise model emerges naturally, by considering a random model for U and taking the average of  $\mathcal{A}^{\beta}$  with respect to the distribution of the interaction unitary U. This procedure gives rise to the noisy two outcome  $POVM \ \mathbb{E}[\mathcal{A}^{\beta}] = (\mathbb{E}[A_0^{\beta}], \mathbb{E}[A_1^{\beta}]),$  where its elements are given by:

$$\mathbb{E}[A_0^{\beta}] = \beta_{00} \, A_0 + \beta_{11} \, \frac{\text{Tr}[A_1]}{d} I_d \quad \text{and} \quad \mathbb{E}[A_1^{\beta}] = \beta_{00} \, A_1 + \beta_{11} \, \frac{\text{Tr}[A_0]}{d} I_d.$$

Naturally, we obtain a noisy POVM of the form (1). The particularity is that it is close to the depolarizing noise model where the indices of the effect operators inside the trace are switched. While usual models such as uniform or depolarizing are usually introduced as ad-hoc noisy POVMs, our model is physically motivated through indirect measurement. Interestingly, we end up with a "model close to" the depolarising model where the usual noise parameters are switched.

In the rest of the article, we give a complete generalization of our noise model for any number of outcomes  $i \in [0, N]$  for arbitrary  $N \in \mathbb{N}$ . In this general context, we describe physically motivated effective POVM  $\mathcal{A}^{\beta}$  with N+1 outcomes. Again, we concentrate on averaged POVM  $\mathbb{E}[\mathcal{A}^{\beta}]$  by considering random models for the involved unitary operator.

Finally, we shall exploit our noise model by providing some applications for the compatibility of quantum measurements. In particular, we compare it with the usual noise models considered in the literature.

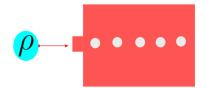
The paper is organized as follows. In Section 2, we recall the notion of compatibility and the different type of noise models known in the literature. In Section 3, we introduce our main physically noise model based on an indirect measurement process for POVMs with two outcomes. In Section 4, we will generalize the results for POVMs with more than two outcomes. In Section 5, we will give examples of the application of our noise model to the compatibility of quantum measurements.

## 2. Quantum measurements

In this section, we will recall basic notions from quantum information theory. We shall recall the (in-)compatibility of quantum measurement and the different types of noise models established in the literature. In Quantum Information theory, a quantum state is described by the framework of *density matrices* in a finite-dimensional Hilbert space  $\mathcal{H} \cong \mathbb{C}^d$ . Formally we shall denote by the set of quantum states by  $\mathcal{M}_d^{1,+}$  defined as

$$\mathcal{M}_d^{1,+} := \{ \rho \in \mathcal{M}_d : \rho \ge 0 \text{ and } \operatorname{Tr} \rho = 1 \},$$

The set of density matrices encodes all the information about the physical system. One of the main differences between classical mechanics and quantum theory, the measurement outcomes of a given experiment are intrinsically probabilistic. The celebrated *Born rule* allows us to






FIGURE 1. Diagrammatic representation of a quantum measurement apparatus. The device has an input canal and a set of 5 LEDs which will turn on when the corresponding outcome is achieved. After the measurement is performed, the particle is destroyed, and the apparatus displays the classical outcome (here, 3).

obtain the probability of a given outcome. In general, the measurement process is characterized by Positive Operator Valued Measures (POVMs)[NC00]. Formally a positive operator valued measure on  $\mathcal{M}_d$  with N outcomes is a N-tuple  $\mathcal{A} = (A_1, \ldots, A_N)$  of self-adjoint operators from  $\mathcal{M}_d$  which are positive semidefinite and sum up to the identity:

$$\forall i \in [N], \quad A_i \ge 0$$
 and  $\sum_{i=1}^N A_i = I_d.$ 

When measuring a quantum state  $\rho$  with the apparatus described by  $\mathcal{A}$ , we obtain a random outcome from the set [N]:

$$\forall i \in [N], \quad \mathbb{P}(\text{outcome} = i) = \text{Tr}[\rho A_i].$$

We shall write  $[0, N] := \{0, 1, \dots, N\}$  for the set of the N+1 positive integers and the set for N positive elements are given by  $[N] := \{1, \cdots, N\}$ . In particular, if the POVM framework reduces to the projective measurements (or von Neumann measurements) the measurement are projectors of the form  $A_i = |a_i\rangle\langle a_i|$ . The POVM framework, allows us to understand only the measurement outcome which is relevant from given experiments without knowing the microscopic details of the measurement device see figure 1 for an illustration. Another main difference between classical physics and quantum mechanics is the notion of compatibility. In classical mechanics, the measurement does not affect the physical system. However, it is well known since the discovery of the quantum theory the existence of measurements that cannot be measured at the same time we called incompatible, and others that are compatible. We say that two POVMs  $\mathcal{A} = (A_1, \cdots, A_N)$  and  $\mathcal{B} = (B_1, \cdots, B_M)$  are compatible if there exists a third POVM  $\mathcal{C} = (C_{11}, \cdots, C_{NM})$  from where they are marginals, see figure 2 for an illustration. Formally, two POVMs  $\mathcal{A}$  and  $\mathcal{B}$  are compatible if there exists a joint POVM  $\mathcal{C} = (C_{11}, \cdots, C_{NM})$  such that:

$$\forall i \in [N], A_i = \sum_{j=1}^{M} C_{ij}, \quad \forall j \in [M], B_j = \sum_{i=1}^{N} C_{ij}.$$

In particular, the definition of compatibility reduces to the commutativity for Projective measurements. Moreover, the definition of compatibility can be extended naturally to tuples of POVMs see [HMZ16] and the references therein for more details. In the following, we shall recall different types of noise models considered in the literature. A noise model is a POVM constructed from a convex combination with a parameter  $\alpha \in [0,1]$  of an original POVM  $\mathcal{A}$  and a trivial POVM  $\mathcal{T}$ . We shall focus on two different noise models well studied in the literature: the uniform noise, and the depolarizing noise.

• The uniform noise model for  $\alpha \in [0,1]$  is defined by:

$$\mathcal{A} \to \mathcal{A}^{\alpha} := \alpha \mathcal{A} + (1 - \alpha) \mathcal{T},$$

where  $\mathcal{T} := (t_1 I, \dots, t_N I)$ , with  $t_i := 1/N$  for all  $i \in [N]$ .

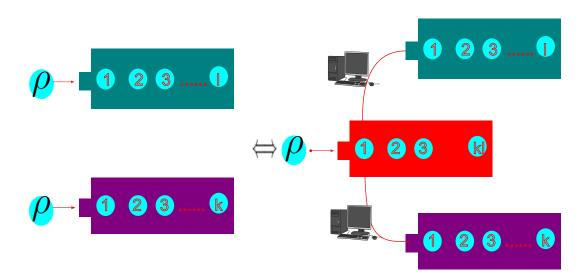


FIGURE 2. The joint measurement of A and B is simulated by a third measurement C, followed by classical post-processing.

• The depolarizing noise for  $\alpha \in [0,1]$  is defined by:

$$\mathcal{A} \to \mathcal{A}^{\alpha} := \alpha \mathcal{A} + (1 - \alpha) \mathcal{T},$$

where 
$$\mathcal{T} := (t_1 I, \dots, t_N I)$$
, with  $t_i := \operatorname{Tr} A_i / d$  for all  $i \in [N]$ .

Noise models play several important roles in quantum information and more specifically in the compatibility of quantum measurements. One should only mention that for a given incompatible measurement, one can ask how much noise one can add to the original POVMs in order to make them compatible. This question will also be addressed when we will provide applications of our physical noise model to the compatibility question and compare it with the standard noise model in the last section of this paper.

# 3. Effective noise model via indirect measurements: the two outcomes case.

In this section, we will describe our effective noise model obtained from an indirect measurement process in the case of POVMs with two outcomes. As outlined in the Introduction, POVMs can be induced by indirect measurement (see figure 3 for a pictorial representation). Here we shall consider a probe of dimension 2 and an observable with two outcomes. This will indeed give rise to two POVMS with two outcomes. Then introducing noise in the probe preparation will induce noisy POVMs that we can compare with the usual noise models in the literature.

In the sequel, we shall describe the induced POVMs in terms of the unitary interaction between the system and the probe. Briefly speaking the description of the interaction will impose the form of the POVMs. In the case of dimension 2 (for the probe), we are able to describe an equivalence between the form of the induced POVMs and the structure of the unitary interaction. This structure combined with noise in the probe allows us to introduce random models which allow us to derive effective POVMs that enter into the form (1). Up to our knowledge, the main difference is that naturally, we obtain noises that have never been studied in the literature and which are physically motivated.

Subsection 3.1 concerns the model of indirect measurement in the perfect situation and Subsection 3.2 concerns the models where we introduce noise in the probe preparation.

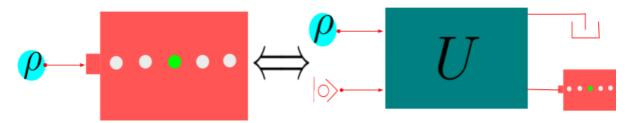


FIGURE 3. The measurement of a quantum state on a POVM is equivalent to an indirect measurement process, where one measures the probe on an evolved quantum state coupled to a prepared probe on  $|0\rangle\langle 0|$ . By destroying the probe in this process, we recover the initial POVM.

3.1. The two outcomes POVM induced by a perfect indirect measurement scheme. Here we consider  $\mathcal{H}_P = \mathbb{C}^2$ . In the following, we will assume that initially the probe is perfectly prepared in the state  $|0\rangle\langle 0|$ . The evolution of the initial state  $\rho$  of the system coupled to the prepared probe on  $|0\rangle\langle 0|$ , where we have:

$$\rho \otimes |0\rangle\langle 0| \to U\Big(\rho \otimes |0\rangle\langle 0|\Big) U^*,$$
(2)

where  $U \in \mathcal{U}(2d) \subseteq \mathcal{M}_d \otimes \mathcal{M}_2$  given by:

$$U = \sum_{i,j=0}^{1} U_{ij} \otimes |i\rangle\langle j| = \begin{bmatrix} U_{00} & U_{01} \\ U_{10} & U_{11} \end{bmatrix},$$
 (3)

with  $U_{ij} \in \mathcal{M}_d(\mathbb{C})$  are the blocks of U.

We consider an observale  $A = \lambda_0 |0\rangle\langle 0| + \lambda_1 |1\rangle\langle 1|$  on  $\mathcal{H}_P$ . We denote by  $\mathbb{P}(i)$  the probability of obtaining the outcome  $i \in \{0, 1\}$  by measuring the probe in the evolved total system, which is given by:

$$\mathbb{P}(i) := \operatorname{Tr} \left[ U \, \rho \otimes |0\rangle \langle 0| \, U^* \Big( I_2 \otimes |i\rangle \langle i| \Big) \right]. \tag{4}$$

In the following proposition, we will show the probe measurement on the total evolved system will induce an effective POVM  $\mathcal{A}$ .

**Proposition 3.1.** The probability of obtaining the outcome  $i \in \{0,1\}$  induces a POVM with two outcomes  $A = (A_0, A_1)$  given by:

$$\mathcal{A} := (A_0, A_1) \quad with \quad A_0 := U_{00}^* U_{00} \quad and \quad A_1 := U_{10}^* U_{10}.$$
 (5)

*Proof.* Let  $\mathbb{P}(0)$  and  $\mathbb{P}(1)$  the probability of obtaining the outcome 0 and 1, an explicit computation shows that the probability of obtaining the outcome i = 0 is:

$$\mathbb{P}(0) = \operatorname{Tr}\left[U\left(\rho \otimes |0\rangle\langle 0|\right)U^*\left(I_d \otimes |0\rangle\langle 0|\right)\right]$$

$$= \operatorname{Tr}\left[\sum_{i,j=0}^{1} U_{ij} \otimes |i\rangle\langle j|\left(\rho \otimes |0\rangle\langle 0|\right)\sum_{a,b=0}^{1} U_{ab}^* \otimes |b\rangle\langle a|\left(I_d \otimes |0\rangle\langle 0|\right)\right]$$

$$= \sum_{i,j=0}^{1} \sum_{a,b=0}^{1} \operatorname{Tr}\left[U_{ij} \rho U_{ab}^* \otimes |i\rangle\langle j|0\rangle\langle 0|b\rangle\langle a|0\rangle\langle 0|\right]$$

$$= \operatorname{Tr}\left[U_{00}^* U_{00} \rho\right] = \operatorname{Tr}\left[A_0 \rho\right],$$

where we have defined  $A_0 := U_{00}^* U_{00}$ .

A simple computation of  $\mathbb{P}(1)$  as the one before, shows that:

$$\mathbb{P}(1) = \operatorname{Tr}\left[U_{10}^* U_{10} \rho\right] = \operatorname{Tr}\left[A_1 \rho\right],$$

where we have defined  $A_1 := U_{10}^* U_{10}$ .

Using that  $U \in \mathcal{U}(2d)$  is a unitary matrix, one can check easily that  $U_{00}^* U_{00} + U_{10}^* U_{10} = I_d$  which implies  $A_0 + A_1 = I_d$  which is the requirement for  $A := (A_0, A_1)$  being a POVM.

In the proposition above, we have seen that every unitary  $U \in \mathcal{U}(2d)$ , induces by an indirect measurement scheme, an effective POVM  $\mathcal{A} = (A_0, A_1)$  on the target system  $\mathbb{C}^d$ . We now ask the reverse question: given a fixed POVM  $\mathcal{A}$  on  $\mathbb{C}^d$ , what is the set of interaction unitary operators U which yield  $\mathcal{A}$  as an effective POVM? This question motivates the following definition, where we will fix the POVM elements and search for unitaries where their first column is given by the POVM elements.

**Definition 3.2.** Given a fixed two outcomes POVM  $\mathcal{A} = (A_0, A_1)$ , we define a subset of unitary matrices  $\mathbb{U}(A_0, A_1)$  as:

$$\mathbb{U}(A_0, A_1) := \left\{ U \in \mathcal{U}(2d) \middle| A_0 = U_{00}^* U_{00}, A_1 = U_{10}^* U_{10} \right\} \subseteq \mathcal{U}(2d). \tag{6}$$

In the following proposition, we will show that the set  $\mathbb{U}(A_0, A_1)$  can be completely characterized with the help of three unitary matrices  $V, W, Z \in \mathcal{U}(d)$ .

**Proposition 3.3.** The set  $\mathbb{U}(A_0, A_1)$  is completely characterized as follows:

$$\mathbb{U}(A_0, A_1) = \left\{ V, W, Z \in \mathcal{U}(d) \middle| U_{00} = V \sqrt{A_0}, U_{10} = W \sqrt{A_1}, \right.$$
$$U_{01} = V \sqrt{A_1} Z^*, U_{11} = -W \sqrt{A_0} Z^* \right\}.$$

In other words  $U \in \mathbb{U}(A_0, A_1)$  if and only if there exists  $V, W, Z \in \mathcal{U}(d)$  such that

$$U = \begin{bmatrix} V\sqrt{A_0} & V\sqrt{A_1}Z^* \\ W\sqrt{A_1} & -W\sqrt{A_0}Z^* \end{bmatrix}. \tag{7}$$

*Proof.* Let  $W(A_0, A_1)$  be the set from the right-hand side in the statement. Straightforward matrix block computations easily yield the first inclusion

$$\mathbb{W}(A_0, A_1) \subseteq \mathbb{U}(A_0, A_1) \tag{8}$$

Let us concentrate on the reverse inclusion:

$$\mathbb{U}(A_0, A_1) \subseteq \mathbb{W}(A_0, A_1). \tag{9}$$

To this end let  $U \in \mathbb{U}(A_0, A_1)$ , that is

$$A_0 = U_{00}^* U_{00} \quad \text{and} \quad A_1 = U_{10}^* U_{10}.$$
 (10)

Let the polar decomposition of  $U_{00}$  given by:

$$U_{00} = V P_0, (11)$$

where  $V \in \mathcal{U}(d)$  and  $P_0$  a positive semidefinte matrix.

By combining  $A_0$  from equations (10) and (11):

$$A_0 = U_{00}^* U_{00} = (V P_0)^* V P_0 = P_0^2 \implies P_0 = \sqrt{A_0},$$
 (12)

we deduce that  $U_{00}$  is given by:

$$U_{00} = V\sqrt{A_0}. (13)$$

Similarly, let the polar decomposition of  $U_{10}$  given by:

$$U_{10} = W P_1, (14)$$

where  $W \in \mathcal{U}(d)$  and  $P_1$  a positive semidefinite matrix.

We have that:

$$A_1 = U_{10}^* U_{10} = (W P_1)^* W P_1 = P_1^2 \implies P_1 = \sqrt{A_1},$$
 (15)

where we can deduce the form of  $U_{10}$ , which is given by:

$$U_{10} = W\sqrt{A_1}. (16)$$

From the unitary property of  $U \in \mathcal{U}(2d)$ , we shall determine the other blocks of U.

$$U^*U = I_{2d} \implies (S_1) : \begin{cases} U_{00}^* U_{00} + U_{10}^* U_{10} = I_d \\ U_{00}^* U_{01} + U_{10}^* U_{11} = 0 \\ U_{01}^* U_{00} + U_{11}^* U_{10} = 0 \\ U_{01}^* U_{01} + U_{11}^* U_{11} = I_d \end{cases}$$
(17)

and

$$UU^* = I_{2d} \implies (S_2) : \begin{cases} U_{00} U_{00}^* + U_{01} U_{01}^* = I_d \\ U_{00} U_{10}^* + U_{01} U_{11}^* = 0 \\ U_{10} U_{00}^* + U_{11} U_{01}^* = 0 \\ U_{10} U_{10}^* + U_{11} U_{11}^* = I_d \end{cases}$$
(18)

By using the fourth equation from the system  $(S_2)$  (18) and the equation (16):

$$WA_1W^* + U_{11}U_{11}^* = I_d, (19)$$

where from the fact that  $A_0 + A_1 = I_d$ , we deduce that:

$$(U_{11}^* W)^* U_{11}^* W = A_0. (20)$$

Let the polar decomposition of  $U_{11}^* W$  given by:

$$U_{11}^*W = -ZQ, (21)$$

where  $Z \in \mathcal{U}(d)$  and positive semidefinite Q.

By combining the equations (20) and (21), we have:

$$(U_{11}^* W)^* U_{11}^* W = Q^2 = A_0 \implies Q = \sqrt{A_0},$$
 (22)

where we can deduce the form of  $U_{11}$ , which is given by :

$$U_{11} = -W\sqrt{A_0}Z^*. (23)$$

The only remaining element we need to determine is  $U_{01}$ , for that we shall use the first equation of the system (S<sub>2</sub>) (18) and from  $A_0 + A_1 = I_d$ , we have:

$$U_{00}U_{00}^* + U_{01}U_{01}^* = I_d \iff (U_{01}^*V)^*U_{01}^*V = A_1.$$
(24)

Let the polar decomposition of  $U_{01}^* V$  given by:

$$U_{01}^* V = \Gamma \tilde{Q}, \tag{25}$$

with  $\Gamma \in \mathcal{U}(d)$  and  $\tilde{Q}$  positive matrix.

By combining the equations (25) and (24), we have:

$$(U_{01}^* V)^* U_{01}^* V = \tilde{Q}^2 = A_1 \implies \tilde{Q} = \sqrt{A_1},$$
 (26)

where we can deduce the form of  $U_{01}$ , which is given by:

$$U_{01} = V\sqrt{A_1}\Gamma^*. (27)$$

The only remaining matrix to determine is  $\Gamma$ , for that we shall use the second equation of (S<sub>2</sub>) (18) and analyze the invertibility of the effect operators  $A_0$  and  $A_1$ .

From the second equation of  $(S_2)$  (18) we have:

$$U_{00} U_{10}^* + U_{01} U_{11}^* = 0 \iff \sqrt{A_1} \sqrt{A_0} = \sqrt{A_1} \Gamma^* Z \sqrt{A_0}$$
 (28)

Remark that  $\operatorname{Ran}(A_0) + \operatorname{Ran}(A_1) = \mathbb{C}^d$ , to discuss the inversibility  $A_0$  and  $A_1$ , we shall distinguish two cases:

• Assuming  $A_0$  invertible and  $A_1$  invertible only on its range: Let  $\mathbb{C}^d \ni x = x_0 + x_1$  with  $x_i \in \text{Ran}(A_i)$ , and  $y_1^T := x_1^T (\sqrt{A_1})^{-1}$ , we have:

$$y_1^T \sqrt{A_1} = x_1^T I_d|_{\operatorname{Ran}(A_1)} = x_1^T I_d|_{\operatorname{Ran}(A_1)} \Gamma^* Z.$$
 (29)

where  $I_d|_{\text{Ran}(A_1)}$  is the identity on the range of  $A_1$ .

Hence, we have that:

$$\Gamma^* Z \mid_{\operatorname{Ran}(A_1)} = I_d \mid_{\operatorname{Ran}(A_1)} \implies \Gamma \mid_{\operatorname{Ran}(A_1)} = Z \mid_{\operatorname{Ran}(A_1)} \tag{30}$$

• Assuming  $A_1$  invertible and  $A_0$  invertible only on its range:

As before  $\mathbb{C}^d \ni x = x_0 + x_1$  with  $x_i \in \text{Ran}(A_i)$ , and  $y_0 := (\sqrt{A_0})^{-1}x_0$  we have:

$$\sqrt{A_0} y_0 = I_d |_{\operatorname{Ran}(A_0)} x_0 = \Gamma^* Z I_d |_{\operatorname{Ran}(A_1)} x_0, \tag{31}$$

where  $I_d|_{\text{Ran}(A_0)}$  is the identity on the range of  $A_0$ .

We obtain that:

$$\Gamma^* Z \mid_{\operatorname{Ran}(A_0)} = I_d \mid_{\operatorname{Ran}(A_0)} \implies \Gamma \mid_{\operatorname{Ran}(A_0)} = Z \mid_{\operatorname{Ran}(A_0)}. \tag{32}$$

By combining the two consequences above we obtain:

$$\Gamma = \Gamma|_{\text{Ran}(A_0)} + \Gamma|_{\text{Ran}(A_1)} = Z|_{\text{Ran}(A_0)} + Z|_{\text{Ran}(A_0)} = Z$$
(33)

Therefore, we can deduce in both cases where  $A_0$  and  $A_1$  are both invertible and only one of the two is invertible, that  $U_{01}$  is given by:

$$U_{01} = V \sqrt{A_1} Z^*. (34)$$

This ends the proof of the second inclusion, therefore the end of the proof of the proposition.

**Remark 3.4.** The set  $\mathbb{U}(A_0, A_1)$  is not a subgroup of  $\mathcal{U}(2d)$ , one need to check that  $I \notin \mathbb{U}(A_0, A_1)$ . From the definition given above we have  $U_{00} = V\sqrt{A_0}$  and  $U_{10} = W\sqrt{A_1}$  for  $V, W \in \mathcal{U}(d)$ . Let  $I_{2d} \in \mathcal{U}(2d)$  we have  $U_{00} = V\sqrt{A_0} = I_d$  and  $U_{10} = W\sqrt{A_1} = 0_d$ , hence one can check that  $A_0 + A_1 \neq I_d$ , therefore  $\mathbb{U}(A_0, A_1)$  is not a subgroup of  $\mathcal{U}(2d)$ .

**Remark 3.5.** Let the action  $\circ' : \mathcal{U}(d)^{\times 3} \curvearrowright \mathbb{U}(A_0, A_1)$  defined by:

$$\circ': \mathcal{U}(d)^{\times 3} \times \mathbb{U}(A_0, A_1) \to \mathbb{U}(A_0, A_1),$$
$$\left( (V, W, Z), U \right) \to (V, W, Z) \circ' U.$$

For  $U \in \mathbb{U}(A_0, A_1)$ , the action of  $\circ'$  is defined by:

$$\begin{split} (V,W,Z) \circ U := \begin{bmatrix} V & 0 \\ 0 & W \end{bmatrix} \begin{bmatrix} V'\sqrt{A_0} & V'\sqrt{A_1} Z'^* \\ W'\sqrt{A_1} & -W'\sqrt{A_0} Z'^* \end{bmatrix} \begin{bmatrix} I & 0 \\ 0 & Z^* \end{bmatrix} \\ = \begin{bmatrix} \tilde{V}\sqrt{A_0} & \tilde{V}\sqrt{A_1} \tilde{Z}'^* \\ \tilde{W}'\sqrt{A_1} & -\tilde{W}'\sqrt{A_0} \tilde{Z}'^* \end{bmatrix} \in \mathbb{U}(A_0,A_1), \end{split}$$

where  $\tilde{V} = VV', \tilde{W} = WW'$  and  $\tilde{Z} = ZZ'$  are in  $\mathcal{U}(d)$ .

With this at hand, one can understand the set  $\mathbb{U}(A_0, A_1)$  in the proposition 3.3 as the orbit of the simple matrix  $\tilde{U}$  given by:

$$\tilde{U} := \begin{bmatrix} \sqrt{A_0} & \sqrt{A_1} \\ \sqrt{A_1} & -\sqrt{A_0} \end{bmatrix}.$$

We can also check that the following property holds:

$$\left( (V,W,Z) \circ' (V',W',Z') \right) \circ \tilde{U} = (VV',WW',ZZ') \circ \tilde{U}.$$

where  $\circ'$  is the group action on  $\mathcal{U}(d)^{\times 3}$ .

3.2. The noisy two outcomes POVM induced by an imperfect indirect measurement **scheme.** To introduce our main *physical noise model*, we shall assume that initially the quantum state  $\rho$  is coupled to a general two-level probe  $\beta$ , and the unitaries are random. The imperfect measurement of the probe will induce a general POVM  $\mathcal{A}^{\beta}$ . The average over the randomness of the POVM  $\mathcal{A}^{\beta}$  will induce our physical noise model.

In the basis  $\{|0\rangle, |1\rangle\}$  we write  $\beta \in \mathcal{M}_2^{1,+}$  as:

$$\beta = \sum_{i,j=0}^{1} \beta_{ij} |i\rangle\langle j| \in \mathcal{M}_{2}^{1,+}.$$

Again, we consider the evolution of the form

$$\rho \otimes \beta \to U(\rho \otimes \beta)U^*,$$

with  $U \in \mathbb{U}(A_0, A_1)$ .

We shall denote by  $\mathbb{P}_{\beta}(i)$  the probability of obtaining the outcome  $i \in \{0,1\}$  on the evolved quantum state  $\rho$  coupled to the probe  $\beta$ . In the following Proposition, we shall show that the outcome probability of obtaining  $i \in \{0,1\}$  will induce an effective POVM  $\mathcal{A}^{\beta}$  that will depend on the probe.

**Proposition 3.6.** Let the evolution of two-level probe  $\beta$  coupled to a quantum state  $\rho$  governed by  $U \in \mathbb{U}(A_0, A_1)$  with associated unitary operators V, W, Z. The probability of obtaining the outcome  $i \in \{0,1\}$  given by  $\mathbb{P}_{\beta}(i)$  induces an effective POVM with two outcomes  $\mathcal{A}^{\beta}$  given by:

$$\mathcal{A}^{\beta} = (A_0^{\beta}, A_1^{\beta}),$$

where  $A_0^{\beta}$  and  $A_1^{\beta}$  are explicitly given by:

$$A_0^{\beta} = \beta_{00} A_0 + \beta_{01} Z \sqrt{A_1} \sqrt{A_0} + \beta_{10} \sqrt{A_1} \sqrt{A_0} Z^* + \beta_{11} Z^* A_1 Z,$$
  

$$A_1^{\beta} = \beta_{00} A_1 - \beta_{01} Z \sqrt{A_1} \sqrt{A_0} - \beta_{10} \sqrt{A_1} \sqrt{A_0} Z^* + \beta_{11} Z^* A_0 Z.$$

*Proof.* An explicit computation of  $\mathbb{P}_{\beta}(i)$  shows that:

$$\mathbb{P}_{\beta}(i) := \operatorname{Tr} \left[ U \left( \rho \otimes \beta \right) U^* \left( I_d \otimes |i\rangle \langle i| \right) \right]$$
$$= \sum_{c,d=0}^{1} \beta_{cd} \operatorname{Tr} \left[ U_{id}^* U_{ic} \rho \right]$$
$$= \operatorname{Tr} [A_i^{\beta} \rho],$$

where we have defined  $A_i^{\beta} := \sum_{c,d=0}^{1} \beta_{cd} U_{id}^* U_{ic}$ . By using Proposition 3.3, the effects of the POVM  $\mathcal{A}^{\beta}$  are given explicitly by:

$$A_0^{\beta} := \sum_{c,d=0}^{1} \beta_{cd} U_{0d}^* U_{0c} = \beta_{00} A_0 + \beta_{01} Z \sqrt{A_1} \sqrt{A_0} + \beta_{10} \sqrt{A_1} \sqrt{A_0} Z^* + \beta_{11} Z^* A_1 Z$$

$$A_1^{\beta} := \sum_{c,d=0}^{1} \beta_{cd} U_{1d}^* U_{1c} = \beta_{00} A_1 - \beta_{01} Z \sqrt{A_1} \sqrt{A_0} - \beta_{10} \sqrt{A_1} \sqrt{A_0} Z^* + \beta_{11} Z^* A_0 Z$$

To introduce our noise model from an indirect measurement process, we shall define a centered 1-design probability measure on  $\mathcal{U}(d)$ .

**Definition 3.7.** A probability distribution  $\mu$  on  $\mathcal{U}(d)$  is called a centered 1-design if  $\forall X \in \mathcal{M}_d$ 

$$\mathbb{E}_{Z \sim \mu}[Z X] = \mathbb{E}_{Z \sim \mu}[Z^* X] := 0 \tag{35}$$

and

$$\mathbb{E}_{Z \sim \mu}[Z X Z^*] := \frac{\operatorname{Tr}[X]}{d} I_d. \tag{36}$$

**Remark 3.8.** The Haar probability distribution is an example of a centered 1-design.

As we have described in the introduction of this subsection, our physical noise model will emerge naturally by taking the average of the effective POVM  $\mathcal{A}^{\beta}$ . For that, we shall assume that  $Z \in \mathcal{U}(d)$  are sampled from a centered 1-design distribution.

**Theorem 3.9.** Assume  $U \in \mathbb{U}(A_0, A_1)$  and assume that the corresponding  $Z \in \mathcal{U}(d)$  is sampled from a centered 1-design distribution  $\mu$ . The expectation value of the induced noisy effective POVM  $\mathcal{A}^{\beta}$  will induce a general noise model described by the two outcomes POVM  $\mathbb{E}_{Z \sim \mu}[\mathcal{A}^{\beta}]$  given by:

$$\mathbb{E}_{Z \sim \mu}[\mathcal{A}^{\beta}] = (\mathbb{E}_{Z \sim \mu}[A_0^{\beta}], \mathbb{E}_{Z \sim \mu}[A_1^{\beta}]),$$

where  $\mathbb{E}_{Z \sim \mu}[A_0^{\beta}]$  and  $\mathbb{E}_{Z \sim \mu}[A_1^{\beta}]$  are given by:

$$\mathbb{E}_{Z \sim \mu}[A_0^{\beta}] = \beta_{00} A_0 + \beta_{11} \frac{\text{Tr}[A_1]}{d} I_d \quad and \quad \mathbb{E}_{Z \sim \mu}[A_1^{\beta}] = \beta_{00} A_1 + \beta_{11} \frac{\text{Tr}[A_0]}{d} I_d.$$

In other words, we have:

$$(\mathbb{E}_{Z \sim \mu}[A_0^{\beta}], \, \mathbb{E}_{Z \sim \mu}[A_1^{\beta}]) = \beta_{00}(A_0, \, A_1) + \beta_{11} \left( \frac{\text{Tr}[A_1]}{d} I_d, \, \frac{\text{Tr}[A_0]}{d} I_d \right).$$

*Proof.* From Proposition 3.6 we have shown that:

$$A_0^{\beta} = \beta_{00} A_0 + \beta_{01} Z \sqrt{A_1} \sqrt{A_0} + \beta_{10} \sqrt{A_1} \sqrt{A_0} Z^* + \beta_{11} Z^* A_1 Z. \tag{37}$$

$$A_1^{\beta} = \beta_{00} A_1 - \beta_{01} Z \sqrt{A_1} \sqrt{A_0} - \beta_{10} \sqrt{A_1} \sqrt{A_0} Z^* + \beta_{11} Z^* A_0 Z. \tag{38}$$

By taking the average on Z and by linearity we have:

$$\mathbb{E}_{Z \sim \mu}[A_0^{\beta}] = \beta_{00} A_0 + \beta_{01} \mathbb{E}_{Z \sim \mu}[Z \sqrt{A_1} \sqrt{A_0}] + \beta_{10} \mathbb{E}_{Z \sim \mu}[\sqrt{A_1} \sqrt{A_0} Z^*] + \beta_{11} \mathbb{E}_{Z \sim \mu}[Z^* A_1 Z].$$

$$= \beta_{00} A_0 + \beta_{11} \frac{\text{Tr}[A_1]}{d} I_d.$$

With the same computation as the previous one, we obtain  $\mathbb{E}_{Z \sim \mu}[A_1^{\beta}]$  as announced in the statement of the Theorem.

Having established the general description of noise models from a two-level probe model  $\beta$ , we shall specify two different probes: the *probabilistic probe*  $\sigma_t$  and the *cat probe*  $\gamma_t$ . We will show that starting from these two different types of probes when one takes the average on Z they give the *same type of noisy effective POVM*, hence the same type of noise model.

**Definition 3.10.** We shall define the probabilistic and the cat probes are given respectively by  $\sigma_t$  and  $\gamma_t$  for  $t \in [0,1]$  as:

$$\sigma_t := (1 - t)|0\rangle\langle 0| + t|1\rangle\langle 1| \quad and \quad \gamma_t := |\lambda_t\rangle\langle \lambda_t|. \tag{39}$$

where  $|\lambda_t\rangle$  is defined as

$$|\lambda_t\rangle := \sqrt{1-t}\,|0\rangle + \sqrt{t}\,|1\rangle.$$
 (40)

As a direct consequence of Theorem 3.9, we will see in the following Corollary that the resulting noise model is independent of using a probabilistic or a cat probe.

Corollary 3.11. Assuming the evolution  $U \in \mathcal{U}(2d)$  of  $\rho$  coupled either to the probabilistic or the cat probe given respectively by  $\sigma_t$  and  $\gamma_t$ . The expectation value of  $\mathcal{A}^{\sigma_t}$  and  $\mathcal{A}^{\gamma_t}$  are equal, and we have  $\mathbb{E}_{Z \sim \mu}[\mathcal{A}^{\sigma_t}] = \mathbb{E}_{Z \sim \mu}[\mathcal{A}^{\gamma_t}]$ .

*Proof.* The proof of the Corollary is basically that the probabilistic and the cat probe have the same diagonal elements, moreover, the off-diagonal elements will be all canceled when we take the expectation value.

By Theorem 3.9 we obtain:

$$\mathbb{E}_{Z \sim \mu}[A_0^{\sigma_t}] = t \, A_0 + (1-t) \, \frac{\text{Tr}[A_1]}{d} I_d = \mathbb{E}_{Z \sim \mu}[A_0^{\gamma_t}] \,, \, \mathbb{E}_{Z \sim \mu}[A_1^{\sigma_t}] = t \, A_1 + (1-t) \, \frac{\text{Tr}[A_0]}{d} I_d = \mathbb{E}_{Z \sim \mu}[A_1^{\gamma_t}].$$

## 4. The case of arbitrary POVMs

In this section, we will generalize our physical noise model description from an indirect measurement process for the case of POVMs having more than two outcomes. Here we shall consider a probe of dimension N+1. As in the previous section, the POVMs can be induced by indirect measurement, where the resulting POVMs are of N+1 outcomes. The noise in the probe preparation will induce noisy POVMs of N+1 outcomes.

The unitary interaction between the system and the probe will induce and give the form of the POVMs. This will allow us, to introduce the set of the unitaries that give rise to the POVMs. With the noisy probe and set of all the unitaries that we shall consider as random, a natural noise model emerges by taking the average over the unitaries.

In Subsection 4.1, we will give the induced POVMs in the perfect situation. In Subsection 4.1, we will give our physical noise model description.

4.1. **General induced POVM.** In the following subsection, we will give a general model where we will describe an emergent POVM  $\mathcal{A}$  with N+1 outcomes. For that, as in Section 3, we shall assume the probe is initially prepared in  $|0\rangle\langle 0|$  and the total system is given by  $\rho\otimes |0\rangle\langle 0|$ . The dynamics are given by unitary matrices  $U\in\mathcal{U}((N+1)d)$ . Explicitly the evolution of the total system, as usual, is given by:

$$\rho \otimes |0\rangle\langle 0| \to U(\rho \otimes |0\rangle\langle 0|) U^*,$$

with  $U \in \mathcal{U}((N+1)d) \subseteq \mathcal{M}_d \otimes \mathcal{M}_{N+1}$ .

We denote by  $\mathbb{P}(i)$  the probability of obtaining the outcome  $i \in [0, N]$  by measuring the probe on the evolved total system. In the following proposition, we will show that the measurement over the probe will induce an effective emergent POVM  $\mathcal{A}$  with N+1 outcomes.

**Proposition 4.1.** The probability of obtaining the outcome  $i \in [0, N]$  induce an effective POVM  $\mathcal{A}$  with N+1 outcomes given by:

$$A := (A_0, \dots, A_N) \quad with \quad A_i := U_{i0}^* U_{i0}, \quad \forall i \in [0, N].$$
 (41)

*Proof.* An explicit computation of  $\mathbb{P}(i)$  shows that:

$$\mathbb{P}(i) = \operatorname{Tr}\left[U\left(\rho \otimes |0\rangle\langle 0|\right) U^*\left(I_d \otimes |i\rangle\langle i|\right)\right]$$
$$= \operatorname{Tr}\left[U_{i0}^* U_{i0} \rho\right] = \operatorname{Tr}\left[A_i \rho\right].$$

Where we have defined  $A_i := U_{i0}^* U_{i0} \ge 0$ .

Therefore  $A_i \geq 0$  for all  $i \in [0, N]$  and by using the unitarity of U one can check easily that  $\sum_{i=0}^{N} A_i = I_d$  holds, hence  $\mathcal{A} := (A_0, \dots, A_N)$  defines a POVM.

The proposition above motivates the following definition, where we will define a set of unitaries  $U \in \mathcal{U}((N+1)d)$  where for fixed  $U_{i0}$  for all  $i \in [0, N]$  is given by  $U_{i0}^* U_{i0} =: A_i$ .

**Definition 4.2.** Consider a POVM  $A = (A_0, \dots, A_N)$ . We define a subset of unitary matrices  $\mathbb{U}(\{A_i\}_{i \in [0,N]})$  as:

$$\mathbb{U}\Big(\{A_i\}_{i\in[0,N]}\Big) := \Big\{U \in \mathcal{U}((N+1)d) \,\Big|\, U_{i0}^* \, U_{i0} = A_i\Big\}. \tag{42}$$

Remark 4.3. It is a very difficult task to explicitly characterize the set of unitaries given above, in comparison with the set given in Definition 3.2 which was fully characterized in Proposition 3.3.

**Remark 4.4.** The set  $\mathbb{U}(\{A_i\}_{i\in[0,N]})$  is non-empty. To show this, we shall show it is possible to complete the matrix U having as it first block column  $U_{i0} = \sqrt{A_i}$ . This is possible as long as

the first d columns of U are orthonormal. For that, let two different columns  $c_1$ ,  $c_2$  of U, where  $c_j \in [d]$  and  $j \in \{1, 2\}$ . The scalar product of two columns is given by:

$$\sum_{l=1}^{d} \sum_{i=0}^{N} \left( \sqrt{A_i} (l, c_1) \right)^* \sqrt{A_i} (l, c_2) = \sum_{l=1}^{d} \sum_{i=0}^{N} A_i (c_1, c_2) = \delta_{c_1, c_2},$$

where in the equality above we have used that  $\sum_{i=0}^{N} A_i = I_d$ .

Therefore, the first d columns of U are orthonormal, hence we can always complete a unitary matrix  $U \in \mathbb{U}(\{A_i\}_{i \in [0,N]})$ .

**Remark 4.5.** The set  $\mathbb{U}(\{A_i\}_{i\in[0,N]})$  is invariant invariant under the action of element in  $\mathcal{U}^{\times 2N+1}(d)$  defined as below.

Let the action  $\circ' : \mathcal{U}(d)^{\times 2N+1} \curvearrowright \mathbb{U}\left(\{A_i\}_{i \in [0,N]}\right)$  defined by:

$$\circ': \mathcal{U}(d)^{\times 2N+1} \times \mathbb{U}\Big(\{A_i\}_{i \in [0,N]}\Big) \to \mathbb{U}\Big(\{A_i\}_{i \in [0,N]}\Big),$$
$$\Big((V_0, \cdots, V_N, Z_1, \cdots, Z_N), U\Big) \to \mathbb{U}\Big(\{A_i\}_{i \in [0,N]}\Big).$$

For  $U \in \mathbb{U}(\{A_i\}_{i \in [0,N]})$  the action of  $\circ'$  is defined by:

$$U' = (V_0, \cdots, V_N, Z_1, \cdots, Z_N) \circ' U := \begin{bmatrix} V_0 & & & & \\ & V_1 & & & \\ & & \ddots & & \\ & & & V_N \end{bmatrix} U \begin{bmatrix} I_d & & & & \\ & Z_1^* & & & \\ & & \ddots & & \\ & & & Z_N^* \end{bmatrix}.$$

Remark from a simple computation that:

$$U_{i0}^{\prime *}U_{i0}^{\prime} = U_{i0}^{*}V_{i}^{*}V_{i}U_{i0} = A_{i},$$

therefore we have  $U' \in \mathbb{U}(\{A_i\}_{i \in [0,N]})$ .

The Definition 4.2 will play a crucial role in the rest of this section to introduce our physical noise model.

4.2. **Physical noise model.** In the following subsection, we will introduce our main general physical noise model. For that, we will assume initially that the quantum state  $\rho$  is coupled to a probe given by an (N+1)-level quantum state  $\beta \in \mathcal{M}_{N+1}^{1,+}$ .

**Definition 4.6.** Let  $\beta \in \mathcal{M}_{N+1}^{1,+}$  the N+1 level quantum state describing the probe:

$$\beta = \sum_{i,j=0}^{N} \beta_{i,j} |i\rangle\langle j| \in \mathcal{M}_{N+1}^{1,+}.$$

Assuming the evolution of the total system, quantum state  $\rho$  coupled to a probe  $\beta$  is given by:

$$\rho \otimes \beta \to U(\rho \otimes \beta)U^*,$$

with  $U \in \mathbb{U}(\{A_i\}_{i \in [0,N]})$ . We denote by  $\mathbb{P}_{\beta}(i)$  the probability of obtaining an outcome  $i \in [0,N]$  by measuring the probe on the evolved total system.

In the following we will show the outcome probability of obtaining  $i \in [0, N]$  will induce an effective noisy POVM  $\mathcal{A}^{\beta}$ .

**Proposition 4.7.** The probability of obtaining the outcome  $i \in [0, N]$  by measuring the probe on the evolved total system, will induce an effective POVM  $\mathcal{A}^{\beta}$  where:

$$\mathcal{A}^{\beta} = (A_0^{\beta}, \cdots, A_N^{\beta}), \quad and \quad A_i^{\beta} = \sum_{c,k=0}^{N} \beta_{ck} U_{ik}^* U_{ic}, \quad \forall i \in [0, N].$$

*Proof.* An explicit computation of  $\mathbb{P}_{\beta}(i)$  shows that:

$$\mathbb{P}_{\beta}(i) = \operatorname{Tr} \left[ U \left( \rho \otimes \beta \right) U^* \left( I_d \otimes |i\rangle\langle i| \right) \right]$$
$$= \sum_{c,k=0}^{N} \beta_{ck} \operatorname{Tr} \left[ U_{ik}^* U_{ic} \rho \right]$$
$$= \operatorname{Tr} [A_i \rho],$$

where we have defined  $A_i^{\beta} := \sum_{c,k=0}^{N} \beta_{ck} U_{ik}^* U_{ic} \geq 0$  and  $\sum_{i=0}^{N} A_i^{\beta} = \operatorname{Tr} \beta = 1$ , therefore  $\mathcal{A}^{\beta} := (A_0^{\beta}, \dots, A_N^{\beta})$  defines a POVM.

To introduce our physical noise model in this general setting, we shall assume that the unitaries  $U \in \mathbb{U}(\{A_i\}_{i \in [0,N]})$  are randomly sampled from a *nice probability* measure.

**Definition 4.8.** A probability distribution  $\mu$  on  $\mathbb{U}\left(\{A_i\}_{i\in[0,N]}\right)$  is a nice probability measure if it is invariant under right multiplication with a unitary  $Z\in\mathcal{U}((N+1)d)$  of the form  $Z:=\sum_{i=0}^N Z_i\otimes|i\rangle\langle i|$  with  $Z_0=I_d$  and  $Z_i\in\mathcal{U}(d)$  for all  $i\neq 0$ . More precisely, we have for a random unitary  $U\in\mathbb{U}\left(\{A_i\}_{i\in[0,N]}\right)$ :

$$\mathbb{E}_{U \sim \mu}[f(U)] = \mathbb{E}_{U \sim \mu}[f(U \cdot Z)].$$

**Remark 4.9.** To construct an example of a nice probability measure, consider a fixed element  $U_0 \in \mathbb{U}(\{A_i\}_{i \in [0,N]})$ . Let also  $V_1, \ldots, V_N \in \mathcal{U}(d)$  be independent Haar-distributed random unitary matrices. Define the random variable

$$U := U_0(I_d \oplus V_1 \oplus \cdots \oplus V_N).$$

We claim that U has a nice distribution. Indeed, if  $Z_1, \ldots, Z_N \in \mathcal{U}(d)$  are arbitrary unitary matrices,

$$\mathbb{E}[f(U \cdot Z) = \mathbb{E}[f(U_0 V Z)] = \mathbb{E}[f(U_0 \tilde{V})] = \mathbb{E}[f(U)].$$

where we have used the fact that V and  $\tilde{V} = VZ$  have the same (block-Haar) distribution.

**Proposition 4.10.** Let  $\mu$  be a nice probability measure on  $\mathbb{U}(\{A_i\}_{i\in[0,N]})$ . We have:

$$U \in \mathbb{U}(\{A_i\}_{i \in [0,N]}), \quad \mathbb{E}_{U \sim \mu}[U_{ik}^* U_{i0}] = 0.$$
 (43)

*Proof.* By using the right invariance property of the nice measure  $\mu$  from Definition 4.8 we have:

$$\mathbb{E}_{U \sim \mu}[U_{ik}^* U_{i0}] = Z_k^* \, \mathbb{E}_{U \sim \mu}[U_{ik}^* U_{i0}].$$

Since this last equation should hold for all  $Z_k \in U(d)$ , the proposition holds.

The physical motivation of introducing the definition above, all the microscopical degrees of freedom generating the dynamics of the total system are unknown. Therefore, defining them as random becomes relevant. However, assuming they are sampled from a nice probability measure will become clear in the following theorem. In the following, we will show that when one averages over the unitaries an effective noise model emerges.

**Theorem 4.11.** Let U be a random unitary operator sampled from a nice probability measure  $\mu$ , and assume that the elements of the probe density matrix  $\beta_{cc}$  are constant for all  $c \neq 0$ . The averaged POVM given by  $\mathbb{E}_{U \sim \mu}[\mathcal{A}^{\beta}]$  defines a noise model given by:

$$\mathbb{E}_{U \sim \mu}[A_i^{\beta}] = \beta_{00} A_i + \frac{1 - \beta_{00}}{N - 1} \left( 1 - \frac{1}{d} \operatorname{Tr}[A_i] \right) I$$

One can interpret the element  $\beta_{00}$  of the probe  $\beta \in \mathcal{M}_{N+1}^{1,+}$  as a noise parameter.

*Proof.* Let  $\mu$  a nice probability measure on  $\mathbb{U}(\{A_i\}_{i\in[0,N]})$ , we recall from Proposition 4.7 that:

$$A_i^{\beta} = \sum_{c,k=0}^{N} \beta_{ck} U_{ik}^* U_{ic}.$$

An explicit computation of the expectation value of  $\mathcal{A}^{\beta}$  on  $U \sim \mu$  yields to:

$$\mathbb{E}_{U \sim \mu}[A_i^{\beta}] = \sum_{c,k=0}^{N} \beta_{ck} \, \mathbb{E}_{U \sim \mu}[U_{id}^* \, U_{ic}]$$

$$= \beta_{00} \, A_i + \sum_{k=0}^{N} \beta_{0k} \, \mathbb{E}_{U \sim \mu}[U_{ik}^* \, U_{i0}] + \sum_{c=0}^{N} \beta_{c0} \, \mathbb{E}_{U \sim \mu}[U_{i0}^* \, U_{ic}] + \sum_{c,k\neq 0}^{N} \beta_{ck} \, \mathbb{E}_{U \sim \mu}[U_{ik}^* \, U_{ic}]$$

$$= \beta_{00} \, A_i + \sum_{k=0}^{N} \beta_{0k} \, Z_k^* \, \mathbb{E}_{U \sim \mu}[U_{ik}^* \, U_{i0}] + \sum_{c=0}^{N} \beta_{c0} \, \mathbb{E}_{U \sim \mu}[U_{i0}^* \, U_{ic}] \, Z_c + \sum_{c,k\neq 0}^{N} \beta_{ck} \, Z_k^* \mathbb{E}_{U \sim \mu}[U_{ik}^* \, U_{ic}] \, Z_c$$

$$= \beta_{00} \, A_i + \sum_{k=0}^{N} \beta_{0k} \, Z_k^* \, \mathbb{E}_{U \sim \mu}[U_{ik}^* \, U_{i0}] + \sum_{c=0}^{N} \beta_{c0} \, \mathbb{E}_{U \sim \mu}[U_{i0}^* \, U_{ic}] \, Z_c + \sum_{c,k\neq 0}^{N} \beta_{ck} \, Z_k^* \, \mathbb{E}_{U \sim \mu}[U_{ik}^* \, U_{ic}] \, Z_c.$$

In the last line, the simplification is obtained by the use of Proposition 4.10, therefore we have the final expression given by:

$$\mathbb{E}_{U \sim \mu}[A_i^{\beta}] = \beta_{00} A_i + \sum_{c \neq 0}^{N} \beta_{cc} \Gamma_{ic} I. \tag{44}$$

where we have defined the constant  $\Gamma_{ic}$  as:

$$\Gamma_{ic} := \frac{1}{d} \operatorname{Tr} \left[ \mathbb{E}_{U \sim \mu} [U_{ic}^* U_{ic}] \right]. \tag{45}$$

One can check with the definition of  $\Gamma_{ic}$  that  $\mathbb{E}_{U\sim\mu}[A_i^{\beta}]=I$  is a POVM, from the expression of  $\mathbb{E}_{U\sim\mu}[A_i^{\beta}]$  the positivity condition holds, the only remaining condition is to show that the  $\sum_{i} \mathbb{E}_{U \sim \mu}[A_{i}^{\beta}].$  By using that  $U^{*}U = I_{(N+1)d}$  we have:

$$U^*U = I_{(N+1)d} \implies \sum_{i=0}^{N} U_{ic}^* U_{ic} = I_d \implies \sum_{i=0}^{N} \Gamma_{ic} = 1.$$
 (46)

Then we have from equation (46) that:

$$\sum_{i=0}^{N} \mathbb{E}_{U \sim \mu} [A_i^{\beta}] = \beta_{00} \sum_{i=0}^{N} A_i + \sum_{c \neq 0}^{N} \beta_{cc} \sum_{i=0}^{N} \Gamma_{ic} I = \text{Tr}[\beta] = 1.$$
 (47)

By assuming for all  $\forall c \neq 0, \beta_{cc}$  are constants and do not depend on c, we have that:

$$\mathbb{E}_{U \sim \mu}[A_i^{\beta}] = \beta_{00} A_i + \sum_{c \neq 0}^{N} \beta_{cc} \Gamma_{ic} I$$

$$= \beta_{00} A_i + \frac{(1 - \beta_{00})}{N - 1} \sum_{c \neq 0}^{N} \Gamma_{ic} I$$

$$= \beta_{00} A_i + \frac{(1 - \beta_{00})}{N - 1} \left(1 - \frac{1}{d} \operatorname{Tr}[A_i]\right) I.$$

To obtain the last equality we have used the unitary property of U where we have:

$$UU^* = I_{(N+1)d} \implies \sum_{c=0}^{N} U_{ic}U_{ic}^* = I_d \implies \sum_{c=0}^{N} \Gamma_{ic} = 1,$$
 (48)

and by combining the expression from equation (45), we deduce that:

$$\sum_{c\neq 0}^{N} \Gamma_{ic} = 1 - \Gamma_{i0} = 1 - \frac{1}{d} \operatorname{Tr} \left[ \mathbb{E}_{U \sim \mu} [U_{i0}^* U_{i0}] \right] = 1 - \frac{1}{d} \operatorname{Tr} [A_i].$$
 (49)

Remark 4.12. An interesting open question is to explore the possible noise models that can be obtained by considering different probe states  $\beta$  (with non-constant diagonal) and / or different probability distributions for interaction unitary U. Could the noise models from [DFK19] be obtained in this way?

## 5. Applications to compatibility

In this section, we shall give an application of the physical noise model we introduced in the setting of compatibility of quantum measurements. As we have described in Section 2, one can always make incompatible measurements compatible by adding noise. A natural notion that we shall encounter in this section is the notion of *robustness*. Robustness captures the minimal amount of noise needed to make incompatible measurements compatible. We shall give the formulation of robustness in the case of three different noise models, the uniform noise model, the depolarizing noise model, and our physical noise model. We shall give the SDP and its dual formulation in the three types of noise models mentioned above. We will end this section by giving an explicit example of robustness in the case of a particular pair of measurements, using the three noise models.

In general, deciding whether a set of quantum measurements is (in-)compatible is a hard task, which can be formulated as a semidefinite program (SDP). These are a type of convex optimization programs with positive semidefinite constraints (see [BBV04] for a general introduction) that will allow us later to give a formulation of robustness.

We recall that a noise model is given by a convex combination of a given POVM  $\mathcal{A}$  with a trivial POVM  $\mathcal{T}$ . We recall from Section 2 the uniform noise and the depolarizing noise are given by:

• The uniform noise model for  $\alpha \in [0,1]$  is defined by:

$$\mathcal{A} \to \mathcal{A}^{\alpha} := \alpha \mathcal{A} + (1 - \alpha) \mathcal{T},$$
 where  $\mathcal{T} := (t_1 I, \dots, t_N I)$ , with  $t_i := 1/N$  for all  $i \in [N]$ .

• The depolarizing noise for  $\alpha \in [0,1]$  is defined by:

obtained in Theorem 4.11 where:

$$\mathcal{A} \to \mathcal{A}^{\alpha} := \alpha \mathcal{A} + (1 - \alpha) \mathcal{T},$$
 where  $\mathcal{T} := (t_1 I, \dots, t_N I)$ , with  $t_i := \text{Tr } A_i / d$  for all  $i \in [N]$ .

We shall also recall that our main noise model is based on an indirect measurement process

• For a given probe  $\beta$  where  $\beta_{00}$  can be interpreted as a noise parameter taking values in

$$\mathcal{A} \to \mathcal{A}^{\beta} = \beta_{00}\mathcal{A} + (1 - \beta_{00})\mathcal{T},$$

and the trivial POVM is given by  $\mathcal{T} = (t_0 I, \dots, t_N I)$ , with  $t_i = \frac{1}{N-1} \left( 1 - \frac{1}{d} \operatorname{Tr}[A_i] \right)$  for all  $i \in [0, N]$ .

Note that in the formulas above, it is the quantity  $1-\alpha$ , resp.  $1-\beta_{00}$ , which measures the amount of noise present in the POVM  $\mathcal{A}^{\alpha}$ . In the following, we shall give the definition of *incompatibility* robustness that computes the minimal amount of noise needed to make two POVMs compatible, see [HMZ16, DFK19] and the references therein.

**Definition 5.1.** For two POVMs A and B, and a noise model T, the robustness of incompatibility of A and B is defined by:

$$\alpha^* := \sup_{\alpha \in [0,1]} \{ \alpha : \mathcal{A}^{\alpha} \text{ and } \mathcal{B}^{\alpha} \text{ are compatible} \}.$$
 (50)

For a noise model given by a trivial operator  $\mathcal{T}$ , we can give the SDP formulation of robustness. Therefore, we will recall the SDP and its dual formulation for the uniform and depolarizing noise.

**Definition 5.2.** The SDP of the robustness of two POVMs with N outcomes A and B with a uniform and depolarizing noise are given respectively by:

$$\alpha_u^* := \begin{cases} \max_{\alpha \in [0,1], \{C_{ij}\}} \alpha & s.t \\ \sum_{j=1}^N C_{ij} = \alpha A_i + (1-\alpha)I/N \\ \sum_{i=1}^N C_{ij} = \alpha B_j + (1-\alpha)I/N \end{cases} \quad and \quad \alpha_d^* := \begin{cases} \max_{\alpha \in [0,1], \{C_{ij}\}} \alpha & s.t \\ \sum_{j=1}^N C_{ij} = \alpha A_i + (1-\alpha)\operatorname{Tr} A_i/d \\ \sum_{i=1}^N C_{ij} = \alpha B_j + (1-\alpha)\operatorname{Tr} B_j/d \end{cases}$$

where the  $\alpha_u^*$  and  $\alpha_d^*$  stand respectively for the case of the uniform and the depolarizing noise.

**Proposition 5.3.** [DFK19] The dual SDP of the robustness of the case of the uniform and the depolarising noise for two POVMs with N outcomes are given respectively by:

$$\alpha_{u}^{*} = \begin{cases} \min_{\{X_{i}\}_{i \in [N]}, \{Y_{j}\}_{j \in [N]}} 1 + \sum_{i=1}^{N} \operatorname{Tr}[X_{i}A_{i}] + \sum_{j=1}^{N} \operatorname{Tr}[Y_{j}B_{j}] & s.t \\ X_{i} + Y_{j} \geq 0 \ for \ all & i, j \in [N] \quad and \\ 1 + \sum_{i=1}^{N} \operatorname{Tr}[X_{i}A_{i}] + \sum_{j=1}^{N} \operatorname{Tr}[Y_{j}B_{j}] \geq \sum_{i=1}^{N} \operatorname{Tr}X_{i}/N + \sum_{j=1}^{N} \operatorname{Tr}Y_{j}/N \\ \alpha_{d}^{*} = \begin{cases} \min_{\{X_{i}\}_{i \in [N]}, \{Y_{j}\}_{j \in [N]}} 1 + \sum_{i=1}^{N} \operatorname{Tr}[X_{i}A_{i}] + \sum_{j=1}^{N} \operatorname{Tr}[Y_{j}B_{j}] & s.t \\ X_{i} + Y_{j} \geq 0 \ for \ all & i, j \in [N] \quad and \\ 1 + \sum_{i=1}^{N} \operatorname{Tr}[X_{i}A_{i}] + \sum_{j=1}^{N} \operatorname{Tr}[Y_{j}B_{j}] \geq \sum_{i=1}^{N} \operatorname{Tr}X_{i} \ \operatorname{Tr}X_{i}/d + \sum_{j=1}^{N} \operatorname{Tr}Y_{j} \ \operatorname{Tr}B_{j}/d \end{cases}$$

*Proof.* Let us consider the following Lagrangian  $\mathcal{L}_u$  corresponding to the optimization problem of robustness for the uniform noise given by the primal SDP in Eq. (5.2):

$$\mathcal{L}_{u} := \alpha + \sum_{i,j=1}^{N} \left\langle C_{ij}, X_{ij} \right\rangle - \sum_{i=1}^{N} \left\langle \sum_{j=1}^{N} C_{ij} - \alpha A_{i} - (1-\alpha) \frac{I}{N}, X_{i} \right\rangle - \sum_{j=1}^{N} \left\langle \sum_{i=1}^{N} C_{ij} - \alpha B_{j} - (1-\alpha) \frac{I}{N}, Y_{j} \right\rangle$$

where  $X_{ij}$ ,  $X_i$  and  $Y_j$  are positive semidefinite matrices for all  $i, j \in [N]$  encoding the different constrains of the primal optimisation problem.

Since Slater's condition is satisfied, the minimax duality holds, therefore we have:

$$\max_{\alpha, \{C_{ij}\}} \quad \inf_{\{X_{ij}\}, \{X_i\}, \{Y_j\}} \mathcal{L}_u = \inf_{\{X_{ij}\}, \{X_i\}, \{Y_j\}} \quad \max_{\alpha, \{C_{ij}\}} \mathcal{L}_u, \tag{51}$$

By expanding the expression of  $\mathcal{L}_u$  and taking the maximum over  $\{C_{ij}\}$  and  $\alpha$  we obtain:

$$\max_{\{C_{ij}\},\alpha} \mathcal{L}_u = \sum_{i=1}^N \operatorname{Tr} X_i / N + \sum_{j=1}^N \operatorname{Tr} Y_j / N$$

if the following constraints hold

$$1 + \sum_{j=1}^{N} \left\langle B_j, Y_j \right\rangle + \sum_{i=1}^{N} \left\langle A_i, X_i \right\rangle \ge \sum_{i=1}^{N} \operatorname{Tr} X_i / N + \sum_{j=1}^{N} \operatorname{Tr} Y_j / N \quad \text{and}$$
$$X_{ij} = X_i + Y_j \ge 0,$$

and  $+\infty$  if they do not. Above we have used the Hilbert-Schmidt scalar  $\langle A, B \rangle_{\text{H.S}} = \text{Tr}(A^*B)$ . By plugging the obtained value in the expression of  $\max_{\{C_{ij}\},\alpha} \mathcal{L}_u$  we obtain the result of the statement.

The same computation can be explicitly done for the depolarising noise, where it is easy to check by duality the results of the statement in the proposition with the following Lagrangian:

$$\mathcal{L}_d := \alpha + \sum_{i,j=1}^N \left\langle C_{ij}, X_{ij} \right\rangle - \sum_{i=1}^N \left\langle \sum_{j=1}^N C_{ij} - \alpha A_i - (1 - \alpha) \frac{\operatorname{Tr} A_i}{d}, X_i \right\rangle$$
$$- \sum_{j=1}^N \left\langle \sum_{i=1}^N C_{ij} - \alpha B_j - (1 - \alpha) \frac{\operatorname{Tr} B_j}{N}, Y_j \right\rangle.$$

In the following, we shall give the SDP formulation of robustness in the case of our physical noise model and its dual formulation.

**Definition 5.4.** The SDP of the robustness of two POVMs with N+1 outcomes A and B in the physical noise model is given by:

$$\alpha_p^* := \begin{cases} \max_{\beta_{00} \in [0,1], \{C_{ij}\}} \beta_{00} & s.t \\ \sum_{j=0}^{N} C_{ij} = \beta_{00} A_i + \frac{(1-\beta_{00})}{N-1} \left(1 - \frac{\operatorname{Tr} A_i}{d}\right) I \\ \sum_{i=0}^{N} C_{ij} = \beta_{00} B_j + \frac{(1-\beta_{00})}{N-1} \left(1 - \frac{\operatorname{Tr} B_j}{d}\right) I \end{cases}$$

where  $\alpha_p^*$  stands for robustness in our physical model.

We give next the dual formulation.

**Proposition 5.5.** The dual SDP of robustness in the case of our physical noise model is given by:

$$\alpha_p^* = \min_{\{X_i\}_{i \in [0,N]}, \{Y_j\}_{j \in [0,N]}} 1 + \sum_{i=0}^N \text{Tr}[X_i A_i] + \sum_{j=0}^N \text{Tr}[Y_j B_j]$$

with the following constraints:

$$X_i + Y_j \ge 0$$
 for all  $i, j \in [0, N]$  and

$$1 + \sum_{i=0}^{N} \langle X_i A_i \rangle + \sum_{j=0}^{N} \text{Tr}[Y_j B_j] \ge \frac{1}{N-1} \Big( \sum_{i=0}^{N} \text{Tr} X_i + \sum_{j=0}^{N} \text{Tr} Y_j - \frac{1}{d} \sum_{j=0}^{N} \text{Tr} B_j \text{ Tr} Y_j - \frac{1}{d} \sum_{i=0}^{N} \text{Tr} X_i \text{ Tr} A_i \Big).$$

*Proof.* Let us define the Lagrangian  $\mathcal{L}_p$  corresponding to the optimization problem of robustness in our main physical model given by:

$$\mathcal{L}_{p} := \beta_{00} + \sum_{i,j=0}^{N} \left\langle C_{ij}, X_{ij} \right\rangle - \sum_{i=0}^{N} \left\langle \sum_{j=0}^{N} C_{ij} - \beta_{00} A_{i} - \frac{(1 - \beta_{00})}{N - 1} \left( 1 - \frac{\operatorname{Tr} A_{i}}{d} \right) I, X_{i} \right\rangle$$
$$- \sum_{j=0}^{N} \left\langle \sum_{i=0}^{N} C_{ij} - \beta_{00} B_{j} - \frac{(1 - \beta_{00})}{N - 1} \left( 1 - \frac{\operatorname{Tr} B_{j}}{d} \right) I, Y_{j} \right\rangle.$$

Due to Slater's condition which is satisfied, the minimax duality holds, therefore we have:

$$\max_{\beta_{00}, \{C_{ij}\}} \quad \inf_{\{X_{ij}\}, \{X_i\}, \{Y_j\}} \mathcal{L}_p = \inf_{\{X_{ij}\}, \{X_i\}, \{Y_j\}} \quad \max_{\beta_{00}, \{C_{ij}\}} \mathcal{L}_p.$$

By expanding the expression of  $\mathcal{L}_p$  and taking the maximum of  $\{C_{ij}\}$  and  $\beta_{00}$ :

$$\max_{\{C_{ij}\},\beta_{00}} \mathcal{L}_p = \frac{1}{N-1} \Big( \sum_{i=0}^{N} \operatorname{Tr} X_i + \sum_{j=0}^{N} \operatorname{Tr} Y_j - \frac{1}{d} \sum_{j=0}^{N} \operatorname{Tr} B_j \operatorname{Tr} Y_j - \frac{1}{d} \sum_{i=0}^{N} \operatorname{Tr} X_i \operatorname{Tr} A_i \Big),$$

with the following constraints:

$$1 + \sum_{i=0}^{N} \langle X_i A_i \rangle + \sum_{j=0}^{N} \operatorname{Tr}[Y_j B_j] \ge \frac{1}{N-1} \Big( \sum_{i=0}^{N} \operatorname{Tr} X_i + \sum_{j=0}^{N} \operatorname{Tr} Y_j - \frac{1}{d} \sum_{j=0}^{N} \operatorname{Tr} B_j \operatorname{Tr} Y_j - \frac{1}{d} \sum_{i=0}^{N} \operatorname{Tr} X_i \operatorname{Tr} A_i \Big),$$

and

$$X_{ij} = X_i + Y_j \ge 0 \text{ for all } i, j \in [0, N],$$

and  $+\infty$  if the constraints above are not satisfied.

By plugging the obtained value in the expression of  $\max_{\{C_{ij}\},\alpha} \mathcal{L}_p$  we obtain the result of the statement.

Let us now compare the incompatibility robustness of a pair of measurements using the three different noise models: uniform, depolarizing, and our physical model. We consider an example of two POVMs on  $\mathbb{C}^3$  with two outcomes  $\mathcal{A} = (A_0, A_1)$  and  $\mathcal{B} = (B_0, B_1)$  given by:

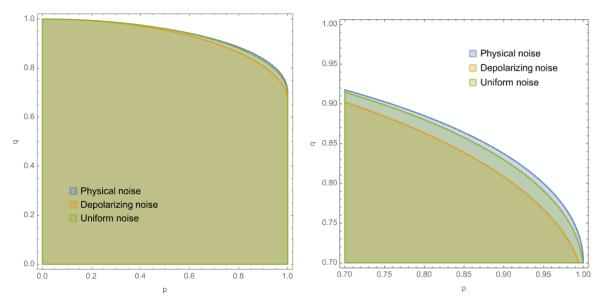


FIGURE 4. Compatibility region of the POVMs  $\mathcal{A}$ ,  $\mathcal{B}$  for the different noise models: the uniform, the depolarizing, and our physical noise model. On the right panel, we zoom in on the parameter region where the noise models yield different results.

$$A_0 := \begin{bmatrix} 1/3 & 0 & 0 \\ 0 & 2/3 & 0 \\ 0 & 0 & 0 \end{bmatrix}, \ A_1 := \begin{bmatrix} 2/3 & 0 & 0 \\ 0 & 1/3 & 0 \\ 0 & 0 & 1 \end{bmatrix},$$

and

$$B_0 = |f_1\rangle\langle f_1| + |f_2\rangle\langle f_2|$$
 and  $B_1 = |f_3\rangle\langle f_3|$ ,

where  $\{|f_i\rangle\}$  for  $i \in [3]$  are the columns of the Fourier matrix

$$F_3 = \frac{1}{\sqrt{3}} \begin{bmatrix} 1 & 1 & 1\\ 1 & \omega & \omega^2\\ 1 & \omega^2 & \omega \end{bmatrix},$$

with  $\omega = \exp(2\pi i/3)$ . We plot the *compatibility region* of the POVMs defined above in Figure 4. Recall that the compatibility region [BN18] is a generalization of the incompatibility robustness from Eq. (50):

$$\Gamma(\mathcal{A}, \mathcal{B}) := \{(p, q) \in [0, 1]^2 : \mathcal{A}^p \text{ and } \mathcal{B}^q \text{ are compatible}\}.$$

Notice in the formula above that the region  $\Gamma(\mathcal{A}, \mathcal{B})$  depends on the noise model used to define  $\mathcal{A}^p$  and  $\mathcal{B}^q$ . The compatibility regions corresponding to the different noise models are approximately the same; small differences can be observed for noise parameters in the interval [0.7, 1]. One can notice that with our physical noise model, we require *less* noise in order to make the POVMs  $\mathcal{A}$  and  $\mathcal{B}$  compatible with the other noise models considered in the literature.

### 6. CONCLUSION

In this work, we have proposed a new point of view for characterising the noise effect in measurement devices. With an indirect measurement process, by coupling the quantum state with a probe and assuming the dynamic is random, we have shown that a natural noise model emerges. The effect of noise in our point of view is a consequence of the lack of preparation of the probe. We have analysed in detail the case of the two-level probe system and a general N+1 level probe system, corresponding to an indirect measurement scheme with N+1 outcomes. Moreover, we provided an application for the compatibility of quantum measurements. One should also mention that our work is not an attempt to explain the measurement problem in quantum theory. However, it sheds new light on the noise effects considered previously in the literature, constructing, for the first time, a noise model with a physical interpretation.

In this work we have assumed that the dynamic is given by random unitary that will couple the probe and the state. This is motivated by the assumed unknown microscopic degrees of freedom. One can ask, if one can go beyond this simplified scenario to a more concrete one with a Hamiltonian description. The Hamiltonian of the probe coupled to the system which may be also random. One can ask what kind of noise model will emerge when one measures the probe and takes the average over the randomness which we shall investigate for future work.

Acknowledgements. F.L. would like to thank Denis Rochette for help with Mathematica code. The authors were supported by the ANR project ESQuisses, grant number ANR-20-CE47-0014-01 as well as by the PHC program Star (Applications of random matrix theory and abstract harmonic analysis to quantum information theory). I.N. has also received support from the ANR project STARS, grant number ANR-20-CE40-0008. C.P is also supported by the ANR projects Q-COAST ANR- 19-CE48-0003, "Quantum Trajectories" ANR-20-CE40-0024-01, and "Investissements d'Avenir" ANR-11-LABX-0040 of the French National Research Agency.

### References

- [APR13] Hadis Amini, Clement Pellegrini, and Pierre Rouchon. Stability of continuous-time quantum filters with measurement imperfections. Russian Journal of Mathematical Physics, 21, 12 2013.
- [BB11] Michel Bauer and Denis Bernard. Convergence of repeated quantum nondemolition measurements and wave-function collapse. *Phys. Rev. A*, 84:044103, Oct 2011.
- [BBV04] Stephen Boyd, Stephen P Boyd, and Lieven Vandenberghe. *Convex optimization*. Cambridge university press, 2004.
- [BCLK<sup>+</sup>22] Kishor Bharti, Alba Cervera-Lierta, Thi Ha Kyaw, Tobias Haug, Sumner Alperin-Lea, Abhinav Anand, Matthias Degroote, Hermanni Heimonen, Jakob S. Kottmann, Tim Menke, Wai-Keong Mok, Sukin Sim, Leong-Chuan Kwek, and Alá n Aspuru-Guzik. Noisy intermediate-scale quantum algorithms. *Reviews of Modern Physics*, 94(1), feb 2022.
- [BFPP19] Tristan Benoist, Martin Fraas, Yan Pautrat, and Clément Pellegrini. Invariant measure for quantum trajectories. *Probability Theory and Related Fields*, 174(1):307–334, 2019.
- [BJPP18] T. Benoist, V. Jakšić, Y. Pautrat, and C-A. Pillet. On entropy production of repeated quantum measurements i. general theory. *Communications in Mathematical Physics*, 357(1):77–123, 2018.
- [BN18] Andreas Bluhm and Ion Nechita. Joint measurability of quantum effects and the matrix diamond. Journal of Mathematical Physics, 59(11):112202, 2018.
- [Car93] Howard Carmichael. An Open Systems Approach to Quantum Optics: Lectures Presented at the Université Libre de Bruxelles, October 28 to November 4, 1991. Springer Science, January 1993.
- [DFK19] Sébastien Designolle, Máté Farkas, and Jędrzej Kaniewski. Incompatibility robustness of quantum measurements: a unified framework. New Journal of Physics, 21(11):113053, 2019.
- [GBD<sup>+</sup>07a] Christine Guerlin, Julien Bernu, Samuel Deleglise, Clement Sayrin, Sebastien Gleyzes, Stefan Kuhr, Michel Brune, Jean-Michel Raimond, and Serge Haroche. Progressive field-state collapse and quantum non-demolition photon counting. *Nature*, 448(7156):889–893, 2007.
- [GBD<sup>+</sup>07b] Christine Guerlin, Julien Bernu, Samuel Deleglise, Clement Sayrin, Sebastien Gleyzes, Stefan Kuhr, Michel Brune, Jean-Michel Raimond, and Serge Haroche. Progressive field-state collapse and quantum non-demolition photon counting. *Nature*, 448(7156):889–893, 2007.
- [HM17] Teiko Heinosaari and Takayuki Miyadera. Incompatibility of quantum channels. *Journal of Physics A: Mathematical and Theoretical*, 50(13):135302, 2017.
- [HMT21] Teiko Heinosaari, Takayuki Miyadera, and Ryo Takakura. Testing incompatibility of quantum devices with few states. Physical Review A, 104(3):032228, 2021.

[HMZ16] Teiko Heinosaari, Takayuki Miyadera, and Mário Ziman. An invitation to quantum incompatibility. Journal of Physics A: Mathematical and Theoretical, 49(12):123001, 2016.

[HR06] Serge Haroche and J-M Raimond. Exploring the quantum: atoms, cavities, and photons. Oxford university press, 2006.

[LGRK22] Yink Loong Len, Tuvia Gefen, Alex Retzker, and Jan Kołodyński. Quantum metrology with imperfect measurements. Nature Communications, 13(1):6971, 2022.

[LLSK22] Jonathan Wei Zhong Lau, Kian Hwee Lim, Harshank Shrotriya, and Leong Chuan Kwek. Nisq computing: where are we and where do we go? AAPPS Bulletin, 32(1):27, 2022.

[LN21] Faedi Loulidi and Ion Nechita. The compatibility dimension of quantum measurements. *Journal of Mathematical Physics*, 62(4):042205, 2021.

[LN22] Faedi Loulidi and Ion Nechita. Measurement incompatibility versus bell nonlocality: An approach via tensor norms. *PRX Quantum*, 3(4):040325, 2022.

[NC00] Michael A. Nielsen and Isaac L. Chuang. Quantum Computation and Quantum Information. Cambridge University Press, 2000.

[UKD+21] Roope Uola, Tristan Kraft, Sébastien Designolle, Nikolai Miklin, Armin Tavakoli, Juha-Pekka Pellonpää, Otfried Gühne, and Nicolas Brunner. Quantum measurement incompatibility in subspaces. Physical Review A, 103(2):022203, 2021.

[WM10] Howard M. Wiseman and Gerard J. Milburn. Quantum Measurement and Control. Cambridge University Press, January 2010.

[WPGF09] Michael M. Wolf, David Pérez-García, and Carlos Fernández. Measurements incompatible in quantum theory cannot be measured jointly in any other local theory. *Physical Review Letters*, 103:230402, 2009.

Email address: loulidi@irsamc.ups-tlse.fr

Laboratoire de Physique Théorique, Université de Toulouse, CNRS, UPS, France

Email address: ion.nechita@univ-tlse3.fr

Laboratoire de Physique Théorique, Université de Toulouse, CNRS, UPS, France

Email address: clement.pellegrini@math.univ-toulouse.fr

Institut de Mathématiques, Université de Toulouse, CNRS, UPS, France