Variation of the fine structure constant in the light of recent helium abundance measurement

Osamu Seto¹, Tomo Takahashi² and Yo Toda¹

¹Department of Physics, Hokkaido University, Sapporo 060-0810, Japan

²Department of Physics, Saga University, Saga 840-8502, Japan

Abstract

We point out that the recent result of primordial helium-4 (⁴He) abundance measurement by EMPRESS, which has reported a smaller ⁴He abundance than other measurements, can be well fitted by assuming a time-variation of the fine structure constant α which is slightly smaller than the present value during big bang nucleosynthesis (BBN). We find that the EMPRESS result in combination with deuterium abundance measurement indicates $-2.6\% < \Delta \alpha / \alpha < -1.4\%$ (68% C.L.) where $\Delta \alpha$ is the difference between the values of α at the BBN and present epochs, while $-1.2\% < \Delta \alpha / \alpha < 0.4\%$ (68% C.L.) is obtained from other previous ⁴He abundance data. We also investigate its effects in the framework where the effective number of neutrino species and the lepton asymmetry, which are other typical interpretations of the EMPRESS result, are allowed to vary. Once a smaller α is adopted, the EMPRESS result can be explained without assuming any non-standard values for the effective number of neutrino species and lepton asymmetry.

EPHOU-23-010

1 Introduction

Time variation of the fundamental constants such as the fine structure constant α , the electron mass, the gravitational constant can arise in various theories such as superstring theories, scalar-tensor theories, models with extra dimension (for reviews, see, e.g., [1-3]). The variation of such fundamental constants at various cosmic epochs have been probed with a wide range of observations such as quasar absorption spectra [4-7], cosmic microwave background (CMB) [8-10], big bang nucleosynethesis (BBN) [11-16], the dating of meteorites [17-19], most of which put severe constraints on them [1-3]. Some studies have obtained non-null results for the variation of some constants in the past from the natural reactor such as at Oklo [20] and quasar absorption spectra [5, 21], those have been debated for example in Refs. [22,23] nevertheless. Interestingly, the time variation of some fundamental constants has recently been suggested as a possible solution for the so-called Hubble tension $(H_0 \text{ tension})$, which is the issue of inconsistency (at almost 5σ level) between the values of the Hubble constant H_0 obtained from local direct measurements such as the Cepheid calibrated supernova distance ladder [24] and from indirect measurements such as CMB from Planck satellite [25] (see reviews [26,27] for the current status of the tension). For instance, a model with time-varying electron mass has been proposed to reduce the tension significantly [28] (see also Refs. [29-33])^{#1} and a rapid transition of the gravitational constant also has been suggested to resolve the H_0 tension [35].

Recently, another cosmological tension seems to appear in the primordial helium-4 abundance Y_p , in which the value of Y_p reported by EMPRESS, $Y_p = 0.2370^{+0.0033}_{-0.0034}$ [36], is somewhat smaller than that obtained in other recent observations [37–39]. Intriguingly, the combined analysis of the value of Y_p by EMPRESS and the deuterium (D) abundance D_p [40] indicates the effective number of neutrino species N_{eff} deviated from the standard value of $N_{\text{eff}} = 3.046^{\#2}$ and also a non-zero lepton asymmetry, characterized by the electron neutrino chemical potential or the degeneracy parameter ξ_e [36]. The EMPRESS result has stimulated several works for its interpretations and implications of lepton asymmetry [46–49], modified gravity [50], early dark energy [51], and so on.

In this paper, we argue that the time variation of α can explain the EMPRESS Y_p result without resorting to non-standard values of N_{eff} and ξ_e . To this end, we investigate the light element abundances such as ⁴He and D and perform the statistical analysis by using the EMPRESS Y_p result along with the data of D abundance in Ref. [40]^{#3}. Indeed, as we will show, α a few percent smaller than the present value is preferred by the EMPRESS result and in such a case, the standard values of $N_{\text{eff}} = 3.046$ and $\xi_e = 0$ are well within the allowed region.

The structure of this paper is as follows. In the next section, we summarize how the time variation of α is implemented in the BBN calculation to predict the light abundances and the method of our statistical analysis. In the Section 3, we present our results: the time

 $^{^{\#1}}$ It may be worth noting that other cosmological aspects can also be affected such as cosmological constraints on neutrino masses [34] in time-varying electron mass model.

 $^{^{\#2}}$ For recent precise calculations of N_{eff} for the standard case, see [41–45].

^{#3}The compatibility of the time-varying α model with other recent BBN observations are discussed [52,53].

variation of α is indeed preferred by the recent EMPRESS Y_p result and also we do not need to assume any other non-standard cosmological scenario. We conclude this paper in the final section.

2 Setup and analysis method

In this section, we summarize the methodology of our analysis. First, we describe how we implement the time-varying fine structure constant to calculate the abundances of light elements. The description of our statistical analysis methods follows.

2.1 Effects of varying fine structure constants

We apply the following modifications to implement the effects of varying fine structure constant. For the details of what aspects of BBN calculation are modified due to the change of α , see e.g., Refs. [11, 12, 15, 16].

Weak reaction rate correction due to the mass difference variation

Increasing α decreases the mass difference between neutrons and protons $(Q \equiv m_n - m_p)$. The response of the variation of α on Q is given by [54]

$$Q = \left(-0.76\frac{\alpha}{\alpha_0} + 2.05\right) \,\mathrm{MeV},\tag{2.1}$$

with the present value of the fine structure constant $\alpha_0 \simeq 1/137.036$.

The change of Q is implemented in the weak reaction rate in the BBN era as

$$\Gamma(n \to p^+ e^- \nu_e)_{\rm BBN} = \Gamma_{n0} \frac{\lambda_{n \to p^+}(Q)}{\lambda_{n \to p^+}(Q_0)},$$
(2.2)

where $\Gamma_{n0} = 1/\tau_{n0} \simeq 1/(879.4 \text{ s})$ is the present values of the neutron decay rate, $Q_0 \simeq 1.29$ MeV is the present value of the mass difference and λ is the phase space integral [55]

$$\lambda_{n \to p^+}(Q) \propto \left(\int_{-\infty}^{-m_e - Q} \frac{x^2 (Q + x)^2 \sqrt{1 - \frac{m_e^2}{(Q + x)^2}}}{\left(e^{\frac{x}{T_\nu}} + 1\right) \left(e^{-\frac{Q + x}{T}} + 1\right)} dx + \int_{m_e - Q}^{\infty} \frac{x^2 (Q + x)^2 \sqrt{1 - \frac{m_e^2}{(Q + x)^2}}}{\left(e^{\frac{x}{T_\nu}} + 1\right) \left(e^{-\frac{Q + x}{T}} + 1\right)} dx \right),$$
(2.3)

with T_{ν} being the temperature of neutrinos, and a similar expression holds for the $p^+ \rightarrow n$ weak interaction rate.

Although we assume that α does not change during the BBN epoch, it should eventually evolve to the present value at some point in the course of the evolution of the Universe. We have implemented the above change in PArthENoPE [56–58], which we use to calculate the abundances of light elements such as D and ⁴He.

Reaction rates corrections

Effects of the time-variation of α also appears in the Coulomb barrier penetrability. For charged-particle reactions, the expression of the cross section $\sigma(E)$ is given by

$$\sigma(E) = \frac{S(E)}{E} \exp(-2\pi\alpha Z_i Z_j \sqrt{\mu/2E}), \qquad (2.4)$$

where S(E) is the astrophysical S-factor, μ is the reduced mass, and $Z_{i,j}$ are the atomic number of the nuclei. Since a smaller α increases the cross section, the nuclear reactions proceed more quickly. Following Ref. [11], the α dependence of the reaction rates are included by modifying PArthENoPE3.0.

Other corrections

We have also taken account of other minor effects [15]: final-state Coulomb interaction corrections, radiative capture corrections, mass corrections due to the electromagnetic contributions ΔM_{EM} , and radiative capture corrections.

Results

In Fig. 1, we show density plots of D_p (left) and Y_p (right) in the $\eta - \Delta \alpha / \alpha_0$ plane where η is the baryon-to-photon ratio and $\Delta \alpha = \alpha - \alpha_0$. Regions between red lines in the left and right panels correspond to 1σ allowed region from measurements of D_p [40] and the EMPRESS Y_p [36], respectively. For comparison, in the right panel, another recent helium abundance measurement from Aver et al. [39] is also shown as region between green dashed lines. As is shown in the figure, as the structure constant α decreases, the abundance of ⁴He become smaller. Therefore the value of Y_p reported by EMPRESS can be explained by a smaller structure constant. The abundance of D is also affected by the change of α , however, its effect is canceled by the change of η as we explain below.

The response of Y_p against the change of α can be understood by noticing that the mass difference Q decreases by increasing α and the neutron decay rate becomes larger (the neutron lifetime becomes shorter), which makes the abundances of ⁴He larger. These behaviors in response to the variation of the parameters, denoted as $\Delta \alpha$ and $\Delta \eta$, can be understood by the following scaling relation [59]:

$$\frac{\Delta D_p}{D_p} = 3.6 \frac{\Delta \alpha}{\alpha} - 1.6 \frac{\Delta \eta}{\eta},\tag{2.5}$$

$$\frac{\Delta Y_p}{Y_p} = 1.9 \frac{\Delta \alpha}{\alpha} + 0.04 \frac{\Delta \eta}{\eta}.$$
(2.6)

The α dependence of D_p can be somewhat canceled by the change of η . This behavior indeed can be seen in the left panel of Fig. 1. On the other hand, the ⁴He abundance is not so sensitive with respect to the variation of η , and hence α almost controls the value of Y_p . This also can be observed in the right panel of Fig. 1.

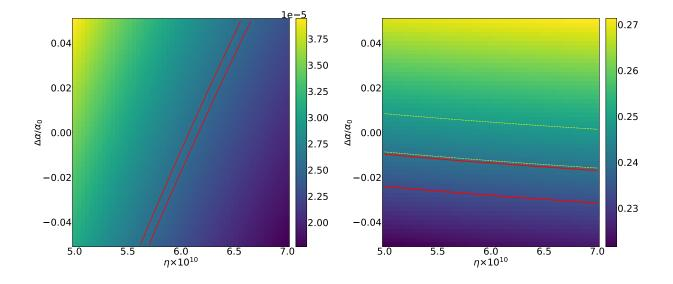


Figure 1: Density plots of D_p (left) and Y_p (right) in the $\eta - \Delta \alpha / \alpha_0$ plane. In this figure, other parameters are fixed as $\Delta N_{\text{eff}} = 0$ (the deviation from the standard value of N_{eff}) and $\xi_e = 0$. Regions between red lines in the left and right panels correspond to 1σ allowed region from measurements of D_p [40] and the EMPRESS Y_p [36], respectively. Regions between green dashed lines in the right panel correspond to 1σ allowed region from another Y_p abundance measurement by Aver et al. [39].

2.2 Analysis method

In the following, we investigate the impact of the EMPRESS result of Y_p on models beyond the standard assumption, particularly focusing on the time-varying α . Since it has been discussed that the EMPRESS result may suggest non-standard values of the effective number of neutrino N_{eff} and non-zero lepton asymmetry, characterized by the chemical potential (the degeneracy parameter) of the electron neutrino ξ_e [36], we also vary N_{eff} and ξ_e in models with varying α in some cases.

To study the preferred ranges for α , N_{eff} and ξ_e , we calculate the value of χ^2 fitted to the observed values of Y_p by EMPRESS [36] and D_p [40]. We also adopt the prior for the baryon density derived from the CMB measurement of Planck [25]. The total value of χ^2 is evaluated as

$$\chi^{2}(\alpha, \eta, \xi_{e}, N_{\text{eff}}) = \chi^{2}_{Y_{p}}(\alpha, \eta, \xi_{e}, N_{\text{eff}}) + \chi^{2}_{D_{p}}(\alpha, \eta, \xi_{e}, N_{\text{eff}}) + \chi^{2}_{\eta}(\eta), \qquad (2.7)$$

where $\chi^2_{Y_p}$ and $\chi^2_{D_p}$ are the one calculated from the fit to the observed Y_p by EMPRESS [36]

and the measurement of D_p [40], which are respectively given as

$$\chi_{Y_p}^2(\alpha, \eta, \xi_e, N_{\text{eff}}) = \frac{(Y_{p,\text{obs}} - Y_p^{(\text{th})}(\alpha, \eta, \xi_e, N_{\text{eff}}))^2}{\sigma_{Y_p,\text{obs}}^2 + \sigma_{Y_p,\text{th}}^2}, \qquad (2.8)$$

$$\chi_{D_p}^2(\alpha, \eta, \xi_e, N_{\text{eff}}) = \frac{(D_{p,\text{obs}} - D_p^{(\text{th})}(\alpha, \eta, \xi_e, N_{\text{eff}}))^2}{\sigma_{D_p,\text{obs}}^2 + \sigma_{D_p,\text{th}}^2},$$
(2.9)

where $Y_{p,\text{obs}} = 0.2370$ and $\sigma_{Y_{p},\text{obs}} = 0.00335$ are the mean value and 1σ error from the observation of Y_p [36]. For comparison, we also make an analysis using the measurement of Y_p from Aver et al. [39] $Y_p = 0.2449 \pm 0.040$ in some cases. For deuterium abundance, we take $D_{p,\text{obs}} = 2.527 \times 10^{-5}$ and $\sigma_{D_{p,\text{obs}}} = 0.030 \times 10^{-5}$ which are from Cooke et al. [40]. $\sigma_{Y_p,\text{th}} = \sqrt{0.00003^2 + 0.00012^2}$ is the theoretical uncertainty originating from the nuclear rates and the neutron lifetime, respectively corresponding to the first and second terms in the square root, and $\sigma_{D_p,\text{th}} = \sqrt{0.06^2 \times 10^{-10}}$ is the one for D_p from the nuclear reaction rates [58].

 $Y_p^{\text{(th)}}(\alpha, \eta, \xi_e, N_{\text{eff}})$ and $D_p^{\text{(th)}}(\alpha, \eta, \xi_e, N_{\text{eff}})$ are theoretically predicted values of Y_p and D_p calculated by using PArthENoPE [56–58] which we have modified to implement the variation of α . χ_{η}^2 is to take account of the prior on the baryon density from the CMB measurement of Planck, which is written as

$$\chi_{\eta}^{2}(\eta) = \frac{(\eta_{\text{Planck}} - \eta)^{2}}{\sigma_{\eta_{\text{Planck}}}^{2}},$$
(2.10)

where $\eta_{\text{Planck}} = 6.082 \times 10^{-10}$ and $\sigma_{\eta_{\text{Planck}}} = 0.060 \times 10^{-10}$, which is taken from the analysis for the case of $\Lambda \text{CDM} + N_{\text{eff}} + Y_p$ model [25]. In the following analysis, we also vary the value of N_{eff} and ξ_e , and hence we take the value of baryon density from such an analysis^{#4}. Since N_{eff} and Y_p are correlated with the baryon density in CMB (see, e.g., [25, 60–62]), the uncertainty of η is somewhat larger than that for the ΛCDM case.

We calculate χ^2 given in Eq. (2.7) to obtain constraints on α , N_{eff} , ξ_e and η . We mainly show our results in a two dimensional plane of two of these parameters. We present constraints on a two dimensional plane by marginalizing over the other parameter(s), which in practice is done by determining (fixing) the redundant parameter to the one minimizing the value of χ^2 . In some analyses, we use η as one of variables to show a two dimensional plane and we do not include χ^2_{η} in the total χ^2 .

3 Results

Now in this section, we present our results by showing constraints on the parameters obtained by fitting to the data of Y_p from EMPRESS [36] and D_p from Cooke et al. [40] using χ^2 explained in the previous section. First, we show the constraint shaded with red in the $\eta - \Delta \alpha / \alpha_0$ plane in Fig. 2, in which we fix ΔN_{eff} and ξ_e to be the standard values, i.e.,

^{#4}Since the analysis varying ξ_e is not available in Ref. [25], we instead adopt the constraint on the baryon density in the case of Λ CDM+ $N_{\text{eff}} + Y_p$ model, as has also been done in Ref. [36].

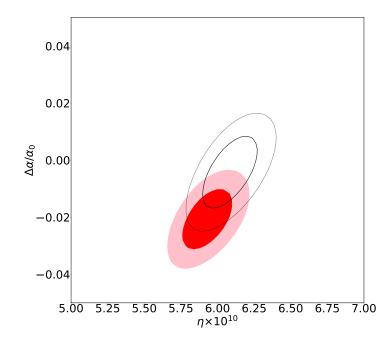


Figure 2: 1σ and 2σ constraints in the $\eta - \Delta \alpha / \alpha_0$ plane from the EMPRESS measurements of Y_p and D_p (red shaded). We also show the case where we adopt the Y_p measurement by Aver et al. and D_p (unshaded black contours). In this figure, other parameters are fixed as $\Delta N_{\text{eff}} = 0$ and $\xi_e = 0$. In this figure, χ_{η}^2 is not included in the total χ^2 .

 $\Delta N_{\text{eff}} = 0$ and $\xi_e = 0$. For comparison, we also show the constraints for the case of the Y_p measurement by Aver et al. [39] with the same D_p data with unshaded black contours. The figure indicates that the best-fit value for the case with EMPRESS+Cooke et al. is $\alpha/\alpha_0 \simeq 0.98$, and $\alpha/\alpha_0 \simeq 1$ is excluded more than 2σ , which shows that the fine structure constant should be decreased by 2 % during BBN epoch compared to the present value when the EMPRESS Y_p is adopted, on the other hand, Y_p from Aver et al. shows no such deviation. In any case, the varying α scenario seems to be favored from the recent EMPRESS result of Y_p . After marginalizing over η , the bound for α is obtained as $-2.6\% < \Delta \alpha/\alpha_0 < -1.4\% (1\sigma)$ (EMPRESS+Cooke et al.) and $-1.2\% < \Delta \alpha/\alpha_0 < 0.4\% (1\sigma)$ (Aver et al.+Cooke et al.).

Next, we show the constraint in the η - $N_{\rm eff}$ plane in Fig. 3. Here we fix $\alpha/\alpha_0 = 0.98$ (red shaded region), which is motivated from the result presented in Fig. 2, and $\alpha/\alpha_0 = 1$ (blue contours), which is the standard case, for comparison. Indeed it has already been pointed out that the EMPRESS Y_p result favors $N_{\rm eff} < 3.046$ when there is no lepton asymmetry (i.e., $\xi_e = 0$), and the baryon density is also deviated from that obtained by Planck [36], although the discrepancy is not so significant. On the other hand, as seen from Fig. 3, when we assume $\alpha/\alpha_0 = 0.98$, the standard value of $\Delta N_{\rm eff} = 0$ is well within 1σ allowed region, and moreover, the baryon density can also be consistent with that obtained from Planck

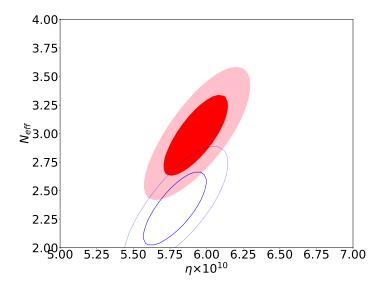


Figure 3: 1σ and 2σ constraints in the η - N_{eff} plane from the measurements of Y_p and D_p with the electron mass being fixed as $\alpha/\alpha_0 = 0.98$ (red shaded). The neutrino chemical potential is set to $\xi_e = 0$. For reference, the constraint for the standard case (i.e., $\alpha/\alpha_0 = 1$) is shown with blue lines. In this figure, χ_n^2 is not included in the total χ^2 .

 $(\eta_{\text{Planck}} \simeq 6.1 \times 10^{-10})$. Therefore, the time-varying fine structure constant can remove the tensions between the EMPRESS Y_p result and the standard cosmological model.

To see how the preference for small α by the EMPRESS value of Y_p is affected by the existence of the lepton asymmetry characterized by ξ_e , we also analyze the cases where ξ_e is also allowed to vary in addition to $N_{\rm eff}$ and η . In Fig. 4, we show constraints on the $\eta - N_{\rm eff}$ plane (top panel), the $N_{\text{eff}}-\xi_e$ plane (bottom right panel) and the $\eta-\xi_e$ plane (bottom left panel). In the figure, the fine structure constant is fixed as $\alpha/\alpha_0 = 0.98$ (red shaded region) and 1 (blue contours), however the other 3 parameters, N_{eff}, ξ_e and η are varied. Since we show the constraint in a two dimensional plane, we need to project a three dimensional constraint to the two dimensional one, which is done by fixing the redundant parameter so that the value of χ^2 is minimized for the parameter. In the top panel of Fig. 4, the best-fit value of $N_{\rm eff}$ for the case with $\alpha/\alpha_0 = 0.98$ is shifted slightly towards a higher ones than the standard value compared to that for $\alpha/\alpha_0 = 1$. However, notice that this does not indicate that a smaller α prefers a slightly larger N_{eff} . This is attributed to the fact that, in the analysis with ξ_e being varied as performed in the top panel, a positively large value of ξ_e is favored, which drives $N_{\rm eff}$ to be close to the standard value in the case of $\alpha/\alpha_0 = 1$. To see this in a clear manner, we show the density plot of ξ_e which minimizes the value of χ^2 for a given η and N_{eff} with $\alpha/\alpha_0 = 1$ (left) and 0.98 (right) in Fig. 5. For the case of $\alpha/\alpha_0 = 1$, the allowed region lies around $N_{\rm eff} = 3.046$ and ξ_e takes a positively non-zero value. On the other hand, when $\alpha/\alpha_0 = 0.98$, the slightly larger value of $N_{\rm eff}$ is preferred with vanishing ξ_e . In any case, when ξ_e is varied, $N_{\text{eff}} = 3.046$ is well allowed in either case of $\alpha/\alpha_0 = 0.98$

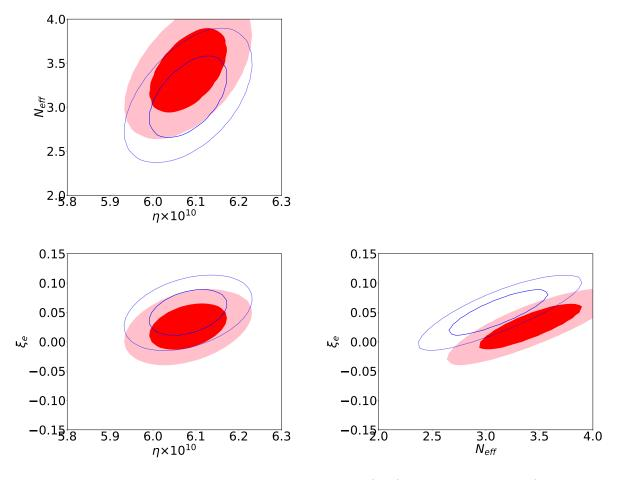


Figure 4: 1σ and 2σ constraints on the η - N_{eff} plane (top), the N_{eff} - ξ_e plane (bottom right) and the η - ξ_e plane (bottom left). Here we fix the structure constant as $\alpha/\alpha_0 = 0.98$ (red shaded region) and 1 (blue contours), but vary 3 other parameters: N_{eff} , ξ_e and η . To project the constraints on 2 dimensional plane, we have eliminated the redundant parameter which is not shown in the plane by fixing it so that the value of χ^2 is minimized for the parameter.

or 1.

From the constraint in the $N_{\text{eff}}-\xi_e$ plane shown in the bottom right panel of Fig. 4, although a non-zero value of ξ_e and a slightly higher value of N_{eff} are preferred from the EMPRESS Y_p for $\alpha/\alpha_0 = 1$ [36], when $\alpha/\alpha_0 = 0.98$ is assumed, we do not need extra radiation component nor lepton asymmetry: $N_{\text{eff}} = 3.046$ and $\xi_e = 0$ are well within 1σ allowed region.

This can also be seen from the bottom left panel in Fig. 4 where the constraint on the η - ξ_e plane is shown with N_{eff} being marginalized. One can see that ξ_e can be zero for the case of $\alpha/\alpha_0 = 0.98$ (on the other hand, as already known [36], a non-zero positive value of ξ_e is preferred in the case of $\alpha/\alpha_0 = 1$). Therefore we can conclude that the time-varying fine structure constant which is 2% smaller than the present value can explain the recent

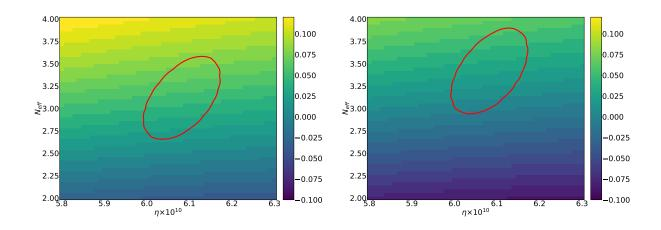


Figure 5: Density plots of ξ_e which minimizes χ^2 in η -N_{eff} plane for the cases with $\alpha/\alpha_0 = 1$ (left panel) and $\alpha/\alpha_0 = 0.98$ (right panel). Ellipse surrounded by red lines correspond to 1σ allowed region in Fig. 4.

EMPRESS result on Y_p without assuming non-standard N_{eff} and ξ_e .

4 Conclusion and discussion

In this paper, we have investigated the impact of the time variation of α to the recent measurement of the primordial helium abundance by EMPRESS [36]. In the standard $\Lambda \text{CDM}+N_{\text{eff}}$ model, the combination of the measurements of Y_p by EMPRESS and D_p [40] may indicate that N_{eff} is smaller than 3.046 and the baryon density is in a slight tension with the one obtained by Planck. However, as shown in Fig. 2, by assuming the value of α to be 2% smaller than the present value, the standard assumption of $N_{\text{eff}} = 3.046$ can well fit the data and the baryon density can also be consistent with the one obtained from Planck.

Actually, if one allows the lepton asymmetry characterized by ξ_e to vary, the EMPRESS result may indicate a non-zero lepton asymmetry and a slightly larger value of N_{eff} than the standard one [36]. However, as we have shown, just by assuming the time variation of α in the BBN epoch, one can have a good fit to the EMPRESS result, along with the measurement of D abundance [40], without any extra assumptions such as lepton asymmetry and non-standard value for N_{eff} .

Our analysis suggests that the recent measurement of Y_p by EMPRESS may indicate the time variation of the fine structure constant, which would gives a significant implication on the fundamental physics, since it means that some fundamental constant could change in time. Although we have assumed that only the fine structure constant changes with time in this paper, in some theories, other constants can simultaneously be altered. It would be interesting to pursue such possibilities in the light of the EMPRESS Y_p result, which is left for the future work.

Acknowledgements

We would like to thank Kazuhide Ichikawa for sharing his BBN code with the variation of the fine structure constant. We are also grateful to Akinori Matsumoto for the correspondence regarding the analysis in Ref [36]. We would also thank Masahiro Kawasaki for a useful conversation. This work was supported by JSPS KAKENHI Grant Number 19K03874 (TT), 19K03860, 19K03865, 23K03402 (OS), MEXT KAKENHI 23H04515 (TT), and JST SPRING, Grant Number JPMJSP2119 (YT).

References

- [1] J.-P. Uzan, The Fundamental Constants and Their Variation: Observational Status and Theoretical Motivations, Rev. Mod. Phys. **75** (2003) 403, [hep-ph/0205340].
- [2] J.-P. Uzan, Varying Constants, Gravitation and Cosmology, Living Rev. Rel. 14 (2011) 2, [arXiv:1009.5514].
- [3] C. J. A. P. Martins, The status of varying constants: a review of the physics, searches and implications, Rep. Prog. Phys 80 (2017), no. 12 126902, [arXiv:1709.02923].
- M. P. Savedoff, *Physical Constants in Extra-Galactic Nebulæ*, Nature 178 (1956), no. 4535 688–689.
- [5] J. K. Webb, V. V. Flambaum, C. W. Churchill, M. J. Drinkwater, and J. D. Barrow, Evidence for time variation of the fine structure constant, Phys. Rev. Lett. 82 (1999) 884–887, [astro-ph/9803165].
- [6] J. K. Webb, M. T. Murphy, V. V. Flambaum, V. A. Dzuba, J. D. Barrow, C. W. Churchill, J. X. Prochaska, and A. M. Wolfe, *Further evidence for cosmological evolution of the fine structure constant*, *Phys. Rev. Lett.* 87 (2001) 091301, [astro-ph/0012539].
- [7] R. Srianand, H. Chand, P. Petitjean, and B. Aracil, Limits on the time variation of the electromagnetic fine - structure constant in the low energy limit from absorption lines in the spectra of distant quasars, Phys. Rev. Lett. 92 (2004) 121302, [astro-ph/0402177].
- [8] M. Kaplinghat, R. J. Scherrer, and M. S. Turner, Constraining variations in the fine structure constant with the cosmic microwave background, Phys. Rev. D 60 (1999) 023516, [astro-ph/9810133].
- [9] P. P. Avelino, S. Esposito, G. Mangano, C. J. A. P. Martins, A. Melchiorri, G. Miele, O. Pisanti, G. Rocha, and P. T. P. Viana, *Early universe constraints on a time* varying fine structure constant, Phys. Rev. D 64 (2001) 103505, [astro-ph/0102144].
- [10] S. J. Landau, D. D. Harari, and M. Zaldarriaga, Constraining nonstandard recombination: A worked example, Phys. Rev. D 63 (2001) 083505.
- [11] L. Bergstrom, S. Iguri, and H. Rubinstein, Constraints on the variation of the fine structure constant from big bang nucleosynthesis, Phys. Rev. D 60 (1999) 045005, [astro-ph/9902157].
- [12] K. Ichikawa and M. Kawasaki, Constraining the variation of the coupling constants with big bang nucleosynthesis, Phys. Rev. D 65 (2002) 123511, [hep-ph/0203006].
- [13] C. M. Muller, G. Schafer, and C. Wetterich, Nucleosynthesis and the variation of fundamental couplings, Phys. Rev. D 70 (2004) 083504, [astro-ph/0405373].

- [14] A. Coc, N. J. Nunes, K. A. Olive, J.-P. Uzan, and E. Vangioni, Coupled Variations of Fundamental Couplings and Primordial Nucleosynthesis, Phys. Rev. D 76 (2007) 023511, [astro-ph/0610733].
- [15] K. M. Nollett and R. E. Lopez, Primordial nucleosynthesis with a varying fine structure constant: An Improved estimate, Phys. Rev. D 66 (2002) 063507, [astro-ph/0204325].
- [16] K. Ichikawa and M. Kawasaki, Big bang nucleosynthesis with a varying fine structure constant and nonstandard expansion rate, Phys. Rev. D 69 (2004) 123506, [hep-ph/0401231].
- [17] D. H. Wilkinson, Do the 'Constants of Nature' change with Time?, Philosophical Magazine 3 (June, 1958) 582–585.
- [18] K. A. Olive, M. Pospelov, Y.-Z. Qian, A. Coc, M. Casse, and E. Vangioni-Flam, Constraints on the variations of the fundamental couplings, Phys. Rev. D 66 (2002) 045022, [hep-ph/0205269].
- [19] K. A. Olive, M. Pospelov, Y.-Z. Qian, G. Manhes, E. Vangioni-Flam, A. Coc, and M. Casse, A Re-examination of the Re-187 bound on the variation of fundamental couplings, Phys. Rev. D 69 (2004) 027701, [astro-ph/0309252].
- [20] Y. Fujii, A. Iwamoto, T. Fukahori, T. Ohnuki, M. Nakagawa, H. Hidaka, Y. Ouea, and P. Möller, Nuclear data in Oklo and time variability of fundamental coupling constants, J. Nucl. Sci. Tech. **39** (2002), no. sup2 592–594, [hep-ph/0205206].
- [21] M. T. Murphy, J. K. Webb, and V. V. Flambaum, Further evidence for a variable fine-structure constant from Keck/HIRES QSO absorption spectra, Mon. Not. Roy. Astron. Soc. 345 (2003) 609, [astro-ph/0306483].
- [22] C. R. Gould, E. I. Sharapov, and S. K. Lamoreaux, Time variability of alpha from realistic models of Oklo reactors, Phys. Rev. C 74 (2006) 024607, [nucl-ex/0701019].
- [23] P. Bonifacio et al., Fundamental constants and high resolution spectroscopy, Astron. Nachr. 335 (2014) 83, [arXiv:1310.6280].
- [24] A. G. Riess et al., A Comprehensive Measurement of the Local Value of the Hubble Constant with 1 km/s/Mpc Uncertainty from the Hubble Space Telescope and the SH0ES Team, Astrophys. J. Lett. 934 (2022), no. 1 L7, [arXiv:2112.04510].
- [25] Planck Collaboration, N. Aghanim et al., Planck 2018 results. VI. Cosmological parameters, Astron. Astrophys. 641 (2020) A6, [arXiv:1807.06209]. [Erratum: Astron.Astrophys. 652, C4 (2021)].
- [26] E. Di Valentino, O. Mena, S. Pan, L. Visinelli, W. Yang, A. Melchiorri, D. F. Mota, A. G. Riess, and J. Silk, In the realm of the Hubble tension—a review of solutions, Class. Quant. Grav. 38 (2021), no. 15 153001, [arXiv:2103.01183].

- [27] L. Perivolaropoulos and F. Skara, Challenges for ΛCDM: An update, New Astron. Rev. 95 (2022) [arXiv:2105.05208].
- [28] T. Sekiguchi and T. Takahashi, Early recombination as a solution to the H_0 tension, *Phys. Rev. D* **103** (2021), no. 8 083507, [arXiv:2007.03381].
- [29] Planck Collaboration, P. A. R. Ade et al., Planck intermediate results XXIV. Constraints on variations in fundamental constants, Astron. Astrophys. 580 (2015) A22, [arXiv:1406.7482].
- [30] L. Hart and J. Chluba, Updated fundamental constant constraints from Planck 2018 data and possible relations to the Hubble tension, Mon. Not. Roy. Astron. Soc. 493 (2020), no. 3 3255–3263, [arXiv:1912.03986].
- [31] L. W. H. Fung, L. Li, T. Liu, H. N. Luu, Y.-C. Qiu, and S. H. H. Tye, Axi-Higgs cosmology, JCAP 08 (2021) 057, [arXiv:2102.11257].
- [32] K. Hoshiya and Y. Toda, Electron mass variation from dark sector interactions and compatibility with cosmological observations, Phys. Rev. D 107 (2023), no. 4 043505, [arXiv:2202.07714].
- [33] O. Seto and Y. Toda, Big bang nucleosynthesis constraints on varying electron mass solution to the Hubble tension, Phys. Rev. D 107 (2023), no. 8 083512,
 [arXiv:2206.13209].
- [34] T. Sekiguchi and T. Takahashi, Cosmological bound on neutrino masses in the light of H_0 tension, Phys. Rev. D 103 (2021), no. 8 083516, [arXiv:2011.14481].
- [35] V. Marra and L. Perivolaropoulos, Rapid transition of Geff at zt≃0.01 as a possible solution of the Hubble and growth tensions, Phys. Rev. D 104 (2021), no. 2 L021303, [arXiv:2102.06012].
- [36] A. Matsumoto et al., EMPRESS. VIII. A New Determination of Primordial He Abundance with Extremely Metal-poor Galaxies: A Suggestion of the Lepton Asymmetry and Implications for the Hubble Tension, Astrophys. J. 941 (2022), no. 2 167, [arXiv:2203.09617].
- [37] O. A. Kurichin, P. A. Kislitsyn, V. V. Klimenko, S. A. Balashev, and A. V. Ivanchik, A new determination of the primordial helium abundance using the analyses of H II region spectra from SDSS, Mon. Not. Roy. Astron. Soc. 502 (2021), no. 2 3045–3056, [arXiv:2101.09127].
- [38] T. Hsyu, R. J. Cooke, J. X. Prochaska, and M. Bolte, *The PHLEK Survey: A New Determination of the Primordial Helium Abundance*, Astrophys. J. 896 (2020), no. 1 77, [arXiv:2005.12290].

- [39] E. Aver, K. A. Olive, and E. D. Skillman, The effects of He I λ 10830 on helium abundance determinations, JCAP **07** (2015) 011, [arXiv:1503.08146].
- [40] R. J. Cooke, M. Pettini, and C. C. Steidel, One Percent Determination of the Primordial Deuterium Abundance, Astrophys. J. 855 (2018), no. 2 102, [arXiv:1710.11129].
- [41] P. F. de Salas and S. Pastor, *Relic neutrino decoupling with flavour oscillations revisited*, JCAP 07 (2016) 051, [arXiv:1606.06986].
- [42] M. Escudero Abenza, Precision early universe thermodynamics made simple: N_{eff} and neutrino decoupling in the Standard Model and beyond, JCAP 05 (2020) 048, [arXiv:2001.04466].
- [43] K. Akita and M. Yamaguchi, A precision calculation of relic neutrino decoupling, JCAP 08 (2020) 012, [arXiv:2005.07047].
- [44] J. Froustey, C. Pitrou, and M. C. Volpe, Neutrino decoupling including flavour oscillations and primordial nucleosynthesis, JCAP 12 (2020) 015, [arXiv:2008.01074].
- [45] J. J. Bennett, G. Buldgen, P. F. De Salas, M. Drewes, S. Gariazzo, S. Pastor, and Y. Y. Y. Wong, Towards a precision calculation of N_{eff} in the Standard Model II: Neutrino decoupling in the presence of flavour oscillations and finite-temperature QED, JCAP 04 (2021) 073, [arXiv:2012.02726].
- [46] M. Kawasaki and K. Murai, Lepton asymmetric universe, JCAP 08 (2022), no. 08 041, [arXiv:2203.09713].
- [47] A.-K. Burns, T. M. P. Tait, and M. Valli, Indications for a Nonzero Lepton Asymmetry from Extremely Metal-Poor Galaxies, Phys. Rev. Lett. 130 (2023), no. 13 131001, [arXiv:2206.00693].
- [48] D. Borah and A. Dasgupta, Large Neutrino Asymmetry from TeV Scale Leptogenesis in the Light of Helium Anomaly, arXiv:2206.14722.
- [49] M. Escudero, A. Ibarra, and V. Maura, Primordial lepton asymmetries in the precision cosmology era: Current status and future sensitivities from BBN and the CMB, Phys. Rev. D 107 (2023), no. 3 035024, [arXiv:2208.03201].
- [50] K. Kohri and K.-i. Maeda, A possible solution to the helium anomaly of EMPRESS VIII by cuscuton gravity theory, PTEP 2022 (2022), no. 9 091E01,
 [arXiv:2206.11257].
- [51] T. Takahashi and S. Yamashita, Big bang nucleosynthesis and early dark energy in light of the EMPRESS Yp results and the H0 tension, Phys. Rev. D 107 (2023), no. 10 103520, [arXiv:2211.04087].

- [52] M. Deal and C. J. A. P. Martins, Primordial nucleosynthesis with varying fundamental constants - Solutions to the lithium problem and the deuterium discrepancy, Astron. Astrophys. 653 (2021) A48, [arXiv:2106.13989].
- [53] C. J. A. P. Martins, Primordial nucleosynthesis with varying fundamental constants: Degeneracies with cosmological parameters, Astron. Astrophys. 646 (2021) A47, [arXiv:2012.10505].
- [54] J. Gasser and H. Leutwyler, *Quark Masses*, *Phys. Rept.* 87 (1982) 77–169.
- [55] S. Weinberg, Gravitation and Cosmology: Principles and Applications of the General Theory of Relativity. John Wiley and Sons, New York, 1972.
- [56] O. Pisanti, A. Cirillo, S. Esposito, F. Iocco, G. Mangano, G. Miele, and P. D. Serpico, PArthENoPE: Public Algorithm Evaluating the Nucleosynthesis of Primordial Elements, Comput. Phys. Commun. 178 (2008) 956–971, [arXiv:0705.0290].
- [57] R. Consiglio, P. F. de Salas, G. Mangano, G. Miele, S. Pastor, and O. Pisanti, PArthENoPE reloaded, Comput. Phys. Commun. 233 (2018) 237–242, [arXiv:1712.04378].
- [58] S. Gariazzo, P. F. de Salas, O. Pisanti, and R. Consiglio, PArthENoPE revolutions, Comput. Phys. Commun. 271 (2022) 108205, [arXiv:2103.05027].
- [59] T. Dent, S. Stern, and C. Wetterich, Primordial nucleosynthesis as a probe of fundamental physics parameters, Phys. Rev. D 76 (2007) 063513, [arXiv:0705.0696].
- [60] K. Ichikawa and T. Takahashi, Revisiting the constraint on the helium abundance from cmb, Phys. Rev. D 73 (2006) 063528, [astro-ph/0601099].
- [61] K. Ichikawa, T. Sekiguchi, and T. Takahashi, Primordial Helium Abundance from CMB: a constraint from recent observations and a forecast, Phys. Rev. D 78 (2008) 043509, [arXiv:0712.4327].
- [62] K. Ichikawa, T. Sekiguchi, and T. Takahashi, Probing the Effective Number of Neutrino Species with Cosmic Microwave Background, Phys. Rev. D 78 (2008) 083526, [arXiv:0803.0889].