# Novel signals for the Type-X two Higgs doublet scenario at the Large Hadron Collider

## Biswarup Mukhopadhyaya<sup>a</sup> Sirshendu Samanta<sup>a</sup> Tousik Samui<sup>a</sup> Ritesh K. Singh<sup>a</sup>

<sup>a</sup>Department of Physical Sciences, Indian Institute of Science Education and Research Kolkata, Mohanpur, 741246, India.

*E-mail:* biswarup@iiserkol.ac.in, ss21rs027@iiserkol.ac.in, tousiksamui@gmail.com, ritesh.singh@iiserkol.ac.in

ABSTRACT: We consider, in the context of the Large Hadron Collider, the signals of the Type-X two Higgs doublet model (2HDM) in the parameter region answering the best possible solution to the muon (g - 2) data within this framework. The analysis takes into account all theoretical and observational constraints, and is based on the final state comprising a same-sign dilepton pair and a pair of same-sign  $\tau$  jets. The crucial ingredient in making the signal clean is the same-sign feature of both the dilepton and the  $\tau$ -jet pair individually. After a detailed estimate of the signal and all noteworthy backgrounds, we show that this channel offers by far the best signal significance among those studied so far, predicting discovery with an integrated luminosity of 3000 fb<sup>-1</sup>, and strong indications even with 1000 fb<sup>-1</sup> if systematic uncertainies do not exceed about 10%. We also demonstrate that the recently developed dynamic radius jet algorithm is effective in this connection.

## Contents

1	Introduction	1
<b>2</b>	Type-X 2HDM: parameters and constraints	3
3	Collider Study	7
	3.1 Signal and Background	7
	3.2 Result and Discussions	9
4	Summary and Conclusion	12

## 1 Introduction

Whether more than one scalar SU(2) doublets are responsible for the still enigmatic phenomenon of electroweak symmetry breaking (EWSB) continues to remain an open issue. One reason behind this is the repetitive occurrence of spin-1/2 fields, and the unanswered query as to why scalar fields in the electroweak (EW) theory should be immune to such repetition. Thus there remains continued interest in two Higgs doublet models (2HDM) [1, 2], the simplest examples of an extended scalar sector. Such scenarios are consistent with electroweak precision tests (EWPT), and, in spite of the data on the 125-GeV scalar suggesting closeness to the 'alignment limit' [3], the potential for new phenomenology is quite rich. Such prospects, however, depend on what type of 2HDM it is. Since the unconstrained coupling of both the doublets to  $T_3 = +1/2$  as well as -1/2 fermions can lead to tree-level flavour violation, a frequent practice is to impose  $\mathbb{Z}_2$  symmetries on the Yukawa terms in various ways, so that each fermion couples to one doublet only. One thus ends up with models belonging to Type-I, Type-II, Type-X or 'Lepton-Specific' and 'Flipped' type [1, 2]. The experimental signatures, too, depend on which type one is concerned with. We are concerned with some signals of the Type-X 2HDM in this paper.

Type-X 2HDM is a scenario where one of the two scalar doublets (called  $\Phi_2$ ) couples to quarks only, and the other one (called  $\Phi_1$ ), to leptons alone. While a review of the model can be found in the literature [4], and is summarised in section 2 as well, we mention here a few salient features which affect its associated phenomenology. First of all, the scalar states dominated by  $\Phi_1$  have large branching ratios to dilepton final states [5, 6]. Secondly, the neutral pseudoscalar (A) can be rather light ( $\gtrsim 62 \text{ GeV}$ ), consistent with all current limits [7]. And thirdly, in certain regions of the parameter space, it implies substantial new contributions to the muon anomalous magnetic moment [8–10]. Although some recent estimates (largely based on observed rates for  $h \to 4\tau$  [7, 11–15]) disfavour  $m_A \leq m_h/2$  [8], this scenario is still consistent with the  $(g-2)_{\mu}$  measurement within  $3\sigma$  level over a wide range of parameter space. Therefore, this model deserves a serious attention in this context, especially in view of the persistent uncertainty in theoretical predictions of  $(g-2)_{\mu}$ .

It is thus important to closely examine the predictable signals of Type-X 2HDM at the Large Hadron Collider (LHC), particularly when the high-luminosity run takes place [16]. Though some earlier studies have partially constrained the parameter space [4], one needs to proactively devise search strategies using various final states pertaining to this particular model, where a considerable scope for improvement remains is still there.

Studies have taken place, suggesting reconstruction of A in the  $\mu^+\mu^-$  channel<sup>1</sup> [17]. It is also important to find signatures of the heavier neutral and charged scalars  $H, H^{\pm}$ . For this, the muonic channel of at least one A which results from decays of the heavier states have been made use of [18]. Although this results in apparently clean signals, rates are suppressed by the  $A \to \mu^+\mu^-$  branching ratio, thus making it difficult to rise above the  $3\sigma$ -level with an integrated luminosity of 3000 fb<sup>-1</sup>.

We go beyond these studies and consider instead  $4\tau$  signals which arise, for example, via the hard scattering channels  $pp \to HA$ ,  $H^{\pm}A$ , followed by  $H \to ZA$  and  $H^{\pm} \to W^{\pm}A$ . Each of the two A's thus produced decays dominantly to a  $\tau$  pair. The novelty of our approach lies in the following points:

- The events corresponding to charged and neutral heavy scalars can be clubbed together since their masses are constrained to be small from electroweak precision observables. Moreover, we analyse events where the Z or the W decays into jets.
- Out of the  $4\tau$  final state, we have concentrated on events where two same-sign  $\tau$ 's have one-and three-prong hadronic decays, while the remaining  $\tau$ -pair, also of the same sign, decay leptonically. In order to do so, we have utilised the claim that the  $\tau$ -induced jets can have charge identification efficiencies of 99% and 70% in the one-and three-prong channels, respectively [19]. Thus one looks for a pair of same-sign leptons as well as a pair of same-sign tau-jets. After convolution with the appropriate tau-identification efficiencies, and on using suitable event selection criteria, one thus ends up with substantial signal rates along with a rather impressive background reduction.
- In addition to the decays  $H \to ZA$ , we have included cases where the H directly decays into a  $\tau$ -pair, thus yielding events similar to those mentioned above. The additional jets arise from showering. This inclusion boosts the strength of the signal.
- We have used a recently developed dynamic radius jet algorithm [20] which is demonstrated to be as good as the anti- $k_t$  algorithm.

The paper is organised as follows. A brief outline of the Type-X 2HDM has been provided in section 2, together with the existing constraints on the parameter space. The choice of benchmarks for our analysis is thus motivated. Section 3.1 contains a full-length discussion of the proposed signal and its various backgrounds, which leads to the adopted

<sup>&</sup>lt;sup>1</sup>It should be noted that the best signal significance in this channel was predicted for  $m_A < m_h/2$ , which has subsequently been disfavored by the data in  $h \to 4\tau$  [7, 8, 11–15].

event selection strategy. The results are presented and discussed in section 3.2. We summarise and conclude in section 4.

## 2 Type-X 2HDM: parameters and constraints

As has been already mentioned, Type-X 2HDM envisions a situation where, in the Higgs flavour basis,  $\Phi_2$  has Yukawa interactions with all quarks, and  $\Phi_1$ , with leptons. This is ensured by imposing a  $\mathbb{Z}_2$  symmetry on the Yukawa interaction, under which the fields transform as

$$\Phi_1 \to -\Phi_1; \qquad \Phi_2 \to \Phi_2; \qquad (2.1)$$

$$Q_L, Q_R, L_L \to Q_L, Q_R, L_L; \qquad L_R \to -L_R, \tag{2.2}$$

where the subscripts L, R stand for left and right-chiral projections, respectively.

The scalar potential, neglecting CP-violation, is given by

$$V_{\text{scalar}} = m_{11}^2 \Phi_1^{\dagger} \Phi_1 + m_{22}^2 \Phi_2^{\dagger} \Phi_2 + \lambda_1 \left( \Phi_1^{\dagger} \Phi_1 \right)^2 + \lambda_2 \left( \Phi_2^{\dagger} \Phi_2 \right)^2 + \lambda_3 \left( \Phi_1^{\dagger} \Phi_1 \right) \left( \Phi_2^{\dagger} \Phi_2 \right) + \lambda_4 \left( \Phi_1^{\dagger} \Phi_2 \right) \left( \Phi_2^{\dagger} \Phi_1 \right) + \left\{ -m_{12}^2 \Phi_1^{\dagger} \Phi_2 + \frac{\lambda_5}{2} \left( \Phi_1^{\dagger} \Phi_2 \right)^2 + \text{h.c.} \right\}, \qquad (2.3)$$

It should be noted that the  $\mathbb{Z}_2$  is broken above by the soft term proportional to  $m_{12}^2$  which does not re-introduce flavour violation at the tree level. After the spontaneous EWSB, the two Higgs doublets acquire vacuum expectation values (vevs)  $v_1$  and  $v_2$ , which usually are reparametrize as  $v = \sqrt{v_1^2 + v_2^2}$  and  $\tan \beta = v_2/v_1$ . In terms of these parameters and the neutral scalar mixing angle  $\alpha$ , it is possible to express the physical masses of the spin-0 particles, namely h, H (the neutral scalars), A (the neutral pseudoscalar) and  $H^{\pm}$  (the charged scalars):

$$m_{H}^{2} = M^{2} s_{\alpha-\beta}^{2} + \left(\lambda_{1} c_{\alpha}^{2} c_{\beta}^{2} + \lambda_{2} s_{\alpha}^{2} s_{\beta}^{2} + \frac{\lambda_{345}}{2} s_{2\alpha} s_{2\beta}\right) v^{2}, \qquad (2.4)$$

$$m_h^2 = M^2 s_{\alpha-\beta}^2 + \left(\lambda_1 s_\alpha^2 c_\beta^2 + \lambda_2 c_\alpha^2 s_\beta^2 - \frac{\lambda_{345}}{2} s_{2\alpha} s_{2\beta}\right) v^2,$$
(2.5)

$$m_A^2 = M^2 - \lambda_5 v^2, (2.6)$$

$$m_{H^{\pm}}^2 = M^2 - \frac{\lambda_4 + \lambda_5}{2} v^2, \qquad (2.7)$$

where  $M^2 = m_{12}^2/(s_\beta c_\beta)$  and, for an angle  $\theta$ ,  $s_\theta(c_\theta)$  represents  $\sin \theta(\cos \theta)$ . Finally, once the scalar, pseudoscalar and charged scalar mass matrices are diagonalised and the Goldstone bosons are separated out, the Yukawa interactions of the various mass eigenstates are given by

$$\mathcal{L}_{\text{Yukawa}} = -\sum_{f} \frac{m_f}{v} \left( \xi_f^h \bar{f} f h + \xi_f^H \bar{f} f H - i \xi_f^A \bar{f} \gamma_5 f A \right) - \frac{\sqrt{2}}{v} \left[ V_{ud}^{\text{CKM}} \left( m_u \xi_u^A \bar{u}_R d_L + m_d \xi_d^A \bar{u}_L d_R \right) H^+ + m_\ell \xi_\ell^A \bar{\nu}_L \ell_R H^+ + \text{h.c.} \right], (2.8)$$

$\xi_u^h = \xi_d^h$	$\xi^h_\ell$	$\xi^H_u = \xi^H_d$	$\xi^H_\ell$	$\xi_u^A = -\xi_d^A$	$\xi^A_\ell$
$\cos \alpha$	$\sin lpha$	$\sin lpha$	$\cos \alpha$	1.0	
$\overline{\sin\beta}$	$-\frac{1}{\cos\beta}$	$\overline{\sin\beta}$	$\overline{\cos\beta}$	$\cot \beta$	$\tan \beta$

The case-by-case details of these couplings for various fermions are summarised in Table 1.

Table 1. Scale factors of the SM fermion couplings to the 2HDM physical scalars.

For the current analysis, we have implemented the model in the Mathematica-based package SARAH [21, 22] to generate Universal FeynRules Output (UFO) [23] and SPheno [24, 25] compatible output. The SPheno is then used to generate a spectrum with masses and couplings for a given input parameter point.

In this study, h is identified as the observed 125 GeV scalar at the LHC [26, 27]. The other CP-even physical scalar H is kept heavier than h. The well-measured masses of the gauge bosons, namely W and Z bosons, are controlled by vev (v). This fixes the value of v at 246 GeV [28]. The remaining parameters in the scalar sector are treated as free, subject to constraints from theoretical considerations and experimental measurements. The following constraints are relevant here:

**Theoretical constraints** The electroweak symmetry breaking minimum for the scalar potential corresponds to a stable vacuum, provided [29, 30]

$$\lambda_{1,2} > 0, \qquad \lambda_3 > -\sqrt{\lambda_1 \lambda_2}, \quad \text{and} \quad \lambda_3 + \lambda_4 - |\lambda_5| > -\sqrt{\lambda_1 \lambda_2}.$$

Furthermore, we restrict the model to satisfy the perturbative unitary constraints. All the quartic couplings, therefore, should satisfy  $|\lambda_i| < 4\pi$ ,  $(i = 1, 2, \dots, 6)$ , in order for the Lagrangian to be perturbative. Further, tree-level unitarity in any scalar-scalar to scalar-scalar scattering demands that the real part of each term in the partial wave decomposition of  $2 \rightarrow 2$  scattering amplitude should be smaller than 1/2. This leads to the following conditions on the  $\lambda$  parameters [2, 31, 32]:

$$a_{\pm} = \frac{3}{2} \left(\lambda_1 + \lambda_2\right) \pm \sqrt{\frac{9}{4} \left(\lambda_1 - \lambda_2\right)^2 + \left(2\lambda_3 + \lambda_4\right)^2} \le 8\pi,$$
(2.9)

$$b_{\pm} = \frac{1}{2} \left(\lambda_1 + \lambda_2\right) \pm \sqrt{\frac{1}{4} \left(\lambda_1 - \lambda_2\right)^2 + \lambda_4^2} \le 8\pi,$$
(2.10)

$$c_{\pm} = \frac{1}{2} \left(\lambda_1 + \lambda_2\right) \pm \sqrt{\frac{1}{4} \left(\lambda_1 - \lambda_2\right)^2 + \lambda_5^2} \le 8\pi,$$
(2.11)

$$e_{\pm} = \lambda_3 + 2\lambda_4 \pm 3\lambda_5 \le 8\pi, \tag{2.12}$$

$$f_{\pm} = \lambda_3 \pm \lambda_4 \le 8\pi,\tag{2.13}$$

$$g_{\pm} = \lambda_3 \pm \lambda_5 \le 8\pi,\tag{2.14}$$

where  $a_{\pm}, b_{\pm}, \dots, g_{\pm}$  are the eigenvalues of the scattering amplitude matrices involving all possible  $2 \rightarrow 2$  scalar-scalar scattering.

- Higgs properties and scalar searches In this model, the properties of the 125 GeV scalar are bound to deviate from predictions of the SM. Although the measured values of its couplings are almost consistent with the SM prediction, there is a small window in the experimental measurement where new physics can be accommodated. This, in turn, restricts the parameters of any given model. Also, searches for the additional scalars yield upper limits on their production cross section. Constraints thus arising are included in publicly available packages called HiggsSignals [33] and HiggsBounds [34, 35], which restrict the parameter space of the model in consideration.
- **Oblique electroweak parameters** The precision measurement of the electroweak observables has widely been studied at the Large Electron Positron (LEP) collider. The essence of these lies in the Peskin–Takeuchi parameters, namely S, T, and U [36, 37]. In Type-X 2HDM, the values U parameter is known to be very small. In the limit U = 0, the current measured values are  $S = -0.01 \pm 0.07$  and  $T = 0.04 \pm 0.06$  with a 92% correlation between them [28]. We used the covariance matrix in the S-T plane to calculate  $\chi^2$  after the calculation of S and T at one-loop using SPheno [24, 25] for each parameter point. The parameter points are then subject to passing the constraint at the 90% C.L.

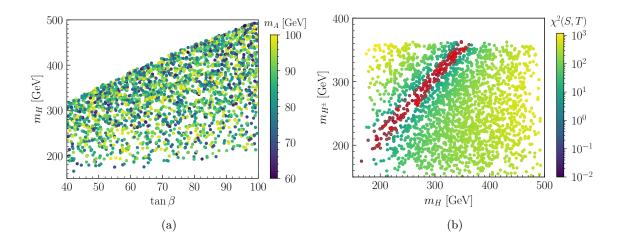


Figure 1. (a) Scatter plot of  $m_H$  vs.  $\tan \beta$  allowed by HiggsSignals [33] and HiggsBounds [34, 35]. The different colours on the points represent the variation of the  $m_A$ . The upper limits of  $m_H$  and  $m_{H^{\pm}}$  are because of the chosen range of  $m_{12}^2$  for the scan. (b) Scatter plot of  $m_H$  vs.  $m_{H^{\pm}}$  allowed by HiggsSignals and HiggsBounds. The points with red circles are allowed by the measurement of EW oblique parameter S and T parameter at 95% C.L. [28]. The colours of the points represent the value of  $\chi^2(S,T)$ .

We have performed a thorough scan of the parameters subject to the above constraints. For the scan, the six parameters, namely  $\lambda_1$ ,  $m_{12}$ ,  $m_H$ ,  $m_{H^{\pm}}$ ,  $m_A$ ,  $\tan \beta$ , some of which can be traded off with the quartic couplings in the Lagrangian given in Eq. (2.3), have been varied in the following range:

$$m_H \in (150, 500) \text{ GeV}, \quad m_{H^{\pm}} \in (150, 350) \text{ GeV}, \quad m_A \in (60, 100) \text{ GeV},$$
  
 $\tan \beta \in (40, 100), \quad m_{12}^2 \in (450, 2500) \text{ GeV}^2, \quad \text{and} \quad \lambda_1 = 0.1.$ (2.15)

In Figure 1, we show the allowed parameter points that satisfy the above constraints. The points on the  $\tan \beta$  and  $m_H$  plane in Figure 1(a) are allowed by theoretical and experimental limits. The feature of having upper limits (approximately linear in  $\tan \beta$ ) of  $m_H$  and  $m_{H^{\pm}}$  is due to the restriction of the parameter  $m_{12}^2$ . The lower limit on  $m_{12}^2$  is to avoid making various physical masses ( $m_A, m_{H^{\pm}}$ ) too small to satisfy phenomenological constraints, while the upper limit confines one to regions where the extended scalar sector lies within the LHC. The scatter plot in Figure 1(b) shows the allowed points in the  $m_{H^{\pm}}$  plane. The red circled points are after the imposition of constraints from the oblique parameters S and T. This restricts the mass splitting between H and  $H^{\pm}$  to small values.

Finally, we take into account the numerical requirements for explaining  $(g-2)_{\mu}$  which serves as a motivation for Type-X 2HDM [9, 10, 38]. Originally, a scenario with  $m_A \approx 30$ -40 GeV, consistently with all phenomenology, was found to explain the observed excess rather nicely [4]. However, the limit on  $4\tau$  searches at the LHC [7, 11–15] has subsequently brought in some constraints on the on-shell decay  $h \to AA \to 4\tau$ . Therefore, it appears more appropriate if  $m_A$  is a little above the pair-production threshold in *h*-decay. Even after respecting this constraint, one still finds [8] a substantial parameter region consistent with the latest result on  $(g-2)_{\mu}$  [9, 10, 38] at the  $3\sigma$  level. The estimate in [8] includes contributions from two-loop Bar-Zee diagrams, following Refs. [39, 40]. Our analysis is based on benchmarks within this region.

Keeping the above discussion in mind, an interesting and at the same time consistent region in the Type-X 2HDM parameter space is

$$\frac{m_h}{2} < m_A \lesssim 100 \text{ GeV}, \qquad \tan\beta > 40 \text{ GeV}, \qquad 200 \text{ GeV} \lesssim m_H \simeq m_{H^{\pm}} \lesssim 400 \text{ GeV}.$$

This prompts our four benchmark points tabulated in Table 2, for the collider analysis presented in the following sections.

	$m_A \; ({\rm GeV})$	$m_H ~({\rm GeV})$	$m_{H^{\pm}} \; (\text{GeV})$	aneta
BP1	63.1	210.7	204.0	61.8
BP2	63.2	249.0	250.2	60.0
BP3	70.2	217.0	213.5	69.8

**Table 2**. The set of benchmark points chosen for further collider studies. All three points are allowed by the theoretical and experimental constraints described above.

## 3 Collider Study

#### 3.1 Signal and Background

We consider signals arising out of the hard scattering process  $pp \to HA$  and  $pp \to H^{\pm}A$  at the 14 TeV LHC. The fact that  $m_H$  and  $m_H^{\pm}$  are constrained to be closely spaced enables us to club together these two hard scattering processes, and analyse the resulting final states with the same kinematic criteria. The dominant decay modes of H or  $H^{\pm}$  are to a massive weak boson Z or  $W^{\pm}$  whereas the pseudoscalar A predominantly decays to a pair of  $\tau^{\pm}$ leptons. The weak bosons decay hadronically. Therefore, the following signals ensue from both of the above production channels.

$$pp \to HA \to ZAA \to 4\tau + jets$$
 (3.1)

$$pp \to H^{\pm}A \to W^{\pm}AA \to 4\tau + \text{jets}$$
 (3.2)

In this way, we finally have  $2\tau^+ + 2\tau^- + 2j$  as final states after all the decays cascading from heavy scalars or light pseudoscalars. Being unstable, the  $\tau$  decays to the other two light leptons with a branching ratio at  $\approx 35\%$ . However, it has a higher branching ratio of  $\approx 65\%$ , to jets via hadronic decay modes. These jets formed out of the hadronic decays of  $\tau$  leptons are usually distinct from light QCD jets due to their low multiplicity in terms of their constituents and therefore can be tagged as  $\tau$  jets. These jets, usually written as  $\tau_h$ , have almost 60% tagging efficiency with a very small ( $\approx 0.5\%$ ) mistagging rate [41] defined as the fraction at which the other jets, falsely, are being tagged as  $\tau_h$ . Even with this relatively high efficiency and really small mistagging rate, the signal in the said channel will tend to be swamped by the QCD background, especially in the regions of the  $\tau$ -jets having  $p_T$  around 10-50 GeV.

We, therefore, propose a subset of the  $4\tau$  final state, in which SM backgrounds can be managed better. In order to do so, we make use of the leptonic decay modes of two of the four  $\tau$ 's. Although the branching ratio in this channel is modest, the cleanliness of the lepton detection compensates for its low branching ratio. More precisely, we look for those events where the two leptons for  $\tau$ -decays are of the same signs. At the same time, two  $\tau$ -jets of the same sign are tagged, thanks to the high  $\tau$ -jets charge identification efficiencies in the one-and three-prong channels, as already mentioned [19]. Thus the final state we look at is  $(2\ell^{\pm} + 2\tau_h^{\mp} + \text{jets})$ . A representative Feynman diagram of our signal cascading all the way down to the final signal is illustrated in Figure 2(a). The SM backgrounds are substantially reduced on demanding the same charges for the  $\tau$ -jet pair and at the same time for the lepton-pair.

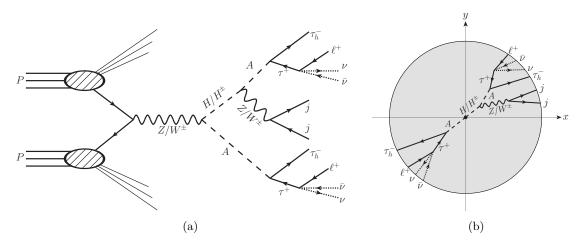


Figure 2. (a) Representative Feynman diagram for the signal process  $pp \to HA$  and  $pp \to H^{\pm}A$  along with the final states after the subsequent cascade decays. (b) Representative schematic diagram of different objects projected in the x-y plane of the collision.

The main backgrounds considered in this analysis are

$$pp \to VV + \text{jets}$$

$$\hookrightarrow 2\tau^{\pm} + 2\tau^{\mp} + \text{jets}$$

$$\hookrightarrow \tau^{+}\tau^{-}\ell^{\pm}\nu_{\ell} + \text{jets},$$
(3.3)

$$pp \to t\bar{t},$$
 (3.4)

$$pp \to t\bar{t}V,$$
 (3.5)

$$pp \to \tau^+ \tau^- + \text{jets.}$$
 (3.6)

The primary background for the signal comes from VV+jets, where  $V = \gamma^*, Z, W^{\pm}$ . In the case of both of the vector bosons being  $\gamma^*$  and Z, it can directly produce  $2\tau^{\pm}+2\tau^{\mp}+j$ ets, and thereby end up becoming an irreducible background. On the other hand, if one vector boson is  $W^{\pm}$ , which decays to leptons and the other V being Z or  $\gamma^*$  decays to  $\tau^{\pm}$  pairs, it can also give rise to two same-sign leptons. In that case, one lepton comes from a W boson and the other comes from a  $\tau$ . Two same-sign  $\tau$ s do not come directly. However, a QCD jet mistagged as a  $\tau_h$  gives rise to two same-sign  $\tau_h$ s in an event. In our study, we have generated the VV+jets background events in the two above-mentioned scenarios explicitly, i.e.  $pp \to 4\tau$ +jets and  $pp \to 2\tau + W$ +jets. Another set of important background channels turns out to be  $t\bar{t}$  and  $t\bar{t}V$  because of their large cross sections. One of the same-sign leptons appears from the semileptonic decay of B meson and the other appears directly from the  $W^{\pm}$  decays.

For the backgrounds, the parton-level events were generated at the leading order (LO) in QCD and QED coupling. Then an appropriate k-factor has been multiplied with the cross section in each of the backgrounds to make up for the correction at the next-to-leading-order (NLO) for  $t\bar{t}V$  background, and at the next-to-next-to-leading-order (NNLO)

for VV+jets and  $t\bar{t}$  backgrounds. The k-factors are 1.38, 1.57, 1.60, and 2.01, 1.72 for  $t\bar{t}Z$  [42],  $t\bar{t}W$  [43],  $t\bar{t}$  [44],  $\tau^+\tau^-W$ +jets [45], and  $2\tau^\pm + 2\tau^\mp$ +jets [46], respectively.

Before entering into further discussion on the background reduction strategy, we outline our tools and analysis procedure. The parton-level signal and the background events have been generated using Madgraph5 [47]. These parton-level events have then been showered and hadronized by the Pythia8 [48] event generator. We used the fast detector simulator Delphes [49] for the simulation of detector effects. We employed two separate algorithms for the formation of jets from the delphes eflow output<sup>2</sup>: (a) standard anti- $k_t$  algorithm (AK) [50] with radius 0.5, and (b) dynamic radius anti- $k_t$  (DR-AK) algorithm [20] recently developed by some of us with an initial radius 0.4. For the tagging of  $\tau$ -jets, we used the delphes  $\tau$ -tagger with efficiency 0.6 and misidentification efficiency 0.01.

Since the signal is primarily coming from the cascade decay of two particles with masses in the range 60-200 GeV produced in hard scattering, the two same-sign leptons, as well as the two same-sign  $\tau_h$ 's, tend to have large separations in the azimuthal plane as illustrated schematically in Figure 2(b). This is exhibited in Figures 3(a) and 3(b) via the distribution of  $\Delta\phi(\ell_1, \ell_2)$ , where  $\ell_1$  and  $\ell_2$  are the  $p_T$ -wise leading and subleading leptons, respectively. For both cases, the signals have peaks at  $\Delta\phi = \pi$  representative of the mentioned feature for the signal. The combined background is more of a uniform distribution in this variable. A similar feature is seen in Figures 3(c) and 3(d) for the  $\Delta\phi$  between the two same-sign  $\tau$ -jets. Another important variable  $H_T$ , defined as

$$H_T = \sum_{i \in \text{visible}} \left| \vec{p}_T^{\ i} \right|, \tag{3.7}$$

is particularly useful in discriminating signals from the background. The distribution of this variable is plotted in Figures 3(e) and 3(f). In both AK and DR-AK cases, we can see that the background tends to have higher  $H_T$  compared to that of the signals. So, overall, a lower cut on the  $\Delta \phi$  between the two same-sign leptons or the two same-sign  $\tau$ -jets and an upper cut on the variable  $H_T$  are useful in separating signals from the backgrounds.

#### **3.2** Result and Discussions

We are now ready to present signal vs. background analyses. For the current study, we performed cut-based analyses with an integrated luminosity of  $\mathcal{L} = 3000 \text{ fb}^{-1}$ . We employed the following set of kinematic acceptance cuts on the delphes-generated same-sign leptons, same-sign  $\tau$ -jets, and QCD jets.

Acceptance Cuts: 
$$\begin{cases} p_T^{\ell_1} > 20 \text{ GeV}, \quad p_T^{\ell_2} > 15 \text{ GeV}, \quad |\eta_\ell| < 2.5, \\ p_T^{j} > 30 \text{ GeV}, \quad p_T^{\tau_h} > 30 \text{ GeV}, \quad |\eta_{j,\tau_h}| < 4.7, \\ N_{\ell^{\pm}} = 2, \quad N_{\tau_h^{\pm}} = 2, \quad N_j \ge 2, \quad \Delta R(\tau_h, \tau_h) > 0.6. \end{cases}$$
(3.8)

As mentioned previously, we tried two different methods, namely AK and DR-AK algorithms, to cluster the jets from the delphes eflow outputs. These two algorithms show very similar distributions for the signal and for the backgrounds as shown in Figure 3.

 $<sup>^2 \</sup>rm Operationally, the delphes-implemented <math display="inline">\tt eflow$  outputs are closer to Particle Flow output at the CMS [49].

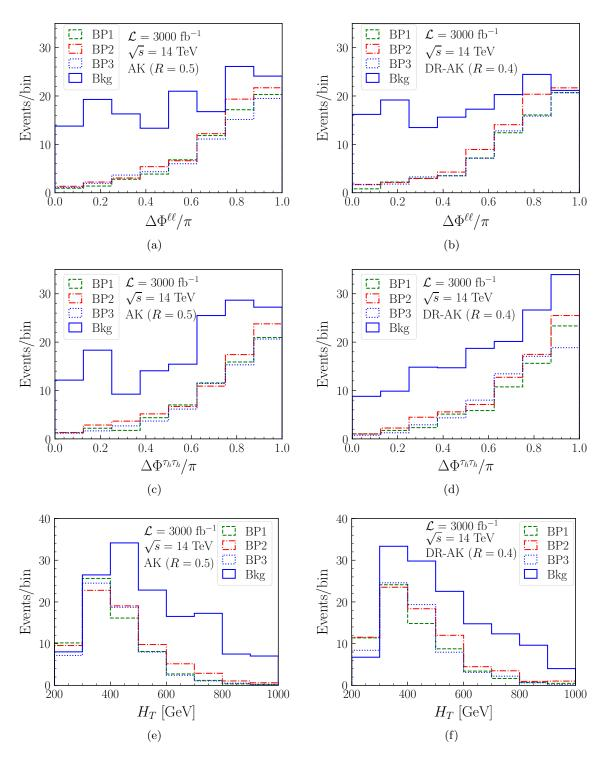


Figure 3. Distribution in different event variables for signals and backgrounds. The left column is the distribution when the jets are clustered using anti- $k_t$  algorithm with radius R = 0.5. The right column is for the dynamic radius anti- $k_t$  algorithm with initial radius R = 0.4.

We have applied lower cuts (as selection cuts) on the  $\Delta\phi$  between the two same-sign leptons and between the two same-sign  $\tau$ -jets. In Table 3, we list the details of the cuts and the number of events accepted after the specified cuts for the three benchmark signals and for the backgrounds. As expected from the distribution in  $\Delta\phi$  (shown in Figure 3), the background is reduced by a factor of two whereas the signals are reduced only by 20 %. Additionally, the cut on the variable  $H_T$  further reduces the total background by another factor of two with less than 10 % reduction in the signals.

	Number of events at $\mathcal{L} = 3000 \text{ fb}^{-1}$ at $\sqrt{s} = 14 \text{ TeV LHC}$						/ LHC	
Cuts	BP1		BP2		BP3		Backgrounds	
	AK	DR-AK	AK	DR-AK	AK	DR-AK	AK	DR-AK
Acceptance (Eq. 3.8)	65	66	62	66	72	76	138	137
$\Delta \phi(\ell_1, \ell_2) \ge 1.5$	57	56	53	57	60	66	82	78
$\Delta\phi(\tau_1,\tau_2) \ge 1.0$	53	53	49	54	55	61	68	66
$H_T \le 500$	43	41	40	43	40	44	34	37

**Table 3.** The cut-flow table for the  $2\ell^{\pm} + 2\tau^{\mp}$ +jets channel. The number of events after the specified cuts are shown for standard anti- $k_t$  (AK) with radius R = 0.5, and dynamic radius anti- $k_t$  (DR-AK) algorithm with initial radius R = 0.4 for the signals and backgrounds.

The collider experiments, in general, are susceptible to systematics uncertainty. In the HL-LHC also, we expect a certain amount of uncertainty. We, therefore, choose to present the signal significance with systematic uncertainties

$$\mathfrak{S} = \sqrt{2} \left[ (S+B) \ln \left( 1 + \frac{S}{B+\epsilon^2 B(S+B)} \right) - \epsilon^{-2} \ln \left( 1 + \frac{\epsilon^2 S}{1+\epsilon^2 B} \right) \right]^{\frac{1}{2}}, \qquad (3.9)$$

where B(S) are the number of background (signal) events after the selection cuts at a given luminosity and  $\epsilon$  is the overall systematic uncertainty fraction. We tabulate the signal significance for the three benchmark points in Table 4 for four selected systematic uncertainties (5%, 10%, 15%, 20%). The expected signal significance for all the benchmark points is quite good. For all the benchmark points, the significances are approximately  $5\sigma$  with 10% systematics and are well above  $3\sigma$  even with 20% systematics, which is moderately high according to the current run of the LHC. The two methods, namely the fixed radius and the dynamic radius anti- $k_t$  algorithm, of forming jets yield almost similar results indicative of the performance of the DR-AK algorithm at per with the traditional AK algorithms.

While the AK algorithm has been in use for quite some time, the DR-AK scheme [20], recently developed by us, has been profitably used in other contexts, especially when the physical origin of jets of differing radii are to be distinguished. As can be seen from Figure 3 and Tables 3 and 4, the new algorithm is competitive and in fact performs better in some kinematic regions.

The result presented here is for 3000 fb<sup>-1</sup> integrated luminosity, for which the signal significance often rises to the discovery level in the  $2\ell^{\pm} + 2\tau^{\mp}$ +jets channel. However

	Significance $(\mathfrak{S})$						
Systematics	BP1		BP2		BP3		
	AK	DR-AK	AK	DR-AK	AK	DR-AK	
5%	6.0	5.5	5.6	5.7	5.6	5.8	
10%	5.2	4.8	4.9	4.9	4.9	5.0	
15%	4.5	4.0	4.1	4.2	4.2	4.2	
20%	3.8	3.4	3.5	3.5	3.5	3.6	

**Table 4.** The signal significances at the  $\sqrt{s} = 14$  TeV LHC at  $\mathcal{L} = 3000$  fb<sup>-1</sup>, for different levels of systematics. The significances are shown for standard anti- $k_t$  (AK) with radius R = 0.5, and dynamic radius anti- $k_t$  (DR-AK) algorithm with initial radius R = 0.4 for the signals and backgrounds.

because of its clean nature, the signal starts having significance exceeding  $3\sigma$  even at 1000 fb<sup>-1</sup>, provided the systematics can be brought under sufficient control (within 10%). This is indeed a possibility in the CMS phase-2 detector at the HL-LHC with the improved detector sensitivity in the CMS detectors [51]. Furthermore, with the improved  $\tau$ -tagging efficiency due to the incorporation of an online L1 tracker trigger [52] at the CMS, finding the signal in our proposed channel can indeed be of high significance.

#### 4 Summary and Conclusion

Type-X 2HDM is a phenomenologically well-motivated BSM scenario. We have performed a scan over the parameter space of this model, taking into account the constraints coming from the theoretical consistency, measurement of the electroweak oblique parameter at the LEP, and various scalar searches at the LHC. The scalar searches at the LHC constrain the mass of the CP-odd scalar  $(m_A)$  to be above  $m_h/2$  primarily because of the nonobservation of any significant anomaly in the  $h \to 4\tau$  channel. On the other hand, the electroweak oblique parameter measurements prefer a region where  $m_H \simeq m_{H^{\pm}}$ . The anomalous magnetic moment of the muon prefers low  $m_A$  and relatively high tan  $\beta$  regions.

We have chosen three benchmark points consistent with the constraints discussed above to examine clean collider signatures in the channel having two same-sign leptons, two samesign  $\tau$ -jets, and at least two jets at the HL-LHC. With the fixed-radius anti- $k_t$  algorithm, we achieve approximately  $5\sigma$  signal significance with moderate systematics of 10 % at 3000 fb<sup>-1</sup> integrated luminosity. A conservative scenario with 20 % systematics is also able to yield more than  $3\sigma$  signal significance. We have parallelly performed the analysis using recently proposed dynamic radius jet clustering algorithm, which produces similar results as the traditional anti- $k_t$  algorithm and thereby establishing the validity of the proposed algorithm. We further note that the signal is likely to appear even with 1000 fb<sup>-1</sup> luminosity at the CMS phase-2 detector with the projected improved sensitivity in the tracker and enhanced efficiency in the  $\tau$ -tagging [51, 52].

#### Acknowledgements

The authors thank Atri Dey for useful discussions. The authors acknowledge the support of the Kepler Computing facility maintained by the Department of Physical Sciences, IISER Kolkata for various computation needs. S.S. thanks the Council of Scientific & Industrial Research (CSIR), Government of India for financial support.

## References

- G.C. Branco, P.M. Ferreira, L. Lavoura, M.N. Rebelo, M. Sher and J.P. Silva, Theory and phenomenology of two-Higgs-doublet models, Phys. Rept. 516 (2012) 1 [1106.0034].
- [2] L. Wang, J.M. Yang and Y. Zhang, Two-Higgs-doublet models in light of current experiments: a brief review, Commun. Theor. Phys. 74 (2022) 097202 [2203.07244].
- [3] G. Bhattacharyya and D. Das, Scalar sector of two-Higgs-doublet models: A minireview, Pramana 87 (2016) 40 [1507.06424].
- [4] A. Jueid, J. Kim, S. Lee and J. Song, Type-X two-Higgs-doublet model in light of the muon g-2: Confronting Higgs boson and collider data, Phys. Rev. D 104 (2021) 095008
   [2104.10175].
- [5] S. Kanemura, K. Tsumura and H. Yokoya, Multi-tau-lepton signatures at the LHC in the two Higgs doublet model, Phys. Rev. D 85 (2012) 095001 [1111.6089].
- [6] S. Kanemura, K. Tsumura, K. Yagyu and H. Yokoya, Fingerprinting nonminimal Higgs sectors, Phys. Rev. D 90 (2014) 075001 [1406.3294].
- [7] CMS collaboration, Search for an exotic decay of the Higgs boson to a pair of light pseudoscalars in the final state of two muons and two τ leptons in proton-proton collisions at √s = 13 TeV, JHEP 11 (2018) 018 [1805.04865].
- [8] A. Dey, J. Lahiri and B. Mukhopadhyaya, Muon g-2 and a type-X two-Higgs-doublet scenario: Some studies in high-scale validity, Phys. Rev. D 106 (2022) 055023 [2106.01449].
- [9] MUON G-2 collaboration, Measurement of the Positive Muon Anomalous Magnetic Moment to 0.46 ppm, Phys. Rev. Lett. 126 (2021) 141801 [2104.03281].
- [10] MUON G-2 collaboration, Measurement of the anomalous precession frequency of the muon in the Fermilab Muon g - 2 Experiment, Phys. Rev. D 103 (2021) 072002 [2104.03247].
- [11] ATLAS collaboration, Search for Higgs boson decays into a pair of light bosons in the  $bb\mu\mu$  final state in pp collision at  $\sqrt{s} = 13$  TeV with the ATLAS detector, Phys. Lett. B **790** (2019) 1 [1807.00539].
- [12] ATLAS collaboration, Search for the Higgs boson produced in association with a vector boson and decaying into two spin-zero particles in the  $H \rightarrow aa \rightarrow 4b$  channel in pp collisions at  $\sqrt{s} = 13$  TeV with the ATLAS detector, JHEP **10** (2018) 031 [1806.07355].
- [13] CMS collaboration, Search for an exotic decay of the Higgs boson to a pair of light pseudoscalars in the final state with two muons and two b quarks in pp collisions at 13 TeV, Phys. Lett. B 795 (2019) 398 [1812.06359].
- [14] CMS collaboration, Search for an exotic decay of the Higgs boson to a pair of light pseudoscalars in the final state with two b quarks and two  $\tau$  leptons in proton-proton collisions at  $\sqrt{s} = 13$  TeV, Phys. Lett. B **785** (2018) 462 [1805.10191].

- [15] CMS collaboration, Search for light pseudoscalar boson pairs produced from decays of the 125 GeV Higgs boson in final states with two muons and two nearby tracks in pp collisions at  $\sqrt{s} = 13$  TeV, Phys. Lett. B 800 (2020) 135087 [1907.07235].
- [16] R. Tomás et al., Operational scenario of first high luminosity LHC run, JACoW IPAC2022 (2022) 1846.
- [17] E.J. Chun, S. Dwivedi, T. Mondal and B. Mukhopadhyaya, Reconstructing a light pseudoscalar in the Type-X Two Higgs Doublet Model, Phys. Lett. B 774 (2017) 20 [1707.07928].
- [18] E.J. Chun, S. Dwivedi, T. Mondal, B. Mukhopadhyaya and S.K. Rai, Reconstructing heavy Higgs boson masses in a type X two-Higgs-doublet model with a light pseudoscalar particle, Phys. Rev. D 98 (2018) 075008 [1807.05379].
- [19] CMS collaboration, Identification of hadronic tau lepton decays using a deep neural network, JINST 17 (2022) P07023 [2201.08458].
- [20] B. Mukhopadhyaya, T. Samui and R.K. Singh, Dynamic radius jet clustering algorithm, JHEP 04 (2023) 019 [2301.13074].
- [21] F. Staub, *SARAH*, 0806.0538.
- [22] F. Staub, SARAH 4 : A tool for (not only SUSY) model builders, Comput. Phys. Commun. 185 (2014) 1773 [1309.7223].
- [23] C. Degrande, C. Duhr, B. Fuks, D. Grellscheid, O. Mattelaer and T. Reiter, UFO The Universal FeynRules Output, Comput. Phys. Commun. 183 (2012) 1201 [1108.2040].
- [24] W. Porod, SPheno, a program for calculating supersymmetric spectra, SUSY particle decays and SUSY particle production at e+ e- colliders, Comput. Phys. Commun. 153 (2003) 275 [hep-ph/0301101].
- [25] W. Porod and F. Staub, SPheno 3.1: Extensions including flavour, CP-phases and models beyond the MSSM, Comput. Phys. Commun. 183 (2012) 2458 [1104.1573].
- [26] ATLAS collaboration, Observation of a new particle in the search for the Standard Model Higgs boson with the ATLAS detector at the LHC, Phys. Lett. B **716** (2012) 1 [1207.7214].
- [27] CMS collaboration, Observation of a New Boson at a Mass of 125 GeV with the CMS Experiment at the LHC, Phys. Lett. B 716 (2012) 30 [1207.7235].
- [28] PARTICLE DATA GROUP collaboration, *Review of Particle Physics*, *PTEP* **2022** (2022) 083C01.
- [29] I.P. Ivanov, Minkowski space structure of the higgs potential in the two-higgs-doublet model, Phys. Rev. D 75 (2007) 035001.
- [30] A. Barroso, P.M. Ferreira, I.P. Ivanov and R. Santos, Metastability bounds on the two Higgs doublet model, Journal of High Energy Physics 2013 (2013) 45 [1303.5098].
- [31] B.W. Lee, C. Quigg and H.B. Thacker, The Strength of Weak Interactions at Very High-Energies and the Higgs Boson Mass, Phys. Rev. Lett. 38 (1977) 883.
- [32] A. Arhrib, Unitarity constraints on scalar parameters of the Standard and Two Higgs Doublets Model, arXiv e-prints (2000) hep [hep-ph/0012353].
- [33] P. Bechtle, S. Heinemeyer, T. Klingl, T. Stefaniak, G. Weiglein and J. Wittbrodt, HiggsSignals-2: Probing new physics with precision Higgs measurements in the LHC 13 TeV era, Eur. Phys. J. C 81 (2021) 145 [2012.09197].

- [34] P. Bechtle, D. Dercks, S. Heinemeyer, T. Klingl, T. Stefaniak, G. Weiglein et al., *HiggsBounds-5: Testing Higgs Sectors in the LHC 13 TeV Era*, *Eur. Phys. J. C* 80 (2020) 1211 [2006.06007].
- [35] H. Bahl, T. Biekötter, S. Heinemeyer, C. Li, S. Paasch, G. Weiglein et al., *HiggsTools: BSM scalar phenomenology with new versions of HiggsBounds and HiggsSignals*, 2210.09332.
- [36] M.E. Peskin and T. Takeuchi, A New constraint on a strongly interacting Higgs sector, Phys. Rev. Lett. 65 (1990) 964.
- [37] M.E. Peskin and T. Takeuchi, Estimation of oblique electroweak corrections, Phys. Rev. D 46 (1992) 381.
- [38] MUON G-2 collaboration, Final Report of the Muon E821 Anomalous Magnetic Moment Measurement at BNL, Phys. Rev. D 73 (2006) 072003 [hep-ex/0602035].
- [39] F.S. Queiroz and W. Shepherd, New Physics Contributions to the Muon Anomalous Magnetic Moment: A Numerical Code, Phys. Rev. D 89 (2014) 095024 [1403.2309].
- [40] V. Ilisie, New Barr-Zee contributions to  $(\mathbf{g} \mathbf{2})_{\mu}$  in two-Higgs-doublet models, JHEP 04 (2015) 077 [1502.04199].
- [41] CMS collaboration, Performance of reconstruction and identification of  $\tau$  leptons decaying to hadrons and  $\nu_{\tau}$  in pp collisions at  $\sqrt{s} = 13$  TeV, JINST **13** (2018) P10005 [1809.02816].
- [42] A. Kardos, Z. Trocsanyi and C. Papadopoulos, *Top quark pair production in association with a Z-boson at NLO accuracy*, *Phys. Rev. D* **85** (2012) 054015 [1111.0610].
- [43] S. von Buddenbrock, R. Ruiz and B. Mellado, Anatomy of inclusive ttW production at hadron colliders, Phys. Lett. B 811 (2020) 135964 [2009.00032].
- [44] M. Czakon, P. Fiedler and A. Mitov, Total Top-Quark Pair-Production Cross Section at Hadron Colliders Through  $O(\alpha_S^4)$ , Phys. Rev. Lett. **110** (2013) 252004 [1303.6254].
- [45] M. Grazzini, S. Kallweit, D. Rathlev and M. Wiesemann, W<sup>±</sup>Z production at hadron colliders in NNLO QCD, Phys. Lett. B 761 (2016) 179 [1604.08576].
- [46] F. Cascioli, T. Gehrmann, M. Grazzini, S. Kallweit, P. Maierhöfer, A. von Manteuffel et al., ZZ production at hadron colliders in NNLO QCD, Phys. Lett. B 735 (2014) 311 [1405.2219].
- [47] J. Alwall, R. Frederix, S. Frixione, V. Hirschi, F. Maltoni, O. Mattelaer et al., The automated computation of tree-level and next-to-leading order differential cross sections, and their matching to parton shower simulations, JHEP 07 (2014) 079 [1405.0301].
- [48] T. Sjöstrand, S. Ask, J.R. Christiansen, R. Corke, N. Desai, P. Ilten et al., An introduction to PYTHIA 8.2, Comput. Phys. Commun. 191 (2015) 159 [1410.3012].
- [49] DELPHES 3 collaboration, DELPHES 3, A modular framework for fast simulation of a generic collider experiment, JHEP 02 (2014) 057 [1307.6346].
- [50] M. Cacciari, G.P. Salam and G. Soyez, The anti- $k_t$  jet clustering algorithm, JHEP **04** (2008) 063 [0802.1189].
- [51] D. Contardo, M. Klute, J. Mans, L. Silvestris and J. Butler, *Technical Proposal for the Phase-II Upgrade of the CMS Detector*, Tech. Rep. (Geneva, 2015).
- [52] The Phase-2 Upgrade of the CMS Level-1 Trigger, Tech. Rep. (CERN, Geneva, 2020).