CommonScenes: Generating Commonsense 3D Indoor Scenes with Scene Graph Diffusion

Guangyao Zhai 1,2* Evin Pınar Örnek 1,2* Shun-Cheng Wu 1 Yan Di 1† Federico Tombari 1,3 Nassir Navab 1,2 Benjamin Busam 1,2

{guangyao.zhai,evin.oernek,yan.di}@tum.de

¹Technical University of Munich ²Munich Center for Machine Learning ³Google

https://sites.google.com/view/commonscenes

Abstract

Controllable scene synthesis aims to create interactive environments for numerous industrial use cases. Scene graphs provide a highly suitable interface to facilitate these applications by abstracting the scene context in a compact manner. Existing methods, reliant on retrieval from extensive databases or pre-trained shape embeddings, often overlook scene-object and object-object relationships, leading to inconsistent results due to their limited generation capacity. To address this issue, we present CommonScenes, a fully generative model that converts scene graphs into corresponding controllable 3D scenes, which are semantically realistic and conform to commonsense. Our pipeline consists of two branches, one predicting the overall scene layout via a variational auto-encoder and the other generating compatible shapes via latent diffusion, capturing global scene-object and local inter-object relationships in the scene graph while preserving shape diversity. The generated scenes can be manipulated by editing the input scene graph and sampling the noise in the diffusion model. Due to the lack of a scene graph dataset offering highquality object-level meshes with relations, we also construct SG-FRONT, enriching the off-the-shelf indoor dataset 3D-FRONT with additional scene graph labels. Extensive experiments are conducted on SG-FRONT, where *CommonScenes* shows clear advantages over other methods regarding generation consistency, quality, and diversity. Codes and the dataset are available on the website.

1 Introduction

Controllable Scene Synthesis (CSS) refers to the process of generating or synthesizing scenes in a way that allows for specific entities of the scene to be controlled or manipulated. Existing methods operate on images [65] or 3D scenes [36] varying by controlling mechanisms from input scene graphs [26] or text prompts [5]. Along with the development of deep learning techniques, CSS demonstrates great potential in applications like the film and video game industry [8], augmented and virtual reality [68], and robotics [75, 71]. For these applications, scene graphs provide a powerful tool to abstract scene content, including scene context and object relationships.

This paper investigates scene graph-based CSS for generating coherent 3D scenes characterized by layouts and object shapes consistent with the input scene graph. To achieve this goal, recent methods propose two lines of solutions. The first line of works optimizes scene layouts [37] and retrieves objects [17] from a given database (see Figure 1 (a)). Such retrieval-based approaches are

^{*}The first two authors contributed equally. †Corresponding author.

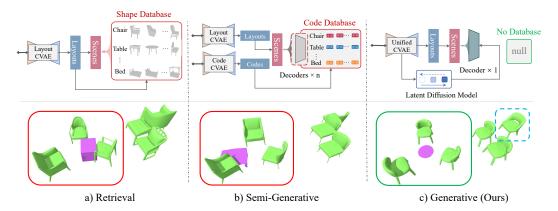


Figure 1: Architecture Comparison (Upper Row): Compared with previous methods, our fully generative model requires neither databases nor multiple category-level decoders. **Performance Comparison (Bottom Row):** We demonstrate the effectiveness of encapsulating scene-object and object-object relationships. The semantic information from the scene graph is 'a table is surrounded by three chairs'. As highlighted in the rounded rectangles, through the scene-object relationship, our network outperforms other methods by generating a round table and three evenly distributed chairs. Through the object-object relationship, the three chairs are consistent in style. Moreover, our method still preserves the object diversity (blue dashed rectangle).

inherently sub-optimal [59] in generation quality due to performance limitations through the size of the database. The second solution, e.g., Graph-to-3D [13], regresses both the layout and shape of the objects for synthesis. However, the shape generation relies on pre-trained shape codes from category-wise auto-decoders, e.g., DeepSDF [44]. This semi-generative design (Figure 1 (b)) results in reduced shape diversity in the generated outputs. To enhance generation diversity without relying on vast databases, one possible solution is to concurrently predict scene layouts and generate object shapes with text-driven 3D diffusion models[9, 34], where the textual information is obtained from input scene graphs. Yet, in our experiments, we observe that such an intuitive algorithm works poorly since it does not exploit global and local relationship cues among objects encompassed by the graph.

In this work, our approach CommonScenes exploits global and local scene-object relationships and demonstrates that a fully generative approach can effectively encapsulate and generate plausible 3D scenes without prior databases. Given a scene graph, during training, we first enhance it with pretrained visual-language model features, e.g., CLIP [48], and bounding box embeddings, incorporating coarse local inter-object relationships into the feature of each node. Then, we leverage a triplet-GCN [37] based framework to propagate information among objects, learning layouts through global cues and fine local inter-object relationships, which condition the diffusion process [49] to model the shape distribution as well. During inference, each node in the scene graph is enriched with the learned local-to-global context and sequentially fed into the latent diffusion model for each shape generation. Figure 1 (c) illustrates that our method effectively leverages relationship encoding to generate commonsense scenes, i.e., arranged plausibly and realistically, exhibiting scene-level consistency while preserving object shape diversity. Furthermore, to facilitate the benchmarking of CSS, we curate a novel indoor scene graph dataset, SG-FRONT, upon a synthetic dataset 3D-FRONT [19], since no existing indoor scene graph datasets provide high-quality meshes. SG-FRONT comprises around 45K 3D samples with annotated semantic and instance segmentation labels and a corresponding scene graph describing each scene.

Our contributions can be summarized into three points. **First**, we present *CommonScenes*, a fully generative model that converts scene graphs into corresponding 3D scenes using a diffusion model. It can be intuitively manipulated through graph editing. **Second**, *CommonScenes* concurrently models scene layout and shape distribution. It thereby encapsulates both global inter-object relationships and local shape cues. **Third**, we contribute *SG-FRONT*, a synthetic indoor dataset extending 3D-FRONT by scene graphs, thereby contributing graph-conditional scene generation benchmarks.

2 Related Work

Scene Graph Scene graphs provide a rich symbolic and semantic representation of the scene using nodes and relationships [27]. They are useful in many 2D-related topics such as image

generation [26, 70], image manipulation [13], caption generation [33], visual question answering [57], and camera localization [29]. Quickly after this progress, they are used in following areas: 3D scene understanding [62, 1, 67, 31], dynamic modeling [51], robotic grounding [24, 52, 71], spatio-temporal 4D [78, 32, 77], and controllable scene synthesis [35, 76, 63, 43, 14].

Indoor 3D Scene Synthesis Controllable scene synthesis is extensively explored in the computer graphics community, varying from text-based scene generation [21] to segmentation map [45] or spatial layout-based image-to-image translation tasks [74]. Likewise in 3D, several methods generated scenes from images [58, 41, 2, 72, 15, 42, 40], text [38], probabilistic grammars [4, 25, 12, 47], layouts [28, 56], in an autoregressive manner [46, 66], or through learning deep priors [64]. Another line of work closer to ours is based on graph conditioning [35, 76, 63, 43]. Luo et al. [37] proposed a generative scene synthesis through variational modeling coupled with differentiable rendering. However, their method relies on shape retrieval, which depends on an existing database. Graphto-3D [14] proposes a joint approach to learn both scene layout and shapes with a scene graph condition. Nevertheless, their object generation relies on a pre-trained shape decoder, limiting the generalizability. Unlike previous work, our method generates 3D scenes with the condition over a scene graph, which is trained end-to-end along with content awareness, resulting in higher variety and coherency.

Denoising Diffusion Models A diffusion probabilistic model is a trained Markov chain that generates samples matching data by reversing a process that gradually adds noise until the signal vanishes [54]. Diffusion models have quickly gained popularity due to their unbounded, realistic, and flexible generation capacity [23, 55, 39, 30, 49, 16]. However, studies have identified that the diffusion models lack compositional understanding of the input text [53]. Several advancements have been introduced to address these limitations. Techniques such as the introduction of generalizable conditioning and instruction mechanisms have emerged [5, 73]. Moreover, optimizing attention channels during testing has also been explored [7, 18]. Recently, a latent diffusion model using a Signed Distance Field (SDF) to represent 3D shapes was proposed contemporaneously at multiple works [9, 34], which can be conditioned on a text or a single view image. For the contextual generation conditioned on scene graphs, methods have converted triplets into the text to condition the model [18, 70], where Yang et al. [70] proposed a graph conditional image generation based on masked contrastive graph training. To the best of our knowledge, we are the first to leverage both areas of scene graph and latent diffusion for end-to-end 3D scene generation.

3 Preliminaries

Scene Graph A scene graph, represented as $\mathcal{G}=(\mathcal{V},\mathcal{E})$, is a structured representation of a visual scene where $\mathcal{V}=\{v_i\mid i\in\{1,\dots,N\}\}$ denotes the set of vertices (object nodes) and $\mathcal{E}=\{e_{i\to j}\mid i,j\in\{1,\dots,N\},i\neq j\}$ represents the set of directed edge from node v_i to v_j . Each vertex v_i is categorized through an object class $c_i^{node}\in\mathcal{C}^{node}$, where \mathcal{C}^{node} denotes the set of object classes. The directed edges in \mathcal{E} capture the relationships between objects in terms of both semantic and geometric information. Each edge $e_{i\to j}$ has a predicate class $c_{i\to j}^{edge}\in\mathcal{C}^{edge}$, where \mathcal{C}^{edge} denotes the set of edge predicates. These relationships can incorporate various aspects, such as spatial locations (e.g., left/right, close by) or object properties (bigger/smaller). To facilitate subsequent processing and analysis, each node v_i and edge $e_{i\to j}$ are typically transformed into learnable vectors o_i and $\tau_{i\to j}$, respectively, through embedding layers, as shown in Figure 2.A.

Conditional Latent Diffusion Model Diffusion models learn a target distribution by reversing a progressive noise diffusion process modeled by a fixed Markov Chain of length T [23, 55]. Fundamentally, given a sample \mathbf{x}_t from the latent space, gradual Gaussian Noise is added with a predefined scheduler $\mathbf{x}_t, t \in \{1, \dots, T\}$ [23]. Then, the denoiser ε_θ , typically a UNet [50], is trained to recover denoising from those samples. The recently introduced Latent Diffusion Models (LDMs) [49] reduce the computational requirements by learning this distribution in a latent space established by a pre-trained VQ-VAE [60] instead of directly processing the full-size input. The popular usage of LDM is conditional LDM, which allows the generation to obey the input cue \mathbf{c}_i [49]. The training objective can be simplified to

$$\mathcal{L}_{LDM} = \mathbb{E}_{\mathbf{x}, \varepsilon \sim \mathcal{N}(0,1), t} \left[||\varepsilon - \varepsilon_{\theta}(\mathbf{x}_{t}, t, \mathbf{c}_{i})||_{2}^{2} \right], \tag{1}$$

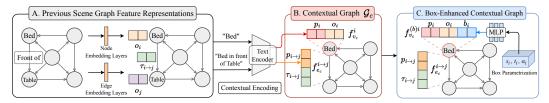


Figure 2: Scene Graph Evolution. Take the features of two nodes $Bed(o_i)$, $Table(o_j)$ and the linked edge $In\ front\ of\ (\tau_{i\to j})$ as an example, where $(o_i,o_j),\tau_{i\to j}$ are embedded learnable node features and the edge feature, respectively. We enhance the node and edge features with CLIP feature $p_i,p_{i\to j}$ to obtain B. $Contextual\ Graph$. Then, we parameterize the ground truth bounding box b_i to the node to further build C. Box-Enhanced $Contextual\ Graph$ with node and edge feature represented as $f_{v_c}^{(b)i} = \{p_i,o_i,b_i\}, f_{e_c}^{i\to j} = \{p_{i\to j},\tau_{i\to j}\}.$

where c_i denotes a conditioning vector corresponding to the input sample i fed into ε_{θ} .

4 Method

Overview Given a semantic scene graph, our approach endeavors to generate corresponding 3D scenes conforming to commonsense. We employ a dual-branch network starting with a contextual encoder E_c , as shown in Figure 3. The two branches, referred to as the *Layout Branch* and the *Shape Branch*, function simultaneously for layout regression and shape generation. In Sec. 4.1, we first illustrate how a scene graph evolves to a **Box**-enhanced Contextual Graph (BCG) with features from pre-trained visual-language model CLIP [48] and bounding box parameters (Figure 2). Then, we show how BCG is encoded by E_c and manipulated by the graph manipulator (Figure 3.A, B and C). In Sec. 4.2, we introduce the layout branch for layout decoding, and in Sec. 4.3, we introduce the shape branch for shape generation. Finally, we explain the joint optimization in Sec. 4.4.

4.1 Scene Graph Evolution

Contextual Graph As shown in Figure 2.A and B, we incorporate readily available prompt features from CLIP [48] as semantic anchors, capturing coarse inter-object information, into each node and edge of the input graph to conceptualize it as Contextual Graph \mathcal{G}_c with $p_i = E_{\text{CLIP}}(c_i^{node})$ for objects and $p_{i \to j} = E_{\text{CLIP}}(c_i^{node} \boxplus c_{i \to j}^{edge} \boxplus c_j^{node})$ for edges. Here E_{CLIP} is the pre-trained and frozen text encoder in [48], \boxplus denotes the aggregation operation on prompts including subject class c_i^{node} , predicate $c_{i \to j}^{edge}$, and object class c_j^{node} . Thereby, the embeddings of $\mathcal{G}_c = (\mathcal{V}_c, \mathcal{E}_c)$ is formalized as,

$$\mathcal{F}_{\mathcal{V}_c} = \{f_{v_c}^i = (p_i, o_i) \mid i \in \{1, \dots, N\}\}, \ \mathcal{F}_{\mathcal{E}_c} = \{f_{e_c}^{i \to j} = (p_{i \to j}, \tau_{i \to j}) \mid i, j \in \{1, \dots, N\}\}, \quad \text{(2)}$$
 where $\mathcal{F}_{\mathcal{V}_c}$ represents the set of object features and $\mathcal{F}_{\mathcal{E}_c}$ the edge features.

Box-Enhanced Contextual Graph In training, we enrich each node in the contextual graph by using ground truth bounding boxes parameterized by box sizes s, locations t, and the angular rotations along the vertical axis α , yielding a BCG, as shown in Figure 2.C. Thereby, the node embeddings of BCG are represented by $\mathcal{F}_{\mathcal{V}_c}^{(b)} = \{f_{v_c}^{(b)i} = (p_i, o_i, b_i) \mid i \in \{1, \dots, N\}\}$, where b_i is obtained by encoding (s_i, t_i, α_i) with MLPs. Note that BCG is only used during training, i.e., bounding box information is not needed during inference.

Graph Encoding BCG is encoded by the subsequent triplet-GCN-based contextual encoder E_c , which together with the layout decoder D_l in Sec. 4.2 construct a Conditional Variational Autoencoder (CVAE) [37]. The encoding procedure is shown in Figure 3.A, B and C. Given a BCG, during training, we input the embeddings $\mathcal{F}_{\mathcal{V}_c}^{(b)}$ and $\mathcal{F}_{\mathcal{E}_c}$ into E_c to obtain an *Updated Contextual Graph* with node and edge features represented as $(\mathcal{F}_{\mathcal{V}_c}^{(z)}, \mathcal{F}_{\mathcal{E}_c})$, which is also the beginning point of the inference route. Each layer of E_c consists of two sequential MLPs $\{g_1, g_2\}$, where g_1 performs message passing between connected nodes and updates the edge features, g_2 aggregates features from all connected neighbors of each node and update its features, as shown in the follows:

$$(\psi_{v_i}^{l_g}, \phi_{e_{i \to j}}^{l_g+1}, \psi_{v_j}^{l_g}) = g_1(\phi_{v_i}^{l_g}, \phi_{e_{i \to j}}^{l_g}, \phi_{v_j}^{l_g}), \quad l_g = 0, \dots, L - 1,$$

$$\phi_{v_i}^{l_g+1} = \psi_{v_i}^{l_g} + g_2 \Big(\text{AVG} \big(\psi_{v_j}^{l_g} \mid v_j \in N_{\mathcal{G}}(v_i) \big) \Big),$$
(3)

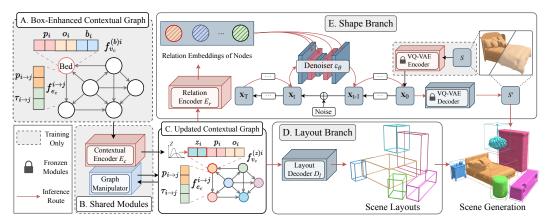


Figure 3: Overview of CommonScenes. Our pipeline consists of shared modules and two collaborative branches Layout Branch and Shape Branch. Given a BCG (Figure 2.C), we first feed it into E_c , yielding a joint layout-shape distribution Z. We sample z_i from Z for each node, obtaining concatenated feature $\{z_i, p_i, o_i\}$ with CLIP feature p_i and self-updated feature o_i . A graph manipulator is then optionally adopted to manipulate the graph for data augmentation. Next, the updated contextual graph is fed into the layout branch and shape branch for layout regression and shape generation respectively. In the shape branch, we leverage E_r to encapsulate global scene-object and local object-object relationships into graph nodes, which are then conditioned to ε_θ in LDM via cross-attention mechanism to generate \mathbf{x}_0 back in T steps. Finally, a frozen shape decoder (VQ-VAE) reconstructs S' using \mathbf{x}_0 . The final scene is generated by fitting S' to layouts.

where l_g denotes a single layer in E_c and $N_{\mathcal{G}}(v_i)$ includes all the connected neighbors of v_i . AVG refers to average pooling. We initialize the input embeddings of layer 0 as the features from the Updated Contextual Graph, $(\phi^0_{v_i}, \phi^0_{e_{i \to j}}, \phi^0_{v_j}) = (f^{(b)i}_{v_c}, f^{i \to j}_{e_c}, f^{(b)j}_{v_c})$. The final embedding $\phi^L_{v_i}$ is used to model a joint layout-shape distribution Z, parameterized with the N_c -dimensional Gaussian distribution $Z \sim N(\mu, \sigma)$, where $\mu, \sigma \in \mathbb{R}^{N_c}$, predicted by two separated MLP heads. Thereby, Z is modeled through minimizing:

$$\mathcal{L}_{KL} = D_{KL} \left(E_c^{\theta}(z|x, \mathcal{F}_{\mathcal{V}_c}^{(b)}, \mathcal{F}_{\mathcal{E}_c}) \mid\mid p(z|x) \right), \tag{4}$$

where D_{KL} is the Kullback-Liebler divergence measuring the discrepancy between Z and the posterior distribution p(z|x) chosen to be standard $N(z \mid 0,1)$. We sample a random vector z_i from Z for each node, update node feature $\mathcal{F}_{\mathcal{F}_c}^{(z)}$ by concatenating $\{z_i, p_i, o_i\}$, keep edge features unchanged.

4.2 Layout Branch

As shown in Figure 3.D, a decoder D_l , which is another triplet-GCN, generates 3D layout predictions upon updated embeddings. In this branch, E_c and D_l are jointly optimized by Eq. (4) and a bounding box reconstruction loss:

$$\mathcal{L}_{layout} = \frac{1}{N} \sum_{i=1}^{N} (|s_i - \hat{s}_i|_1 + |t_i - \hat{t}_i|_1 - \sum_{i=1}^{\Lambda} \alpha_i^{\lambda} \log \hat{\alpha}_i^{\lambda}), \tag{5}$$

where $\hat{s_i}, \hat{t_i}, \hat{\alpha_i}$ denote the predictions of bounding box size s, locations t and angular rotations α , respectively. λ is the rotation classification label. We partition the rotation space into Λ bins, transforming the rotation regression problem into a classification problem.

4.3 Shape Branch

As shown in Figure 3.E, in parallel to the *Layout Branch*, we introduce *Shape Branch* to generate shapes for each node in the given graph, and represent them by SDF.

Relation Encoding The core idea of our method is to exploit global scene-object and local object-object relationships to guide the generation process. Hence, besides incorporating CLIP features for coarse local object-object relationships, as introduced in Section 4.1, we further design a relation encoder E_T , based on triplet-GCN as well, to encapsulate global semantic cues of the graph into

each node and propagate local shape cues between connected nodes. Specifically, E_r operates on the learned embeddings $(\mathcal{F}_{\mathcal{V}_c}^{(z)}, \mathcal{F}_{\mathcal{E}_c})$ of the *Updated Contextual Graph*, and updates the feature of each node with local-to-global semantic cues, yielding node-relation embeddings for subsequent diffusion-based shape generation.

Shape Decoding We use an LDM conditioned on node-relation embedding to model the shape-generation process. In terms of shape representation, we opt for truncated SDF (TSDF) [11] around the surface of the target object within a voxelized space $S \in \mathbb{R}^{D \times D \times D}$. Following the LDM, the dimension D of TSDF can be reduced by training a VQ-VAE [60] as a shape compressor to encode the 3D shape into latent dimensions $\mathbf{x} \in \mathbb{R}^{d \times d \times d}$, where d << D is built upon a discretized codebook. Then a forward diffusion process adds random noise to the input shape \mathbf{x}_0 transferring to \mathbf{x}_T , upon which we deploy a 3D-UNet [10] ε_θ (Figure 3.E) to denoise the latent code back to \mathbf{x}_0 according to DDPM model by Ho et al. [23]. The denoiser is conditioned on node-relation embeddings to intermediate features of 3D UNet via the cross-attention mechanism. Finally, the decoder of VQ-VAE generates the shape S' from the reconstructed \mathbf{x}_0 . For the denoising process at the timestep t, the training objective is to minimize:

$$\mathcal{L}_{shape} = \mathbb{E}_{\mathbf{x}, \varepsilon \sim \mathcal{N}(0,1), t} \left[||\varepsilon - \varepsilon_{\theta}(\mathbf{x}_{t}, t, E_{r}(\mathcal{F}_{\mathcal{V}_{c}}^{(z)}, \mathcal{F}_{\mathcal{E}_{c}})||_{2}^{2} \right], \tag{6}$$

where the evidence lower bound between the sampled noise ε and the prediction conditioned on the contextual relation embedding extracted from E_r is optimized. At test time, a latent vector is randomly sampled from $\mathcal{N}(0,1)$ and progressively denoised by 3D-Unet to generate the final shape. Each shape within the layout is populated based on per-node conditioning, ultimately producing a plausible scene. Compared to prior work, our design can bring more diverse shape generation by taking advantage of the diffusion model architecture, as shown in experiments.

4.4 Layout-Shape Training

Our pipeline is trained jointly in an end-to-end fashion, allowing the *Layout Branch* and *Shape Branch* to optimize each other by sharing latent embeddings $(\mathcal{F}_{\mathcal{V}_c}^{(z)}, \mathcal{F}_{\mathcal{E}_c})$, coming out of E_c . The final optimization loss is the combination of scene distribution modeling, layout generation, and shape generation:

$$\mathcal{L} = \lambda_1 \mathcal{L}_{KL} + \lambda_2 \mathcal{L}_{layout} + \lambda_3 \mathcal{L}_{shape},\tag{7}$$

where λ_1 , λ_2 and λ_3 are weighting factors. Further insights on accomplishing the batched training are provided in Supplementary Material.

5 Experiments

SG-FRONT Dataset Due to the lack of scene graph datasets also providing high-quality object meshes, we construct *SG-FRONT*, a set of well-annotated scene graph labels, based on a 3D synthetic dataset 3D-FRONT [19] that offers professionally decorated household scenarios. The annotation labels can be grouped into three categories *spatial/proximity*, *support*, *and style*. The spatial relationships are based on a series of relationship checks between the objects, which control the object bounding box location, e.g., left/right, the comparative volumes, e.g., bigger/smaller, and heights, e.g., taller/shorter. The support relationships include directed structural support, e.g., close by, above, and standing on. Thresholds for these labels are iterated and set by the annotators. Finally, style relationships include the object attributes to assign labels, namely same material as, same shape as, and same super-category as. SG-FRONT contains around 45K samples from three different indoor scene types, covering 15 relationship types densely annotating scenes. More details are provided in the Supplementary Material.

Implementation Details We conduct the training, evaluation, and visualization of *CommonScenes* on a single NVIDIA A100 GPU with 40GB memory. We adopt the AdamW optimizer with an initial learning rate of 1e-4 to train the network in an end-to-end manner. We set $\{\lambda_1, \lambda_2, \lambda_3\} = \{1.0, 1.0, 1.0\}$ in all our experiments. N_c in distribution Z is set to 128 and TSDF size D is set as 64. We provide more details in the Supplementary Material.

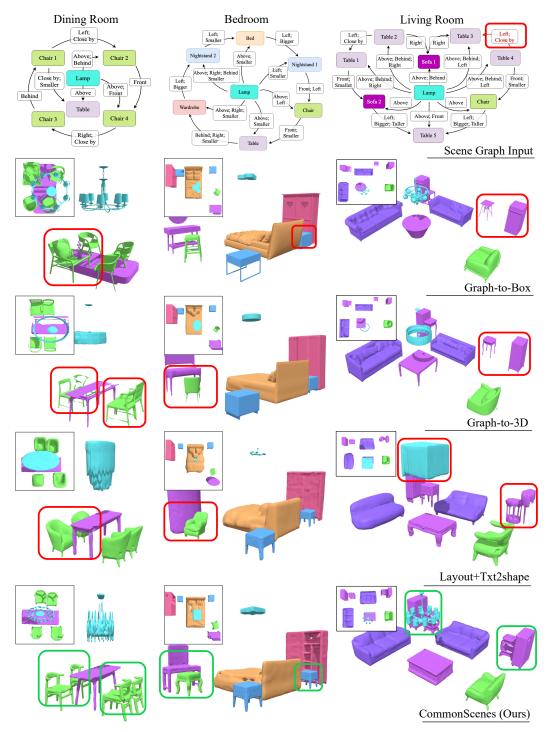


Figure 4: Qualitative comparison The orientations of Left/Right and Front/Behind in the scene graph align with the top-down view. Both scene-object and object-object inconsistencies are highlighted in red rectangles. Green rectangles emphasize the commonsense consistency our method produces.

Evaluation Metrics To measure the **fidelity and diversity** of generated scenes, we employ the commonly adopted Fréchet Inception Distance (FID) [22] & Kernel Inception Distance (KID) [3] metrics [46]. We project scenes onto a bird's-eye view, excluding lamps to prevent occlusion and using object colors as semantic indicators. To measure the **scene graph consistency**, we follow the scene graph constraints [14], which measure the accuracy of a set

Method	Shape	Bedroom		Living room		Dining room		All	
	Representation	FID	KID	FID	KID	FID	KID	FID	KID
3D-SLN [37]		57.90	3.85	77.82	3.65	69.13	6.23	44.77	3.32
Progressive [14]	Retrieval	58.01	7.36	79.84	4.24	71.35	6.21	46.36	4.57
Graph-to-Box [14]	Retrievai	54.61	2.93	78.53	3.32	67.80	6.30	43.51	3.07
Ours w/o SB		52.69	2.82	76.52	2.08	65.10	6.11	42.07	2.23
Graph-to-3D [14]	DeepSDF [44]	63.72	17.02	82.96	11.07	72.51	12.74	50.29	7.96
Layout+txt2shape	SDFusion [9]	68.08	18.64	85.38	10.04	64.02	5.08	50.58	8.33
Ours	rel2shape	57.68	6.59	80.99	6.39	65.71	5.47	45.70	3.84

Table 1: Scene generation realism as measured by FID and KID $(\times 0.001)$ scores at 256^2 pixels between the top-down rendering of generated and real scenes (lower is better). Two main rows are separated with respect to the reliance on an external shape database for retrieval. "Ours w/o SB" refers to ours without the shape branch.

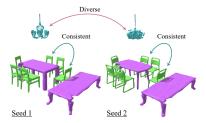


Figure 5: Consistency co-exists with diversity in different rounds. Our generated objects show diversity when activated twice while preserving the shape consistency within the scene (chairs in a suit).

Method	Consis	tency ↓	Diversity ↑		
	Chair	Table	Chair	Table	
Graph-to-Box [14]	10.42	50.66	0.53	0.89	
Graph-to-3D [14]	2.49	11.74	1.43	0.93	
Ours	1.96	9.04	30.04	10.53	

Table 2: Consistency and diversity in the dining rooms. The object shapes related with *same as* within a scene are consistent as indicated by low CD values $(\times 0.001)$, whereas the shapes across different runs have high diversity, per high KL divergence.

of relations on a generated layout. We calculate the spatial left/right, front/behind, smaller/larger, taller/shorter metrics, as well as more difficult proximity constraints close by and symmetrical. To measure the **shape consistency**, we test dining rooms, a typical scenario in which tables and chairs should be in suits according to the commonsense decoration. We identify matching dining chairs and tables in 3D-FRONT using the same CAD models and note their instance IDs. This helps us determine which entities belong to the same sets. We calculate Chamfer Distance (CD) of each of the two objects in each set after generation. To measure the **shape diversity**, we follow [14] to generate each scene 10 times and evaluate the change of corresponding shapes using CD. We illustrate the concepts of diversity and consistency in Figure 5. We also report MMD, COV, and 1-NNA following [69] for **the object-level evaluation** in the Supplementary Materials.

Compared Baselines We include three types of baseline methods. First, three retrieval-based methods, i.e., a layout generation network 3D-SLN [37], a progressive method to add objects one-by-one designed in [14], and Graph-to-Box from [14]. Second, a semi-generative SOTA method Graph-to-3D. Third, an intuitive method called layout+txt2shape that we design according to the instruction in Sec. 1, stacking a layout network and a text-to-shape generation model in series, and it is a fully generative approach with text only. All baseline methods are trained on the SG-FRONT dataset following the public implementation and training details.

5.1 Graph Conditioned Scene Generation

Qualitative results The generated scenes from different baselines are shown in Figure 4: (a) Graphto-Box retrieval, (b) Graph-to-3D, (c) layout+txt2shape, and (d) ours. It can be seen that our method has better shape consistency and diversity. Specifically, in terms of object shape quality, retrieval baseline scenes look optimal since they are based on real CAD models. Yet, the layout configuration is poor, and the retrieved object styles are not plausible, e.g., dining chairs and nightstands are not in a suit, respectively, in the same rooms. Graph-to-3D improves this by learning coherent scenes. However, the object styles are not conserved within scene styles, providing unrealistic scene-object inconsistency, e.g., in the bedroom, the height of the chair does not match the style and the height of the table. Subsequently, (c) improves the layout, which can be seen in the living room area, but again falls back on the generated shape quality and shares the same problem with Graph-to-Box on the poor object-object consistency. In contrast, CommonScenes can capture diverse environments considering both generation consistency and stylistic differences with respect to each scene. In the

Method	Shape			Hard*			
	Representation	left / right	front / behind	smaller / larger	taller / shorter	close by*	symmetrical*
3D-SLN [37]		0.97	0.99	0.95	0.91	0.72	0.47
Progressive [14]	D (' 1	0.97	0.99	0.95	0.82	0.69	0.46
Graph-to-Box [14]	Retrieval	0.98	0.99	0.96	0.95	0.72	0.45
Ours w/o SB		0.98	0.99	0.97	0.95	0.74	0.63
Graph-to-3D [14]	DeepSDF [44]	0.98	0.99	0.97	0.95	0.74	0.57
Ours	rel2shape	0.98	1.00	0.97	0.95	0.77	0.60

Table 3: Scene graph constrains on the **generation** task (higher is better). The total accuracy is computed as the mean over the individual edge class accuracy to minimize class imbalance bias.

Method	Shape	Mode			Hard*			
	Representation	111000	left /right	front / behind	smaller / larger	taller / shorter	close by*	symmetrical*
3D-SLN [37]			0.89	0.90	0.55	0.58	0.10	0.09
Progressive [14]	Retrieval		0.89	0.89	0.52	0.55	0.08	0.09
Graph-to-Box [14]	Retrievai		0.91	0.91	0.86	0.91	0.66	0.53
Ours w/o SB		change	0.91	0.92	0.86	0.92	0.70	0.53
Graph-to-3D [14]	DeepSDF [44]	 44]	0.91	0.92	0.86	0.89	0.69	0.46
Ours	rel2shape		0.91	0.92	0.86	0.91	0.69	0.59
3D-SLN [37]			0.92	0.92	0.56	0.58	0.05	0.05
Progressive	D . t 1		0.92	0.91	0.53	0.54	0.02	0.06
Graph-to-Box [14]	Retrieval		0.94	0.93	0.90	0.94	0.67	0.58
Ours w/o SB		addition	0.95	0.95	0.90	0.94	0.73	0.63
Graph-to-3D [14]	DeepSDF [44]		0.94	0.95	0.91	0.93	0.63	0.47
Ours	rel2shape		0.95	0.95	0.91	0.95	0.70	0.61

Table 4: Scene graph constraints on the **manipulation** task (higher is better). The total accuracy is computed as the mean over the individual edge class accuracy to minimize class imbalance bias. Top: Relationship change mode. Bottom: Node addition mode.

living room, the scene graph input requires that Table No.3 and Table No.4 should stand close to each other. Graph-to-Box and Graph-to-3D fail to achieve the goal, which is also reflected in Table 3 and Table 4 that these kinds of methods cannot handle close by relation. We show more results in Supplementary Material.

Quantitative results We provide the FID/KID scores in Table 1 separated as average over three room types. Our method establishes the best results among the free-shape representation methods by improving the Graph-to-3D by approximately 10% on FID and 40% on KID on average. On the other hand, most of the *layout+txt2shape* results are worse than the previous state-of-the-art methods, proving the requirement of learning layout and shape jointly. Notably, the retrieval-based methods overall have better scores than those of free shapes since the retrieved objects align well with the test database. Further on, among the retrieval baselines, ours without the diffusion shape branch (*Ours w/o SB*) surpasses the prior works, indicating the benefit of contextual graph representation. Additionally, on the generation consistency, we can observe in Table 2 that our method can reflect the edge relationship in the generated shapes directly, indicated by significant improvement in the consistency score. By leveraging the latent diffusion model, our diversity is significantly improved compared with other methods. We provide more results on diversity and also show perceptual study on the evaluation of consistency and diversity in the Supplementary Material.

In terms of scene graph constraints, we present the results as easy and hard metrics in Table 3. On easy metrics, our methods (Ours, Ours w/o SB) are either better than or on par with other methods. While on hard metrics, they are superior to others. It shows that the spatial relationships could be learned easier than the proximity (close by) and commonsense (symmetrical) based ones. The improvement over the symmetrical constraint is particularly evident, as our method surpasses the state-of-the-art (SOTA) by 10%. This demonstrates that the integrated layout and shape cues are crucial for learning these contextual configurations.

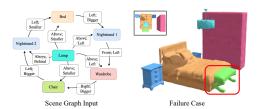
5.2 Scene Manipulation

We demonstrate the downstream application of scene manipulation on our method and compare it with the aforementioned methods on scene graph constraints in Table 4. Our methods have the highest total score in both relation change and object addition modes. In both modes, the results are

on par with Graph-to-3D on easy relations, whereas there is a major improvement in the hard ones. Further, within the retrieval methods, Ours w/o SB improves over the baselines in the addition mode and is on par in the change mode. It could be argued that changing could be more difficult since it could alter multiple objects, whereas object insertion has less effect on the overall scene. We show some qualitative manipulation examples in the Supplementary Material.

5.3 Ablations

We ablate the primary components of CommonScenes in Table 5, including (1) scene generation from the original scene graph without contextual information brought by CLIP features, (2) scene generation from the contextual graph without the participation of the relational encoder E_r , (3) conditioning with concatenation on diffusion latent code instead of cross-attention, and (4) our final proposed method. We provide the mean FID scores over the scenes, as well as the mean over the hard scene graph constraints (mSG). We observe the benefit of both the context and E_r indicated by FID/KID scores, as well as the choice of our conditioning mechanism.



Ours	45.70	3.84	0.74
Ours with concat	48.57	4.25	0.71
Ours w/o E_r	51.62	5.41	0.73
Ours w/o context	50.24	5.63	0.59
Condition	FID	KID	mSG

Figure 6: An interpenetrating phenomenon.

Table 5: Ablations under three circumstances.

6 Limitations

We address the main aspects of the dataset and the limitations of our method and discuss more in the Supplementary Materials. First, the 3D-FRONT dataset used in our research contains significant noise, which we have mitigated through a post-processing step. Despite this effort, a small proportion of noisy data, specifically interpenetrating furniture instances, remains in the training dataset. Consequently, our proposed method and the baseline approaches reflect this during inference, rarely resulting in occurrences of scenes with collided objects. We show some cases in Figure 6. While our method outperforms others by effectively combining shape and layout information, it is essential to note that minor collision issues may still arise.

7 Conclusion

Scene graph-based CSS designs interactive environments suitable for a wide range of usages. Current methods heavily depend on object retrieval or pre-trained shape models, neglecting inter-object relationships and resulting in inconsistent synthesis. To tackle this problem, we introduce *CommonScenes*, a fully generative model that transforms scene graphs into corresponding commonsense 3D scenes. Our model regresses scene layouts via a variational auto-encoder, while generating satisfying shapes through latent diffusion, gaining higher shape diversity and capturing the global scene-object relationships and local object-object relationships. Additionally, we annotate a scene graph dataset, *SG-FRONT*, providing object relationships compatible with high-quality object-level meshes. Extensive experiments on *SG-FRONT* show that our method outperforms other methods in terms of generation consistency, quality, and diversity.

Acknowledgements This research is supported by Google unrestricted gift, the China Scholarship Council (CSC), and the Munich Center for Machine Learning (MCML). We are grateful to Google University Relationship GCP Credit Program for supporting this work by providing computational resources. Further, we thank all participants of the perceptual study.

References

- [1] Iro Armeni, Zhi-Yang He, Jun Young Gwak, Amir R Zamir, Martin Fischer, Jitendra Malik, and Silvio Savarese. 3d scene graph: A structure for unified semantics, 3d space, and camera. In *ICCV*, 2019. 3
- [2] Sherwin Bahmani, Jeong Joon Park, Despoina Paschalidou, Xingguang Yan, Gordon Wetzstein, Leonidas Guibas, and Andrea Tagliasacchi. Cc3d: Layout-conditioned generation of compositional 3d scenes. In ICCV, 2023. 3
- [3] Mikołaj Bińkowski, Dougal J. Sutherland, Michael Arbel, and Arthur Gretton. Demystifying MMD GANs. In ICLR, 2018.
- [4] Martin Bokeloh, Michael Wand, Hans-Peter Seidel, and Vladlen Koltun. An algebraic model for parameterized shape editing. ACM Transactions on Graphics (TOG), 31(4):1–10, 2012. 3
- [5] Tim Brooks, Aleksander Hölynski, and Alexei A Efros. İnstructpix2pix: Learning to follow image editing instructions. In CVPR, 2023. 1, 3
- [6] Angel X. Chang, Thomas Funkhouser, Leonidas Guibas, Pat Hanrahan, Qixing Huang, Zimo Li, Silvio Savarese, Manolis Savva, Shuran Song, Hao Su, Jianxiong Xiao, Li Yi, and Fisher Yu. Shapenet: An information-rich 3d model repository, 2015. 18
- [7] Hila Chefer, Yuval Alaluf, Yael Vinker, Lior Wolf, and Daniel Cohen-Or. Attend-and-excite: Attention-based semantic guidance for text-to-image diffusion models, 2023. 3
- [8] Mo Jiao Chen, Bin Zhang, and San Xing Cao. A study of dynamic scene automatic generation system for micro-film studio. In *Applied Mechanics and Materials*, volume 411, pages 993–996, 2013.
- [9] Yen-Chi Cheng, Hsin-Ying Lee, Sergey Tuyakov, Alex Schwing, and Liangyan Gui. SDFusion: Multimodal 3d shape completion, reconstruction, and generation. In *CVPR*, 2023. 2, 3, 8, 24
- [10] Özgun Çiçek, Ahmed Abdulkadir, Soeren Lienkamp, Thomas Brox, and Olaf Ronneberger. 3d u-net: Learning dense volumetric segmentation from sparse annotation. In MICCAI, 2016. 6
- [11] Brian Curless and Marc Levoy. A volumetric method for building complex models from range images. In SIGGRAPH, 1996. 6
- [12] Jeevan Devaranjan, Amlan Kar, and Sanja Fidler. Meta-sim2: Unsupervised learning of scene structure for synthetic data generation. In ECCV, 2020. 3
- [13] Helisa Dhamo, Azade Farshad, Iro Laina, Nassir Navab, Gregory D. Hager, Federico Tombari, and Christian Rupprecht. Semantic image manipulation using scene graphs. In *CVPR*, 2020. 2, 3
- [14] Helisa Dhamo, Fabian Manhardt, Nassir Navab, and Federico Tombari. Graph-to-3d: End-to-end generation and manipulation of 3d scenes using scene graphs. In *ICCV*, 2021. 3, 7, 8, 9, 14, 18, 20, 23, 24
- [15] Yan Di, Henrique Morimitsu, Zhiqiang Lou, and Xiangyang Ji. A unified framework for piecewise semantic reconstruction in dynamic scenes via exploiting superpixel relations. In *ICRA*, 2020. 3
- [16] Yan Di, Chenyangguang Zhang, Pengyuan Wang, Guangyao Zhai, Ruida Zhang, Fabian Manhardt, Benjamin Busam, Xiangyang Ji, and Federico Tombari. Ccd-3dr: Consistent conditioning in diffusion for single-image 3d reconstruction, 2023. 3
- [17] Yan Di, Chenyangguang Zhang, Ruida Zhang, Fabian Manhardt, Yongzhi Su, Jason Rambach, Didier Stricker, Xiangyang Ji, and Federico Tombari. U-red: Unsupervised 3d shape retrieval and deformation for partial point clouds. In *ICCV*, 2023. 1
- [18] Weixi Feng, Xuehai He, Tsu-Jui Fu, Varun Jampani, Arjun Reddy Akula, Pradyumna Narayana, Sugato Basu, Xin Eric Wang, and William Yang Wang. Training-free structured diffusion guidance for compositional text-to-image synthesis. In *ICLR*, 2023. 3
- [19] Huan Fu, Bowen Cai, Lin Gao, Ling-Xiao Zhang, Jiaming Wang, Cao Li, Qixun Zeng, Chengyue Sun, Rongfei Jia, Binqiang Zhao, et al. 3d-front: 3d furnished rooms with layouts and semantics. In *ICCV*, 2021. 2, 6, 18, 19
- [20] Huan Fu, Rongfei Jia, Lin Gao, Mingming Gong, Binqiang Zhao, Steve Maybank, and Dacheng Tao. 3d-future: 3d furniture shape with texture. *International Journal of Computer Vision*, 129:3313–3337, 2021. 19
- [21] Oran Gafni, Adam Polyak, Oron Ashual, Shelly Sheynin, Devi Parikh, and Yaniv Taigman. Make-a-scene: Scene-based text-to-image generation with human priors. In *ECCV*, 2022. 3
- [22] Martin Heusel, Hubert Ramsauer, Thomas Unterthiner, Bernhard Nessler, and Sepp Hochreiter. Gans trained by a two time-scale update rule converge to a local nash equilibrium. In *NeurIPS*, 2017. 7
- [23] Jonathan Ho, Ajay Jain, and Pieter Abbeel. Denoising diffusion probabilistic models. In *NeurIPS*, 2020. 3,
- [24] N. Hughes, Y. Chang, and L. Carlone. Hydra: A real-time spatial perception system for 3D scene graph construction and optimization. In *RSS*, 2022. 3
- [25] Chenfanfu Jiang, Siyuan Qi, Yixin Zhu, Siyuan Huang, Jenny Lin, Lap-Fai Yu, Demetri Terzopoulos, and Song-Chun Zhu. Configurable 3d scene synthesis and 2d image rendering with per-pixel ground truth using stochastic grammars. *International Journal of Computer Vision*, 126:920–941, 2018. 3
- [26] Justin Johnson, Agrim Gupta, and Li Fei-Fei. Image generation from scene graphs. In CVPR, 2018. 1, 3
- [27] Justin Johnson, Ranjay Krishna, Michael Stark, Li-Jia Li, David A. Shamma, Michael S. Bernstein, and Li Fei-Fei. Image retrieval using scene graphs. In *CVPR*, 2015. 2
- [28] Akash Abdu Jyothi, Thibaut Durand, Jiawei He, Leonid Sigal, and Greg Mori. Layoutvae: Stochastic scene layout generation from a label set. In *ICCV*, 2019. 3
- [29] Julia Kabalar, Shun-Cheng Wu, Johanna Wald, Keisuke Tateno, Nassir Navab, and Federico Tombari. Towards long-term retrieval-based visual localization in indoor environments with changes. *IEEE Robotics and Automation Letters*, 8(4):1975–1982, 2023. 3

- [30] Tero Karras, Miika Aittala, Timo Aila, and Samuli Laine. Elucidating the design space of diffusion-based generative models. In *NeurIPS*, 2022. 3
- [31] Ue-Hwan Kim, Jin-Man Park, Taek-jin Song, and Jong-Hwan Kim. 3-d scene graph: A sparse and semantic representation of physical environments for intelligent agents. *IEEE Transactions on Cybernetics*, 50(12):4921–4933, 2020. 3
- [32] Xin Kong, Xuemeng Yang, Guangyao Zhai, Xiangrui Zhao, Xianfang Zeng, Mengmeng Wang, Yong Liu, Wanlong Li, and Feng Wen. Semantic graph based place recognition for 3d point clouds. In IROS, 2020. 3
- [33] Ranjay Krishna, Yuke Zhu, Oliver Groth, Justin Johnson, Kenji Hata, Joshua Kravitz, Stephanie Chen, Yannis Kalantidis, Li-Jia Li, David A Shamma, et al. Visual genome: Connecting language and vision using crowdsourced dense image annotations. *International journal of computer vision*, 123(1):32–73, 2017.
- [34] Muheng Li, Yueqi Duan, Jie Zhou, and Jiwen Lu. Diffusion-sdf: Text-to-shape via voxelized diffusion. In *CVPR*, 2023. 2, 3
- [35] Manyi Li, Akshay Gadi Patil, Kai Xu, Siddhartha Chaudhuri, Owais Khan, Ariel Shamir, Changhe Tu, Baoquan Chen, Daniel Cohen-Or, and Hao Zhang. Grains: Generative recursive autoencoders for indoor scenes. ACM Transactions on Graphics (TOG), 38(2):1–16, 2019.
- [36] Yiyi Liao, Katja Schwarz, Lars Mescheder, and Andreas Geiger. Towards unsupervised learning of generative models for 3d controllable image synthesis. In *CVPR*, 2020. 1
- [37] Andrew Luo, Zhoutong Zhang, Jiajun Wu, and Joshua B. Tenenbaum. End-to-end optimization of scene layout. In *CVPR*, 2020. 1, 2, 3, 4, 8, 9, 20, 24
- [38] Rui Ma, Akshay Gadi Patil, Matthew Fisher, Manyi Li, Sören Pirk, Binh-Son Hua, Sai-Kit Yeung, Xin Tong, Leonidas Guibas, and Hao Zhang. Language-driven synthesis of 3d scenes from scene databases. *ACM Transactions on Graphics (TOG)*, 37(6):1–16, 2018. 3
- [39] Chenlin Meng, Yutong He, Yang Song, Jiaming Song, Jiajun Wu, Jun-Yan Zhu, and Stefano Ermon. SDEdit: Guided image synthesis and editing with stochastic differential equations. In *ICLR*, 2022. 3
- [40] Yinyu Nie, Angela Dai, Xiaoguang Han, and Matthias Nießner. Learning 3d scene priors with 2d supervision. In CVPR, 2023. 3
- [41] Yinyu Nie, Xiaoguang Han, Shihui Guo, Yujian Zheng, Jian Chang, and Jian Jun Zhang. Total3dunderstanding: Joint layout, object pose and mesh reconstruction for indoor scenes from a single image. In CVPR, 2020. 3
- [42] Evin Pınar Örnek, Shristi Mudgal, Johanna Wald, Yida Wang, Nassir Navab, and Federico Tombari. From 2d to 3d: Re-thinking benchmarking of monocular depth prediction, 2022. 3
- [43] Wamiq Para, Paul Guerrero, Tom Kelly, Leonidas J Guibas, and Peter Wonka. Generative layout modeling using constraint graphs. In *ICCV*, 2021. 3
- [44] Jeong Joon Park, Peter Florence, Julian Straub, Richard Newcombe, and Steven Lovegrove. Deepsdf: Learning continuous signed distance functions for shape representation. In CVPR, 2019. 2, 8, 9, 23
- [45] Taesung Park, Ming-Yu Liu, Ting-Chun Wang, and Jun-Yan Zhu. Semantic image synthesis with spatially-adaptive normalization. In CVPR, 2019. 3
- [46] Despoina Paschalidou, Amlan Kar, Maria Shugrina, Karsten Kreis, Andreas Geiger, and Sanja Fidler. Atiss: Autoregressive transformers for indoor scene synthesis. In *NeurIPS*, 2021. 3, 7, 18
- [47] Pulak Purkait, Christopher Zach, and Ian Reid. Sg-vae: Scene grammar variational autoencoder to generate new indoor scenes. In ECCV, 2020. 3
- [48] Alec Radford, Jong Wook Kim, Chris Hallacy, Aditya Ramesh, Gabriel Goh, Sandhini Agarwal, Girish Sastry, Amanda Askell, Pamela Mishkin, Jack Clark, et al. Learning transferable visual models from natural language supervision. In ICML, 2021. 2, 4
- [49] Robin Rombach, Andreas Blattmann, Dominik Lorenz, Patrick Esser, and Björn Ommer. High-resolution image synthesis with latent diffusion models. In *CVPR*, 2022. 2, 3
- [50] Olaf Ronneberger, Philipp Fischer, and Thomas Brox. U-net: Convolutional networks for biomedical image segmentation. In MICCAI, 2015. 3
- [51] Antoni Rosinol, Arjun Gupta, Marcus Abate, Jingnan Shi, and Luca Carlone. 3d dynamic scene graphs: Actionable spatial perception with places, objects, and humans. In *RSS*, 2020. 3
- [52] Antoni Rosinol, Andrew Violette, Marcus Abate, Nathan Hughes, Yun Chang, Jingnan Shi, Arjun Gupta, and Luca Carlone. Kimera: From slam to spatial perception with 3d dynamic scene graphs. The International Journal of Robotics Research, 40(12-14):1510–1546, 2021. 3
- [53] Chitwan Saharia, William Chan, Saurabh Saxena, Lala Li, Jay Whang, Emily L Denton, Kamyar Ghasemipour, Raphael Gontijo Lopes, Burcu Karagol Ayan, Tim Salimans, Jonathan Ho, David J Fleet, and Mohammad Norouzi. Photorealistic text-to-image diffusion models with deep language understanding. In NeurIPS, 2022. 3
- [54] Jascha Sohl-Dickstein, Eric Weiss, Niru Maheswaranathan, and Surya Ganguli. Deep unsupervised learning using nonequilibrium thermodynamics. In *ICML*, 2015. 3
- [55] Yang Song, Jascha Sohl-Dickstein, Diederik P Kingma, Abhishek Kumar, Stefano Ermon, and Ben Poole. Score-based generative modeling through stochastic differential equations. In *ICLR*, 2021. 3
- [56] Jiapeng Tang, Yinyu Nie, Lev Markhasin, Angela Dai, Justus Thies, and Matthias Nießner. Diffuscene: Scene graph denoising diffusion probabilistic model for generative indoor scene synthesis, 2023. 3
- [57] Damien Teney, Lingqiao Liu, and Anton van Den Hengel. Graph-structured representations for visual question answering. In CVPR, 2017. 3

- [58] Shubham Tulsiani, Saurabh Gupta, David Fouhey, Alexei A. Efros, and Jitendra Malik. Factoring shape, pose, and layout from the 2d image of a 3d scene. In CVPR, 2018. 3
- [59] Mikaela Angelina Uy, Vladimir G Kim, Minhyuk Sung, Noam Aigerman, Siddhartha Chaudhuri, and Leonidas J Guibas. Joint learning of 3d shape retrieval and deformation. In CVPR, 2021. 2
- [60] Aaron van den Oord, Oriol Vinyals, and Koray Kavukcuoglu. Neural discrete representation learning. In NeurIPS, 2017. 3, 6
- [61] Johanna Wald, Armen Avetisyan, Nassir Navab, Federico Tombari, and Matthias Niessner. Rio: 3d object instance re-localization in changing indoor environments. In ICCV, 2019. 18
- [62] Johanna Wald, Helisa Dhamo, Nassir Navab, and Federico Tombari. Learning 3d semantic scene graphs from 3d indoor reconstructions. In CVPR, 2020. 3, 18
- [63] Kai Wang, Yu-An Lin, Ben Weissmann, Manolis Savva, Angel X Chang, and Daniel Ritchie. Planit: Planning and instantiating indoor scenes with relation graph and spatial prior networks. ACM Transactions on Graphics (TOG), 38(4):1-15, 2019. 3
- [64] Kai Wang, Manolis Savva, Angel X Chang, and Daniel Ritchie. Deep convolutional priors for indoor scene synthesis. *ACM Transactions on Graphics (TOG)*, 37(4):70, 2018. 3
 [65] Xiaolong Wang and Abhinav Gupta. Generative image modeling using style and structure adversarial
- networks. In ECCV, 2016. 1
- [66] Xinpeng Wang, Chandan Yeshwanth, and Matthias Nießner. Sceneformer: Indoor scene generation with transformers. In 3DV, 2021. 3
- [67] Shun-Cheng Wu, Johanna Wald, Keisuke Tateno, Nassir Navab, and Federico Tombari. Scenegraphfusion: Incremental 3d scene graph prediction from rgb-d sequences. In CVPR, 2021. 3
- [68] Jianghao Xiong, En-Lin Hsiang, Ziqian He, Tao Zhan, and Shin-Tson Wu. Augmented reality and virtual reality displays: emerging technologies and future perspectives. Light: Science & Applications, 10(1):216,
- [69] Guandao Yang, Xun Huang, Zekun Hao, Ming-Yu Liu, Serge Belongie, and Bharath Hariharan. Pointflow: 3d point cloud generation with continuous normalizing flows. In ICCV, 2019, 8, 14
- Ling Yang, Zhilin Huang, Yang Song, Shenda Hong, Guohao Li, Wentao Zhang, Bin Cui, Bernard Ghanem, and Ming-Hsuan Yang. Diffusion-based scene graph to image generation with masked contrastive pre-training, 2022. 3
- [71] Guangyao Zhai, Xiaoni Cai, Dianye Huang, Yan Di, Fabian Manhardt, Federico Tombari, Nassir Navab, and Benjamin Busam. Sg-bot: Object rearrangement via coarse-to-fine robotic imagination on scene
- [72] Chenyangguang Zhang, Zhiqiang Lou, Yan Di, Federico Tombari, and Xiangyang Ji. Sst: Real-time end-to-end monocular 3d reconstruction via sparse spatial-temporal guidance. In ICME, 2023, 3
- [73] Lymin Zhang, Anyi Rao, and Maneesh Agrawala. Adding conditional control to text-to-image diffusion models. In *ICCV*, 2023. 3

 Bo Zhao, Lili Meng, Weidong Yin, and Leonid Sigal. Image generation from layout. In *CVPR*, 2019. 3
- [75] Yizhou Zhao, Kaixiang Lin, Zhiwei Jia, Qiaozi Gao, Govind Thattai, Jesse Thomason, and Gaurav S. Sukhatme. Luminous: Indoor scene generation for embodied ai challenges. In NeurIPS Workshop, 2021. 1
- [76] Yang Zhou, Zachary While, and Evangelos Kalogerakis. Scenegraphnet: Neural message passing for 3d indoor scene augmentation. In ICCV, 2019. 3
- [77] Ege Özsoy, Tobias Czempiel, Evin Pınar Örnek, Ulrich Eck, Federico Tombari, and Nassir Navab. Holistic or domain modeling: a semantic scene graph approach. International Journal of Computer Assisted Radiology and Surgery, pages 1-9, 2023. 3
- [78] Ege Özsoy, Evin Pınar Örnek, Ulrich Eck, Tobias Czempiel, Federico Tombari, and Nassir Navab. 4d-or: Semantic scene graphs for or domain modeling. In MICCAI, 2022. 3, 18

Supplementary Material of CommonScenes

In this supplementary, we additionally report the following:

- Section A: Additional results.
- Section B: User perceptual studies.
- Section C: SG-FRONT dataset details.
- Section D: Results on 3DSSG dataset.
- Section E: More qualitatives on scene generation.
- Section F: Discussion and limitations.
- Section G: Additional training details.

We further provide a supplementary video attached to this manuscript to provide spatio-temporal illustrations and further explanations of our method.

A Additional Results

A.1 Diversity results.

In Table. 6, we report the results of 10 categories tested on randomly selected 200 test scenes against the state-of-the-art semi-generative method Graph-to-3D [14] and its corresponding object retrieval method Graph-to-Box. We use Chamfer Distance $(\times 0.001)$ as the metric, following the protocol in Graph-to-3D [14]. Specifically, we generate each scene 10 times and calculate an average of the chamfer distance between corresponding objects in adjacent scenes. Our method shows a significant improvement upon the diversity leveraging the merits of the diffusion model, with a qualitative example shown in Figure. 7. The other two methods behave worse because they heavily rely on the shape and embedding of databases, which limits the generative ability.

Method	Bed	Nightstand	Wardrobe	Chair	Table	Cabinet	Lamp	Shelf	Sofa	TV stand	Total
Graph-to-Box [14]	0.66	0.01	0.18	0.33	1.30	1.16	1.57	0.32	0.71	0.01	0.53
Graph-to-3D [14] Ours	1.01 39.59	2.06 68.78	0.87 20.01	1.61 46.03	0.83 112.53	0.96 32.28	0.70 140.56	1.25 191.55	0.97 58.58	1.42 58.08	1.21 73.40

Table 6: Diversity performance on SG-FRONT and 3D-FRONT.

A.2 Object-level evaluation.

Since our objective is scene generation, we use FID/KID as the main metrics for evaluating the scene-level generation quality in the main paper. Although object generation is not the main focus of this work, we believe the object-level analysis is valuable, since this is an integral component of the proposed model. We follow PointFlow [69] to report the MMD ($\times 0.01$) and COV (%) for evaluating per-object generation. We collect ground truth objects in each category within the test set. As shown in the first two rows of Tables 7, our method shows better performance in both MMD and COV, which highlights the object-level shape generation ability of CommonScenes. We also calculate

Method	Metric	Bed	Nightstand	Wardrobe	Chair	Table	Cabinet	Lamp	Shelf	Sofa	TV stand
Graph-to-3D [14]	$\mathrm{MMD}\left(\downarrow\right)$	1.56	3.91	1.66	2.68	5.77	3.67	6.53	6.66	1.30	1.08
Ours		0.49	0.92	0.54	0.99	1.91	0.96	1.50	2.73	0.57	0.29
Graph-to-3D [14]	COV (%, ↑)	4.32	1.42	5.04	6.90	6.03	3.45	2.59	13.33	0.86	1.86
Ours		24.07	24.17	26.62	26.72	40.52	28.45	36.21	40.00	28.45	33.62
Graph-to-3D [14]	1-NNA (%, ↓)	98.15	99.76	98.20	97.84	98.28	98.71	99.14	93.33	99.14	99.57
Ours		85.49	95.26	88.13	86.21	75.00	80.17	71.55	66.67	85.34	78.88

Table 7: Object-level generation performance. We report MMD($\times 0.01$), COV and 1-NNA for evaluating shapes by means of quality and diversity.

1-nearest neighbor accuracy (1-NNA, %), which directly measures distributional similarity on both diversity and quality. The closer the 1-NNA is to 50%, the better the shape distribution is captured. It

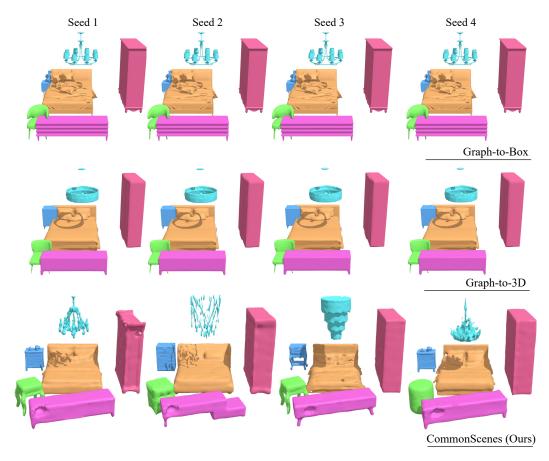


Figure 7: Diversity comparison. Our method shows a huge diversity when generating the same bedroom scene in different rounds.

can be observed that our method surpasses Graph-to-3D in the evaluation of distributional similarity. Coupled with the results in Tables 1 and 2, CommonScenes exhibits more plausible object-level generation than the previous state-of-the-art.

A.3 Manipulation results.

Our method inherits the manipulation function from Graph-to-3D, allowing users to manipulate the updated contextual graph during the training and inference phases. As shown in Figure. 8, we provide samples of all three room types ('Bedroom', 'Living Room', 'Dining Room') for object addition and relation change modes. For instance, in the first scene of Figure 8, a) we first let the model generate six chairs, two tables, and a lamp. Then in the second round, we insert a chair and its edges into other objects in the scene, where the model can still generate the corresponding scenes. In the first scene of Figure. 8. b) the model first generates two tables on the right and one cabinet on the left. In the second round, we manipulate the cabinet to the right side of the left table in the scene. It is an expected sign when the appearances of some objects change, as the second round enjoys different random layout-shape vectors and noise. Notably, the inserted objects preserve the stylistic consistency within the scene since the sampling is based on the existing contextual knowledge of the scene (e.g., sofa and chair insertions). This is also observed in relation to the change mode, where the generated objects are still realistic after the size or location change. For example, in the bedroom scene where the "nightstand, shorter, bed" triplet is changed to "nightstand, taller, bed", the method can insert plausible objects by replacing the bed with a shorter bed and the nightstand with a taller one, instead of simply stretching and deforming the existing shapes.

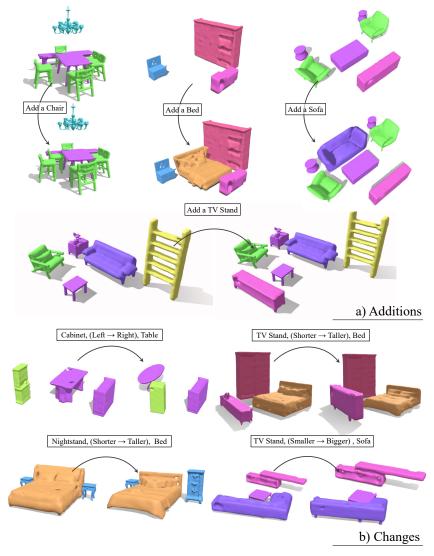


Figure 8: Scene manipulation results. Samples from SG-FRONT and 3D-FRONT depicting object additions and relation changes.

A.4 Statistical significance test

We re-run the inference process multiple times with random seeds to test the fluctuation in our scene generation results. Overall, after running the method over ten times, the mean FID and KID scores are in the same range as the results we reported in the main paper Table 1, and the variance in terms of standard deviation on FID is in average 0.05 scores, where the numbers for bedroom, dining room, and living room are 0.034, 0.021, and 0.07 respectively. This does not alter the comparative results provided in the paper.

B User Perceptual Studies

We conducted a perceptual study to evaluate the quality of our generated scenes. We generated scenes from Graph-to-3D, and our method for this. At every step, we provide samples from paired methods and ask users to select the better one according to the criteria, (1) Global correctness and realism (*Does the arrangement of objects look correct?*), (2) functional and style fitness (*Does the scene look stylistically coherent?*), (3) scene graph correctness. Additionally, we asked for the number of errors in interpenetrating furniture for each scene to evaluate the visible errors. Three answers were shown

(1) No errors, (2) One error, and (3) Multiple errors to prevent attention degradation of users. We randomly sample ~ 20 scenes covering all scene types. For each scene, we provide a top-down view rendering and a side-view rendering to ensure the visibility of the entire scene. We illustrate the user interface of this study Fig. 9.

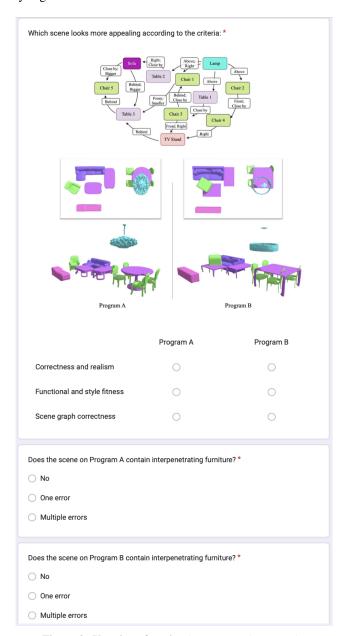


Figure 9: User interface for the perceptual user study.

Overall, ~ 25 subjects from various nationalities, professional backgrounds, and ages participated in our study. We provide the outcomes of this study in Table 8 and Fig. 10. The scenes generated from our method were preferred over the other methods 83% for correctness and realism, 80% for style fitness, and 87% for correctness. Where layout+txt2shape was instead preferred 16%, 18% and 6% and Graph-to-3D 17%, 20% and 15%, respectively. Interestingly, our method was preferred over the scene graph correctness much higher than other aspects, whereas layout+txt2shape was the lowest, proving the necessity of information sharing between layout and 3D shapes. Unsurprisingly, Graph-to-3D was preferred more than layout+txt2shape because of the same reason. The inclination towards our method was the highest in all aspects, indicating that our proposed full generative method could generate commonsense scenes.

Additionally, we can observe the error comparison in Fig. 10 that the users indicated 84% scenes having no error, 11% one error, and 6% as more than one error, where all others had 36% none, 25% one, and 39% multiple errors. We also provide the statistics separately for each method. Here, it can be seen that on the scenes compared with the layout+txt2shape method, ours had 90% no errors and 2% multiple errors, whereas the compared method had 64% none and 22% multiple. In the scenes that were compared across Graph-to-3D and ours, they had 20% no errors and 49% multiple errors, whereas our method 80% none and only 8% multiple errors. This result shows that our method improves the error of interpenetrating objects compared to the other baselines.

Method	Condition	Corr. & Real.	Style Fit.	Scene graph
Layout+txt2shape	Ours	0.16	0.18	0.06
Graph-to-3D [14]	Ours	0.17	0.20	0.15
Ours	All	0.83	0.80	0.87

Table 8: Perceptual study results. Results over paired study, where the users indicated the preference over A/B scene comparison.

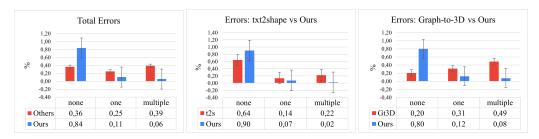


Figure 10: Error bars to indicate the number of errors in scenes observed by the user study participants.

C SG-FRONT Dataset Details

We have annotated the 3D-FRONT dataset [19] with scene graphs to create the SG-FRONT dataset. For annotating the layouts with scene graphs, we follow the previous works 3DSG [62] and 4D-OR [78] with a semi-automatic annotation approach. The dataset statistics regarding the number of relations and objects per room type are summarized in Figure. 11.

Furthermore, the original 3D-FRONT dataset comprises a large variety of scenes, including noise and unrealistic clutter, and previous work used a preprocessed version of this dataset that encompasses three room types (living room, dining room, and bedroom) and removes extremely cluttered scenes, similar scenes, or the scenes that contain a high amount of collision. We follow the same preprocessing criteria and train/test splits provided at ATISS [46]. The whole SG-FRONT contains the scene graph annotations of 4,041 bedrooms, 900 dining rooms, and 813 living rooms, containing 5,754 scenes in total, the same rooms as processed 3D-FRONT. There are 4,233 distinct objects with 45K instance labels in the scenes.

D Results on 3DSSG Dataset

Discussion over 3RScan versus 3D-FRONT. The existing scene graph datasets lack high-quality object-level meshes to facilitate our task. One previously introduced such dataset, 3DSSG, is built upon the 3RScan dataset [61], which consisted of scanned indoor environments from a Tango mobile phone to detect camera relocalization in changing indoor environments. Further, the semantic scene graph annotation, 3DSSG [62], is provided means to alleviate the problem of camera relocalization from 3D scene graphs. Graph-to-3D built their method with this dataset since it was the only available indoor 3D scene graph dataset at the time. Their AtlasNet version could generate scenes in sparse point cloud format, yet, it is inherently inferior to the DeepSDF version in terms of the quality of dense reconstruction. However, since 3RScan cannot be used to train the DeepSDF branch due to its noisiness and incomplete meshes, Graph-to-3D trains on object-level meshes from ShapeNet [6]. Although it can successfully enable the method to proceed, the fragments between 3RScan and ShapeNet prohibit the method from being fully functional and tested correctly. To achieve

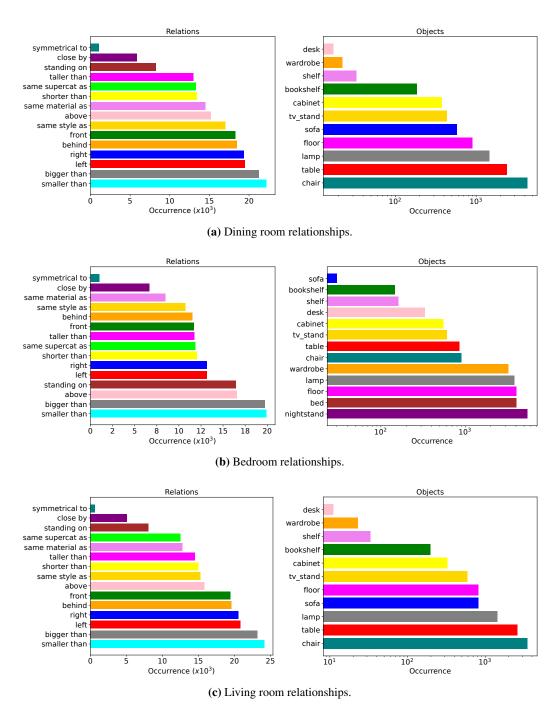


Figure 11: SG-FRONT dataset statistics for (a) Dining room, (b) bedroom, and (c) Living room scenes. Relationships are provided on the left, and the object occurrences on the right.

high-quality scene generation and a fair baseline comparison, we construct a scene graph dataset SG-FRONT based on 3D-FRONT [19]. 3D-FRONT is a large-scale indoor synthetic dataset with professionally designed layouts and a large variety of objects reflecting natural environments. The scenes contain stylistically consistent 3D objects placed according to the choice of interior designers. Compared to 3DSSG, this dataset facilitates 3D scene generation research by providing high-quality watertight 3D object meshes from 3D-FUTURE [20].

Comparison to baselines. For complementary reasons, we provide results on the 3DSSG dataset as well. Since the usage of 3DSSG is not directly possible [14] and would give suboptimal results within our method with the ShapeNet dataset, we evaluate our method and compare it with the previous methods in terms of layout generation. We again use scene graph constraints to measure layouts. In this aspect, we use the original five metrics (left/right, front/behind, smaller/larger, lower/higher, and same as), which was excluded in previous work [14]. Scene generation results are shown in Table 9, and the scene manipulation results (in addition and change modes) are given in Table 10. In the generation phase, our method has impressive results compared with others, showing that our contextual graph can improve the performance of layout understanding. In manipulation, our method still shows strong results, where left/right, smaller/larger, lower/higher, and same as are better than others.

Method	left / right	front / behind	smaller / larger	lower / higher	same as
3D-SLN [37] Graph-to-Box	0.74 0.82	0.69 0.78	0.77 0.90	0.85 0.95	1.00 1.00
Ours w/o SB	0.90	0.84	0.98	0.95	1.00

Table 9: Scene generation results on 3DSSG in terms of graph constraints (higher is better).

Method	Mode	left / right	front / behind	smaller / larger	lower / higher	same as
3D-SLN [37] Graph-to-Box [14]	,	0.62 0.65	0.62 0.66	0.66 0.73	0.67 0.74	0.99 0.98
Ours w/o SB	change	0.71	0.71	0.76	0.80	1.00
3D-SLN [37] Graph-to-Box [14]	addition	0.62 0.63	0.63 0.61	0.78 0.93	0.76 0.80	0.91 0.86
Ours w/o SB	uadition	0.72	0.62	0.94	0.90	1.00

Table 10: Scene manipulation results on 3DSSG in terms of graph constraints (higher is better). Top: Relationship change mode. Bottom: Node addition mode.

E More Qualitatives on Scene Generation

We show more quantitative results in Figure. 12, and 13 to illustrate that our method can achieve realistic generation, higher object-object and scene-object consistency. Generated shapes should be realistic, while Layout+txt2shape can only randomly generate a lamp but cannot consider whether the real size matches the bounding box size in Fig. 12, making it stretch too much to be unrealistic. In contrast to these methods, we can achieve every requirement in the scene. For the example of object-object consistency in Figure. 12, in the dining room, the other three methods cannot generate a suit of dining chairs, while our method can achieve the goal. For the scene-object consistency, in the living room in Fig. 13, even though Graph-to-3D can generate consistent chairs, but they are not suitable with the table, e.g., incompatible height and unaligned orientation.

F Discussion

Besides the main limitation mentioned in the main paper, we have deliberately excluded texture and material information from our methodology and focused on generating stylistically coherent and controllable 3D scenes. Incorporating additional texture/material details would introduce a new dimension of complexity to the method, as modeling unbounded 3D shapes with materials is not straightforward. Hence, including texture and material information is an exciting avenue for future research.

Regarding ethical considerations, our method does not involve using human or animal subjects, nor does it introduce direct ethical implications. However, being a generative model, it shares ethical concerns commonly associated with other generative models, particularly regarding potential misuse.

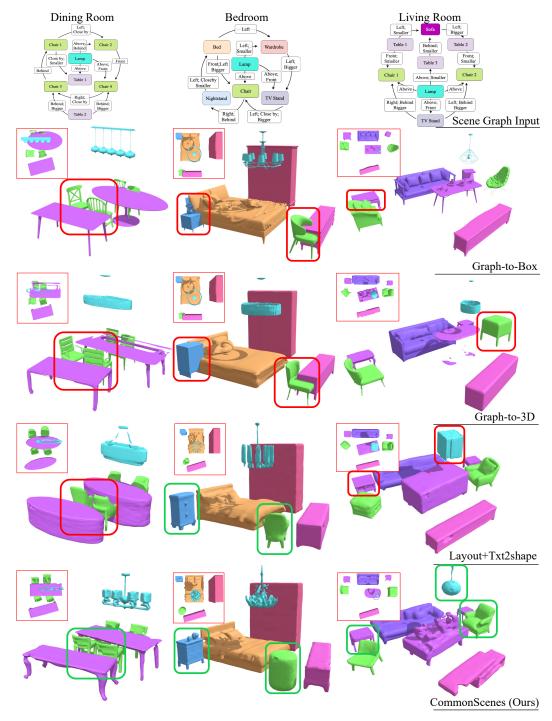


Figure 12: Additional generation results. Red rectangles show both the scene-object and object-object inconsistency, while green ones highlight the reasonable and commonsense settings.

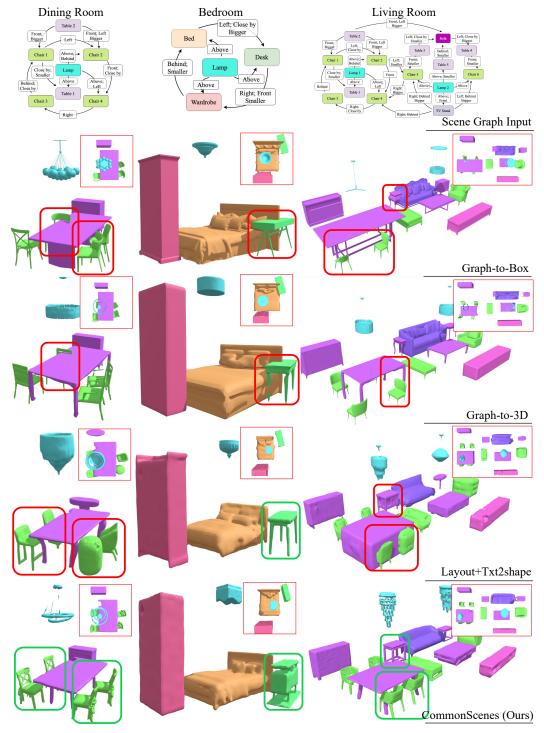


Figure 13: Additional generation results. Red rectangles show both the scene-object and object-object inconsistency, while green ones highlight the reasonable and commonsense settings.

We are hopeful that the broad impact of generative models will outweigh any negative use cases and that the wider community can leverage this powerful technology for positive advancements.

G Additional Training Details

G.1 Implementation Details.

Trainval and test splits. We train and test all models on SG-FRONT and 3D-FRONT, containing 4,041 bedrooms, 900 dining rooms, and 813 living rooms. The training split contains 3,879 bedrooms, 614 dining rooms, and 544 living rooms, with the rest as the test split.

Batch sizes. The two branches use individual batches in terms of the different training objectives. The layout branch uses a scene batch during one training step, containing all bounding boxes in B_s scenes. The shape branch is supposed to take an equal amount of the relation embeddings out of the relation encoder E_r . However, this way is prohibited by the limitation of the memory of the GPU. The shape branch instead takes an embedding batch containing B_o embeddings of the counterpart objects sampled by our *Uniformed Sampling* strategy shown in Figure 14. Our training strategy can support sufficient training using little memory storage and data balance. Given all objects (colored balls) in B_s scenes (colored rectangles), we first set the sampling goal as to obtain $\lceil B_o/B_s \rceil$ objects in each scene and collect all objects in each class of n classes in the scene. Take Scene 1 as an example. We divide all Q objects into n classes: $Q = \sum_{i=1}^n Q_i, Q_i \ge 0$, where Q_i means the number of objects in the i-th class, and similarly treat other scenes. We can achieve class-aware sampling in this way to ensure that every class in each scene experiences the training process. Then we sample an object set $\{q_i|q_i \ge 0, i=1,\ldots,n\}$ out of Q objects using random sampling, where $\lceil B_o/B_s \rceil = \sum_{i=0}^n q_i, i=1,\ldots,n$. We combine the sampling sets of all scenes and prune objects to B_o . Finally, we feed the corresponding relation embeddings into the shape branch. We set B_s as 10 and B_o as 40 in the experiment.

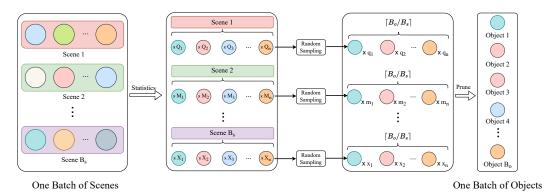


Figure 14: Uniformed Sampling. Objects are represented as colored circles, while scenes are colored rectangles.

G.2 Baseline training.

Graph-to-3D. We train the DeepSDF [44] version of Graph-to-3D, as this is the only version that can achieve SDF-based generation. Since DeepSDF requires per-category training, for the shape decoder of Graph-to-3D, we train twelve DeepSDF models. We do not train on "floor", as this category includes no meshes and is a virtual node in scene graphs. We first train DeepSDF models following the protocol in the original work [44] with 1,500 epochs, with the objects that appear in training scenes of SG-FRONT. After training, we optimize the latent code of each training object and store the embeddings. We then train Graph-to-3D with the latent codes following their public training protocol [14]. At the inference time, we use the predicted latent code directly to generate the 3D shapes and, thereby, with the layout, the entire scene.

Graph-to-Box. It is the layout prediction mode of Graph-to-3D without shape prediction. We remove the shape branch and train it using the same settings as in Graph-to-3D.

3D-SLN. We follow the implementation and training details provided by authors [37]. We train this baseline for 200 epochs and select the best by the validation accuracy.

Progressive. This is a modified baseline upon Graph-to-Box, specifically adding objects one by one in an autoregressive manner [14]. This can be seen as a method to function in manipulation mode. We train it for 200 epochs and select the best by validation accuracy.

Layout+txt2shape. We utilize the state-of-the-art model SDFusion [9] as the text-to-shape model and collect all objects in the training scenes for SDFusion to train for 200 epochs using a learning rate of 1e-5 as proposed in the original paper. Then we train the layout branch solely with the same training settings in our pipeline. Finally, we connect the layout branch with the SDFusion model in series to finish this baseline.

G.3 Open source artifacts.

The following open-source artifacts were used in our experiments. We want to thank the respective authors for maintaining an easy-to-use codebase.

- PyTorch3D
- Trimesh
- Open3D
- fid-score
- SDFusion
- DeepSDF
- Graph-to-3D
- ATISS