# Tuning photon-mediated interactions in a multimode cavity: from supersolid to insulating droplets hosting phononic excitations

Natalia Masalaeva,\* Helmut Ritsch, and Farokh Mivehvar

Institut für Theoretische Physik, Universität Innsbruck, A-6020 Innsbruck, Austria

Ultracold atoms trapped in laser-generated optical lattices serve as a versatile platform for quantum simulations. However, as these lattices are infinitely stiff, they do not allow to emulate phonon degrees of freedom. This restriction can be lifted in emerged optical lattices inside multimode cavities. Motivated by recent experimental progress in multimode cavity QED, we propose a scheme to implement and study supersolid and droplet states with phonon-like lattice excitations by coupling a Bose gas to many longitudinal modes of a ring cavity. The interplay between contact collisional and tunable-range cavity-mediated interactions leads to a rich phase diagram, which includes elastic supersolid as well as insulating droplet phases exhibiting roton-type mode softening for a continuous range of momenta across the superradiant phase transition. The non-trivial dynamic response of the system to local density perturbations further proves the existence of phonon-like modes.

Introduction.—In recent years, a great deal of attention has been paid to the realization of one of the most enigmatic states of matter, namely, a supersolid [1–3]. It combines the periodic density modulation of a solid with the dissipationless flow of a superfluid. The minimal fundamental requirement for obtaining supersolid is the spontaneous breaking of two continuous symmetries: the internal gauge symmetry which results in superfluidity, and the external spatial translation invariance leading to crystalline order. Despite being predicted to exist in solid <sup>4</sup>He long ago [4–6], its experimental observation in helium remains elusive yet [7, 8].

Ultracold atoms with long-range interactions have proved themselves as an alternative candidate for the realization of the supersolid state. The nature of these interactions can stem from light-mediated interactions [9, 10], or electric or magnetic dipole moments of atoms [11– 13]. Experimental observations of supersolid properties in Bose-Einstein condensates (BECs) with global light-mediated interactions have been achieved using two crossed linear cavities [14, 15], a four-mode ring cavity [16], bichromatic counterpropagating laser fields [17], and spin-orbit coupling [18, 19]. In these experiments, the breaking of two continuous symmetries gives rise to an infinitely degenerate steady-state manifold with a roton-type softened mode at one finite momentum [15]. Nevertheless, due to the global nature of the interactions, the resultant supersolid turns out to be infinitely stiff and impervious to phononic excitations that determine thermodynamic properties of real materials. On the other hand, supersolid states realized in dipolar quantum gases overcome this shortcoming [20–25]: The finiterange, momentum-dependent dipole-dipole interactions between atoms result in an excitation spectrum exhibiting energy minima at continuum of finite momenta [26– 28]—roton mode [29]—similar to the one observed in superfluid helium [30]. The simultaneous observation of periodic density modulation and global phase coherence [20–22], together with sound modes [23–25], confirmed the genuine supersolid nature of these states.

In this Letter, we propose an alternative, novel scheme to implement and study nonequilibrium supersolid states hosting phononic lattice excitations via coupling a BEC into many longitudinal modes of a ring cavity; see Fig. 1(a). Such a system with a very few counterpropagating running modes forms a stiff supersolid [16, 31]. However, we show that by populating many longitudinal modes, localized photon wavepackets—supermodes as introduced in the context of confocal multimode cavities [32]—are formed leading to finite-range interatomic interactions [Fig. 1(c) and (d)] and roton mode softening for a continuum of finite momenta [Fig. 3(a)]. Depending on the interplay between these tunable-range cavitymediated and contact collisional interactions, the system is in either a supersolid or an insulating droplet state (Fig. 2), both capable of supporting lattice phonons.

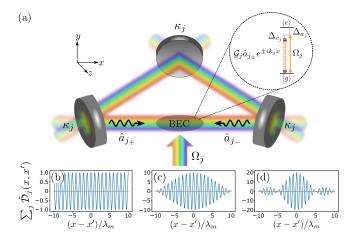


FIG. 1. (a) Sketch of the system: A BEC is coupled to  $N_c$  longitudinal running-wave modes  $\hat{a}_{j\pm}$  of a ring cavity and transversely illuminated by  $N_c$  lasers with Rabi frequencies  $\Omega_j$ . (b)-(d) The dimensionless cavity-mediated interaction potential  $\sum_j \tilde{\mathcal{D}}_j(x, x')$  as a function of the relative interactomic distance for different number of involved modes: (b)  $N_c = 1$ , (c)  $N_c = 10$ , and (d)  $N_c = 20$ .

This is corroborated by the dynamic response of the system to a local density perturbation [Fig. 3(b)]. Our work is motivated by the recent progress in multimode cavity QED [33–42], where most notably a phononic sound mode was recently observed in a lattice Bose gas inside a confocal multimode cavity [43]. The proposed model can be implemented in state-of-the-art experiments [16, 44].

Model.—Consider two-level bosonic atoms inside a ring cavity strongly confined along the cavity axis by a box potential  $V_{\text{box}}(x)$  of length L. The atomic transition  $|g\rangle \leftrightarrow |e\rangle$  is off-resonantly coupled to  $N_c$  pairs of longitudinal, counterpropagating running-wave modes of the cavity, as depicted in Fig. 1(a), with coupling strengths  $\hat{a}_{j\pm}\mathcal{G}_{j\pm}(x) = \hat{a}_{j\pm}\mathcal{G}_{j}e^{\pm ik_{j}x}$ , where  $\hat{a}_{j\pm}$  are the photonic annihilation operators and  $\pm k_i = \pm \omega_i/c$  are the wave numbers of the jth pair of degenerate cavity modes traversing to right/left, respectively. Here,  $j = m, \ldots, m + N_c - 1$  where m determines the lowest involved mode with wavelength  $\lambda_m = L_{\rm cav}/m$  and  $L_{\rm cav}$  being the cavity length. The atoms are further illuminated from the side by  $N_c$  off-resonant external pump lasers inducing the same atomic transition with corresponding Rabi frequencies  $\Omega_i$ . The pump and cavity frequencies,  $\omega_{p_i}$  and  $\omega_i$ , are assumed to be far red-detuned from the atomic transition frequency  $\omega_a$ , but are close to the resonance with each other. In particular, the jth laser is in near-resonance with only the jth pair of the cavity modes.

In the dispersive regime, i.e., for large average relative atomic detuning  $\overline{\Delta}_a \equiv \sum_j \omega_{p_j}/N_c - \omega_a$ , the excited state  $|e\rangle$  has a negligible population and can be adiabatically eliminated [45]. This yields an effective many-body Hamiltonian for the ground state  $|g\rangle$  as detailed in supplemental material (SM) [46],

$$\hat{H}_{\text{eff}} = \int \hat{\psi}^{\dagger}(x) \hat{\mathcal{H}}_{\text{eff}}^{(1)} \hat{\psi}(x) dx - \hbar \sum_{j=m}^{m+N_c-1} \Delta_{c_j} \left( \hat{a}_{j_+}^{\dagger} \hat{a}_{j_+} + \hat{a}_{j_-}^{\dagger} \hat{a}_{j_-} \right) + g_0 \int \hat{\psi}^{\dagger}(x) \hat{\psi}^{\dagger}(x) \hat{\psi}(x) \hat{\psi}(x) dx, \quad (1)$$

where  $\hat{\psi}(x)$  is the atomic bosonic field operator and  $\Delta_{c_j} \equiv \omega_{p_j} - \omega_j$  denotes the relative frequency between a pump laser and the corresponding cavity modes. The effective single-particle Hamiltonian density reads

$$\hat{\mathcal{H}}_{\text{eff}}^{(1)} = -\frac{\hbar^2}{2M} \frac{\partial^2}{\partial x^2} + V_{\text{box}}(x) + \hbar \sum_j \left[ U_j \left( \hat{a}_{j_+}^{\dagger} \hat{a}_{j_+} + \hat{a}_{j_-}^{\dagger} \hat{a}_{j_-} \right. \\ \left. + \hat{a}_{j_+}^{\dagger} \hat{a}_{j_-} e^{-2ik_j x} + \hat{a}_{j_-}^{\dagger} \hat{a}_{j_+} e^{2ik_j x} \right) \\ \left. + \eta_j \left( \hat{a}_{j_+} e^{ik_j x} + \hat{a}_{j_-} e^{-ik_j x} + \text{H.c.} \right) \right].$$
(2)

Here, we have introduced  $U_j \equiv \mathcal{G}_j^2/\overline{\Delta}_a$  and  $\eta_j \equiv \mathcal{G}_j\Omega_j/\overline{\Delta}_a$ . In order to keep the number of variables tractable, in the following we set  $U = U_j$  and  $\eta = \eta_j$  for all j. Note that we have neglected cross-scattering

terms between different pairs of cavity modes and pumps since such scatterings are energetically not favored (i.e., they oscillate very fast [46]). The two-body interactions between the atoms are represented by the local contact interaction with strength  $g_0$ .

The system possesses two continuous U(1) symmetries corresponding to the superfluid gauge freedom  $\hat{\psi} \rightarrow \hat{\psi}e^{i\theta}$ , and the invariance under the 'composite' transformation  $x \rightarrow x + \Delta x$  and  $\hat{a}_{j\pm} \rightarrow \hat{a}_{j\pm}e^{\mp ik_j\Delta x}$ . The former U(1)symmetry is broken by the condensate wave function at the BEC transition, while the latter is broken at the onset of the superradiant phase transition, signaling the formation of an (at least, minimal) supersolid state in this regime.

Cavity-mediated tunable-range interactions.—The exchange of cavity photons by the atoms results in an effective interatomic interaction [47]. In the fast cavitydynamics regime the cavity fields can be adiabatically eliminated to obtain a compact form for the resultant interatomic potential [46],

$$\hat{\mathcal{D}}(x,x') = \sum_{j} \frac{4\eta^2 \operatorname{Re}(\hat{\delta}_{c_j})}{|\hat{\delta}_{c_j}|^2} \tilde{\mathcal{D}}_j(x,x'), \qquad (3)$$

where  $\hat{\delta}_{c_j} \equiv \Delta_{c_j} - U\hat{N} + i\kappa$  with  $\hat{N} = \int \hat{n}(x)dx$  being the particle-number operator and  $\kappa = \kappa_i$  the cavityfield decay rate for all j. The spatial dependence of the density-density interaction (3) is determined by the dimensionless functions  $\mathcal{D}_i(x, x') = \cos[k_i(x - x')]$ , shown in Figs. 1(b)-1(d) for the case when all the coefficients in Eq. (3) are equal. As expected for one pair of counterpropagating running modes cavity-mediated interactions are global and periodic in space; see Fig. 1(b). However, by increasing the number of involved modes the interaction potential acquires a global minimum and a decaying envelope as shown in Fig. 1(d), similar to a multimode confocal cavity [38], indicating the *finite range* of the interactions. This can be understood in terms of supermodes: cavity modes with different wave numbers can be in phase and hence interfere constructively with each other only in a confined region, thus forming localized photon wavepackets. As will be shown in the following, the interplay between these cavity-mediated tunable-range interactions and the repulsive collisional interactions results in rich physics.

Mean-field phase diagram.—In the thermodynamic limit, where the mean-field description becomes exact [48], the atomic and cavity-field operators are replaced by their corresponding quantum averages,  $\alpha_{j\pm}(t) = \langle \hat{a}_{j\pm}(t) \rangle$  and  $\psi(x,t) = \langle \hat{\psi}(x,t) \rangle$ . The system is then described by a set of coupled nonlinear equations

$$i\frac{\partial}{\partial t}\alpha_{j\pm} = -\delta_{c_j}\alpha_{j\pm} + U\mathcal{N}^{(j)}_{\pm 2}\alpha_{j\mp} + \eta\mathcal{N}^{(j)}_{\pm 1},$$
  
$$i\hbar\frac{\partial}{\partial t}\psi(x) = \left[\mathcal{H}^{(1)}_{\text{eff}} + g_0 n(x)\right]\psi(x), \qquad (4)$$

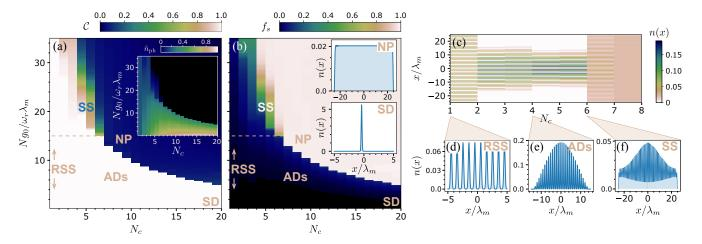


FIG. 2. Phase diagram of the system. The density contrast C (a) and the superfluid fraction  $f_s$  (b) as functions of the contactinteraction strength  $Ng_0/\omega_r\lambda_m$  and the number of involved modes  $N_c$  related to the effective range of the cavity-mediated interactions. Five regimes are identified in the phase diagrams: rigid supersolid (RSS), elastic supersolid (SS), array of droplets (ADs), single droplet (SD), and a normal phase (NP). The inset in (a) shows the rescaled total photon number  $\tilde{n}_{\rm ph}$  in all modes in the same parameter plane. (c) A horizontal cut through the phase diagram at  $Ng_0 = 15 \omega_r \lambda_m$  [the brown dashed line in panels (a) and (b)] shows the corresponding change in the atomic density n(x) for a varying number of involved modes. (d)–(f) Exemplary density profiles for RSS at  $N_c = 1$  (d), for ADs at  $N_c = 4$  (e), and for SS at  $N_c = 6$  (f). The insets in (b) display typical atomic density profiles for NP ( $Ng_0 = 15 \omega_r \lambda_m$ ,  $N_c = 13$ ) and for SD ( $Ng_0 = 0.5 \omega_r \lambda_m$ ,  $N_c = 20$ ). The parameters are set to ( $\sqrt{N\eta}, U, \kappa$ ) = ( $3.2/\sqrt{N_c}, -1, 1$ )  $\omega_r$  and  $\lambda_m = L_{\rm cav}/m$  with m = 50 being the lowest mode in the series. Here,  $\Delta_{c_j}$  vary from  $-10 \omega_r$  to  $-4 \omega_r$ , as shown in the inset of Fig. 3(a) for  $N_c = 20$ .

where  $\mathcal{H}_{\text{eff}}^{(1)}(\{\alpha_{j\pm}\})$  is the mean-field Hamiltonian corresponding to Eq. (2), and  $\mathcal{N}_{\pm 1}^{(j)} = \int n(x)e^{\mp ik_jx}dx$  and  $\mathcal{N}_{\pm 2}^{(j)} = \int n(x)e^{\mp 2ik_jx}dx$  for the shorthand.

We find steady states of the cavity-field amplitudes  $\partial_t \alpha_{i\pm} = 0$  and the condensate wave function  $i\hbar \partial_t \psi = \mu \psi$ , with  $\mu$  being the chemical potential, by self-consistently solving Eq. (4) on a box of length  $L = 50\lambda_m$ , where  $\lambda_m$  is the largest wavelength corresponding to the lowest mode. To characterize the existence of crystalline order, we calculate the density contrast,  $\mathcal{C} = (n_{\text{max}} -$  $(n_{\min})/(n_{\max} + n_{\min})$ , where  $n_{\max}$  ( $n_{\min}$ ) is the maximum (minimum) of the atomic density in the bulk. When  $\mathcal{C} = 0$  the steady state is a normal phase corresponding to the uniform atomic BEC and vacuum radian fields, while nonzero values of C signal superradiant crystalline states. The superfluidity can roughly be characterized by the superfluid fraction [4, 49],  $f_s =$  $[l^2/\int_{\mathrm{uc}} |\psi(x)|^2 dx] [\int_{\mathrm{uc}} |\psi(x)|^{-2} dx]^{-1}$ , where l is the length of a unit cell in the bulk. For a uniform state  $f_s = 1$ , while the density modulation reduces the value of the superfluid fraction, with  $f_s = 0$  corresponding to states with no superfluid properties.

Figures 2(a)–(b) show the mean-field phase diagram of the system in the parameter plane of the strength  $g_0$  of the collisional contact interactions and the number  $N_c$  of involved cavity modes, where the latter determines the effective range of the cavity-mediated interactions [see Figs. 1(b)-1(d)]. In order to approximately keep the total energy flux into the system constant, we scale the pump strength with the square root of the number of involved cavity modes, that is,  $\eta/\sqrt{N_c}$ . This is to say that, by increasing  $N_c$  and using the scaling  $\eta/\sqrt{N_c}$  we approximately keep the strength of the cavity-mediated interaction potential (3) constant and only tune its effective range. The density contrast C [Fig. 2(a)], superfluid fraction  $f_s$  [Fig. 2(b)], and the total rescaled photon number  $\tilde{n}_{\rm ph} = \sum_j (|\alpha_{j+}|^2 + |\alpha_{j-}|^2)/N$  with N being the total atom number [inset of Fig. 2(a)] reveal five phases: A normal phase (NP), rigid supersolid (RSS), elastic supersolid (SS), an array of droplets (ADs), and a single droplet (SD) state.

We note that the transitions from NP into RSS and SS are second order, while from NP into ADs and SD are first order. On the other hand, all superradiant states (i.e., RSS, SS, ADs, and SD) cross over smoothly to one another. In order to show these, we illustrate in Figs. 2(c)-(f) the change of the atomic density n(x) for a fixed contact-interaction strength  $Ng_0 = 15 \omega_r \lambda_m$ , where  $\omega_r = \hbar k_m^2 / 2M$  is the recoil frequency, and a varying number of involved cavity modes  $N_c$ , i.e., along the dashed line shown in Figs. 2(a) and (b); see also SM for other cuts [46]. For  $N_c = 1$ , that is, for only two counterpropagating running modes, the emerging optical potential inside the cavity is  $\lambda_m$ -periodic [see Fig. 1(b)] and the BEC forms a RSS [31] as depicted in Fig. 2(d) in  $10\lambda_m$ for the clarity of the presentation. By including more modes,  $N_c > 1$ , the emergent optical potential acquires a global minimum; see Figs. 1(c) and (d). The position of this global minimum is fixed spontaneously via breaking

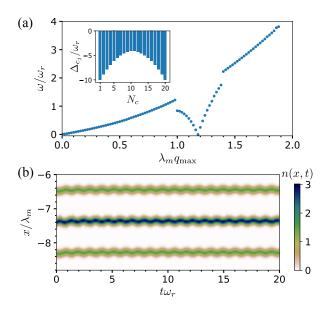


FIG. 3. Excitation spectrum and real-time dynamics. (a) Excitation spectrum in NP slightly below the threshold with  $\sqrt{N\eta} = 6.4/\sqrt{N_c} \omega_r$  where  $N_c = 20$  and  $Ng_0 = 15 \omega_r \lambda_m$ . Here,  $q_{\max}$  is the dominant momentum component in each Bogoliubov eigenvector; see the main text. The momentum discretization  $\Delta q$  is related to the system size via  $\Delta q = 1/50\lambda_m$ . The inset shows the distribution of the cavity detunings  $\{\Delta_{c_j}\}$ . (b) Time evolution of the atomic density  $n_{\text{pert}}(x,t)$ after the initial kick of the central droplet with velocity  $v = 5/\lambda_m$ . The initial steady state is for the parameters  $\sqrt{N\eta} = 3.2/\sqrt{N_c}$ ,  $Ng_0 = 0.5\omega_r\lambda_m$ , and  $N_c = 10$ . The other parameters are the same as in Fig. 2.

the 'composite' continuous U(1) symmetry of the system. The atomic distribution is ADs in small  $N_c$  and crosses over to SS at larger  $N_c$ ; see Figs. 2(e) and (f). However, at even larger  $N_c$  the system transits into NP and the atomic distribution becomes uniform [except at the edges; see the inset of Fig. 2(b)]. This is due to the fact that the scaling  $\eta/\sqrt{N_c}$  keeps the effective pumping strength only approximately constant. At large  $N_c$ , the rescaled pumping strength falls below the superradiant threshold.

Let us note that for weak contact interactions and a large number of populated modes, the condensate collapses into the global minimum of the cavity potential and becomes a SD as shown in the inset of Fig. 2(b). This is accompanied by the intense, coherent scattering of pump photons into the cavity and an increase of photon number in all modes; see the inset of Fig. 2(a).

Excitation spectrum and real-time dynamics.—It is worth noting that the presence of both density modulation and global phase coherence does not serve as conclusive evidence for the supersolid nature of a state [50]. This can be verified unambiguously by dynamical properties of the state. Therefore, here we first calculate the collective excitation spectrum and then study real-time vibrational dynamic after a kick, in order to shed light on the elasticity and phononic modes of the system.

The tendency of the system to crystallize can be foretold by the existence of the roton mode in the excitation spectrum [51–53]. To compute the excitation spectrum, we include quantum fluctuations above the mean-field solutions for the condensate wave function,  $\delta\psi(x)$ , and the cavity-filed amplitudes,  $\delta\alpha_{j\pm}$ . We linearize Eq. (4) by keeping only linear terms in the fluctuations and obtain Bogoliubov-type equations which can be recast in a compact matrix form [31, 46, 54, 55],

$$\omega \mathbf{f} = \mathbf{M}_B \mathbf{f},\tag{5}$$

where **f** is a vector of the fluctuations and  $\mathbf{M}_B$  is a non-Hermitian matrix given explicitly in SM [46]; see SM for the whole details. The collective excitation spectrum  $\omega$ is the solution of this eigenvalue problem.

To obtain the dispersion relation  $\omega(q)$ , we numerically diagonalize the Bogoliubov matrix  $\mathbf{M}_B$  in position space and then Fourier transform the eigenvectors. Subsequently, we arrange eigenvalues  $\omega$  according to the dominant momentum component  $q_{\text{max}}$  of their corresponding eigenvectors [56]. The resultant excitation spectrum is shown in Fig. 3(a) and possesses a roton-type softened mode for a continuum of finite momenta, similar to the one obtained in dipolar quantum gases [27, 28] and multimode confocal cavities [43]. The energy gap is closed across the superradiant phase transition for the momentum corresponding to the cavity wave number  $k_j$  with the smallest absolute-value detuning  $\Delta_{c_i}$ ; see inset of Fig. 3(a). In contrast to one-mode cavities, where the roton softening occurs strictly only for one momentum due to the infinite range of cavity-mediated interactions [15], our system has a broad roton softening caused by finiterange photon-mediated interactions. The softened roton is the Goldstone mode of the broken 'composite' U(1)symmetry. This roton branch defines the elastic properties of the crystalline states [43], as we show in the following. Before continuing, it is, however, worth noting that the range of the cavity-mediated interactions (3)and hence the form of the roton minimum can also be tuned by properly choosing the cavity detunings  $\{\Delta_{c_i}\},\$ in addition to the number  $N_c$  of cavity modes.

To probe the response of the system to a local perturbation and reveal phononic excitations, we kick the system in the ADs phase, consisting of three droplets, via the protocol  $\psi_{\text{pert}}(x)|_{t=0} = \psi(x)e^{iv\mathcal{F}(x)x}$ . Here,  $\psi(x)$  is the steady state of the system, v is the velocity of the kick, and  $\mathcal{F}(x)$  is a step-like function, which allows applying the kick only to a specific (i.e., central) droplet. The subsequent nonequilibrium dynamics of the atomic density n(x) obtained from Eq. (4) is depicted in Fig. 3(b). The outer droplets demonstrate in-phase oscillations, while the central droplet vibrates out-of-phase with respect to the outer ones, similar to the prediction for a dipolar gas [57]. This is in sharp contrast to the uniform centerof-mass motion of a whole RSS inside a ring cavity under a gravitational perturbation [58]. The nontrivial elastic response of the superradiant lattice to the local density perturbation in our system heralds the presence of phononic modes, and it is consistent with the excitation spectrum in Fig. 3(a).

Conclusions—We have shown how a variety of different exotic quantum phases, including supersolid and an array of droplets, can be implemented in a driven BEC inside a multimode cavity by tuning the range of the photonmediated interactions. The resulting phase diagram resembles ones obtained with dipolar quantum gases [23– 25, 59, 60], providing an alternative route to exploring many-body physics with tunable-range photon-mediated interactions. In addition, the monitoring of leaked cavity fields provides build-in non-destructive access to study steady-state and out-of-equilibrium dynamical properties of these many-body systems in real-time.

We further note that in similar setups with significantly closer mode spacing, cross-scattering terms between different cavity modes and pumps start to play a role and mediate interactions between different softened roton modes. In this case, only one pump laser tuned to the central pair of modes would probably be sufficient, which simplifies the experimental realization significantly. Compared to a rigid supersolid [58], our setup should provide improved possibilities for quantum sensing applications thanks to its larger multimodal deformability and frequency range.

F. M. acknowledges financial supports from the Standalone project P 35891-N of the Austrian Science Fund (FWF), the Tyrolean Science Promotion Fund (TWF) of the State of Tyrol, and the ESQ Discovery Grant of the Austrian Academy of Sciences (ÖAW).

- \* Corresponding author: natalia.masalaeva@uibk.ac.at
- E. P. Gross, Unified theory of interacting bosons, Phys. Rev. 106, 161 (1957).
- [2] G. V. Chester, Speculations on bose-einstein condensation and quantum crystals, Phys. Rev. A 2, 256 (1970).
- [3] M. Boninsegni and N. V. Prokof'ev, Colloquium: Supersolids: What and where are they?, Rev. Mod. Phys. 84, 759 (2012).
- [4] A. J. Leggett, Can a solid be "superfluid"?, Phys. Rev. Lett. 25, 1543 (1970).
- [5] D. Thouless, The flow of a dense superfluid, Annals of Physics 52, 403 (1969).
- [6] A. F. Andreev and I. M. Lifshitz, Quantum theory of defects in crystals, Soviet Physics Uspekhi 13, 670 (1971).
- [7] D. Y. Kim and M. H. W. Chan, Absence of supersolidity in solid helium in porous vycor glass, Phys. Rev. Lett. 109, 155301 (2012).
- [8] M. H. W. Chan, R. B. Hallock, and L. Reatto, Overview on solid 4he and the issue of supersolidity, Journal of Low Temperature Physics 172, 317 (2013).
- [9] P. Münstermann, T. Fischer, P. Maunz, P. W. H. Pinkse, and G. Rempe, Observation of cavity-mediated long-

range light forces between strongly coupled atoms, Phys. Rev. Lett. **84**, 4068 (2000).

- [10] R. Mottl, F. Brennecke, K. Baumann, R. Landig, T. Donner, and T. Esslinger, Roton-type mode softening in a quantum gas with cavity-mediated long-range interactions, Science **336**, 1570 (2012).
- [11] Z.-K. Lu, Y. Li, D. S. Petrov, and G. V. Shlyapnikov, Stable dilute supersolid of two-dimensional dipolar bosons, Phys. Rev. Lett. **115**, 075303 (2015).
- [12] N. Henkel, R. Nath, and T. Pohl, Three-dimensional roton excitations and supersolid formation in rydbergexcited bose-einstein condensates, Phys. Rev. Lett. 104, 195302 (2010).
- [13] F. Cinti, P. Jain, M. Boninsegni, A. Micheli, P. Zoller, and G. Pupillo, Supersolid droplet crystal in a dipoleblockaded gas, Phys. Rev. Lett. 105, 135301 (2010).
- [14] J. Léonard, A. Morales, P. Zupancic, T. Esslinger, and T. Donner, Supersolid formation in a quantum gas breaking a continuous translational symmetry, Nature 543, 87 (2017).
- [15] J. Léonard, A. Morales, P. Zupancic, T. Donner, and T. Esslinger, Monitoring and manipulating higgs and goldstone modes in a supersolid quantum gas, Science 358, 1415 (2017).
- [16] S. C. Schuster, P. Wolf, S. Ostermann, S. Slama, and C. Zimmermann, Supersolid properties of a bose-einstein condensate in a ring resonator, Phys. Rev. Lett. 124, 143602 (2020).
- [17] I. Dimitrova, W. Lunden, J. Amato-Grill, N. Jepsen, Y. Yu, M. Messer, T. Rigaldo, G. Puentes, D. Weld, and W. Ketterle, Observation of two-beam collective scattering phenomena in a bose-einstein condensate, Phys. Rev. A 96, 051603 (2017).
- [18] J.-R. Li, J. Lee, W. Huang, S. Burchesky, B. Shteynas, F. Ç. Top, A. O. Jamison, and W. Ketterle, A stripe phase with supersolid properties in spin–orbit-coupled bose–einstein condensates, Nature 543, 91 (2017).
- [19] T. M. Bersano, J. Hou, S. Mossman, V. Gokhroo, X.-W. Luo, K. Sun, C. Zhang, and P. Engels, Experimental realization of a long-lived striped bose-einstein condensate induced by momentum-space hopping, Phys. Rev. A 99, 051602 (2019).
- [20] L. Tanzi, E. Lucioni, F. Famà, J. Catani, A. Fioretti, C. Gabbanini, R. N. Bisset, L. Santos, and G. Modugno, Observation of a dipolar quantum gas with metastable supersolid properties, Phys. Rev. Lett. **122**, 130405 (2019).
- [21] F. Böttcher, J.-N. Schmidt, M. Wenzel, J. Hertkorn, M. Guo, T. Langen, and T. Pfau, Transient supersolid properties in an array of dipolar quantum droplets, Phys. Rev. X 9, 011051 (2019).
- [22] L. Chomaz, D. Petter, P. Ilzhöfer, G. Natale, A. Trautmann, C. Politi, G. Durastante, R. M. W. van Bijnen, A. Patscheider, M. Sohmen, M. J. Mark, and F. Ferlaino, Long-lived and transient supersolid behaviors in dipolar quantum gases, Phys. Rev. X 9, 021012 (2019).
- [23] M. Guo, F. Böttcher, J. Hertkorn, J.-N. Schmidt, M. Wenzel, H. P. Büchler, T. Langen, and T. Pfau, The low-energy goldstone mode in a trapped dipolar supersolid, Nature 574, 386 (2019).
- [24] L. Tanzi, S. M. Roccuzzo, E. Lucioni, F. Famà, A. Fioretti, C. Gabbanini, G. Modugno, A. Recati, and S. Stringari, Supersolid symmetry breaking from compressional oscillations in a dipolar quantum gas, Nature

**574**, 382 (2019).

- [25] G. Natale, R. M. W. van Bijnen, A. Patscheider, D. Petter, M. J. Mark, L. Chomaz, and F. Ferlaino, Excitation spectrum of a trapped dipolar supersolid and its experimental evidence, Phys. Rev. Lett. **123**, 050402 (2019).
- [26] L. Santos, G. V. Shlyapnikov, and M. Lewenstein, Rotonmaxon spectrum and stability of trapped dipolar boseeinstein condensates, Phys. Rev. Lett. 90, 250403 (2003).
- [27] L. Chomaz, R. M. W. van Bijnen, D. Petter, G. Faraoni, S. Baier, J. H. Becher, M. J. Mark, F. Wächtler, L. Santos, and F. Ferlaino, Observation of roton mode population in a dipolar quantum gas, Nature Physics 14, 442 (2018).
- [28] D. Petter, G. Natale, R. M. W. van Bijnen, A. Patscheider, M. J. Mark, L. Chomaz, and F. Ferlaino, Probing the roton excitation spectrum of a stable dipolar bose gas, Phys. Rev. Lett. **122**, 183401 (2019).
- [29] L. Landau, Theory of the superfluidity of helium ii, Phys. Rev. 60, 356 (1941).
- [30] J. L. Yarnell, G. P. Arnold, P. J. Bendt, and E. C. Kerr, Energy vs momentum relation for the excitations in liquid helium, Phys. Rev. Lett. 1, 9 (1958).
- [31] F. Mivehvar, S. Ostermann, F. Piazza, and H. Ritsch, Driven-dissipative supersolid in a ring cavity, Phys. Rev. Lett. 120, 123601 (2018).
- [32] A. J. Kollár, A. T. Papageorge, V. D. Vaidya, Y. Guo, J. Keeling, and B. L. Lev, Supermode-density-wavepolariton condensation with a bose–einstein condensate in a multimode cavity, Nature Communications 8, 10.1038/ncomms14386 (2017).
- [33] F. Mivehvar, F. Piazza, T. Donner, and H. Ritsch, Cavity QED with quantum gases: new paradigms in many-body physics, Advances in Physics 70, 1 (2021).
- [34] S. Gopalakrishnan, B. L. Lev, and P. M. Goldbart, Emergent crystallinity and frustration with bose–einstein condensates in multimode cavities, Nature Physics 5, 845 (2009).
- [35] S. Gopalakrishnan, B. L. Lev, and P. M. Goldbart, Atomlight crystallization of bose-einstein condensates in multimode cavities: Nonequilibrium classical and quantum phase transitions, emergent lattices, supersolidity, and frustration, Phys. Rev. A 82, 043612 (2010).
- [36] A. Wickenbrock, M. Hemmerling, G. R. M. Robb, C. Emary, and F. Renzoni, Collective strong coupling in multimode cavity qed, Phys. Rev. A 87, 043817 (2013).
- [37] S. Krämer and H. Ritsch, Self-ordering dynamics of ultracold atoms in multicolored cavity fields, Phys. Rev. A 90, 033833 (2014).
- [38] V. D. Vaidya, Y. Guo, R. M. Kroeze, K. E. Ballantine, A. J. Kollár, J. Keeling, and B. L. Lev, Tunable-range, photon-mediated atomic interactions in multimode cavity qed, Phys. Rev. X 8, 011002 (2018).
- [39] T. Keller, V. Torggler, S. B. Jäger, S. Schütz, H. Ritsch, and G. Morigi, Quenches across the self-organization transition in multimode cavities, New Journal of Physics 20, 025004 (2018).
- [40] Y. Guo, R. M. Kroeze, V. D. Vaidya, J. Keeling, and B. L. Lev, Sign-changing photon-mediated atom interactions in multimode cavity quantum electrodynamics, Phys. Rev. Lett. **122**, 193601 (2019).
- [41] Y. Guo, V. D. Vaidya, R. M. Kroeze, R. A. Lunney, B. L. Lev, and J. Keeling, Emergent and broken symmetries of atomic self-organization arising from gouy phase shifts in multimode cavity qed, Phys. Rev. A 99, 053818 (2019).

- [42] P. Karpov and F. Piazza, Light-induced quantum droplet phases of lattice bosons in multimode cavities, Phys. Rev. Lett. 128, 103201 (2022).
- [43] Y. Guo, R. M. Kroeze, B. P. Marsh, S. Gopalakrishnan, J. Keeling, and B. L. Lev, An optical lattice with sound, Nature 599, 211 (2021).
- [44] D. S. Naik, G. Kuyumjyan, D. Pandey, P. Bouyer, and A. Bertoldi, Bose–einstein condensate array in a malleable optical trap formed in a traveling wave cavity, Quantum Science and Technology 3, 045009 (2018).
- [45] H. Ritsch, P. Domokos, F. Brennecke, and T. Esslinger, Cold atoms in cavity-generated dynamical optical potentials, Rev. Mod. Phys. 85, 553 (2013).
- [46] See Supplemental Material for the details of the adiabatic elimination of the atomic excited state, the derivation of the effective cavity-mediated potential, additional cuts from the phase diagram and the linearized equations.
- [47] C. Maschler, I. B. Mekhov, and H. Ritsch, Ultracold atoms in optical lattices generated by quantized light fields, The European Physical Journal D 46, 545 (2008).
- [48] F. Piazza, P. Strack, and W. Zwerger, Bose–einstein condensation versus dicke–hepp–lieb transition in an optical cavity, Annals of Physics **339**, 135 (2013).
- [49] N. Sepúlveda, C. Josserand, and S. Rica, Nonclassical rotational inertia fraction in a one-dimensional model of a supersolid, Phys. Rev. B 77, 054513 (2008).
- [50] L. Pitaevskii and S. Stringari, *Bose-Einstein Condensation and Superfluidity* (Oxford University PressOxford, 2016).
- [51] P. Nozières, Is the roton in superfluid <sup>4</sup>He the ghost of a bragg spot?, Journal of Low Temperature Physics 137, 45 (2004).
- [52] D. A. Kirzhnits and Y. A. Neopomnyashchii, Coherent crystallization of quantum liquid, J. Exp. Theor. Phys. 32, 1191 (1971).
- [53] Y. Pomeau and S. Rica, Dynamics of a model of supersolid, Phys. Rev. Lett. 72, 2426 (1994).
- [54] P. Horak and H. Ritsch, Dissipative dynamics of bose condensates in optical cavities, Phys. Rev. A 63, 023603 (2001).
- [55] D. Nagy, G. Szirmai, and P. Domokos, Self-organization of a bose-einstein condensate in an optical cavity, The European Physical Journal D 48, 127 (2008).
- [56] S. Ostermann, F. Piazza, and H. Ritsch, Spontaneous crystallization of light and ultracold atoms, Phys. Rev. X 6, 021026 (2016).
- [57] K. Mukherjee and S. M. Reimann, Classical-linear-chain behavior from dipolar droplets to supersolids, Phys. Rev. A 107, 043319 (2023).
- [58] K. Gietka, F. Mivehvar, and H. Ritsch, Supersolid-based gravimeter in a ring cavity, Phys. Rev. Lett. 122, 190801 (2019).
- [59] P. B. Blakie, D. Baillie, L. Chomaz, and F. Ferlaino, Supersolidity in an elongated dipolar condensate, Phys. Rev. Res. 2, 043318 (2020).
- [60] J. C. Smith, D. Baillie, and P. B. Blakie, Supersolidity and crystallization of a dipolar bose gas in an infinite tube, Physical Review A 107, 10.1103/physreva.107.033301 (2023).
- [61] F. Dalfovo, S. Giorgini, L. P. Pitaevskii, and S. Stringari, Theory of bose-einstein condensation in trapped gases, Rev. Mod. Phys. 71, 463 (1999).

#### SUPPLEMENTAL MATERIAL

Here we present the details of the adiabatic elimination of the atomic excited state [Eq. (2) in the main text] and the derivation of the effective cavity-mediated potential [Eq. (3) in the main text]. Then we provide additional cuts from the phase diagram to illustrate the character of the phase transitions. Finally, we derive the linearized equations and the Bogoliubov matrix.

## ADIABATIC ELIMINATION OF THE ATOMIC EXCITED STATE

Within the dipole and rotating-wave approximations, the single-particle Hamiltonian for the system presented in the main text reads

$$\hat{\mathcal{H}}^{(1)} = -\frac{\hbar^2}{2M} \frac{\partial^2}{\partial x^2} I_{2\times 2} + \hbar \omega_e \hat{\sigma}_{ee} + \hbar \sum_j \left\{ \left[ e^{-i\omega_{p_j} t} \Omega_j + \mathcal{G}_j (\hat{a}_{j_+} e^{ik_j x} + \hat{a}_{j_-} e^{-ik_j x}) \right] \hat{\sigma}_{eg} + \text{H.c.} \right\} + \hbar \sum_j \omega_{c_j} \left( \hat{a}_{j_+}^\dagger \hat{a}_{j_+} + \hat{a}_{j_-}^\dagger \hat{a}_{j_-} \right),$$
(S1)

where m is the atomic mass,  $\hat{\sigma}_{\tau\tau'} = |\tau\rangle\langle\tau'|$  is the atomic transition operator with  $\tau = \{g, e\}$ . The single-particle Hamiltonian density (S1) can be brought into the time-independent form

$$\tilde{\mathcal{H}}^{(1)} = \hat{U}\hat{H}\hat{U}^{\dagger} + i\hbar(\partial_{t}\hat{U})\hat{U}^{\dagger} \\
= -\frac{\hbar^{2}}{2M}\frac{\partial^{2}}{\partial x^{2}} - \hbar\overline{\Delta}_{a}\hat{\sigma}_{ee} + \hbar\sum_{j}\left\{ \left[\Omega_{j} + \mathcal{G}_{j}(\hat{a}_{j_{+}}e^{ik_{j}x} + \hat{a}_{j_{-}}e^{-ik_{j}x})\right]\hat{\sigma}_{eg}e^{i\delta_{p_{j}}t} + \text{H.c.}\right\} - \hbar\sum_{j}\Delta_{c_{j}}\left(\hat{a}_{j_{+}}^{\dagger}\hat{a}_{j_{+}} + \hat{a}_{j_{-}}^{\dagger}\hat{a}_{j_{-}}\right),$$
(S2)

using the unitary operator

$$\hat{U} = \exp\left(i\bar{\omega}_p\hat{\sigma}_{ee}t + it\sum_j \omega_{p_j} \left[\hat{a}_{j_+}^{\dagger}\hat{a}_{j_+} + \hat{a}_{j_-}^{\dagger}\hat{a}_{j_-}\right]\right).$$
(S3)

Here we have defined  $\overline{\Delta}_a \equiv \overline{\omega}_p - \omega_a$  as an average relative atomic detuning with respect to the average pump frequency  $\overline{\omega}_p = \sum \omega_{p_j} / N_c$ ,  $\Delta_{c_j} \equiv \omega_{p_j} - \omega_j$  stands for the relative frequency between a pump laser and the corresponding cavity modes, and  $\delta_{p_j} = \overline{\omega}_p - \omega_{p_j}$  is the relative detuning between an average pump frequency and pump frequency of the *j*th laser.

The corresponding many-body Hamiltonian takes the form,

$$\hat{\tilde{H}} = \int \hat{\Psi}^{\dagger}(x) \tilde{\mathcal{M}}^{(1)} \hat{\Psi}(x) dx + \hat{H}_{\text{int}} - \hbar \sum_{j} \Delta_{c_j} \left( \hat{a}_{j_+}^{\dagger} \hat{a}_{j_+} + \hat{a}_{j_-}^{\dagger} \hat{a}_{j_-} \right), \tag{S4}$$

where  $\hat{\Psi}(x) = (\hat{\psi}_e, \hat{\psi}_g)^{\top}$  is the bosonic annihilation operator for the spinor atomic fields satisfying the usual bosonic commutation relation  $[\hat{\psi}_{\tau}(x), \hat{\psi}^{\dagger}_{\tau'}(x')] = \delta_{\tau\tau'}\delta(x-x')$  with  $\tau = \{g, e\}$ , and  $\tilde{\mathcal{M}}^{(1)}$  is the matrix form of the Hamiltonian density  $\hat{\mathcal{H}}^{(1)}$ , Eq. (S2), except for the free Hamiltonian of the cavity fields. The second term  $\hat{H}_{\text{int}}$  accounts for the two-body interaction between atoms, that for dilute quantum gases at low temperatures is well represented by local contact interactions [61]:

$$\hat{H}_{\text{int}} = \sum_{\tau} \frac{1}{2} g_{\tau\tau} \int \hat{\psi}_{\tau}^{\dagger}(x) \hat{\psi}_{\tau}^{\dagger}(x) \hat{\psi}_{\tau}(x) \hat{\psi}_{\tau}(x) dx + g_{eg} \int \hat{\psi}_{e}^{\dagger}(x) \hat{\psi}_{g}^{\dagger}(x) \hat{\psi}_{g}(x) \hat{\psi}_{e}(x) dx, \tag{S5}$$

where the two-body contact-interaction strengths  $g_{gg}, g_{ee}$  and  $g_{eg} = g_{ge}$  are related to the respective s-wave scattering lengths  $a^s_{\tau\tau'}$  by  $g_{\tau\tau'} = 4\pi a^s_{\tau\tau'} \hbar^2/M$ .

The Heisenberg equations of motion of the photonic and atomic field operators can be obtained using the many-body

Hamiltonian (S4)

$$i\hbar \frac{\partial \hat{a}_{j\pm}}{\partial t} = -i\hbar\kappa_j \hat{a}_{j\pm} - \hbar\Delta_{c_j} \hat{a}_{j\pm} + \hbar e^{-i\delta_{p_j}t} \int \mathcal{G}_j^* e^{\mp ik_j x} \hat{\psi}_g^\dagger(x) \hat{\psi}_e(x) dx,$$

$$i\hbar \frac{\partial \hat{\psi}_g(x)}{\partial t} = \left[ -\frac{\hbar^2}{2M} \frac{\partial^2}{\partial x^2} + g_{gg} \hat{\psi}_g^\dagger(x) \hat{\psi}_g(x) + g_{ge} \hat{\psi}_e^\dagger(x) \hat{\psi}_e(x) \right] \hat{\psi}_g(x)$$

$$+ \hbar \sum_j \left[ \Omega_j^* + \mathcal{G}_j^* (\hat{a}_{j\pm}^\dagger e^{-ik_j x} + \hat{a}_{j\pm}^\dagger e^{ik_j x}) \right] e^{-i\delta_{p_j}t} \hat{\psi}_e(x),$$

$$i\hbar \frac{\partial \hat{\psi}_e(x)}{\partial t} = \left[ -\frac{\hbar^2}{2M} \frac{\partial^2}{\partial x^2} - \hbar \overline{\Delta}_a + g_{ee} \hat{\psi}_e^\dagger(x) \hat{\psi}_e(x) + g_{eg} \hat{\psi}_g^\dagger(x) \hat{\psi}_g(x) \right] \hat{\psi}_e(x)$$

$$+ \hbar \sum_j \left[ \Omega_j + \mathcal{G}_j (\hat{a}_{j\pm} e^{ik_j x} + \hat{a}_{j\pm} e^{-ik_j x}) \right] e^{i\delta_{p_j}t} \hat{\psi}_g(x),$$
(S6)

where we have phenomenologically included the decay of the cavity mode  $-i\hbar\kappa\hat{a}_{j\pm}$ . We also used the standard bosonic commutation relation for cavity operators  $[\hat{a}_{m\pm}, \hat{a}^{\dagger}_{l\pm}] = \delta_{ml}$ .

In the large atom-pumps detuning limit, so that  $1/\overline{\Delta}_a$  is the fastest time scale in the system, the excited atomic field operator  $\hat{\psi}_e$  quickly reaches the steady state and its dynamic can be adiabatically eliminated:

$$\hat{\psi}_{e,ss}(x) \simeq \frac{1}{\overline{\Delta}_a} \sum_j \left[ \Omega_j + \mathcal{G}_j(\hat{a}_{j_+} e^{ik_j x} + \hat{a}_{j_-} e^{-ik_j x}) \right] e^{i\delta_{p_j} t} \hat{\psi}_g(x), \tag{S7}$$

where we neglected the kinetic energy, and contact interactions in comparison with  $\overline{\Delta}_a$ . Without loss of generality in the following, we assume  $\{\mathcal{G}_j, \Omega_j\} \in \mathbb{R}$ . Substituting the steady-state atomic field operator of the excited state (S7) in the Heisenberg equations of motion (S6) and ignoring the terms  $\hat{\psi}_e^{\dagger}(x)\hat{\psi}_e(x) \propto 1/\overline{\Delta}_a^2$  yields a set of effective equations for the photonic and ground-state atomic field operators,

$$i\hbar \frac{\partial \hat{a}_{j\pm}}{\partial t} = -i\hbar\kappa_{j}\hat{a}_{j\pm} - \hbar\Delta_{c_{j}}\hat{a}_{j\pm} + \hbar U_{j}\hat{N}\hat{a}_{j\pm} + \hbar \int \left[\eta_{j}e^{\mp ik_{j}x} + U_{j}\hat{a}_{j\mp}e^{\mp 2ik_{j}x}\right)\hat{n}(x)dx,$$

$$i\hbar \frac{\partial \hat{\psi}(x)}{\partial t} = \left[-\frac{\hbar^{2}}{2M}\frac{\partial^{2}}{\partial x^{2}} + g_{0}\hat{n}(x)\right]\hat{\psi}(x) + \hbar \sum_{j} \left[\frac{\Omega_{j}^{2}}{\overline{\Delta}_{a}} + U_{j}\left(\hat{a}_{j\pm}^{\dagger}\hat{a}_{j\pm} + \hat{a}_{j\pm}^{\dagger}\hat{a}_{j\pm} + \hat{a}_{j\pm}^{\dagger}\hat{a}_{j\pm} e^{-2ik_{j}x} + \hat{a}_{j\pm}^{\dagger}\hat{a}_{j\pm} e^{2ik_{j}x}\right) + \eta_{j}\left(\hat{a}_{j\pm}e^{ik_{j}x} + \hat{a}_{j\pm}e^{-ik_{j}x} + \text{H.c.}\right)]\hat{\psi}(x),$$
(S8)

where  $\hat{\psi}(x,t) \equiv \hat{\psi}_g(x,t)$  and  $g_0 \equiv g_{gg}$  for the sake of simplicity of the notation, and  $\hat{N} = \int \hat{n}(x)dx$  is the operator of number of particles, with  $\hat{n}(x) = \hat{\psi}^{\dagger}(x)\hat{\psi}(x)$ . Here we have introduced  $U_j \equiv \mathcal{G}_j^2/\overline{\Delta}_a$  as the maximum depth of the cavity-generated optical potential per photon due to two-photon scattering between the *j*th pair of the degenerate cavity modes, with  $\overline{\Delta}_a \equiv \sum_j \omega_{p_j}/N_c - \omega_a$  being the average relative atomic detuning. The coherent scattering of photons between the *j*th pump and the corresponding nearly-resonant *j*th pair of the cavity modes is described by an effective cavity-pump strength  $\eta_j \equiv \mathcal{G}_j \Omega_j / \overline{\Delta}_a$ . We neglected the fast oscillating terms with the frequency  $\delta_i - \delta_{p_j} = \omega_{p_j} - \omega_{p_i}$  assuming that the frequency difference between pumps is large. The effective many-body Hamiltonian of the system which reproduces the coupled, nonlinear dynamics of the system can be read out from equations (S8) and is given in Eq. (1) in the main text. In the following to keep the number of variables in a reasonable amount we set  $\eta_j = \eta, U_j = U, \kappa_j = \kappa$ .

## EFFECTIVE CAVITY-MEDIATED TWO-PARTICLE POTENTIAL

In the limit of large cavity detunings  $|\Delta_{c_j}|$  and/or large cavity-field decay rates  $\kappa$  cavity modes evolve much faster than the center-of-mass motion of the atoms and quickly attain their steady state, so we can set  $\partial \hat{a}_{j\pm}/\partial t = 0$  in the first equation of (S8),

$$\hat{a}_{j\pm,\mathrm{ss}} = \frac{1}{\tilde{\delta}_{c_j}} \Big[ U \hat{a}_{j\mp} \int e^{\mp 2ik_j x} \hat{n}(x) dx + \eta \int e^{\mp ik_j x} \hat{n}(x) dx \Big], \tag{S9}$$

where  $\tilde{\delta}_{c_j} \equiv \Delta_{c_j} - U\hat{N} + i\kappa$ . By unraveling the connection between counterpropagating modes in Eq. (S9), one can receive the following expression for the steady state solution

$$\hat{a}_{j_{\pm},\mathrm{ss}} = \frac{\eta}{\tilde{\delta}_{c_j}} \int e^{\mp i k_j x} \hat{n}(x) dx + \mathcal{O}\left(\frac{1}{\overline{\Delta}_a^2}\right),\tag{S10}$$

which can be substituted into the Heisenberg equation of motion for the atomic field operator (S8), to yield an effective atomic Hamiltonian

$$\hat{H}_{\text{eff-at}} = \int \hat{\psi}^{\dagger}(x) \Big[ -\frac{\hbar^2}{2M} \frac{\partial^2}{\partial x^2} + g_0 \hat{n}(x) \Big] \hat{\psi}(x) dx + \iint \mathcal{D}(x, x') \hat{n}(x) \hat{n}(x') dx dx' + \mathcal{O}\Big(\frac{1}{\overline{\Delta}_a^3}\Big), \tag{S11}$$

where the cavity photons mediated potential is given by

$$\mathcal{D}(x,x') = \sum_{j} \frac{4\eta^2 \Re(\delta_{c_j})}{|\tilde{\delta}_{c_j}|^2} \cos\left[k_j(x-x')\right].$$
(S12)

#### QUANTUM PHASE TRANSITIONS

To illustrate the character of phase transitions more clearly we show in Figs. S1 and S2 vertical and horizontal cuts, respectively, from the phase diagrams in the main text; Fig. 2(a,b). As shown in Fig. S1, by increasing the strength of the collisional interactions  $Ng_0/\omega_r\lambda_m$  the system undergoes a phase transition from ADs to NP, while for small number of involved modes  $N_c$  the phase transition occurs via the intermediate SS phase, see Fig. S1(a) and (c). The phase transition from ADs to NP is first order, as the total photon number exhibits a discontinuous behavior [Fig. S1(d)], while the phase transition from SS to NP is the second order [Fig. S1(c)], however due to the finite size effects the sharp transition to the zero photon number is missing. On the other hand, all superradiant states cross over smoothly to one another.

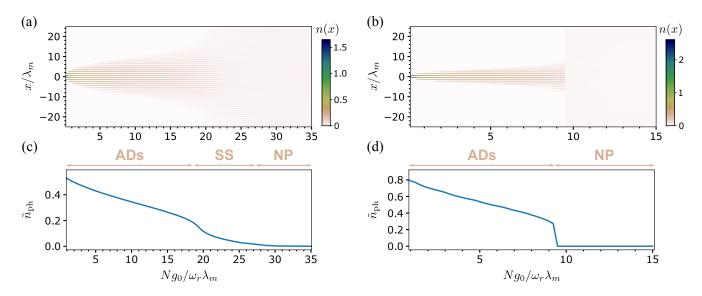


FIG. S1. Vertical cuts through the phase diagrams of Figs. 2(a) and (b) in the main text at  $N_c = 4$  (a) and (c), and at  $N_c = 10$  (b) and (d). The upper (lower) row shows the corresponding change in the atomic density n(x) (the rescaled total photon number  $\tilde{n}_{\rm ph}$ ) for a varying strength of two-body contact interactions  $Ng_0/\omega_r\lambda_m$ . The second-order phase transition between NP and SS is smeared out due to the box potential (i.e., the hard-wall boundary condition) and consequent residual photon scattering from the BEC edges, while the transition between NP and ADs is evidently first order.

The similar situation is observed by varying the number of the involved modes  $N_c$ , see Fig. S2. In this case the SS phase appears for the stronger two-body contact interactions.

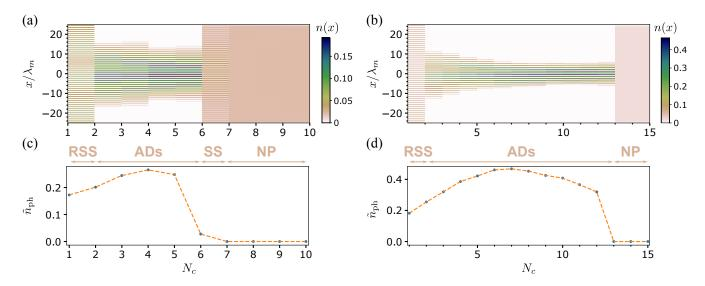


FIG. S2. Horizontal cuts through the phase diagrams of Figs. 2(a) and (b) in the main text at  $Ng_0 = 15\omega_r\lambda_m$  (a) and (c), and at  $Ng_0 = 7.5\omega_r\lambda_m$  (b) and (d). The upper (lower) row shows the corresponding change in the atomic density n(x) (the rescaled total photon number  $\tilde{n}_{\rm ph}$ ) for a varying number of involved modes  $N_c$ .

### LINEARIZED EQUATIONS

To find the collective excitation spectrum we linearize the Heisenberg equations of motion given in the main text Eq. (4) around the mean field stationary-state solutions  $\psi_0(x)$  and  $\alpha_{0,j\pm}$ . We consider the deviations from the stationary solution in the form  $\psi(x,t) = e^{-i\mu_0 t/\hbar} [\psi_0(x) + \delta \psi(x,t)]$ , where  $\mu_0$  is the corresponding chemical potential, and  $\alpha_{j\pm}(t) = \alpha_{0,j\pm} + \delta \alpha_{j\pm}(t)$ . To obtain the linearized equations we keep only linear terms in  $\delta \psi$  and  $\delta \alpha_{j\pm}$ 

$$i\frac{\partial}{\partial t}\delta\alpha_{j\pm} = -\tilde{\delta}_{c_{j}}\alpha_{j\pm} + U\mathcal{N}_{\pm 2}^{j,(0)}\alpha_{j\mp} + \int A^{j}_{\pm}(\psi_{0}^{*}\delta\psi + \psi_{0}\delta\psi^{*})dx,$$
  

$$i\frac{\partial}{\partial t}\delta\psi = \frac{1}{\hbar} \Big[\mathcal{H}_{\text{eff},0}^{(1)} + g_{0}|\psi_{0}|^{2} - \mu_{0}\Big]\delta\psi + \psi_{0}\sum_{j} \left(A^{j*}_{+}\delta\alpha_{j+} + A^{j}_{+}\delta\alpha^{*}_{j+} + A^{j*}_{-}\delta\alpha_{j-} + A^{j}_{-}\delta\alpha^{*}_{j-}\right) + g_{0}\psi_{0}^{2}\delta\psi^{*}, \quad (S12)$$

where  $\mathcal{N}_{\pm 2}^{j,(0)} = \int n_0(x) e^{\pm 2ik_j x} dx$  and  $\mathcal{H}_{\text{eff},0}^{(1)}$  corresponds to the effective single-particle Hamiltonian in the main text in Eq. (2) with inserted mean-field solutions. We also have defined  $A_{\pm}^j \equiv U(\alpha_{0,j\pm} + \alpha_{0,j\mp} e^{\pm 2ik_j x}) + \eta e^{\pm ik_j x}$  for shorthands. As linearized equations (S12) couple the deviations  $\delta\psi$  and  $\delta\alpha_{j\pm}$  to their complex conjugates, we search the solution in the form  $\delta\psi(x,t) = \delta\psi^{(+)}(x)e^{-i\omega t} + [\delta\psi^{(-)}(x)]^*e^{i\omega^* t}$  and  $\delta\alpha_{j\pm}(t) = \delta\alpha_{j\pm}^{(+)}e^{-i\omega t} + [\delta\alpha_{j\pm}^{(-)}]^*e^{i\omega^* t}$ . Substituting these ansatz in Eq. (S12) and writing down separately the equations for the positive- and negative-frequency components of the quantum fluctuations yields a set of coupled Bogoliubov-type equations,

$$\begin{split} &\omega\delta\alpha_{j\pm}^{(+)} = -\tilde{\delta}_{c_{j}}\delta\alpha_{j\pm}^{(+)} + U\mathcal{N}_{\pm 2}^{j,(0)}\delta\alpha_{j,\mp}^{(+)} + \int A_{\pm}^{j} \left[\psi_{0}^{*}\delta\psi^{(+)} + \psi_{0}\delta\psi^{(-)}\right] dx, \\ &\omega\delta\alpha_{j\pm}^{(-)} = \tilde{\delta}_{c_{j}}^{*}\delta\alpha_{j\pm}^{(-)} - U\mathcal{N}_{\pm 2}^{j,(0)*}\delta\alpha_{j\mp}^{(-)} - \int A_{\pm}^{j*} \left[\psi_{0}^{*}\delta\psi^{(+)} + \psi_{0}\delta\psi^{(-)}\right] dx, \\ &\omega\delta\psi^{(+)} = \frac{1}{\hbar} \left[\mathcal{H}_{\mathrm{eff},0}^{(1)} + g_{0}|\psi_{0}|^{2} - \mu_{0}\right]\delta\psi^{(+)} + \psi_{0}\sum_{j} \left[A_{\pm}^{j*}\delta\alpha_{j\pm}^{(+)} + A_{\pm}^{j}\delta\alpha_{j\pm}^{(-)} + A_{\pm}^{j*}\delta\alpha_{j\pm}^{(+)} + A_{\pm}^{j}\delta\alpha_{j\pm}^{(-)}\right] + g_{0}\psi_{0}^{2}\delta\psi^{(-)}, \\ &\omega\delta\psi^{(-)} = -\frac{1}{\hbar} \left[\mathcal{H}_{\mathrm{eff},0}^{(1)} + g_{0}|\psi_{0}|^{2} - \mu_{0}\right]\delta\psi^{(-)} - \psi_{0}^{*}\sum_{j} \left[A_{\pm}^{j*}\delta\alpha_{j\pm}^{(+)} + A_{\pm}^{j}\delta\alpha_{j\pm}^{(-)} + A_{\pm}^{j*}\delta\alpha_{j\pm}^{(+)} + A_{\pm}^{j}\delta\alpha_{j\pm}^{(-)}\right] - g_{0}\psi_{0}^{2*}\delta\psi^{(+)}. \end{split}$$
(S13)

This set of equations can be written in a matrix form  $\omega \mathbf{f} = \mathbf{M}_B \mathbf{f}$  with  $\mathbf{f} = (\delta \psi^{(+)}, \delta \psi^{(-)}, \delta \alpha_{m,+}^{(+)}, \delta \alpha_{m,-}^{(-)}, \delta \alpha_{m,-}^{(-)}, \ldots, \delta \alpha_{m+N_c-1,+}^{(+)}, \delta \alpha_{m+N_c-1,-}^{(-)}, \delta \alpha_{m+N_c-1,-}^{(-)})^{\mathsf{T}}$ , where the

Bogoliubov matrix has the following block structure

$$\mathbf{M}_{\mathrm{B}} = \begin{pmatrix} \frac{M_{\delta\psi\delta\psi} & \left| M_{\delta\psi\delta\alpha}^{m} \cdots & M_{\delta\psi\delta\alpha}^{m+N_{c}-1} \right|}{M_{\delta\alpha\delta\psi}^{m} & \left| M_{\delta\alpha\delta\alpha}^{m} & \\ \vdots & & \ddots & \\ M_{\delta\alpha\delta\psi}^{m+N_{c}-1} & & M_{\delta\alpha\delta\alpha}^{m+N_{c}-1} \right|} \end{pmatrix}.$$
(S14)

Here  $M_{\delta\psi\delta\psi}$  is a 2 × 2 submatrix, describing the connection between fluctuations of the wave function,

$$M_{\delta\psi\delta\psi} = \begin{pmatrix} \frac{1}{\hbar} (\mathcal{H}_{\text{eff},0}^{(1)} + g_0 |\psi_0|^2 - \mu_0) & g_0 \psi_0^2 \\ -g_0 \psi_0^{2*} & -\frac{1}{\hbar} (\mathcal{H}_{\text{eff},0}^{(1)} + g_0 |\psi_0|^2 - \mu_0) \end{pmatrix}.$$
 (S15)

In its turn,  $M^m_{\delta\psi\delta\alpha}$  ...  $M^{m+N_c-1}_{\delta\psi\delta\alpha}$  shows how fluctuations of cavity modes affects wave function fluctuations and has a form of  $2 \times 4N_c$  submatrix, where

$$M^{j}_{\delta\psi\delta\alpha} = \begin{pmatrix} \psi_{0}A^{j*}_{+} & \psi_{0}A^{j}_{+} & \psi_{0}A^{j*}_{-} & \psi_{0}A^{j}_{-} \\ -\psi^{*}_{0}A^{j*}_{+} & -\psi^{*}_{0}A^{j}_{+} & -\psi^{*}_{0}A^{j*}_{-} & -\psi^{*}_{0}A^{j}_{-} \end{pmatrix}.$$
(S16)

Similarly, the  $4N_c \times 2$  submatrix, consisting of corresponding blocks,

$$M^{j}_{\delta\alpha\delta\psi} = \begin{pmatrix} \mathcal{I}^{j}_{+*} & \mathcal{I}^{j}_{+} \\ -\mathcal{I}^{j*}_{+} & -\mathcal{I}^{j*}_{+*} \\ \mathcal{I}^{j}_{-*} & \mathcal{I}^{j}_{-} \\ -\mathcal{I}^{j*}_{-} & -\mathcal{I}^{j*}_{-*} \end{pmatrix},$$
(S17)

characterizes the influence of wave function fluctuations on cavity modes. Here we introduced the integral operators,

$$\mathcal{I}^{j}_{\pm}\xi = \int A^{j}_{\pm}(x)\psi_{0}(x)\xi dx, 
\mathcal{I}^{j}_{\pm*}\xi = \int A^{j}_{\pm}(x)\psi^{*}_{0}(x)\xi dx.$$
(S18)

Finally, the  $4N_c \times 4N_c$  submatrix, determining the influence of cavity fields fluctuations on itself, has a following nonzero blocks

$$M_{\delta\alpha\delta\alpha}^{j} = \begin{pmatrix} -\tilde{\delta}_{c_{j}} & 0 & U\mathcal{N}_{+2}^{j,(0)} & 0\\ 0 & \tilde{\delta}_{c_{j}}^{*} & 0 & -U\mathcal{N}_{+2}^{j,(0)*}\\ U\mathcal{N}_{-2}^{j,(0)} & 0 & -\tilde{\delta}_{c_{j}} & 0\\ 0 & -U\mathcal{N}_{-2}^{j,(0)*} & 0 & \tilde{\delta}_{c_{j}}^{*} \end{pmatrix},$$
(S19)

To find the collective excitation spectrum we numerically find eigenvalues  $\omega$  of the Bogoliubov matrix  $\mathbf{M}_B$ .