# A Virtual Reality Tool for Representing, Visualizing and Updating Deep Learning Models

Hannes Kath<sup>\*1,2</sup>, Bengt Lüers<sup>\*1</sup>, Thiago S. Gouvêa<sup>1,2</sup>, and Daniel Sonntag<sup>1,2</sup>

<sup>1</sup> German Research Center for Artificial Intelligence (DFKI), Oldenburg, Germany {hannes\_berthold.kath, bengt.lueers, thiago.gouvea, daniel.sonntag}@dfki.de

<sup>2</sup> University of Oldenburg, Applied Artificial Intelligence (AAI), Oldenburg, Germany

Abstract. Deep learning is ubiquitous, but its lack of transparency limits its impact on several potential application areas. We demonstrate a virtual reality tool for automating the process of assigning data inputs to different categories. A dataset is represented as a cloud of points in virtual space. The user explores the cloud through movement and uses hand gestures to categorise portions of the cloud. This triggers gradual movements in the cloud: points of the same category are attracted to each other, different groups are pushed apart, while points are globally distributed in a way that utilises the entire space. The space, time, and forces observed in virtual reality can be mapped to well-defined machine learning concepts, namely the latent space, the training epochs and the backpropagation. Our tool illustrates how the inner workings of deep neural networks can be made tangible and transparent. We expect this approach to accelerate the autonomous development of deep learning applications by end users in novel areas.

Keywords: Virtual Reality  $\cdot$  Annotation Tool  $\cdot$  Latent Space  $\cdot$  Representation Learning

### 1 Introduction

Machine learning (ML) with deep neural networks, or deep learning (DL), has achieved astonishing performance in many tasks [8], and systems based on DL are ubiquitous in our everyday lives. However, for most people these systems are black boxes—the algorithms powering them are not transparent, understandable, or even approachable. This lack of transparency raises ethical concerns [4] and limits the potential impact of ML on several novel applications. Interactive machine learning (IML) is the design and implementation of algorithms and intelligent user interface (IUI) frameworks that facilitate ML with the help of human interaction, and includes the mission to empower end users to develop their own domain-specific DL applications [13, 15].


We demonstrate a virtual reality (VR) tool for automating the common supervised ML task of assigning category labels to data inputs (e.g. classifying

<sup>\*</sup> Both authors contributed equally to this research.


images). Traditionally, such ML tasks would be implemented through a pipeline that starts with data annotation, followed by model design, training, and finally deployment. Data annotation is the human-labor-intensive task of adding metadata (e.g. category labels) to a dataset with the purpose of providing examples to guide the training of an expert-designed ML model. The training process should render the model capable of generating sufficiently accurate category labels for previously unseen data inputs. At this stage, the resulting model can be deployed to power a user-facing system. In such a traditional system, end user interaction with the system is limited to providing input data and collecting back a prediction. While such black-box interaction patterns might suffice for many purposes, we propose an alternative interaction paradigm.

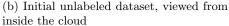
### 2 Demonstration


Our tool is an IUI consisting of a deep neural network linked to a VR interface (see section 3 for a technical description). An input dataset is represented as a cloud of points in virtual space; for demonstration purposes, we use the MNIST dataset [2], a standard set of images of handwritten numerals. When entering the virtual space, the user stands outside the point cloud; this perspective offers a broad overview of the entire data set (figure 1a). At this stage, the user can already notice that the points are distributed in space so that the cloud largely occupies the entire virtual space—even if not uniformly. To get different perspectives on the data cloud the user can move in virtual space, either by physical movement or by using a teleport mechanism (figure 1c). Once inside the cloud of points, the user will see that each point is a cube, and the images (handwritten digits, in this case) are rendered as a texture on the surface of the cubes (figure 1b). Furthermore, the user might notice some degree of topological organisation in the cloud: curvy digits like 0s and 6s will be in one region of virtual space, rectilinear digits like 1s and 7s are in another region, and neighboring data points within each region tend to represent instances of the same digit. Besides moving in virtual space, the user can also use hand gestures to assign portions of the cloud to different groups reflecting class labels (i.e. digit identity)—in other words, to annotate the data. In the current implementation, that is done by creating and placing spheres in virtual space (figure 1d) and assigning them a label (figure 1e). While non-annotated data is displayed on gray cubes, user annotated data is displayed in colored cubes indicating the assigned class (figure 1f). Annotating data will cause the underlying network to be updated, a process perceived by the user as motion, or gradual reshaping, of the cloud. Motion will be perceived as if driven by three different forces: points of same category are attracted to each other, different groups are pushed apart, and the global distribution is such that the entire space is filled. Furthermore, the user will notice that the more data points get annotated, the more pronounced is the clustering of groups. Importantly, data annotation reshapes the entire virtual space, and the position of each data point in virtual space is independent of whether it has been manually labelled: data points that are yet unlabelled will



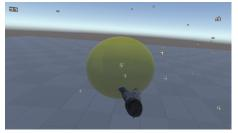
(a) Initial unlabeled dataset, viewed from (b) Initial unlabeled dataset, viewed from outside the cloud








long distances



(c) Teleport options for movement over (d) Positioning and sizing of a sphere for annotation



(e) Selecting a label of a sphere for anno- (f) Dataset after labelling some data tation

points, which appear colour-coded

Fig. 1: Steps of the annotation process from the user's point of view in the virtual space and model architecture.

#### Kath and Lüers, et al.

be spatially grouped together with labeled ones, as long as they represent similar handwritten digits. The topological organization and motion patterns observed in virtual space are direct, tangible consequences of the way the underlying deep neural network functions.

# 3 Tool Description

The interactions experienced in VR, described in section 2, arise from the workflow presented in figure 2. Effectively, the user is annotating a dataset: the more data points are labelled, the more precisely separated the category clusters will become. As a result, annotation efficiency is expected to gradually increase.

The deep neural network powering the IUI is composed of three modules: an encoder, a decoder, and a classifier (figure 3). The encoder maps input images onto a hidden layer made up of three units—in other words, it embeds images into a 3-dimensional latent representation. The choice of the number of hidden units is not arbitrary: each unit is displayed as a dimension of virtual space. While the encoder alone is responsible for *computing* the representation of input images in virtual space, the other two components are essential to guide representation *learning* [1]. The decoder maps back from 3D latent space to a reconstruction of the input image, and together with the encoder it constitutes a variational autoencoder (VAE) [7]. The classifier, a shallow perceptron, maps from latent space onto user-provided category labels and was added to encourage cluster separation. Following standard procedures for training neural networks, each of these tasks is expressed formally through a function measuring the mismatch between generated and desired outputs (objective function). Learning takes place by iterating a two-step procedure known as gradient descent: fist computing the direction in which network parameters should change to minimize the mismatch (i.e. the gradient), then taking a small step in that direction. The motions gradually reshaping the point cloud in virtual space directly reflect the iterative update of network parameters by gradient descent. Table 1 establishes a direct parallel between the perspectives of the user and of the IUI system on the steps of the workflow shown in figure 2.

# 4 Discussion and Future Work

We demonstrate an IUI tool for automating image classification in VR. An image dataset is represented as an actionable cloud of points that can be grouped into category classes with hand gestures. The architecture of the underlying neural network model consists of the combination of a VAE and a shallow classifier network, and the dynamics of the network learning process are experienced as structured motion patterns in virtual space.

We chose a VR environment as IUI framework. In addition to cognitive and immersive aspects, the advantages of VR over two-dimensional screens for visualization and interaction with complex data have been demonstrated in recent publications [3, 9, 10, 11]. Although it has been shown that annotation of data

State	User Perspective	Deep Learning Perspective
Represen- tation	resented as points in 3-dimensional virtual space. The positions of the points are not arbitrary, but show a topological organisation (e.g. curvy handwritten digits are distant from rectilinear ones, neighboring points	Images from the dataset are embed- ded in 3-dimensional latent space of a neural network. The embed- dings of the samples are not arbi- trary, but shows a topological or- ganisation (similar images produce similar embeddings, and global ar- rangement conforms to a prior dis- tribution in latent space).
Visuali- zation	different perspectives on the data	User position in virtual space is used to compute 2-dimensional pro- jections of 3-D embeddings without altering coordinate system. Manu- ally annotated samples are associ- ated to class labels.
Interaction		A larger fraction of data samples has associated class labels and can thus be used for supervised learn- ing.
Updating	After the labeling is done, the data points change their position in dis- crete time steps. Each discrete time step leads to a more accurate sort- ing of data points in virtual space.	After new annotations are avail- able, the model is fine tuned on the partially annotated dataset. Each iteration of the learning procedure leads to a more structured represen- tation of the data in latent space.
	are adjusted by an invisible force similar to magnetism: Samples of the same class are attracted to each other, while classes repel each other. This effect is also shown in	The weights of the system for calcu- lating the embeddings of the data samples are adjusted by a mathe- matical method called gradient de- scent: Samples of the same class produce similar embeddings, while classes are separated by a linear classifier using the annotations.

Table 1: Description of the four states representation, visualization, interaction and updating performed by the tool, presented from the user perspective and from the deep learning perspective.

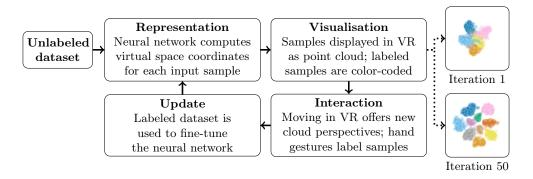


Fig. 2: Illustration of the data labelling process. The schematic figures after 1 and 50 iterations are shown two-dimensionally and colour-coded for a better illustration of the clustering process. In our tool, the clusters are three-dimensional and only samples that are already annotated are coloured.

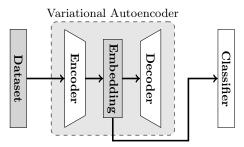


Fig. 3: Basic scheme of the deep neural network architecture

in VR has great potential in terms of time spent and cost, most projects prefer 2-dimensional interfaces [6,14]. An example of an annotation tool in VR for labelling 3D point clouds is described in [14], and another for annotating industrial datasets using deep clustering is described in [5]. In order to make the workflow of the underlying model intuitive, and in line with the principles of direct manipulation [12], we use the metaphors of space, time, and force in VR to mediate interaction with representation and updating of the underlying neural network model. While the use of the metaphor of interface space for representing embeddings is present in previous works [5, 11], the metaphors of time and force for the gradient-descent-based learning of network parameters are novel to the best of our knowledge. As a consequence, our tool complements existing elaborations with topological organisation and dynamics that enable the annotation of multiple data samples simultaneously, thus potentially improving the efficiency of the annotation process.

We are currently teaming up with domain experts in the fields of ecology and conservation sciences interested in automating sound event detection to continue co-development of the tool presented here. Our demo offers the opportunity for exploring variants regarding user actions and sensory representations of relevant aspects of neural network design and updating. As next steps, we will run qualitative user studies to evaluate design alternatives such as integrating a dialog system, as well as different model architectures. We expect that IML tools such as the IUI illustrated here will pave the way for empowering end users in establishing a different, more transparent relation with DL, and accelerate the autonomous development of applications in novel areas.

# References

- Bengio, Y., Courville, A., Vincent, P.: Representation learning: A review and new perspectives. IEEE transactions on pattern analysis and machine intelligence 35(8), 1798–1828 (2013)
- Deng, L.: The MNIST database of handwritten digit images for machine learning research [best of the web]. IEEE Signal Process. Mag. 29(6), 141– 142 (2012). https://doi.org/10.1109/MSP.2012.2211477, https://doi.org/10.1109/ MSP.2012.2211477
- Donalek, C., Djorgovski, S.G., Cioc, A., Wang, A., Zhang, J., Lawler, E., Yeh, S., Mahabal, A., Graham, M.J., Drake, A.J., Davidoff, S., Norris, J.S., Longo, G.: Immersive and collaborative data visualization using virtual reality platforms. In: Lin, J., Pei, J., Hu, X., Chang, W., Nambiar, R., Aggarwal, C.C., Cercone, N., Honavar, V.G., Huan, J., Mobasher, B., Pyne, S. (eds.) 2014 IEEE International Conference on Big Data (IEEE BigData 2014), Washington, DC, USA, October 27-30, 2014. pp. 609–614. IEEE Computer Society (2014). https://doi.org/10.1109/BigData.2014.7004282, https://doi.org/10.1109/ BigData.2014.7004282
- 4. European Commission: High-level expert group on artificial intelligence ethics guidelines for trustworthy ai (2019), https://ec.europa.eu/newsroom/dae/ document.cfm?doc\_id=60419, (accessed: 2023-01-19)
- Faragó, K., Skaf, J., Forgács, S., Hevesi, B., Lörincz, A.: Soldering data classification with a deep clustering approach: Case study of an academic-industrial cooperation. Applied Sciences 12, 6927 (07 2022). https://doi.org/10.3390/app12146927
- Kath, H., Gouvêa, T.S., Sonntag, D.: A human-in-the-loop tool for annotating passive acoustic monitoring datasets. In: Proceedings of the 32nd International Joint Conference on Artificial Intelligence, IJCAI (2023)
- 7. Kingma, D.P., Welling, M.: Auto-encoding variational bayes. arXiv preprint arXiv:1312.6114 (2013)
- LeCun, Y., Bengio, Y., Hinton, G.: Deep learning. nature 521(7553), 436–444 (2015)
- Moran, A., Gadepally, V., Hubbell, M., Kepner, J.: Improving big data visual analytics with interactive virtual reality. In: 2015 IEEE High Performance Extreme Computing Conference, HPEC 2015, Waltham, MA, USA, September 15-17, 2015. pp. 1–6. IEEE (2015). https://doi.org/10.1109/HPEC.2015.7322473, https://doi. org/10.1109/HPEC.2015.7322473
- Olshannikova, E., Ometov, A., Koucheryavy, Y., Olsson, T.: Visualizing big data with augmented and virtual reality: challenges and research agenda. J. Big Data 2, 22 (2015). https://doi.org/10.1186/s40537-015-0031-2, https://doi.org/10.1186/ s40537-015-0031-2

#### Kath and Lüers, et al.

- Prange, A., Sonntag, D.: A demonstrator for interactive image clustering and fine-tuning neural networks in virtual reality. In: Edelkamp, S., Möller, R., Rueckert, E. (eds.) KI 2021: Advances in Artificial Intelligence - 44th German Conference on AI, Virtual Event, September 27 - October 1, 2021, Proceedings. Lecture Notes in Computer Science, vol. 12873, pp. 194–203. Springer (2021). https://doi.org/10.1007/978-3-030-87626-5\_14, https://doi.org/10.1007/ 978-3-030-87626-5\_14
- Shneiderman, B.: Direct manipulation for comprehensible, predictable and controllable user interfaces. In: Moore, J.D., Edmonds, E.A., Puerta, A.R. (eds.) Proceedings of the 2nd International Conference on Intelligent User Interfaces, IUI 1997, Orlando, Florida, USA, January 6-9, 1997. pp. 33–39. ACM (1997). https://doi.org/10.1145/238218.238281, https://doi.org/10.1145/238218.238281
- Simard, P.Y., Amershi, S., Chickering, D.M., Pelton, A.E., Ghorashi, S., Meek, C., Ramos, G.A., Suh, J., Verwey, J., Wang, M., Wernsing, J.: Machine teaching: A new paradigm for building machine learning systems. CoRR abs/1707.06742 (2017), http://arxiv.org/abs/1707.06742
- Wirth, F., Quchl, J., Ota, J.M., Stiller, C.: Pointatme: Efficient 3d point cloud labeling in virtual reality. In: 2019 IEEE Intelligent Vehicles Symposium, IV 2019, Paris, France, June 9-12, 2019. pp. 1693–1698. IEEE (2019). https://doi.org/10.1109/IVS.2019.8814115, https://doi.org/10.1109/IVS. 2019.8814115
- Zacharias, J., Barz, M., Sonntag, D.: A survey on deep learning toolkits and libraries for intelligent user interfaces. DFKI Technical Report abs/1803.04818 (2018), http://arxiv.org/abs/1803.04818

8