READ: Recurrent Adaptation of Large Transformers

Sid Wang John Nguyen Ke Li Carole-Jean Wu

Meta AI {yuwang2020,ngjhn,kli26,carolejeanwu}@meta.com

Abstract

Fine-tuning large-scale Transformers has led to the explosion of many AI applications across Natural Language Processing and Computer Vision tasks. However, fine-tuning all pre-trained model parameters becomes impractical as the model size and number of tasks increase. Parameter-efficient transfer learning (PETL) methods aim to address these challenges. While effective in reducing the number of trainable parameters, PETL methods still require significant energy and computational resources to fine-tune. In this paper, we introduce **RE**current **AD**aption (READ) — a lightweight and memory-efficient fine-tuning method — to overcome the limitations of the current PETL approaches. Specifically, READ inserts a small RNN network alongside the backbone model so that the model does not have to back-propagate through the large backbone network. Through comprehensive empirical evaluation of the GLUE benchmark, we demonstrate READ can achieve a 56% reduction in the training memory consumption and an 84% reduction in the GPU energy usage while retraining high model quality compared to full-tuning. Additionally, the model size of READ does not grow with the backbone model size, making it a highly scalable solution for fine-tuning large Transformers.

1 Introduction

Large-scale transformers architecture have achieved state-of-the-art results in several Natural Language Processing (NLP) tasks [2, 5, 22, 23, 25, 33]. Scaling up the size of these models has been shown to confer various benefits, such as improved model prediction performance and sample efficiency [9, 14, 34]. The conventional paradigm is to pre-train large-scale models on generic web-scale data and fine-tune the models to downstream tasks. However, fine-tuning these models has become prohibitively expensive.

Since 2018, the model size has increased by almost two orders of magnitude faster than GPU memory [20], resulting in prohibitively high cost to advance AI technologies [36]. Only a few

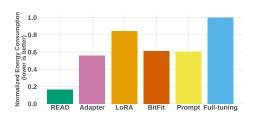


Figure 1: The normalized energy consumption relative to full-tuning on GLUE tasks.

well-funded institutions have the resources to fine-tune these models. Parameter-efficient transfer learning (PETL) [1, 13, 15, 16, 18, 19, 38] has emerged as a promising solution to overcome the challenges of full fine-tuning. Parameter-efficient transfer learning techniques aim to address these challenges by leveraging smaller and more task-specific models to efficiently adapt the pre-trained model's parameters to the target task. Additive (e.g., adapters): Inserting small modules into the transformer blocks [13]. Soft Prompts (e.g., prefix-tuning) [18, 19]: Small parameters concatenated

with input embeddings [19]. Reparameterization (e.g., Lora [15]): Leverage low-rank representations to minimize the number of parameters. Partial (e.g., BitFit) [38]: Fine-tuning only a few network layers and fine-tuning only the biases in the case of BitFit.

However, all these methods either come with additional inference latency [13] or reduces only a small amount of memory requirement during training — the primary motivation of PETL. Figure 1 illustrates that parameter-efficient methods, while tuning only a small percentage of the overall parameters, still consume significant energy to fine-fine. Since the updated parameters are inside the backbone language models, to calculate gradients for these parameters for backpropagation, PETL methods need to run the backward pass through the sizeable pre-trained language models. This prevents PETL methods from being applied to many real-world applications with limited computational resources.

Recent works of Side-Tuning [39] and Ladder-Side Tuning (LST) [29] propose to use a side network that takes intermediate activations from the backbone networks to reduce the need to backpropagate through the large backbone layer. It thus reduces training memory requirement. However, both Side-Tuning and LST have significant drawbacks. In Side-Tuning, the side network only consumes the original inputs, leaving the informative intermediate results from the backbone unused. LST overcomes this problem by using a side Transformer. However, Transformers are challenging to train [21]. Moreover, LST requires an extra pretraining stage to extract a sub-Transformer from the backbone and use it to initialize the side network, increasing the cost of fine-tuning. Additionally, the size of the side-Transformer and the backbone increase, making this approach hard to scale (Figure 5).

To overcome these challenges, we introduce REcurrent ADaption (READ), a lightweight parameter and memory efficient fine-tune method that inserts a small RNN network to the side backbone model. We show that READ can achieve comparable model quality to fine-tuning while saving more than 84% on energy consumption.

Our contributions The key contributions of this work are summarized as follows:

- We overcome the limitations of PETL and side-tuning methods by proposing **RE**current **AD**aptation (READ), a simple yet effective side-tuning design that requires no pretraining of the side network a prerequisite of prior side-tuning techniques.
- We conduct thorough experiments on various NLP benchmarks, showcasing the strong performance and high efficiency of READ. On the GLUE benchmark, READ achieves competitive accuracy compared to a range of fine-tuning approaches while reducing the model training memory consumption by 56% and GPU energy usage by 84% relative to full-tuning (Figure 2), at almost no costs of inference latency and memory (Figure 6).
- We demonstrate that READ is a highly scalable solution to fine-tune large transformers and is independent of the backbone model size (Figure 5).
- We provide theoretical justification on how READ utilizes the backbone hidden state to perform side-tuning (Section 2.1).

2 Breaking Down REcurrent ADaptation (READ)

2.1 What is READ?

Figure 3 demonstrates the mechanism of READ fine-tuning on an encoder-decoder transformer backbone \mathcal{T} . We freeze \mathcal{T} throughout training, and initialize a trainable neural network named READ at both encoder and decoder. The major component of READ is a standard RNN, together with a *Joiner* network where multiple sources of information join to produce the inputs for RNN. During a forward pass, we first run through \mathcal{T} independently from READ, and cache necessary intermediate results at every transformer layer. Next, we iteratively compute the RNN hidden states at encoder and then decoder. Lastly, we add the outputs of RNN and \mathcal{T} to obtain the new final state.

We summarize the following key properties of the proposed READ network as follows:

• Forward pass is completely separated from the backbone \mathcal{T} . This way, backward propagation will never flow through \mathcal{T} , hence reducing the training memory needed for caching nonlinear activations of \mathcal{T} [29].

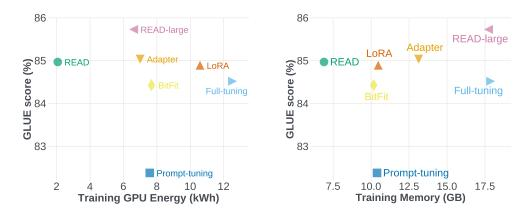


Figure 2: Comparing READ and other fine-tuning methods over GLUE tasks on training energy and peak training memory relative to full-tuning. The y-axis is the average metric over 7 GLUE tasks. (left) The x-axis is the cumulative training energy in KWh. (right) The x-axis is the GPU peak training memory during training.

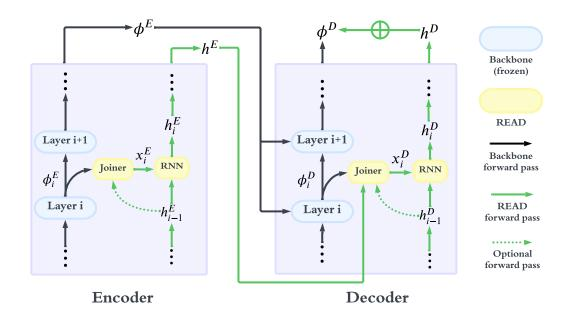


Figure 3: READ Fine-Tuning Mechanism.

- Only RNNs and feed-forward networks (FFNs) are involved, with no attention mechanism. This improves usability and training efficiency because it requires no pre-training or pruning. READ is ready to be plugged and used.
- Because of the recurrent nature of READ, the number of trainable parameters does not increase with backbone layers. The number of trainable model parameters grows sub-linearly along with the backbone size.
- Consumes without modifying the intermediate results from backbone ¹.

¹One advantage, which is beyond the scope of this paper, is that we can *multi-task* with multiple READ networks but only needs one pass through the backbone, reducing training costs and inference time.

2.2 How does READ work?

Let us begin by understanding what READ actually learns. To simplify our terminologies, let $\mathcal{L}_1, \dots, \mathcal{L}_N$ be transformer layers in the backbone \mathcal{T} , and $\phi_i = (\phi_i^1, \dots, \phi_i^m)$ be the output hidden states at \mathcal{L}_i for given inputs X of length m. Many fine-tuning methods directly modify ϕ_i , either through updating the backbone weights, such as full tuning and partial tuning, or via injecting learnable parameters into the middle of the backbone, like Adapter, LoRA, Prompt tuning, etc. On the other hand, **READ learns the** *correction* to ϕ_i needed for a new task.

Definition 2.1 (*Correction*). Let \mathcal{T}' be a perturbation of \mathcal{T} , and ϕ'_i be the hidden states at layer \mathcal{L}'_i of \mathcal{T}' . We define $\phi'_i - \phi_i$ to be a *correction* to ϕ_i , and denote it by $\delta \phi_i$.

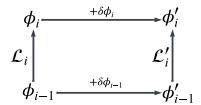


Figure 4: Commuting diagram for correction.

By Definition 2.1, the diagram in Figure 4 commutes. Indeed, we will show under appropriate assumptions that if \mathcal{T}' is a fine-tuned (e.g. with Adapter or LoRA) version of \mathcal{T} , then the following equation systems gives the first order approximation h_i of the true *correction* $\delta \phi_i$:

$$\begin{cases} \psi_i^{\alpha} = \Phi_i \cdot \mathcal{F}_i h_{i-1}^{\alpha} + \sum_{\beta=1}^m \sigma_i^{\alpha\beta} \Psi_i \cdot \mathcal{F}_i h_{i-1}^{\beta} \\ x_i^{\alpha} = [\phi_i^{\alpha T}, \psi_i^{\alpha T}]^T \\ h_i^{\alpha} = \mathcal{G}_i (\mathcal{H}_i x_i^{\alpha} + h_{i-1}^{\alpha}) \end{cases}$$
(1)

for $\alpha=1,\cdots,m^2$. Here, $\sigma_i^{\alpha\beta}$ and ϕ_i^{α} are cached attention scores and hidden states, $\mathcal{F}_i,\mathcal{G}_i,\mathcal{H}_i$ are (non-linear) transformations on \mathbb{R}^d , and Φ_i,Ψ_i are matrix-valued linear functions taking only cached values from \mathcal{L}_i . Most importantly, (1) does not involve attention mechanism, as all operations only act on the column space of ϕ . The major step of deriving (1) is to extract an inductive formula for the corrections $\delta\phi$ from the following identity, an equivalent form of Figure 4:

$$\mathcal{L}_i(\phi_{i-1}) + \delta\phi_i = \mathcal{L}'_i(\phi_{i-1} + \delta\phi_{i-1}). \tag{2}$$

We leave the math details to Appendix A.

In practice, we rely on a neural network — READ — to model the equation system (1) (i.e. Figure 3), which

- uses a simple *Joiner* network (combining the first two equations of 1) to compute x_i ; we substitute $\mathcal{F}_i, \mathcal{G}_i, \mathcal{H}_i, \Phi_i, \Psi_i$ in (1) with either FFNs or linear layers and fuse the learnable parameters across all indices is for parameter efficiency and scalability;
- adopts RNN to model the last equation of (1).

For further modeling details in READ experiments and a comprehensive forward algorithm of READ, refer to Appendix B and C.

3 Experiment Setup

3.1 Baseline and Other State-of-the-Art Designs

We compare READ against full tuning and other commonly-used PETL methods.

²The equation system (1) only applies to self-attention, and we will derive a similar formula for decoder where cross-attention is present in Appendix A.

Full tuning is not an efficient fine-tuning method but serves as a strong baseline for performance.

BitFit [3] tunes only bias terms of the model during training.

Prompt-tuning [17] inserts trainable prompt vectors to the inputs' embedding vectors.

Adapters [13] appends a small residual MLP after every attention and feed-forward layer. We experiment with the sequential adapter version by Houlsby et al. [13].

LoRA [15] inserts trainable low-rank matrices into each layer of the backbone Transformer model to parameterize the weights' changes.

For all PETL methods and READ, we keep the backbone transformer frozen throughout the training and only update the new parameters.

3.2 Datasets

We evaluate READ and the baselines on the GLUE [31] benchmarks. These benchmarks cover a variety of NLP tasks, including linguistic acceptability (CoLA [32]), paraphrase detection (MRPC [10], QQP [8], STS-B [6]), natural language inference (MNLI [35], QNLI [27]), and sentiment classification (SST-2)³. In GLUE, the original test set labels are not publicly available. Instead, we follow [40] and [16] to create a test set for each task as follows: if the training set contains less than 10k samples, we equally split the original validation set into two subsets and treat them as new validation and test sets; otherwise, we use the original validation set as the test set, and split 1k from the training set as the new validation set. For MNLI, we use the mismatched set as the validation set and the matched set as the test set. We report the dataset sizes in Appendix C.2.

3.3 Model Specification and Experimental Details

We adopt the encoder-decoder T5 [24] model as our backbone transformer. We use $T5_{BASE}$ for all of our experiments, and also use $T5_{LARGE}$ for READ experiments, which we denote by READ-large. We perform fine-tuning on each dataset for up to 30 epochs and do an early stop once validation metric stops improving. For READ, we experiment with $\{128, 256\}$ as RNN hidden dimensions, $\{RNN, LSTM, GRU\}$ as RNN architectures. For PETL baselines, we experiment with $\{32, 64\}$ as Adapters' bottleneck sizes, $\{8, 32\}$ as LoRA's ranks, and $\{10, 20, 30\}$ as Prompt-tuning's prompt sizes. For all experiments, we conduct a grid search for learning rates in between $[1 \times 10^{-6}, 3 \times 10^{-3}]$ on log scale for up to 32 rounds. We choose the hyperparameters that achieve the best validation scores and report their test scores. Complete setup and hyperparameters detail are in Appendix C.3.

3.4 Energy Consumption Measurement

Higher training efficiency translates to lower energy consumption. To demonstrate the training efficiency benefit of READ, we measure and report the training GPU energy consumption (in kWh) for every experiment. We adopt the following commonly-used methodology to measure and estimate the model training energy consumption. We take the GPU resource utilization into account when computing the corresponding energy consumption by assuming a simple linear relationship between GPU utilization and its power consumption. Assume a training experiment endures H hours on GPUs, with power consumption of p_0 kW, at the GPU utilization level (summed over all GPU nodes) u(t) (in percent). Then the total energy consumption (in kWh) is given by

$$E = \int_0^H \frac{u(t)}{100} \cdot p_0 dt = H \cdot \left(\frac{1}{H} \int_0^H u(t) dt\right) \cdot \frac{p_0}{100}.$$
 (3)

In practice, we sample u(t) at the granularity of minutes throughout training using NVIDIA's System Management Interface (smi). We then calculate its cumulative sum $\overline{U} = \sum_{i=1}^{60H} u_i$, thereby we can approximate the right hand side of Equation (3) by

$$H \cdot \frac{\sum_{i=1}^{60H} u_i}{60H} \cdot \frac{p_0}{100} = \overline{U} \cdot \frac{p_0}{6000}.$$
 (4)

³We exclude RTE from GLUE due to its small size compared to other tasks

Table 1: Performance and energy consumption results of all methods on GLUE tasks. We report the accuracy for SST-2, MNLI, QNLI, and Matthew's Correlation for CoLA. For STS-B we report the average of Pearson correlation and Spearman correlation. For MRPC and QQP, we report the average of F1 score and accuracy. For all tasks, we report the average score on 3 different seeds. Bold fonts indicate the best results of that column.

Method	Trainable Params (%)		Energy (kWh)	CoLA	MNLI	QNLI	MRPC	QQP	SST-2	STS-B	Avg.
	Baselines										
Full-tuning	100	0.77	12.52	53.97	86.17	90.87	86.88	89.71	92.89	88.19	84.52
Adapter	0.96	0.50	6.99	52.56	85.68	92.89	87.84	88.95	93.12	87.51	85.04
LoRA	0.48	0.68	10.58	51.70	85.20	92.72	88.07	88.92	93.46	86.97	84.89
BitFit	0.06	0.47	7.68	50.92	85.28	92.58	86.32	88.70	94.15	86.94	84.43
Prompt-tuning	0.01	0.50	6.45	42.71	79.38	91.73	86.04	88.74	93.12	84.96	82.38
Our method											
READ	0.80	0.43	2.06	52.59	85.25	92.93	87.09	89.10	93.80	87.77	84.97
READ-large	0.32	0.62	6.62	54.05	87.29	93.68	87.70	89.34	93.92	88.58	85.73

When reporting the energy consumption analysis for READ and other designs (see Section 4), we use $p_0 = 0.25$ kW for a NVIDIA V100 32 GB GPU ⁴ for Equation (4).

4 Evaluation Results

We train and evaluate each method on all the GLUE tasks. We take the cumulative energy consumption and measure the peak GPU during training. In this section, we report and analyze the results on the GLUE Benchmarks. Every method other than READ in this Section is not memory-efficient, and we postpone the comparison with LST to Appendix C.1 due to its memory-efficient nature.

READ outperforms other methods while consuming significantly lower energy: Figure 2 (left) illustrates that READ can reduce the GPU energy consumption by up to 90% as compared to full-tuning. READ lowers the GPU memory footprint by 56% while retraining the same model accuracy. While PETL methods such as LoRA, BitFit or Adapter reduces the number of trainable parameters, they do not reduce the compute cost to fine-tune which we believe is the underlying optimization objective for PETL. Table 1 shows the performance of all the methods on GLUE with T5_{BASE}. Other than Adapter, READ outperforms all parameter-efficient methods while consuming at least 68% less energy. Compared to Adapter, READ achieves lower model accuracy but by only less than 0.1% while using 70% less energy. More interestingly, READ with T5_{LARGE} (i.e. READ-large) achieves better performance than all the other methods and consumes similar or less energy compared to other methods. For example, READ-large outperforms Full-tuning and Adapter by 1.4% and 0.8% with 69% and 5% less energy, respectively.

READ consumes less training memory: Figure 2 (right) shows the design space trade-off between model quality performance and memory footprint. READ improves the training memory requirement by at least 25% compared to all the other baselines while achieving similar or better performance. READ with $T5_{LARGE}$ consumes similar amount of memory as full-tuning with $T5_{BASE}$. As the backbone size increases, the memory savings achieved by READ become increasingly significant in comparison to the other PETL methods, as depicted in Figure 5 (right). Notably, at the $T5_{3B}$ backbone level, these savings reach as high as 43%. This observation suggests that READ is remarkably effective in the regime of fine tuning large Transformers.

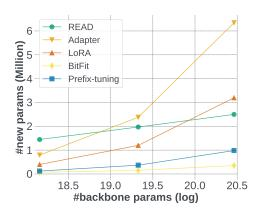
READ is scalable: As shown in Figure 5 (left), the number of trainable parameters of READ scale more slowly as compared to the other PETL methods. READ's number of parameters exhibits a log-linear growth pattern as the T5 backbone model size increases. In fact, the recurrent nature of READ makes its tunable size independent from the number of backbone layers, making READ a more suitable choice for fine-tuning large Transformers in practice.

⁴250W comes from the datasheet on NVIDIA's website

Table 2: Average inference memory consumption (GB) for every method with different backbones on GLUE benchmark.

	READ	Adapter	LoRA	Prompt	Bias	Full
T5 _{SMALL}	0.317	0.303	0.302	0.301	0.301	0.300
$T5_{BASE}$	0.966	0.952	0.948	0.948	0.945	0.943
$T5_{LARGE}$	2.943	2.936	2.925	2.925	2.914	2.912
$T5_{3B}$	10.885	10.878	10.866	10.894	10.855	10.853

READ achieves competitive inference latency and memory efficiency: As Figure 6 (left) and Table 2 indicate, READ achieves comparable inference latency and memory requirement as the other PETL methods. To assess the inference memory impact of READ more comprehensively, we use Figure 6 (right) to demonstrate that, as the backbone size increases, the inference memory growth (relative to Full-tuning) of READ becomes less noticeable and decays to a similar extent as the other methods at T5_{LARGE}.



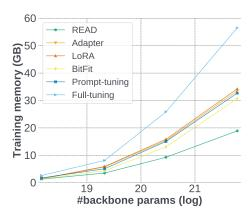
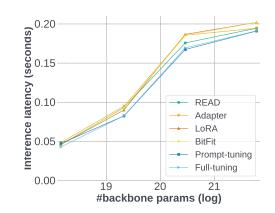


Figure 5: (left) The number of trainable parameters as the backbone model size increases. (right) The peak training memory as the backbone model size increases. For backbone models we use $T5_{SMALL}$, $T5_{BASE}$, $T5_{LARGE}$. For the memory plot (right) we also include $T5_{3B}$, and use batch size 48 on MNLI.

5 Related Work

5.1 Parameter-efficient Transfer Learning

There has been an explosion of generative AI applications in recent months [4, 28, 30, 33]. However, the ability to fine-tune large transformers is primarily limited by the growing compute cost required to adapt and serve these models. Parameter-efficient transfer learning (PETL) [1, 13, 18–20, 29, 38] aims to solve this problem by training only a small set of parameters. There are many PETL methods which we defer the reader to [20] for a more comprehensive overview. In this section, we will summarize the most popular PETL methods which we used as baselines. Adapter-based approaches [12, 13] insert small learnable modules between pre-trained model layers and only update these adapters during fine-tuning, reducing computational cost and memory requirements. Low-Rank Adaptation (LoRA) [15] injects trainable rank decomposition matrices into each layer of the Transformer model. BitFit [38] fine-tunes only the biases of the model. Prompt-tuning [18] is a successor of Prefix-Tuning [19], which adds a continuous task-specific prompt to the input. In contrast, current PETL approaches aim to minimize the number of parameters trained. These approaches do not lead to memory efficiency, a more meaningful objective than parameter efficiency. This work proposes READ, simple memory-efficient methods by inserting a small recurrent network into the backbone.



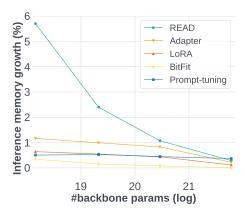


Figure 6: (left) Inference latency as backbone model size increases. (right) Inference memory growth (relative to full-tuning) in percentage as backbone model size increases (all methods have very similar inference memory and we have to use a percentage plot to distinguish them). In both figures, we use T5_{SMALL}, T5_{BASE}, T5_{LARGE}, and T5_{3B} as backbones.

5.2 Memory-Efficient Training

Memory-efficient training reduces memory consumption by reducing the storage of intermediate activations [29]. Gradient checkpointing [7] reduces memory consumption during backpropagation by storing a subset of intermediate activations and recomputing them as needed, trading time for memory. Reversible layers [11] reconstruct each layer's activations from the next layer's activations. ZeRO [26] partitions model states, gradients, and optimizer states across multiple devices for distributed training, significantly reducing memory redundancy. Layer-wise Adaptive Rate Scaling (LARS) [37] dynamically scales learning rates for different layers, reducing memory overhead associated with large gradients and enabling the training of large models with limited memory.

5.3 Sidenet Tuning

Side-tuning [39] adds a lightweight side network alongside the pre-trained model. During training, the side network and the task-specific head are updated while the pre-trained model's parameters are kept fixed. The side network learns to modulate the pre-trained model's activations, allowing it to adapt to the new task without altering the base model. Ladder side-tuning [29] hierarchically adds multiple side networks, with each side network responsible for modulating the activations of a specific layer in the pre-trained model. While READ takes inspiration from Side-Tuning and LST, we would like to highlight significant differences between READ and prior works. First, READ only contains a single RNN block which takes in the hidden state of the backbone network in a recurrent manner. This way, the number of parameters to fine-tune does not increase with the size of the backbone, whereas LST attaches multiple transformer blocks to the backbone network. When the backbone gets larger, the size of the LST network also gets larger. Secondly, Side-Tuning uses an additive side network to sum its representation with the backbone network in only the last layer. READ consumes the backbone's hidden state at every layer to iteratively calculate its RNN states. The recurrence nature of RNN allows information to flow from one layer to the next, which is why READ outperforms other PETL methods. Last, our fine-tuning is transformer-free as only RNN and Feed-Forward Network (FNN) structures are used in READ and require no transformer or attention mechanism. We may use a randomly initialized READ network without going through pre-training like in LST or exploiting any subtle tricks for training a transformer.

6 Conclusion and Limitations

Limitations. Due to our limited computing resources, we could not scale the backbone to an even larger scale. A future direction is to fine-tune READ on Llama-7B [30] or even larger variants.

Another direction can be studied if READ can generalize well in a low-data regime. A drawback of READ is its tendency to require more epochs to converge on small datasets than other PETL methods. Consequently, although READ is more efficient in per-unit time computations, it may not yield significant overall consumption gains when a task has few data points. We leave investigating READ on the low-data regime as future work.

Conclusion. In this paper, we propose REcurrent ADaption (READ), a lightweight and efficient parameter and memory-efficient fine-tuning method, for large-scale transformers. We show that READ achieves comparable accuracy to full fine-tuning while saving more than 84% of energy consumption and reducing training memory consumption by 56% relative to full-tuning. We demonstrate the scalability of READ because READ is independent of backbone model size. We hope that READ can make fine-tuning large models more accessible to a broader range of researchers and applications.

References

- [1] Armen Aghajanyan, Luke Zettlemoyer, and Sonal Gupta. Intrinsic dimensionality explains the effectiveness of language model fine-tuning. *arXiv* preprint arXiv:2012.13255, 2020.
- [2] Hangbo Bao, Li Dong, Songhao Piao, and Furu Wei. Beit: Bert pre-training of image transformers. *arXiv preprint arXiv:2106.08254*, 2021.
- [3] Elad Ben-Zaken, Shauli Ravfogel, and Yoav Goldberg. Bitfit: Simple parameter-efficient fine-tuning for transformer-based masked language-models. *ArXiv*, abs/2106.10199, 2021.
- [4] Stella Biderman, Hailey Schoelkopf, Quentin Anthony, Herbie Bradley, Kyle O'Brien, Eric Hallahan, Mohammad Aflah Khan, Shivanshu Purohit, USVSN Sai Prashanth, Edward Raff, et al. Pythia: A suite for analyzing large language models across training and scaling. *arXiv* preprint arXiv:2304.01373, 2023.
- [5] Tom Brown, Benjamin Mann, Nick Ryder, Melanie Subbiah, Jared D Kaplan, Prafulla Dhariwal, Arvind Neelakantan, Pranav Shyam, Girish Sastry, Amanda Askell, et al. Language models are few-shot learners. *Advances in neural information processing systems*, 33:1877–1901, 2020.
- [6] Daniel Matthew Cer, Mona T. Diab, Eneko Agirre, Iñigo Lopez-Gazpio, and Lucia Specia. Semeval-2017 task 1: Semantic textual similarity multilingual and crosslingual focused evaluation. In *International Workshop on Semantic Evaluation*, 2017.
- [7] Tianqi Chen, Bing Xu, Chiyuan Zhang, and Carlos Guestrin. Training deep nets with sublinear memory cost, 2016.
- [8] Zihang Chen, Hongbo Zhang, Xiaoji Zhang, and Leqi Zhao. Quora question pairs. 2017.
- [9] Hyung Won Chung, Le Hou, Shayne Longpre, Barret Zoph, Yi Tay, William Fedus, Eric Li, Xuezhi Wang, Mostafa Dehghani, Siddhartha Brahma, et al. Scaling instruction-finetuned language models. *arXiv preprint arXiv:2210.11416*, 2022.
- [10] William B. Dolan and Chris Brockett. Automatically constructing a corpus of sentential paraphrases. In *International Joint Conference on Natural Language Processing*, 2005.
- [11] Aidan N. Gomez, Mengye Ren, Raquel Urtasun, and Roger B. Grosse. The reversible residual network: Backpropagation without storing activations, 2017.
- [12] Junxian He, Chunting Zhou, Xuezhe Ma, Taylor Berg-Kirkpatrick, and Graham Neubig. Towards a unified view of parameter-efficient transfer learning. arXiv preprint arXiv:2110.04366, 2021.
- [13] Neil Houlsby, Andrei Giurgiu, Stanislaw Jastrzebski, Bruna Morrone, Quentin De Laroussilhe, Andrea Gesmundo, Mona Attariyan, and Sylvain Gelly. Parameter-efficient transfer learning for nlp. In *International Conference on Machine Learning*, pages 2790–2799. PMLR, 2019.
- [14] Jeremy Howard and Sebastian Ruder. Universal language model fine-tuning for text classification. *arXiv preprint arXiv:1801.06146*, 2018.

- [15] Edward J Hu, Yelong Shen, Phillip Wallis, Zeyuan Allen-Zhu, Yuanzhi Li, Shean Wang, Lu Wang, and Weizhu Chen. Lora: Low-rank adaptation of large language models. *arXiv* preprint arXiv:2106.09685, 2021.
- [16] Rabeeh Karimi Mahabadi, James Henderson, and Sebastian Ruder. Compacter: Efficient low-rank hypercomplex adapter layers. Advances in Neural Information Processing Systems, 34:1022–1035, 2021.
- [17] Brian Lester, Rami Al-Rfou, and Noah Constant. The power of scale for parameter-efficient prompt tuning. *ArXiv*, abs/2104.08691, 2021.
- [18] Brian Lester, Rami Al-Rfou, and Noah Constant. The power of scale for parameter-efficient prompt tuning. *arXiv preprint arXiv:2104.08691*, 2021.
- [19] Xiang Lisa Li and Percy Liang. Prefix-tuning: Optimizing continuous prompts for generation. In *Proceedings of the 59th Annual Meeting of the Association for Computational Linguistics and the 11th International Joint Conference on Natural Language Processing (Volume 1: Long Papers)*, pages 4582–4597, Online, August 2021. Association for Computational Linguistics. doi: 10.18653/v1/2021.acl-long.353. URL https://aclanthology.org/2021.acl-long.353.
- [20] Vladislav Lialin, Vijeta Deshpande, and Anna Rumshisky. Scaling down to scale up: A guide to parameter-efficient fine-tuning, 2023.
- [21] Liyuan Liu, Xiaodong Liu, Jianfeng Gao, Weizhu Chen, and Jiawei Han. Understanding the difficulty of training transformers. In *Conference on Empirical Methods in Natural Language Processing*, 2020.
- [22] Yinhan Liu, Myle Ott, Naman Goyal, Jingfei Du, Mandar Joshi, Danqi Chen, Omer Levy, Mike Lewis, Luke Zettlemoyer, and Veselin Stoyanov. Roberta: A robustly optimized bert pretraining approach. *arXiv preprint arXiv:1907.11692*, 2019.
- [23] Jiasen Lu, Dhruv Batra, Devi Parikh, and Stefan Lee. Vilbert: Pretraining task-agnostic visiolinguistic representations for vision-and-language tasks. *Advances in neural information processing systems*, 32, 2019.
- [24] Colin Raffel, Noam M. Shazeer, Adam Roberts, Katherine Lee, Sharan Narang, Michael Matena, Yanqi Zhou, Wei Li, and Peter J. Liu. Exploring the limits of transfer learning with a unified text-to-text transformer. *ArXiv*, abs/1910.10683, 2019.
- [25] Colin Raffel, Noam Shazeer, Adam Roberts, Katherine Lee, Sharan Narang, Michael Matena, Yanqi Zhou, Wei Li, and Peter J Liu. Exploring the limits of transfer learning with a unified text-to-text transformer. *The Journal of Machine Learning Research*, 21(1):5485–5551, 2020.
- [26] Samyam Rajbhandari, Jeff Rasley, Olatunji Ruwase, and Yuxiong He. Zero: Memory optimizations toward training trillion parameter models, 2020.
- [27] Pranav Rajpurkar, Jian Zhang, Konstantin Lopyrev, and Percy Liang. Squad: 100,000+ questions for machine comprehension of text. *ArXiv*, abs/1606.05250, 2016.
- [28] Robin Rombach, Andreas Blattmann, Dominik Lorenz, Patrick Esser, and Björn Ommer. High-resolution image synthesis with latent diffusion models. In *Proceedings of the IEEE/CVF Conference on Computer Vision and Pattern Recognition*, pages 10684–10695, 2022.
- [29] Yi-Lin Sung, Jaemin Cho, and Mohit Bansal. Lst: Ladder side-tuning for parameter and memory efficient transfer learning. *arXiv preprint arXiv:2206.06522*, 2022.
- [30] Hugo Touvron, Thibaut Lavril, Gautier Izacard, Xavier Martinet, Marie-Anne Lachaux, Timothée Lacroix, Baptiste Rozière, Naman Goyal, Eric Hambro, Faisal Azhar, et al. Llama: Open and efficient foundation language models. *arXiv preprint arXiv:2302.13971*, 2023.
- [31] Alex Wang, Amanpreet Singh, Julian Michael, Felix Hill, Omer Levy, and Samuel R. Bowman. Glue: A multi-task benchmark and analysis platform for natural language understanding. *ArXiv*, abs/1804.07461, 2018.

- [32] Alex Warstadt, Amanpreet Singh, and Samuel R. Bowman. Neural network acceptability judgments. *Transactions of the Association for Computational Linguistics*, 7:625–641, 2018.
- [33] Jason Wei, Maarten Bosma, Vincent Y Zhao, Kelvin Guu, Adams Wei Yu, Brian Lester, Nan Du, Andrew M Dai, and Quoc V Le. Finetuned language models are zero-shot learners. *arXiv* preprint arXiv:2109.01652, 2021.
- [34] Jerry Wei, Jason Wei, Yi Tay, Dustin Tran, Albert Webson, Yifeng Lu, Xinyun Chen, Hanxiao Liu, Da Huang, Denny Zhou, et al. Larger language models do in-context learning differently. arXiv preprint arXiv:2303.03846, 2023.
- [35] Adina Williams, Nikita Nangia, and Samuel R. Bowman. A broad-coverage challenge corpus for sentence understanding through inference. In *North American Chapter of the Association for Computational Linguistics*, 2017.
- [36] Carole-Jean Wu, Ramya Raghavendra, Udit Gupta, Bilge Acun, Newsha Ardalani, Kiwan Maeng, Gloria Chang, Fiona Aga, Jinshi Huang, Charles Bai, Michael Gschwind, Anurag Gupta, Myle Ott, Anastasia Melnikov, Salvatore Candido, David Brooks, Geeta Chauhan, Benjamin Lee, Hsien-Hsin Lee, Bugra Akyildiz, Maximilian Balandat, Joe Spisak, Ravi Jain, Mike Rabbat, and Kim Hazelwood. Sustainable ai: Environmental implications, challenges and opportunities. In D. Marculescu, Y. Chi, and C. Wu, editors, *Proceedings of Machine Learning and Systems*, volume 4, pages 795–813, 2022.
- [37] Yang You, Igor Gitman, and Boris Ginsburg. Large batch training of convolutional networks, 2017.
- [38] Elad Ben Zaken, Shauli Ravfogel, and Yoav Goldberg. Bitfit: Simple parameter-efficient fine-tuning for transformer-based masked language-models, 2022.
- [39] Jeffrey O Zhang, Alexander Sax, Amir Zamir, Leonidas Guibas, and Jitendra Malik. Side-tuning: a baseline for network adaptation via additive side networks. In *Computer Vision–ECCV 2020: 16th European Conference, Glasgow, UK, August 23–28, 2020, Proceedings, Part III 16*, pages 698–714. Springer, 2020.
- [40] Tianyi Zhang, Felix Wu, Arzoo Katiyar, Kilian Q. Weinberger, and Yoav Artzi. Revisiting few-sample bert fine-tuning. *ArXiv*, abs/2006.05987, 2020.

A Appendix

A.1 Revisit Transformer

In this subsection, we briefly revisit the computation of transformer and introduce some convenient notations for the future. Let \mathcal{T} be a transformer of dimension d with N layers $\mathcal{L}_1, \dots, \mathcal{L}_N$. At each layer \mathcal{L}_i , let the feed-forward network be \mathcal{F}_i and multihead-attention be \mathcal{A}_i . Given a context sequence of m tokens, we can express each layer as a mapping from $\mathbb{R}^{m \times d}$ to $\mathbb{R}^{m \times d}$ as follows:

$$\mathcal{L}_i = (\mathcal{F}_i^* + I) \circ \mathcal{A}_i^* + I, \tag{5}$$

where I represents the identity mapping, \circ denotes mapping composition, and $\mathcal{F}_i^* =: \mathcal{F}_i \circ LN$, $\mathcal{A}_i^* =: \mathcal{A}_i \circ LN$ (i.e. compositions with layer-normalization). Further, we define $\mathcal{R}_i = (\mathcal{F}_i^* + I) \circ \mathcal{A}_i^*$ so as to write layer mapping as $\mathcal{L}_i = \mathcal{R}_i + I$.

A.2 Derivations of READ

Following the notations in Subsection A.1, we derive an inductive formula for the *corrections*:

$$\delta\phi_{i} = \phi'_{i} - \phi_{i}
= (\mathcal{R}'_{i} + I)(\phi'_{i-1}) - (\mathcal{R}_{i} + I)(\phi_{i-1})
= \mathcal{R}'_{i}(\phi'_{i-1}) - \mathcal{R}_{i}(\phi_{i-1}) + (\phi'_{i-1} - \phi_{i-1})
= \mathcal{R}'_{i}(\phi'_{i-1}) - \mathcal{R}_{i}(\phi_{i-1}) + \delta\phi_{i-1}
= (\mathcal{R}'_{i-1} - \mathcal{R}_{i})(\phi'_{i-1}) + (\mathcal{R}_{i}(\phi'_{i-1}) - \mathcal{R}_{i}(\phi_{i-1})) + \delta\phi_{i-1}
= \delta\mathcal{R}_{i}(\phi'_{i-1}) + J\mathcal{R}_{i}\delta\phi_{i-1} + \delta\phi_{i-1}.$$
(6)

Here $\delta \mathcal{R}_i$ denotes the operator difference $\mathcal{R}'_i - \mathcal{R}_i$, and $J\mathcal{R}_i$ is the Jacobian matrix of $\mathcal{R}_i(\cdot)$ evaluated at some point lying on the line segment from ϕ_{i-1} to ϕ'_{i-1} . To simplify our arguments, we (1) assume that $J\mathcal{R}_i$ takes value at ϕ_{i-1} , (2) let \mathcal{T}' be the consequence of fine-tuning with Adapter or LoRA (applied at FFN layers \mathcal{F}_i). We use \mathcal{P} to denote a common module adopted by Adapter and LoRA which consists of a down projection matrix to a lower dimension possibly followed by a non-linear activation, and then composed with an upper projection back to the original dimension⁶. Under these assumptions, the first term of the RHS in (6) now becomes

$$\delta \mathcal{R}_{i}(\phi'_{i-1}) = \begin{cases} \mathcal{P}_{i} \circ (\mathcal{P}_{i} + I)^{-1} \phi'_{i} & \text{(Adapter)} \\ \mathcal{P}_{i} \circ (\mathcal{P}_{i} + \mathcal{F}_{i})^{-1} \phi'_{i} & \text{(LoRA)} \end{cases}$$

$$=: \mathcal{W}_{i}(\phi_{i} + \delta \phi_{i}) \tag{7}$$

Now plugging (7) back to (6), we obtain

$$\delta\phi_i = \mathcal{W}_i(\phi_i + \delta\phi_i) + J\mathcal{R}_i\delta\phi_{i-1} + \delta\phi_{i-1}.$$
 (8)

Notice that both sides of equation (8) contains $\delta \phi_i$. Because of the non-linearity of W_i , there is no straightforward way to extract an inductive formula of $\delta \phi_i$ from (8).

However, let us rewrite equation (8) as

$$\delta\phi_i - \mathcal{W}_i(\phi_i + \delta\phi_i) - (J\mathcal{R}_i\delta\phi_{i-1} + \delta\phi_{i-1})$$

$$= F(\delta\phi_i, \phi_i, J\mathcal{R}_i\delta\phi_{i-1} + \delta\phi_{i-1}) = 0,$$
(9)

and compute the Jacobian to see that $J_{\delta\phi_i}F = I - JW_i$, which is invertible when \mathcal{P}_i (and hence W_i 7) has small norm. Now by Implicit Function Theorem there exists G such that

$$\delta\phi_i = G(\phi_i, J\mathcal{R}_i \delta\phi_{i-1} + \delta\phi_{i-1}). \tag{10}$$

An alternative argument is to use a first order approximation of $W_i(\phi_i + \delta\phi_i)$ assuming that $\delta\phi_i$ is sufficiently small, which gives us the following inductive formula:

$$\delta\phi_i = (I - J\mathcal{W}_i)^{-1} \circ \left(\mathcal{W}_i\phi_i + J\mathcal{R}_i\delta\phi_{i-1} + \delta\phi_{i-1}\right)$$
(11)

⁵For fine-tuning methods that modify attention, we expect a similar conclusion that demands a more intricate line of reasoning, which we defer to future research.

⁶The operator norm of \mathcal{P} is small when its two matrices have small weights, and therefore addition with \mathcal{P} will not change the invertibility of an already invertible operator.

We take the second approach above and adopt formula (11) as we move forward, because of its explicit function form. Note that every operation in (11) acts on the column space of ϕ except for the Jacobian transform $J\mathcal{R}_i$, so let us first focus on expanding $J\mathcal{R}_i\delta\phi_{i-1}$. In fact, we will compute the Jacobian for a general attention mapping that takes 3 arguments ϕ_q , ϕ_k , ϕ_v (i.e. hidden states of queries, keys, and values), and then apply the results to the special case of self-attention (as in encoder) and cross-attention (as in decoder) respectively. For the sake of brevity, we assume that the number of attention head is 1 and omit the output projection, as neither of which is essential to our conclusion.

Let ϕ_q, ϕ_k, ϕ_v be matrices in $\mathbb{R}^{m_q \times d}, \mathbb{R}^{m_k \times d}, \mathbb{R}^{m_k \times d}$, which stand for \mathbb{R}^d -vector representations of the query, key, and value token sequences with length m_q, m_k, m_k respectively. We use an upper index α to denote the vector associated to the α^{th} token, and omit the lower layer index i when no ambiguity is present (e.g. \mathcal{A}^{α} is the α^{th} column of \mathcal{A} 's output.). First, we have

$$J\mathcal{R}_i \delta \phi_{i-1} = (J\mathcal{F}^* + I) \circ J\mathcal{A} \circ JLN(\delta \phi_{i-1})$$
(12)

by chain rule. Next we expand $J\mathcal{A}$, as every other operation in (12) acts on the column space of ϕ ; especially, up to composing with a feed-forward neural network, let us replace JLN by an identity to simplify our notations. A straightforward computation gives the following:

$$J_{\phi_{q}}\mathcal{A}^{\alpha}(\delta\phi_{q}) = \left[\sum_{\beta=1}^{m_{q}} \sigma^{\alpha\beta} \cdot \frac{(v^{\beta} - \mathcal{A}^{\alpha}) \cdot k^{\beta}^{T}}{\sqrt{d}} \cdot W_{Q}\right] \delta\phi_{q}^{\alpha},$$

$$J_{\phi_{k}}\mathcal{A}^{\alpha}(\delta\phi_{k}) = \sum_{\beta=1}^{m_{k}} \sigma^{\alpha\beta} \cdot \frac{(v^{\beta} - \mathcal{A}^{\alpha}) \cdot q^{\alpha T}}{\sqrt{d}} \cdot W_{K}\delta\phi_{k}^{\beta},$$

$$J_{\phi_{v}}\mathcal{A}^{\alpha}(\delta\phi_{v}) = \sum_{\beta=1}^{m_{k}} \sigma^{\alpha\beta} \cdot W_{V}\delta\phi_{v}^{\beta}.$$
(13)

Here W_Q, W_K, W_V denote the query, key, and value projection matrices of \mathcal{A} , $q^{\alpha} = W_Q \phi_q^{\alpha}$, $k^{\alpha} = W_K \phi_k^{\alpha}$, and $\sigma^{\alpha\beta} = \operatorname{softmax}(q^{\alpha T} \cdot k^{\beta}/\sqrt{d})$.

Case 1, A is self-attention Upon setting ϕ_a , ϕ_k , ϕ_v to ϕ , and $\delta\phi_a$, $\delta\phi_k$, $\delta\phi_v$ to $\delta\phi$ in (13), we obtain:

$$J\mathcal{A}^{\alpha}\delta\phi = \left[\sum_{\beta=1}^{m_q} \sigma^{\alpha\beta} \cdot \frac{(v^{\beta} - \mathcal{A}^{\alpha}) \cdot k^{\beta^T}}{\sqrt{d}} \cdot W_Q\right] \delta\phi^{\alpha} + \sum_{\beta=1}^{m_q} \sigma^{\alpha\beta} \cdot \left[\frac{(v^{\beta} - \mathcal{A}^{\alpha}) \cdot q^{\alpha^T}}{\sqrt{d}} \cdot W_K + W_V\right] \delta\phi^{\beta}.$$
(14)

Note the two quantities in the square brackets are $\mathbb{R}^{d \times d}$ -matrix-valued linear functions of values that can be computed from the cached results at \mathcal{L}_i , which we shall denote by Φ , Ψ from now on:

$$J\mathcal{A}^{\alpha}\delta\phi = \Phi \cdot \delta\phi^{\alpha} + \sum_{\beta=1}^{m_q} \sigma^{\alpha\beta}\Psi \cdot \delta\phi^{\beta}. \tag{15}$$

Now, upon inserting (15) to the α^{th} -column of (12) by setting ϕ as ϕ_i , and then plugging (12) back in (11), we obtain the iterative formula for outputs h_i :

$$\begin{cases} \psi_i^{\alpha} = \Phi_i \cdot \mathcal{F}_i \delta \phi_{i-1}^{\alpha} + \sum_{\beta=1}^m \sigma_i^{\alpha\beta} \Psi_i \cdot \mathcal{F}_i \delta \phi_{i-1}^{\beta} \\ x_i^{\alpha} = [\phi_i^{\alpha T}, \psi_i^{\alpha T}]^T \\ \delta \phi_i^{\alpha} = \mathcal{G}_i (\mathcal{H}_i x_i^{\alpha} + \delta \phi_{i-1}^{\alpha}) \end{cases}$$
(16)

where Φ_i , Ψ_i are defined as in (15), and \mathcal{F}_i , \mathcal{G}_i , \mathcal{H}_i are FNNs that simulate JLN, $(I - J\mathcal{W}_i)^{-1}$, and $[\mathcal{W}_i, J\mathcal{F}_i^* + I]$ respectively; see (11) and (12). Note (16) is exactly (1) upon replacing $\delta\phi$ by h.

Case 2, A is cross-attention Since the decoder's *correction* iterative formula follows from a similar line of reasoning as self attention, we present the final results while omitting the details:

$$\begin{cases} \psi_{i}^{\alpha} = \Phi_{i} \cdot \mathcal{F}_{i}^{D} \delta \phi_{i-1}^{D,\alpha} + \sum_{\beta=1}^{m} \sigma_{i}^{\alpha\beta} \Psi_{i} \cdot \mathcal{F}_{i}^{E} \delta \phi^{E,\beta} \\ x_{i}^{\alpha} = [\phi_{i}^{\alpha T}, \psi_{i}^{\alpha T}]^{T} \\ \delta \phi_{i}^{D,\alpha} = \mathcal{G}_{i}(\mathcal{H}_{i} x_{i}^{\alpha} + \delta \phi_{i-1}^{D,\alpha}) \end{cases}$$

$$(17)$$

where an upper index $D \setminus E$ are used to distinguish between the hidden states of decoder and encoder, and $\delta \phi^E$ is the final *correction* of encoder.

B Appendix

B.1 Architecture choices

The matrix functions Ψ, Φ in equation (16) and (17) requires computing dot products for m^2 pairs of vectors (13) with time complexity as large as $O(m^2d^2)$. To reduce latency cost in practice, we make substantial reductions to the first equation in both (16) and (17) for READ experiments in this paper, as listed below:

- Indices is are removed and learnable parameters are fused across all layers;
- In self-attention, we set Ψ, Φ to be constantly zeros; in other words, only hidden states are cached and used for encoder *corrections*;
- In cross-attention, we set Φ to zero and $\Psi \cdot \mathcal{F}_i^E h_{i-1}^{\beta} =: L h_{i-1}^{\beta}$, where L is a learnable linear projection, so besides decoder hidden states we also need to cache the cross-attention scores for computing decoder *corrections*. Furthermore, we use a simple addition operation to combine ϕ_i and ψ_i in (17) instead of a learnable layer.

Note some reductions we made above might be over-simplified but this paper does not explore other more sophisticated⁷ while still computationally efficient options, such as a gated neural network:

$$\begin{cases} \Phi \cdot \mathcal{F}_{i}(h_{i-1}^{\alpha}) = \operatorname{Gate}(\phi_{i}^{\alpha}) \odot \operatorname{FFN}(h_{i-1}^{\alpha}), \\ \Psi \cdot \mathcal{F}_{i}(h_{i-1}^{\beta}) = \operatorname{Gate}(\phi_{i}^{\alpha}) \odot \operatorname{FFN}(h_{i-1}^{\beta}), \end{cases}$$
(18)

where $v \odot X = \operatorname{diag}(v) \cdot X$. We leave the pertinent explorations to future works.

B.2 READ Algorithm

Algorithm 1 outlines a forward pass during READ fine-tuning. Let \mathcal{T} be a transformer with N^E encoder layers and N^D decoder layers, and $X \setminus Y$ be source\target sequences of length $m \setminus n$:

Algorithm 1 READ Fine Tuning Algorithm

Initialize RNNs \mathcal{N}^E , \mathcal{N}^D and a learnable projection Ψ .

$$\{\phi_i^{E,\alpha}\}_{i=1,\alpha=1}^{N^E,m}, \{\phi_j^{D,\alpha}\}_{j=1,\alpha=1}^{N^D,n}, \{\sigma_i^{E,\alpha\beta}\}_{i=1,\alpha=1,\beta=1}^{N^E,m,m}, \{\sigma_j^{D,\alpha\beta}\}_{j=1,\alpha=1,\beta=1}^{N^D,n,m} \leftarrow \mathcal{T}(X,Y)$$

$$h_{E,0} \leftarrow 0$$

▶ We assume embeddings need no *corrections*.

for
$$i$$
 in $1, \cdots, N^E$ do

▶ Iteratively compute encoder *corrections*.

$$h_i^{E,\alpha} = \mathcal{N}^E(\phi_i^\alpha, h_{i-1}^{E,\alpha}), \forall \alpha$$

 $h_{D,0} \leftarrow 0$

for
$$j$$
 in $1, \dots, N_D$ do

▶ Iteratively compute decoder *corrections*.

$$\psi_j^{\alpha} = \sum_{\beta=1}^m \sigma_{D,j}^{\alpha\beta} \Psi h_{N^E}^{E,\beta}, \forall \alpha$$

$$x_j^{\alpha} = \phi_j^{\alpha} + \psi_j^{\alpha}$$
, $\forall \alpha$

$$h_j^{D,\alpha} = \mathcal{N}^D(x_j^{\alpha}, h_{j-1}^{D,\alpha}), \forall \alpha$$

$${\phi_{N_D}^D}' \leftarrow {\phi_{N^D}^D} + h_{N^D}^D$$

⊳ Obtain *adapted* outputs.

⁷A more sophisticated choice potentially introduces more dependency on cached results and likely to improve performance at a trade-off of higher number of computation flops.

Table 3: LST and READ results on GLUE benchmarks; for metric definitions, see caption of Table 1.

	CoLA	MNLI	QNLI	MRPC	QQP	SST-2	STS-B	Avg.
Full-tuning	53.97	86.17	90.87	86.88	89.71	92.89	88.19	84.52
LST	53.38	84.53	92.43	87.38	88.31	92.09	87.37	84.58
READ	52.59	85.25	92.93	87.09	89.10	93.80	87.77	84.97
READ-large	54.05	87.29	93.68	87.70	89.34	93.92	88.58	85.73

Table 4: Efficiency results of LST, READ, and Full-tuning. We report the training GPU energy usage summed over all tasks, and the peak training memory (per batch) averaged over all tasks. For inference memory/time, we use MNLI and report the average per batch (with test batch size 1).

	Training GPU Energy (kWh)	Training Memory (GB)	Trainable Params (Million/%)	Inference Time (s)	Inference Memory (GB)
Full-tuning	12.52	17.86	247.58/100.00	0.083	0.943
LST	10.59	5.77	5.04/2.00	0.165	1.358
READ	2.07	6.90	1.97/0.80	0.093	0.966
READ-large	6.62	17.74	11.17/1.4	0.175	2.943

C Appendix

C.1 Comparison with Ladder-Side-Tuning (LST)

We compare our methods with Ladder-Side-Tuning (LST), another memory efficient fine-tuning approach [29]. We follow the pruning method introduced in [29] to extract a smaller transformer from the backbone transformer and use it to initialize the side transformer, and re-implement LST. Table 3 lists the results of LST (using T5_{BASE}) on GLUE benchmarks and Table 4 gives its efficiency statistics. In both tables, we also include READ and Full-tuning results for a direct comparison.

The results indicate that READ (base) outperforms LST (base) on most tasks (except for a tiny task MRPC), using 80% less energy consumption and 60% less trainable parameters. While LST consumes 15% less peak training memory relative to READ, it takes 40% more inference memory and 77% longer inference time than READ, a consequence of its attention-based side-network architecture. It is also noteworthy that when compared to LST even READ-large saves 38% GPU energy and yields a similar inference latency, with 1.4% relative gain on the averaged GLUE score.

C.2 Dataset and model details

GLUE Datasets In Table 5, we list the dataset size, number of GPU nodes, and training batch size per GPU node for every task in GLUE. Note the total batch size (summed over all nodes) are fixed as 96 across all tasks and all methods.

T5 models Table 6 gives architecture-related numbers for four sizes of T_5 model. Note for all experiments $T5_{\rm BASE}$ we use the original architectures, while for READ experiments with $T5_{\rm LARGE}$, we drop the last 4 layers from both encoder and decoder.

C.3 Hyperparameters

Architecture search For fine-tuning methods that have tunable architectural hyperparameters (e.g. RNN hidden dimensions in READ, ranks in LoRA, etc), we do hyperparameter search as follows: first, we fix the architecture \mathcal{A} (e.g. in READ, take RNN-dim = 128 and side-net type to be LSTM), and do learning rate search for every dataset \mathcal{D} . Among each hyperparameter sweep $\mathscr{H}(\mathcal{D})$ there exists a run $\mathcal{R}^*(\mathcal{D})$ that has the best validation score $\mathscr{S}(\mathcal{D})$. Then we calculate the average of $\mathscr{S}(\mathcal{D})$ across all datasets \mathcal{D} as the quality score of \mathcal{A} , denoted as $\mathscr{S}(\mathcal{A})$. Now we move on to the next architecture (e.g. in READ, take RNN-dim = 256 and side-net to be GRU) and repeat the above process. After iterating through all architecture candidates, we choose the architecture \mathcal{A}^* that has the best score $\mathscr{S}(\mathcal{A}^*)$, and report the test scores of each best run $\mathcal{R}^*(\mathcal{D})$ of \mathcal{A}^* . Therefore, each method in Table 1 adopts the same architectures throughout all datasets. For Full-tuning and BitFit

Table 5: Split sizes, training GPU number, and training batch size per GPU node for all GLUE tasks.

	CoLA	MNLI	QNLI	MRPC	QQP	SST-2	STS-B
Training Samples (k)	8.5	392.7	99.3	3.7	323.4	66.5	5.8
Test Samples (k)	0.52	9.8	5.4	0.2	40.4	0.9	0.8
Validation Samples (k)	0.52	9.8	1.0	0.2	1.0	1.0	0.8
GPUs	2	8	8	1	8	8	1
Batch Size per GPU	48	12	12	96	12	12	96

Table 6: Model architectures for four different sized T5 models.

	Params (Million)	Encoder Layers	Decoder Layers	Heads	Embedding Dimension	Head Dimension	FFN Dimension
T5 _{SMALL}	77	6	6	8	512	64	2048
$T5_{BASE}$	248	12	12	12	768	64	3072
$T5_{LARGE}$	771	24	24	16	1024	64	4069
T5 _{3B}	2885	24	24	32	1024	128	16384

Table 7: Final archtecture choices for all PEFT experiments reported in Section 4.

	READ	READ large	Adapter	LoRA	Prompt tuning	LST
Architecture HP Names	RNN-type/ RNN-dim	RNN type/ RNN-dim	Bottleneck size	Rank	Number of prompts	Sidenet-dim
Architecture Candidates	{GRU/256, GRU/128, LSTM/128}	{GRU/256, GRU/128, LSTM/128}	{32, 64, 128}	{8, 16, 32}	{10, 20, 30}	{64, 96, 128}
Final Choices	GRU/256	GRU/256	64	32	20	96

Table 8: Final learning rates for all fine-tuning methods and GLUE datasets

	CoLA	MNLI	QNLI	MRPC	QQP	SST-2	STS-B
Full-tuning				3.59×10^{-5}			
				1.95×10^{-3}			
LoRA				1.75×10^{-4}			
BitFit				2.83×10^{-3}			
Prompt-tuning	2.83×10^{-3}	1.40×10^{-3}	7.47×10^{-4}	3×10^{-3}	2.83×10^{-3}	3×10^{-3}	2.74×10^{-3}
				7.47×10^{-4}			
READ				7.8×10^{-5}			
READ-large	8.5×10^{-5}	1.46×10^{-4}	1.75×10^{-4}	1.43×10^{-3}	2.13×10^{-4}	2.04×10^{-4}	7.1×10^{-5}

where no architectural hyperparameters are present, we do the learning rate search once to obtain the test scores.

Learning rate search For each learning rate sweep, we do learning rates search in between $[1 \times 10^{-6}, 3 \times 10^{-3}]$ at log-scale for up to 32 rounds, where we employ Bayesian optimization for faster convergence of hyperparameter sweeps at lower computation costs.

Hyperparameter choices Table 7 and 8 summarize our final choices of architectural hyperparameters and learning rates.