# arXiv:2305.14904v1 [cs.CL] 24 May 2023

# **Identifying Informational Sources in News Articles**

Alexander Spangher<sup>\*</sup>, Nanyun Peng<sup>\*\*</sup>, Jonathan May<sup>\*</sup> and Emilio Ferrara<sup>\*\*\*</sup>

\*Information Sciences Institute, University of Southern California
\*\*University of California, Los Angeles
\*\*\*Annenberg School of Communication, University of Southern California

# Abstract

News articles are driven by the informational sources journalists use in reporting. Modeling when, how and why sources get used together in stories can help us better understand the information we consume and even help journalists with the task of producing it. In this work, we take steps toward this goal by constructing the largest and widest-ranging annotated dataset, to date, of informational sources used in news writing. We show that our dataset can be used to train high-performing models for information detection and source attribution. We further introduce a novel task, source prediction, to study the compositionality of sources in news articles. We show good performance on this task, which we argue is an important proof for narrative science exploring the internal structure of news articles and aiding in planning-based language generation, and an important step towards a sourcerecommendation system to aid journalists.<sup>1</sup>

### 1 Introduction

Journalism informs our worldviews; news itself is informed by the sources reporters use. Identifying sources of information in a news article is relevant to many tasks in NLP: misinformation detection (Hardalov et al., 2022), argumentation (Eger et al., 2017) and news discourse (Choubey et al., 2020).

Attributing information to sources is challenging: as shown in Table 2, while some attributions are identified via lexical cues (e.g. "said"), others are deeply implicit (e.g. one would have to know that ordering a "curfew" creates a public record that can be retrieved/verified). Previous modeling work, we show, has focused on the "easy" cases: identifying attributions via quotes<sup>2</sup>, resulting in

### News Article, A

Prime Minister Laurent Lamothe an-
nounced his resignation. $\leftarrow$ from Statement
The announcement followed a corruption
<b>commission</b> 's report. $\leftarrow$ from Report
"There was no partisan intereference" said
the <b>commission</b> . $\leftarrow$ from Quote
However, curfews were imposed in cities
in anticipation of protests. $\leftarrow$ from Order
It remains to be seen whether the opposi-
tion will coalesce around a new candidate.

Table 1: Different informational sources used to compose a single news article. Source attributions shown in **bold**. Some sources may be implicit (e.g. 4th sent.) or too ambiguous (last sent.). Information types used by journalists are shown on the right. Our central question: *does this article need another source?* 

high-precision, low recall techniques (Padó et al., 2019; Vaucher et al., 2021).

In the <u>first part of this paper</u> we address source attribution. We define the concept of "source" broadly to capture different information-gathering techniques used by journalists, introducing 16 categories of sourcing (some shown in Tables 2 and 3). We apply this schema to construct the largest source-attribution dataset, to our knowledge, with 28,000 source-attributions in 1,304 news articles. Then, we train high-performing models, achieving an overall attribution accuracy of 83% by fine-tuning GPT3. We test numerous baselines and show that previous lexical approaches (Muzny et al., 2017), bootstrapping (Pavllo et al., 2018), and distantly-supervision (Vaucher et al., 2021) fail.

In the <u>second part</u> of this paper, with sourceattribution models in hand, we turn to a fundamental question in news writing: when and why

<sup>&</sup>lt;sup>1</sup>We release all data and model code: https://github.com/alex2awesome/source-exploration.

 $<sup>^{2}</sup>$ By *quote*, we mean information derived from a person or a document – verbatim or paraphrased. *Sourced information* is broader and includes actions by the journalist to

uncover information: first-person observations, analyses or experiments.

Example sentences from different articles where sources are implicit			
Tourist visits have declined, and the Hong Kong stock market has	s been falling for the past several weeks, but		
protesters called for continued action.	← Published Work, Price Signal, Statement		
Mr. Trump was handed defeats in Pennsylvania, Arizona and Michiga	an, where a state judge in Detroit rejected an		
unusual Republican attempt to	← <mark>Lawsuit</mark>		
Mr. Bannon, the former chief strategist for President Trump, was wa	rmly applauded when he addressed the party		
congress of the anti-immigrant National Front, led by Ms. Le Pen.	$\leftarrow$ Direct Observation		

Table 2: Examples of sentences with sourced information that are non-obvious and not based on lexical cues. **Bold names** are the source attribution, when it exists (when it does not exist, we label "passive voice"). <u>Underline</u> indicates the specific information that was sourced. Colored annotations on the right are high-level information channels that could, in future work, be mined for source recommendations.

are sources used together in an article? Sources tend to be used in canonical ways: an article covering local crime, for instance, will likely include quotes from both a victim and a police officer (Van Krieken, 2022; Spangher and Choudhary, 2022), and an article covering a political debate will include voices from both political parties (Hu et al., 2022). However, until now, the tools have not existed to study the *compositionality* of sources in news – i.e. why a set of sources were selected during the article's generative process.

To establish *compositionality*, we must show that a certain set of sources are needed in an article. To do so, we introduce a new task, source prediction: does this document need another source? We implement this task in two settings: (1) ablating news documents where all sentences attributable to a source are removed or (2) leveraging a dataset with news edit history (Spangher et al., 2022) where updates add sources. We show that large language models achieve up to 81.5% accuracy in some settings, indicating a degree of predictability. In doing so, we pave the way for downstream applications based on assumptions of compositionality in news, like source-based generative planning (Yao et al., 2019) and source recommendation engines (Spangher et al., 2021; Caswell, 2019).

In sum, our contributions are three-fold:

- 1. We introduce the first comprehensive corpus of news article source attribution, covering 1,304 news articles across an expansive set of 13 informational categories.
- 2. We build state-of-the-art source attribution models, showing that they can be used to achieve 83% accuracy. Additionally, we validate that this task is challenging and requires in-depth comprehension by showing

that fine-tuning GPT3 outperforms zero- and few-shot prompting, echoing results from (Ziems et al., 2023).

3. We open the door to further work in document-level planning and source-recommendation by showing news articles use sources in a *compositional* way. We show in a novel prediction task that 81.5% of the time, models can predict when an article is missing a source.

A roadmap to the rest of the paper is as follows. In the next part, Section 2, we address our approach to *source attribution*: we define more precisely the ways in which a sentence is attributable to a source, the way we built our dataset, and our results. In the final part, Section 3, we discuss how we study *compositionality* in news writing by constructing a prediction problem.

# 2 Source Attribution

# 2.1 Problem Definition

We model a news article as a set of sentences,  $S = \{s_1, ..., s_n\}$  and a set of information sources  $Q = \{q_1, ..., q_k\}$ . We define an attribution function *a* that maps each sentence to a subset of sources<sup>3</sup>:

$$a(s) \in \mathcal{P}(Q)$$
 for  $s \in S$ 

A sentence *is* attributable to a source if there is an *explicit* or *implicit* indication that the facts in it came from that source. A sentence *is not* attributable if the sentence does not convey concrete facts (i.e. it conveys analysis, speculation, or context provided by the journalist), or if it cannot be determined where the facts originated.

<sup>&</sup>lt;sup>3</sup>Most sentences are attributed to only one source in the article, but some are attributed to several.

Information Channel	Num. Sentences
No Quote	23614
Direct Quote	7928
Indirect Quote	6564
Background/Narrative	3818
Statement/Public Speech	3280
Published Work/Press Report	2730
Email/Social Media Post	1352
Proposal/Order/Law	896
Court Proceeding	540
Direct Observation	302
Other	610

Table 3: Number of sentences in our corpus, according to the information channel by which the journalist observed the information.

Sources are people or organizations and are usually explicitly mentioned. They may be named entities (e.g. "Laurent Lamothe," in Table 2), or canonical indicators (e.g "commission," "authorities") and they are *not* pronouns. In some cases, a sentence's source is not mentioned in the article but can still be determined if (1) the information can only have come from a small number of commonly-used sources<sup>4</sup> (2) the information is based on an eye-witness account by the journalist.

We formulate this attribution task with two primary principles in mind: we wish to attribute as many sentences as possible to informational sources used, and we wish to identify when the same source informed multiple sentences.<sup>5</sup> We allow for an expansive set of information channels to be considered (see Table 3 for some of the top channels) and design a set of 13 canonical informational categories that journalists rely on.<sup>6</sup>

### 2.2 Corpus Creation and Annotation

We select 1,304 articles from the *NewsEdits* corpus (Spangher et al., 2022) and deduplicate across versions. In order to annotate sentences with their attributions, we recruit two annotators. One annotator is a trained journalist with over 4 years of experience working in a major newsroom, and the other is a undergraduate assistant. The senior annotator checks and mentors the junior annotator until they have a high agreement rate. Then, they collectively annotate 1,304 articles including 50 articles jointly. From these 50, we calculate an agreement rate of more than  $\kappa = .85$  for source detection,  $\kappa = .82$  for attribution. Categories shown in Table 3 are developed early in the annotation process and expanded until a reasonable set captures all further observations<sup>7</sup>. Categories are refined and adjusted following conversations with experienced journalists and journalism professors. For a full list of categories, see appendix. <u>Note:</u> we do not perform modeling on these categories in the present work, but use them for illustration and evaluation.

# 2.3 Source Attribution Modeling

We split Source Attribution into two steps: *detection* (*is* the sentence attributable?) and *retrieval* (what is that attribution?) because using different models for each step is more effective than modeling both jointly. Additionally, we test a number of baselines. *Each baseline performs detection and retrieval in one step: so, for detection evaluation comparison we simply ask whether they attributed any source to a sentence.* Since *detection* is a binary classification task, F1-score is used to measure. We use accuracy, or retrieval with k = 1 for *retrieval.* 

### **Baseline Methods**

*R1, Co-Occurrence*: We identify sentences where a source entity candidate co-occurs with a speaking verb. We use a list of 538 speaking verbs from (Peperkamp and Berendt, 2018) along with ones we identified during annotation. We extract PERSON Named Entities and noun-phrase signifiers using a lexicon (n=300) (e.g. "authorities", "white house official") extracted from ours and Newell et al. (2018)'s dataset. We group entities by last name.

*R2, Governance:* We expand on R1 and process using syntactic dependency parsing (Nivre, 2010) to introduce additional heuristics.<sup>8</sup>

*Quootstrap*: We use a set of 1,000 lexical patterns provided by Pavllo et al. (2018) and identify all sentences that match these.  $^{9}$ 

<sup>&</sup>lt;sup>4</sup>Examples in this category include "the stock market," "legislative/executive records," "court filings." Trained journalists can tell with relative accuracy where this information came from.

<sup>&</sup>lt;sup>5</sup>For example, in Table 2, two sentences are attributable to the *commission*, despite the information coming from two separate channels (a published document and statement).

<sup>&</sup>lt;sup>6</sup>These 13 categories are formulated both in conversation with journalists and after extensive annotation and schema expansion.

 $<sup>^7 \</sup>mathrm{We}$  find  $\kappa = .45$  agreement for labeling these quote-type categories

<sup>&</sup>lt;sup>8</sup>Specifically, we identify sentences where the name is an *nsubj* dependency to a speaking verb governor. *nsubj* is a grammatical part-of-speech, and a governor is a higher node in a syntactic parse tree.

<sup>&</sup>lt;sup>9</sup>Authors created a bootstrapping algorithm to discover

		All	Direct Quote	Indirect Quote	Statement/ Speech	Email/ So- cial	Published Work/ Press	Other
Detection f1 score	Rules 1 Rules 2 Quootstrap Sentence Full-Seq	59.1 68.8 33.4 87.1 <b>88.2</b>	64.7 71.3 85.0 91.0 <b>92.0</b>	69.3 79.8 81.3 98.7 <b>98.7</b>	81.2 89.8 51.3 94.1 <b>96.4</b>	76.2 82.1 58.6 <b>92.7</b> <b>89.8</b>	72.7 79.2 33.1 85.4 <b>86.4</b>	37.4 32.5 3.0 61.4 <b>65.1</b>
old-	Rules 1 (+ <i>coref</i> )	46.4 (52.8)	47.8 (57.3)	48.4 (54.5)	43.0 (49.8)	51.7 (49.4)	37.8 (38.3)	30.2 (34.9)
	Rules 2 (+ <i>coref</i> )	22.5 (36.6)	20.7 (31.6)	22.5 (42.0)	30.3 (56.1)	21.3 (30.3)	27.4 (32.3)	30.2 (30.2)
	QuoteBank	5.5	9.9	16.0	16.4	17.7	4.3	0.5
<i>Retrieval</i> Accuracy on gold- labeled sourced sen	SeqLabel SpanDetect (+ <i>coref</i> ) GPT3 ft, Babbage (+ <i>coref</i> ) GPT3 ft, Curie	38.5 59.5 (53.6) 78.9 (73.2) <b>91.4</b>	37.2 61.1 (51.2) 80.9 (78.7) <b>94.0</b>	43.4 59.5 (56.8) 86.9 (82.5) <b>95.5</b>	40.0 67.6 (60.6) 85.0 (76.3) <b>91.1</b>	31.2 44.4 (79.0) 71.9 (56.1) <b>91.0</b>	32.3 51.6 (54.6) 57.9 (54.4) <b>81.6</b>	17.7 36.5 (42.6) 38.3 (31.2) 57.3
A	GPT3 0-shot, DaVinci (+ <i>coref</i> )	58.5 (55.4)	70.9 (66.9)	58.8 (57.6)	72.5 (61.9)	43.1 (20.2)	54.6 (42.6)	47.6 (51.4)
	GPT3 few-shot, DaVinci (+ <i>coref</i> )	61.6 (58.6)	74.9 (70.0)	56.5 (55.6)	70.1 (72.7)	52.3 (50.5)	49.4 (48.8)	<b>82.8</b> (60.7)
Both Acc all sents	GPT3 ft, Babbage (+ <i>Nones</i> )	70.9 (73.1)	79.5 (82.4)	82.9 (84.8)	82.9 (85.9)	73.4 (73.4)	60.5 (61.0)	53.0 (64.5)
	GPT3 ft, Curie (+ <i>Nones</i> )	80.0 ( <b>83.0</b> )	90.4 ( <b>92.3</b> )	90.7 ( <b>92.9</b> )	89.9 ( <b>92.9</b> )	91.1 ( <b>91.0</b> )	78.0 ( <b>78.2</b> )	<b>68.9</b> (68.3)

Table 4: *Detection*, or correctly identifying source sentences, *Retrieval* or correctly attributing sentences to sources, are two steps in *Source Attribution. Both* refers to the end-to-end process: first identifying that a sentence is a informed by a source *and then* identifying that source. (+*coref*) refers to performing coreference resolution beforehand, and universally hurts the model. (+*None*) refers to Retrieval models trained to assign "None" to sentences without sources, possibly eliminating false positives introduced by Detection. <u>*Takeaway: We can attribute sources with accuracy* > 80.</u>

*QuoteBank*: We match articles in our annotation set with articles processed and released by Vaucher et al. (2021), to evaluate sources their algorithm extracted. We find 139 articles.<sup>10</sup>.

### **Detection Methods**

Sentence: We adapt a binary sentence classifier where each token in each sentence is embedding using the BigBird-base transformer architecture (Zaheer et al., 2020). Tokens are combined via self attention to yield a sentence embedding and again to yield a document embedding. Thus, each sentence is independent of others.

*Full-Doc:* We use a similar architecture, but instead of embedding tokens in each sentence separately, we embed tokens in the whole document, then split into sentences.

### **Retrieval Methods**

Sequence Labeling: predicts whether each token in a document is a source-token or not. We pass each document through a BigBird-base to obtain token embeddings and then use a tokenlevel classifier. Span Detection: predicts start and stop tokens of the sentence's source. We use BigBird-base, and separate start/stop-token classifiers (Devlin et al., 2018). We experiment with inducing decaying reward around start/stop positions to reward near-misses, and expand the objective to induce source salience as in (Kirstain et al., 2021), but find no improvement.

Generation: We formulate retrieval as openended generation and fine-tune GPT3 models to generate source-names. We prompts with the following prompt: "<article>To which source can we attribute the sentence <sentence>?". We need to include the whole article in order to capture cases where a source is mentioned in another sentence. We experiment with fine-tuning Babbage and Curie models, and testing zero- and few-shot for DaVinci models. Because our initial prompt is so long, as it contains and article/source pair, we have limited additional token-budget; so, for our few-shot setting, we give examples of sentence/source pairs where the source is mentioned in the sentence.

For +*coref* variations, we evaluate approaches on articles after resolving all coreferences using Otmazgin et al. (2022). For +*Nones* variations, we additionally train our models to detect when sentences do *not* contain sources. We use this as a further corrective to eliminate false positives in-

lexical patterns indicative of sourcing. The relatively small size of our dataset compared with theirs prevents us from using this architecture to extract meaningful patterns from our dataset.

<sup>&</sup>lt;sup>10</sup>We also discard articles where *QuoteBank* reported quotations or context that are not found in our articles, because our corpus was created from *NewsEdits*, so it's possible that the version of the articles that we examined were different from theirs.

	Gold (Train)	Gold (Test)	Silver
# docs	1032	272	9051
# sent / doc	30	67.5	27
doc len (chars)	3952	7885	3984
# sources / doc	6.8	12.1	8.2
% sents sourced	47.7%	46.9%	57.4%
% source-sents, top	37.5%	28.1%	31.8%
% source-sents, bot	5.9%	2.4%	6.7%
source entropy	1.6	2.1	1.8
abla sources / version	n/a	n/a	+2
most sourced sent	96th p	92th p	0th p

Table 5: Corpus-level statistics for our training, test, and silver-standard datasets. Shown are averages across the entire corpus. Documents in the test set are longer than the training, but the model seems to generalize well to the silver-standard corpus, as statistics match. "Source-sents, top" and "Source-sents, bot" refer to the % of *sourced* sentences attributed to the most and least used sources in a story. "most sourced sent" refers to the sentence with the most likelihood of being sourced in the document (as a percentile of doc. length)

troduced during detection.

### 2.4 Source Attribution Results

As shown in Table 4, we find that the GPT3 Curie source-retrieval model paired with the Full-Seq detection module in a pipeline performed best, achieving an attribution accuracy of 83%. In the +*None* setting, both GPT3 Babbage and Curie can identify false positives introduced by the detection stage and outperform their counterparts. Overall, we find that resolving coreference does not improve performance, despite similarities between the tasks. (We choose to break detection and attribution into separate tasks after observing early results showing that a single model performed worse when trying to do both at the same time.)

The poor performance of both rules-based approaches and QuoteBank, which also uses heuristics,<sup>11</sup> indicates that this task is more complex than simple lexical cues.

Additionally, we note that GPT3 DaVinci zeroshot and few-shot greatly underperform fine-tuned models in almost all categories (except "Other"). Additionally, we see very little improvement due to using a few-shot setup. This might be because the examples we give GPT3 are sentence/source pairs, which do not correctly mimic our documentlevel source-attribution task. We face shortcomings due to the document-level nature of our task: the token-budget required to ask a document-level question severely limits our ability to do effective few-shot document-level prompt. Approaches to condense prompts (Mu et al., 2023) might be helpful in future work.

# 2.5 Insights from Source Analysis

Having built an attribution pipeline that performs reasonably well, we wish to derive insights into how sources are used in news articles. We further sample 9051 unlabeled documents from *NewsEdits* and use our best-performing attribution model to extract all sources. *We ask two questions: how much an article is sourced? When do sources get used in the reporting and writing process?* We report our statistics in Table 5 (more detailed analysis in the appendix.)

Insight #1:  $\sim 50\%$  of sentences are sourced, and sources are used unevenly. Most articles, we find, attribute roughly half the information in their sentences to sources. This the percentage of sources used is fairly consistent between longer and shorter documents. So, as a document grows, it adds roughly an equal amount of sourced and unsourced content (e.g. explanations, analysis, predictions, etc.).<sup>12</sup> We also find that sources are used unevenly. The most-used source in each article usually contributes  $\sim 35\%$  of sourced sentences, whereas the least-used source contributes  $\sim 5\%$ . This shows a hierarchy between major and minor sources used in reporting and suggests future work analysing the differences between these sources.

**Insight #2: Sources begin and end documents, and are added while reporting** Next we examine when sources are used in the reporting process. We find that articles early in their publication cycle tend to have fewer sources, and add on average two sources per subsequent version. This indicates an avenue of future work: understanding which kinds of sources get added in later versions can help us recommend sources as the journalist is writing. Finally, we also find, in terms of narrative structure, that journalists tend to lead their stories with source is the first sentence, the least likely position is the second. The second-most likely position is the end of the doc-

<sup>&</sup>lt;sup>11</sup>Quotebank's algorithm condenses input data to a BERT span-classifier by (1) looking for double-quotes (2) identifying candidate speakers through a lookup table.

<sup>&</sup>lt;sup>12</sup>For more details, see the appendix.

ument.<sup>13</sup> <u>A caveat to Table 5</u>: many gold-labeled documents were parsed so the first sentence got split over several sentences, which is why we observe the last sentences having highest sourcing.<sup>14</sup>

# **3** Source Compositionality

### 3.1 **Problem Definition**

Our formulation in Section 2 for quotation attribution aims to identify the set of sources the journalist used in their reporting. Can we reason about why certain sources were chosen with each other? Can we determine if an article is *missing* sources?

We create two probes for this question:

- Ablation: Given an article (S, Q) with attribution a(s)∀s ∈ S, choose one source q ∈ Q. To generate positive examples, remove all sentences s where q ∈ a(s). To generate negative examples, remove an equal number of sentences where a(s) = {} (i.e. no source).
- 2. *NewsEdits*: Sample article-versions from *NewsEdits* (Spangher et al., 2022), which is a corpus of news articles along with their updates across time. We identify articles at time t where the update at time t + 1 either adds a source or does not.

Each probe tests source usage in different ways. *Ablation* assumes that the composition of sources in an article is cohesively balanced, and induces reasoning about this balance. *NewsEdits* relaxes this assumption and probes if this composition might change, either due to the article's completeness, changing world events that necessitate new sources, or some other factor<sup>15</sup>.

# 3.2 Dataset Construction and Modeling

We use our *Source Attribution* methods discussed in Section 2 to create large silver-standard datasets in the following manner for our two primary experimental variants: *Ablation* and *NewsEdits*.

Ablation We take 9051 silver-standard documents (the same ones explored in Section 2.5) and design three variations of this task. As shown in Table 5, articles tend to use sources lopsidedly: one source is usually primary. Thus, we design Easy (Top Source, in Table 2), Medium (Secondary) and Hard (Any Source) variations of our task. For Easy, we choose the source with the most sentences attributed to it. For Medium, we randomly choose among the top 3 sources. And for Hard, we randomly choose any of the sources. Then, we create a y = 1 example by removing all sentences attributed to the chosen source, and we create a y = 0 example from the same document by removing an equal number of sentences that are not attributed to any sources.

**NewsEdits** We sample an additional 40,000 articles from the *NewsEdits* corpora and perform *attribution* on them. We sample versions pairs that have roughly the same number of added, deleted and edited sentences in between versions in order to reduce possible confounders, as Spangher et al. (2022) showed that these edit-operations were predictable. We identify article-version pairs where 2 or more sources were added between version t and t + 1 and label these as y = 1, and 0 or 1 sources added as y = 0.

**Modeling** We use three models: (1) FastText (Joulin et al., 2016) for sentence classification, (2) A BigBird-based model: we use BigBird with self-attention for document classification, similar to Spangher et al. (2022).<sup>16</sup> Finally, (3) we fine-tune GPT3 Babbage to perform prompt-completion for binary classification.

For each model, we test two setups. First, we train on the vanilla text of the document. Then, in the +*SA* variants (i.e. +*Source-Attribution*), we train by appending each sentence's source *attribution* to the end of it.<sup>17</sup> The source annotations are obtained from our attribution pipeline.

To further make sense of our results, we train a classifier to identify four reporting topics plus one

<sup>&</sup>lt;sup>13</sup>The sources might be used in for different purposes: Spangher et al. (2023) performed an analysis on news articles' narrative structure, and found that sentences conveying the *Main Idea* lead the article while sentences conveying *Evaluations* or *Predictions*.

<sup>&</sup>lt;sup>14</sup>E.g. sents=['BAGHDAD', '--', 'Yesterday, the American military said']. See appendix, Figure 4.

<sup>&</sup>lt;sup>15</sup>Spangher et al. (2022) found that many news updates were factual and tied to event changes, indicating a breaking news cycle.

<sup>&</sup>lt;sup>16</sup>Concretely, we obtain token embeddings of the entire document, which we combine for each sentence using selfattention. We contextualize each sentence embedding using a shallow transformer architecture. We finally combine these sentence embeddings using another self-attention layer to obtain a document embedding for classification. We utilize curriculum learning based on document length, a linear loss-decay schedule.

<sup>&</sup>lt;sup>17</sup>Like so: <sent 1>. SOURCE: <source 1>. <sent 2> SOURCE: <source 2>... <sent n> SOURCE: <source n>.

		Other News	Disaster	Elections	Labor	Safety
Top Ablated	FastText (+SA) BigBird (+SA) GPT3 ft, Babbage (+SA)	66.1 (66.0) 74.2 (73.9) <b>78.3</b> (74.9)	65.8 (64.5) 68.4 (69.7) <b>75.5</b> (69.5)	69.8 (69.8) 78.3 (74.9) <b>81.5</b> (78.0)	68.8 (68.2) <b>74.0</b> (73.4) 72.7 (70.9)	68.0 (68.0) 78.1 (73.4) <b>80.0</b> (65.1)
Second Source	FastText (+SA) BigBird (+SA) GPT3 ft, Babbage (+SA)	57.6 (57.8) 63.8 (65.1) <b>67.1</b> (65.4)	63.2 (63.2) 61.8 ( <b>69.7</b> ) 67.9 (65.1)	60.8 (61.1) 63.1 (65.7) <b>72.9</b> (68.0)	61.0 (62.3) 64.3 (64.9) 58.8 ( <b>65.9</b> )	63.3 (64.1) 61.7 (62.5) 65.6 ( <b>66.7</b> )
Any Source	FastText (+SA) BigBird (+SA) GPT3 ft, Babbage (+SA)	54.5 (54.8) 57.5 ( <b>59.4</b> ) 55.0 (59.0)	60.5 ( <b>59.2</b> ) 53.9 (55.3) 53.9 (56.1)	57.1 (57.6) 55.5 (60.6) <b>63.6</b> (61.3)	57.8 (56.5) 55.8 (60.4) <b>63.4</b> (39.3)	56.2 (56.2) <b>57.8</b> (56.2) 49.0 (51.7)
News Edits	FastText (+SA) BigBird (+SA) GPT3 ft, Babbage (+SA)	58.1 (56.8) 63.5 ( <b>69.4</b> ) 65.0 (64.0)	48.9 (55.8) 63.9 ( <b>65.3</b> ) 63.9 (56.1)	62.1 (61.9) 64.5 (62.6) <b>64.6</b> (61.3)	58.6 (61.2) 64.8 (60.4) 62.4 (39.3)	48.8 (49.6) 64.8 ( <b>64.2</b> ) 51.0 (51.7)

Table 6: Results for *source prediction*, broken into four canonical news topics and 'other.' "Top Ablated" is our prediction task run on articles ablated by removing the source that has the most sentences, "Second Source" is where a source contributing more than 10% of sentences is removed, and "Any Source" is where any source is randomly removed. The *NewsEdits* task is to predict whether the article at time t will be added sources at time t+1. *Takeaway: On all of these tasks, our models were able to significantly outperform random, or 50% accuracy. In general, our expectations are confirmed that: (a) harder tasks yield lower-accuracy results and (b) more powerful models improve performance. This indicates that there is a pattern to the way sources are included in news writing.* 

general topic<sup>18</sup>. We identify articles in the *New York Times Annotated Corpus* (Sandhaus, 2008) with keyword sets corresponding to each topic (or "all" for Other News). Using these as distant supervision, we train a FastText classifier to output one of these 5 categories.

### 3.3 Results and Discussion

Our results, shown in Table 6, show that we are broadly able to predict when major sources (Top, Secondary) are removed from articles, indicating that there is indeed *compositionality*, or intention, in the way sources are chosen to appear together in news articles. The primary source (Top)'s absense is the easiest to detect, indicating that many stories revolve around a single source that adds crucial information. Secondary sources (Second) are still relatively predictable, showing that they serve an important role. Minor sources (Any)'s absense are the hardest to predict, and perhaps the least crucial to a story. Finally, source-addition across articleversions (NewsEdits) is the hardest to detect, indicating that each version contains a balanced source composition.

Overall, we find that our experiments are statistically significant from random (50% accuracy) with t-test p < .01, potentially allowing us to reject the null hypothesis that positive documents are indistinguishable from negative in both settings. Statistical significance does not preclude confounding, and both the Ablation and the NewsEdits setups contain possible confounders. In the Ab*lation* set up, we might be inadvertently learning stylistic differences rather than source-based differences. To reduce this risk, we investigate several factors. First, we consider whether lexical confounders, such as speaking verbs, might be artificially removed in the ablated documents. We use lexicons defined in our rules-based methods to measure the number of speaking verbs in our dataset. We find a mean of n = [34, 32] speaking verbs per document in y = [0, 1] classes in the Top case, n = [35, 34] in the Medium, and n = [35, 37] in Hard. None of these differences are statistically significant. We also do not find statistically significant differences between counts of named entities or source signifiers (defined in Section 4). Finally, we create secondary test sets where y = 0 is <u>non-ablated</u> documents. This changes the nature of the stylistic differences between y = 1 and y = 0 while not affecting sourcing differences<sup>19</sup>. We rerun trials in the Top grouping, as this would show us the greatest confounding effect, and find that the accuracy of our classifiers differs by within -/+3 points.

In the NewsEdits setup, we have taken care to

<sup>&</sup>lt;sup>18</sup>These four have been identified as especially socially valuable topics, or "beats," due to their impact on government responsiveness (Hamilton, 2011)

<sup>&</sup>lt;sup>19</sup>We do not want to *train* on such datasets, because there are statistically significant length differences and other stylistic concerns ablated and non-ablated articles.

balance our dataset along axes where prior work have found predictability. For instance, Spangher et al. (2022) found that an edit-operations<sup>20</sup> could be predicted. So, we balance for length, version number and edit operations.

Having attempted to address confounding in various ways in both experiments, we take them together to indicate that, despite each probing different questions around sourcing, there are patterns to the way sources are during the journalistic reporting process. To illustrate, we find in Table 6 that Election coverage is the most easily predictable across all tasks. This might be because of efforts to include both left-wing and right-wing voices. It also might be because the cast of characters (e.g. campaign strategists, volunteers, voters) stays relatively consistent across stories.

Two additional findings are that (1) the tasks we expect are harder do yield lower accuracies and, (2) larger GPT3-based language models generally perform better. Although not especially surprising, it further confirms our intuitions about what these tasks are probing. We were surprised to find that, in general, adding additional information in both stages of this project, whether coreference (+coref) in the attribution stage or source information (+SA) in the prediction stage, did not improve the models' performance. (In contrast, adding source information to smaller language model, BigBird, helped with harder tasks like the Medium, Hard and NewsEdits). We had hypothesized that the signal introduced by this labeling that would not harm the GPT3-based models, but this was not the case. It could be that the larger models are already incorporating a notion of coreference and attribution, and our method of adding this information changed English grammar in a way that harmed performance.

# 4 Related Work

Our work is closely related to **quote attribution**, **persona modeling** and downstream areas.

**Quote Attribution** Prior work in quote attribution has also been aimed at identifying which sources contributed information in news articles. Early work explored rules-based methods (Elson and McKeown, 2010; O'Keefe et al., 2012) and statistical classifiers (Pareti et al., 2013) to attribute sources to quotes. More recent work has

extended these ideas by using bootstrapping to discover new patterns (Pavllo et al., 2018) and perturbations on these patterns to generalize to larger language models (Vaucher et al., 2021). Such works focuses on a narrow set of sources: namely, quotes given by people, rather than our more expansive set of informational sources. Surprisingly, we observe low performance from QuoteBank, even in categories it is trained to detect.

**Persona Modeling** A second area that our work draws inspiration from is the study of narrative characters and how they are used in fiction. Work by Bamman et al. (2013) and Card et al. (2016) used custom topic models to model characters by latent "personas" generated from latent document-level distributions. Both our work probes how characters in text relate. Earlier work extended this topic-modeling approach to news sources (Spangher et al., 2021). We see potential for future work merging this with our dataset and framework, using methods like discrete variational autoencoders, which have been applied to document-planning (Ji and Huang, 2021).

Downstream Applications : Diversity An interesting downstream applications of our work might to improve analysis of diversity in sourcing. Source-diversity has been studied in news articles (Peperkamp and Berendt, 2018; Masini et al., 2018; KARADENIZ et al.; Amsalem et al., 2020), where authors have constructed ontologies to further explore the role of sources from different backgrounds. Opinion Mining Another strain focuses on characterizing voices in a text by opinion (O'Keefe et al., 2013). Such work has been applied in computational platforms for journalists (Radford et al., 2015) and in fake news detection (Conforti et al., 2018). Computational Journalism seeks to apply computational techniques to enhance the news production pipeline.Within this broad field, our work aims to aid journalists by leading towards machine-in-the-loop systems. Overview is a tool that helps investigative journalists comb through large corpora (Brehmer et al., 2014). Workbench is another tool aiming to facilitate web scraping and data exploration (Stray). Work by Diakopoulos et al. (2010) aims to surface social media posts that are unique and relevant. Our work is especially relevant in this vein. We envision our source prediction system being extended and used, eventually, to recommend can-

 $<sup>^{20}\</sup>mathrm{E.g.}$  Whether a sentence would be added in a subsequent version.

didate sources for journalists to investigate during their reporting.

# 5 Conclusions

In conclusion, we have offered a more expansive definition sourcing in journalism and introduced the largest attribution dataset capturing this notion. We have developed strong models to identify and attribute information in news articles. We have used these attribution models to create a large silver standard dataset that we used to probe whether source inclusion in news writing follows predictable patterns.

Overall, we intend this work to serve as a starting point for future inquiries into the nature of source inclusion in news articles. We hope to improve various downstream tasks in NLP and, ultimately, take steps towards building a source recommendation engine that can help journalists in the task of reporting.

# References

- Ali Haif Abbas. 2022. Politicizing the pandemic: A schemata analysis of covid-19 news in two selected newspapers. *International Journal for the Semiotics of Law-Revue internationale de Sémiotique juridique*, 35(3):883–902.
- Eran Amsalem, Yair Fogel-Dror, Shaul R Shenhav, and Tamir Sheafer. 2020. Fine-grained analysis of diversity levels in the news. *Communication Methods and Measures*, 14(4):266–284.
- David Bamman, Brendan O'Connor, and Noah A Smith. 2013. Learning latent personas of film characters. In Proceedings of the 51st Annual Meeting of the Association for Computational Linguistics (Volume 1: Long Papers), pages 352–361.
- Ryan L Boyd, Alexander Spangher, Adam Fourney, Besmira Nushi, Gireeja Ranade, James Pennebaker, and Eric Horvitz. 2018. Characterizing the internet research agency's social media operations during the 2016 us presidential election using linguistic analyses.
- Matthew Brehmer, Stephen Ingram, Jonathan Stray, and Tamara Munzner. 2014. Overview: The design, adoption, and analysis of a visual document mining tool for investigative journalists. *IEEE transactions on visualization and computer graphics*, 20(12):2271–2280.
- Dallas Card, Justin Gross, Amber Boydstun, and Noah A. Smith. 2016. Analyzing framing through the casts of characters in the news. In *Proceedings of the 2016 Conference on Empirical Methods in Natural Language Processing*, pages 1410–1420, Austin, Texas. Association for Computational Linguistics.

- David Caswell. 2019. Structured journalism and the semantic units of news. *Digital Journalism*, 7(8):1134–1156.
- Prafulla Kumar Choubey, Aaron Lee, Ruihong Huang, and Lu Wang. 2020. Discourse as a function of event: Profiling discourse structure in news articles around the main event. In *Proceedings of the 58th Annual Meeting of the Association for Computational Linguistics.*
- Costanza Conforti, Mohammad Taher Pilehvar, and Nigel Collier. 2018. Towards automatic fake news detection: cross-level stance detection in news articles. In *Proceedings of the First Workshop on Fact Extraction and VERification (FEVER)*, pages 40–49.
- Jacob Devlin, Ming-Wei Chang, Kenton Lee, and Kristina Toutanova. 2018. Bert: Pre-training of deep bidirectional transformers for language understanding. arXiv preprint arXiv:1810.04805.
- Nicholas Diakopoulos, Mor Naaman, and Funda Kivran-Swaine. 2010. Diamonds in the rough: Social media visual analytics for journalistic inquiry. In 2010 IEEE Symposium on Visual Analytics Science and Technology, pages 115–122. IEEE.
- Steffen Eger, Johannes Daxenberger, and Iryna Gurevych. 2017. Neural end-to-end learning for computational argumentation mining. *arXiv preprint arXiv:1704.06104*.
- David K Elson and Kathleen R McKeown. 2010. Automatic attribution of quoted speech in literary narrative. In *Twenty-fourth AAAI conference on artificial intelligence*.
- James T Hamilton. 2011. All the news that's fit to sell. In *All the News That's Fit to Sell*. Princeton University Press.
- Momchil Hardalov, Arnav Arora, Preslav Nakov, and Isabelle Augenstein. 2022. A survey on stance detection for mis-and disinformation identification. *arXiv preprint arXiv:2103.00242*.
- Tiancheng Hu, Manoel Horta Ribeiro, Robert West, and Andreas Spitz. 2022. Quotatives indicate decline in objectivity in us political news. *arXiv* preprint arXiv:2210.15476.
- Haozhe Ji and Minlie Huang. 2021. Discodvt: Generating long text with discourse-aware discrete variational transformer. *arXiv preprint arXiv:2110.05999*.
- Armand Joulin, Edouard Grave, Piotr Bojanowski, and Tomas Mikolov. 2016. Bag of tricks for efficient text classification. *arXiv preprint arXiv:1607.01759*.
- ÖZGÜR KARADENIZ, STEFAN MERTENS, and LEEN D'HAENENS. Fairness beyond "equal": The diversity searcher as a tool to detect and enhance the representation of socio-political actors in news media.

- Yuval Kirstain, Ori Ram, and Omer Levy. 2021. Coreference resolution without span representations. In Proceedings of the 59th Annual Meeting of the Association for Computational Linguistics and the 11th International Joint Conference on Natural Language Processing (Volume 2: Short Papers), pages 14–19.
- Andrea Masini, Peter Van Aelst, Thomas Zerback, Carsten Reinemann, Paolo Mancini, Marco Mazzoni, Marco Damiani, and Sharon Coen. 2018. Measuring and explaining the diversity of voices and viewpoints in the news: A comparative study on the determinants of content diversity of immigration news. *Journalism Studies*, 19(15):2324–2343.
- Jesse Mu, Xiang Lisa Li, and Noah Goodman. 2023. Learning to compress prompts with gist tokens. *arXiv preprint arXiv:2304.08467*.
- Grace Muzny, Michael Fang, Angel Chang, and Dan Jurafsky. 2017. A two-stage sieve approach for quote attribution. In *Proceedings of the 15th Conference of the European Chapter of the Association for Computational Linguistics: Volume 1, Long Papers*, pages 460–470.
- Edward Newell, Drew Margolin, and Derek Ruths. 2018. An attribution relations corpus for political news. In *Proceedings of the Eleventh International Conference on Language Resources and Evaluation (LREC 2018).*
- Joakim Nivre. 2010. Dependency parsing. *Language* and *Linguistics Compass*, 4(3):138–152.
- Shon Otmazgin, Arie Cattan, and Yoav Goldberg. 2022. Lingmess: Linguistically informed multi expert scorers for coreference resolution. *arXiv* preprint arXiv:2205.12644.
- Tim O'Keefe, James R Curran, Peter Ashwell, and Irena Koprinska. 2013. An annotated corpus of quoted opinions in news articles. In *Proceedings of the 51st Annual Meeting of the Association for Computational Linguistics (Volume 2: Short Papers)*, pages 516–520.
- Tim O'Keefe, Silvia Pareti, James R Curran, Irena Koprinska, and Matthew Honnibal. 2012. A sequence labelling approach to quote attribution. In *Proceedings of the 2012 Joint Conference on Empirical Methods in Natural Language Processing and Computational Natural Language Learning*, pages 790–799.
- Sebastian Padó, André Blessing, Nico Blokker, Erenay Dayanik, Sebastian Haunss, and Jonas Kuhn. 2019. Who sides with whom? towards computational construction of discourse networks for political debates. In *Proceedings of the 57th Annual Meeting of the Association for Computational Linguistics*, pages 2841–2847.

- Silvia Pareti, Tim O'keefe, Ioannis Konstas, James R Curran, and Irena Koprinska. 2013. Automatically detecting and attributing indirect quotations. In *Proceedings of the 2013 Conference on Empirical Methods in Natural Language Processing*, pages 989– 999.
- Dario Pavllo, Tiziano Piccardi, and Robert West. 2018. Quootstrap: Scalable unsupervised extraction of quotation-speaker pairs from large news corpora via bootstrapping. In *Twelfth International AAAI Conference on Web and Social Media*.
- Jeroen Peperkamp and Bettina Berendt. 2018. Diversity checker: Toward recommendations for improving journalism with respect to diversity. In *Adjunct Publication of the 26th Conference on User Modeling, Adaptation and Personalization*, pages 35–41.
- Will Radford, Daniel Tse, Joel Nothman, Ben Hachey, George Wright, James R Curran, Will Cannings, Tim O'Keefe, Matthew Honnibal, David Vadas, et al. 2015. The computable news project: research in the newsroom. In *Proceedings of the 24th International Conference on World Wide Web*, pages 903–908. ACM.
- Evan Sandhaus. 2008. The new york times annotated corpus. *Linguistic Data Consortium, Philadelphia*, 6(12):e26752.
- Niraj Sitaula, Chilukuri K Mohan, Jennifer Grygiel, Xinyi Zhou, and Reza Zafarani. 2020. Credibilitybased fake news detection. In *Disinformation, Misinformation, and Fake News in Social Media*, pages 163–182. Springer.
- Alexander Spangher and Divya Choudhary. 2022. If it bleeds, it leads: A computational approach to covering crime in los angeles. *arXiv preprint arXiv:2206.07115*.
- Alexander Spangher, Xinyu Hua, Yao Ming, and Nanyun Peng. 2023. Sequentially controlled text generation. *arXiv preprint arXiv:2301.02299*.
- Alexander Spangher, Nanyun Peng, Jonathan May, and Emilio Ferrara. 2021. "don't quote me on that": Finding mixtures of sources in news articles. *arXiv preprint arXiv:2104.09656*.
- Alexander Spangher, Gireeja Ranade, Besmira Nushi, Adam Fourney, and Eric Horvitz. 2020. Characterizing search-engine traffic to internet research agency web properties. In *Proceedings of The Web Conference 2020*, pages 2253–2263.
- Alexander Spangher, Xiang Ren, Jonathan May, and Nanyun Peng. 2022. Newsedits: A news article revision dataset and a novel document-level reasoning challenge. In Proceedings of the 2022 Conference of the North American Chapter of the Association for Computational Linguistics: Human Language Technologies, pages 127–157.

Jonathan Stray. Introducing workbench.

- Kobie Van Krieken. 2022. Story character, news source or vox pop? representations and roles of citizen perspectives in crime news narratives. *Journalism*, 23(9):1975–1994.
- Timote Vaucher, Andreas Spitz, Michele Catasta, and Robert West. 2021. Quotebank: a corpus of quotations from a decade of news. In *Proceedings of the 14th ACM International Conference on Web Search and Data Mining*, pages 328–336.
- Lili Yao, Nanyun Peng, Ralph Weischedel, Kevin Knight, Dongyan Zhao, and Rui Yan. 2019. Planand-write: Towards better automatic storytelling. In *Proceedings of the AAAI Conference on Artificial Intelligence*, volume 33, pages 7378–7385.
- Manzil Zaheer, Guru Guruganesh, Kumar Avinava Dubey, Joshua Ainslie, Chris Alberti, Santiago Ontanon, Philip Pham, Anirudh Ravula, Qifan Wang, Li Yang, et al. 2020. Big bird: Transformers for longer sequences. *Advances in Neural Information Processing Systems*, 33:17283–17297.
- Caleb Ziems, William Held, Omar Shaikh, Jiaao Chen, Zhehao Zhang, and Diyi Yang. 2023. Can large language models transform computational social science? *arXiv preprint arXiv:2305.03514*.

# A Exploratory Data Analysis

We show more data analysis around source usage in news articles. Figure 1 shows the distribution over the amount of sentences in each article that are attributable to sources. Although most articles have around 50% of their sentences as source sentences, a small number of articles source < 10% of their sentences (a manual analysis shows that that these are mainly opinion pieces) and > 90% of their sentences (a manual analysis shows that these are mainly short, one-paragraph breaking news excerpts).

Figure 2 shows how articles grow over time, through versions. We find that, on average, 2 sources are added per version. This is surprisingly linear, with earlier versions containing the least number of sources.

In Figure 3, we show that the percent of sourcing is consistent the longer a document gets. This means that when more sentences are added to the document, the journalists adds a consistent amount of sourced, and non-sourced sentences. The only exception is when articles are very short. Manual inspection reveals that these are usually breaking news paragraphs that are entirely composed of a reference to a press release, a statement or a quote.

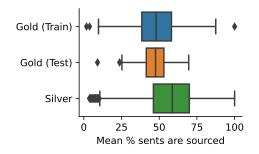


Figure 1: How much of a document is sourced? We show % of sourced sentences in documents.

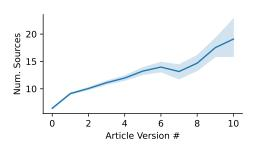


Figure 2: Do more sources get added to an article over time? We show the number of sources in an article as it gets republished, based on *NewsEdits* (Spangher et al., 2022) and find that as news unfolds, sources get added.

In Figure 4, we show the likelihood of a source being present in each sentence-position of our document. This indicates where in the document sources are used. The likeliest spot for a source is the first sentence, and the least likely is the second sentence. As can be seen, the likelihood of a source increases further throughout the document.

# **B** Annotation Definitions

- 1. **Quote**: A statement or a paraphrase of a statement given by the source to the reporter in an interview.
- 2. **Background:** A sentence giving non-event information the source (i.e. descriptions, role, status, etc.), that does *not* contain a quote. Does not have to contain any external source of information.
- Narrative: A sentence giving narrative information about the source's role in events that does ¡i¿not¡/i¿ contain a quote. Does not have to contain any external source of information.
  - (a) For "Background" and "Narrative", these usually don't explicitly reference external sources of information. It's

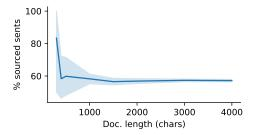


Figure 3: Do longer stories contain more sourced information? We show the percentage of sentences in an article that are based on sourced information based on the length of the document. Shorter stories are almost entirely composed of sourced sentences.

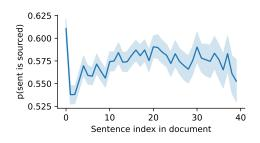


Figure 4: Where in the article are sources used? We show the likelihood of a sentence is sourced based on it's position within an article. Sources are most likely to be used in the first sentence and least likely to be used in the second.

typically implied that the journalist learned this information by talking to the sources, but it does not have to be the case.

- 4. **Direct Observation:** A sentence where it's clear that the journalist is either (1) literally witnessing the events (2) conducting their own analysis, investigation or experiment. I.e. the journalist is their own source of *observation* (IMPORTANT: NOT just conjecture).
  - (a) The difference between "Narrative" and "Direct Observation" can be hazy. Unless it is very clear that the journalist is literally observing events unfold, do NOT use "Direct Observation".
  - (b) When "Direct Observation" is selected, the source head is "journalist", source type is "Named Individual", affiliation is "Media", role is "informational" and status is "current", UNLESS the journalist abundantly defines themselves as otherwise (i.e. "In my years as a diplo-

mat...", "I am a professor...").

- 5. **Public Speech**: Remarks made by the source in a public setting to an open crowd.
- 6. **Communication**: Remarks made by the source in a private setting or to a closed, select group. Can be interpreted broadly to include written communications.
- 7. **Published Work**: Work written by the source, usually distributed via academic journals or government publications.
- 8. **Statement:** A prepared quote given by a source. Usually distributed in a press conference or in writing.
- 9. Lawsuit: Any information given during the course of a court proceeding including claims, defense, rulings or other court-related procedures.
- 10. **Price Signal:** Any information about a company's stock price, the price of goods, etc. that was obtained through analyzing market data.
- 11. **Vote/Poll**: Information given about voting decisions, whether as a result of an actual vote or a electoral or opinion poll.
- Document: A more generic category of information distributed via writing (Published Work is a subset of this class).
- 13. **Press Report**: Information obtained from a media source, whether it's a news article, a television report or a radio report.
- 14. **Social Media Post**: Information posted on a social media platform (i.e. Twitter, Facebook, blog comments, etc.).
- 15. **Proposal/Order/Law**: Information codified in text by officials resulting, or intending to result in, policy changes (i.e. executive order, legislative text, etc.).
- 16. Declined Comment: A special category of quote where the source does not comment. Also includes when a source "could not be reached for comment".

# **C** Ethics Statement

# C.1 Limitations

A central limitation to our work is that the datasets we used to train our models are all in English. As mentioned previously, we used English language sources from Spangher et al. (2022)'s *NewsEdits* dataset, which consists of the sources: nytimes.com, bbc.com, washingtonpost.com, etc.

Thus, we must view our work in source extraction and prediction with the important caveat that non-Western news outlets may not follow the same source-usage patterns and discourse structures in writing their news articles. We might face extraction biases if we were to attempt to do such work in other languages, such as only extracting sources that present in patterns similar to Western sources, which should be considered as a fairness issue.

# C.2 Risks

Since we constructed our datasets on well-trusted news outlets, we assumed that every informational sentence was factual, to the best of the journalist's ability, and honestly constructed. We have no guarantees that such an attribution system would work in a setting where the journalist is acting adversarially.

There is a risk that, if such a work were used in a larger news domain, it could fall prey to attributing misinformation or disinformation. Thus, any downstream tasks that might seek to gather sourced sentences might be poisoned by such a dataset. This risk is acute in the news domain, where fake news outlets peddle false stories that attempt to *look* true (Boyd et al., 2018; Spangher et al., 2020). We have not experimented how our classifiers would function in such a domain. There is work using discourse-structure to identify misinformation (Abbas, 2022; Sitaula et al., 2020), and this could be useful in a source-attribution pipeline to mitigate such risks.

We used OpenAI Finetuning to train the GPT3 variants. We recognize that OpenAI is not transparent about it's training process, and this might reduce the reproducibility of our process. We also recognize that it owns the models, and thus we cannot release them publicly. Both of these thursts are anti-science and anti-openness and we disagree with them on principle. However, their models are still useful in a black-box sense for giving strong baselines for predictive problems and drawing scientific conclusions about hypotheses.

By the camera ready, we will work to reduce these anti-science thrusts by experimenting and releasing GPT Juno models. We experimented with them using DeepSpeed to run the GPT-Neo 6.7 model and the GPT Juno model on a V100 GPU. However, due to time constraints we were not able to get them working in time for submission. However, based on available evidence,<sup>21</sup> we expect them to work at a similar capacity and will report results on them separately when we do.

### C.3 Licensing

The dataset we used, *NewsEdits* (Spangher et al., 2022), is released academically. Authors claim that they recieved permission from the publishers to release their dataset, and it was published as a dataset resource in NAACL 2023. We have had independent lawyers at a major media company ascertain that this dataset was low risk for copyright infringement.

# C.4 Computational Resources

The experiments in our paper required computational resources. We used 8 40GB NVIDIA V100 GPUs, Google Cloud Platform storage and CPU capabilities. We designed all our models to run on 1 GPU, so they did not need to utilize model or data-parallelism. However, we still need to recognize that not all researchers have access to this type of equipment.

We used Huggingface Bigbird-base models for our predictive tasks, and will release the code of all the custom architectures that we constructed. Our models do not exceed 300 million parameters.

### C.5 Annotators

We recruited annotators from our educational institutions. They consented to the experiment in exchange for mentoring and acknowledgement in the final paper. One is an undergraduate student, and the other is a former journalist. Both annotators are male. Both identify as cis-gender. This work passed a university Institutional Review Board.

<sup>&</sup>lt;sup>21</sup>https://blog.eleuther.ai/gpt3-model-s izes/