# Dynamic Clue Bottlenecks: Towards Interpretable-by-Design Visual Question Answering

Xingyu Fu, Ben Zhou, Sihao Chen, Mark Yatskar, Dan Roth University of Pennsylvania {xingyuf2, xyzhou, sihaoc, myatskar, danroth}@seas.upenn.edu https://zeyofu.github.io/dCluB

### Abstract

Recent advances in multimodal large language models (LLMs) have shown extreme effectiveness in visual question answering (VQA). However, the design nature of these end-to-end models prevents them from being interpretable to humans, undermining trust and applicability in critical domains. While post-hoc rationales offer certain insight into understanding model behavior, these explanations are not guaranteed to be faithful to the model. In this paper, we address these shortcomings by introducing an interpretable by design model that factors model decisions into intermediate humanlegible explanations, and allows people to easily understand why a model fails or succeeds. We propose the Dynamic Clue Bottleneck Model (DCLUB 9), a method that is designed one step towards an inherently interpretable VQA system. DCLUB provides an explainable intermediate space before the VQA decision and is faithful from the beginning, while maintaining comparable performance to black-box systems. Given a question and an image, DCLUB first returns a set of *visual clues*: natural language statements of visually salient evidence from the image, and then generates the output based solely on the visual clues. To supervise and evaluate the generation of VQA explanations within DCLUB, we collect a dataset of 1.7k questions with visual clues. Evaluations show that our inherently interpretable system can improve 4.64% over a comparable black-box system in reasoning focused questions while preserving 99.43% of performance on VQA-v2.

### 1 Introduction

Recent advances in multimodal large language models (LLMs) have achieved significant improvements in multiple vision language tasks, especially visual question answering (VQA) (Liu et al., 2023a; OpenAI, 2023; Liu et al., 2023b; Li et al., 2023; Dai et al., 2023). However, these end-toend models are not wholly trustworthy because the computation processes are not interpretable, transparent or controllable, resulting in limited applicability to critical domains (Rudin, 2019). Efforts to address this have largely focused on post-hoc explanations (Marino et al., 2019; Schwenk et al., 2022). Recent studies indicate that post-hoc rationales by blackbox models seems plausible and might potentially reveal certain insight into their predictions, increasing trust in such models (Selvaraju et al., 2016; Park

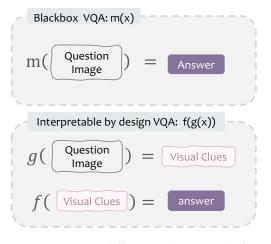


Figure 1: Design differences between de facto blackbox VQA methods (up), and our proposed DCLUB method (bottom). Default models directly generate answers, while DCLUB first provides visual clues in the image that could hint an answer, and then decides the answer based soly on the clues.

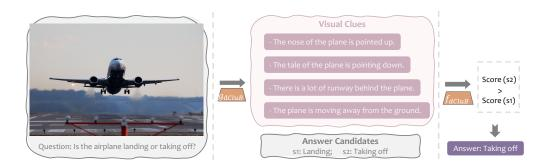


Figure 2: A detailed illustration of our DCLUB system on an example VQA data, with explicit steps of visual clue generation using g and natural language entailment scores from f for final prediction. Answer candidates are pre-given in our setting, and we use top-k answers from the counterpart blackbox model as answer candidates in our experiments.

et al., 2018; Marino et al., 2019). Problematically, post-hoc explanations are often systematically unfaithful to the answers, *e.g.* models can have wrong rationals while correct answers (Lyu et al., 2023) or misleading and unstable rationales with different inputs (Turpin et al., 2024).

Models can also be designed to be inherently interpretable, helping to surface failures and to guide interventions. However, it is believed that such models will perform much worse than their black box alternatives (Gunning & Aha, 2019). In this work, we try to answer the following question: Can we design an interpretable-by-design VQA system that provides faithful explanations and performs as good as its blackbox counterpart? We provide evidence to answer "yes" to this question, and show how to construct a VQA system that is high-performance, **inherently faithful** and **interpretable-by-design**. To achieve this, we develop interpretable models where :

- No secondary model is used to provide explanation.
- Model final prediction is entirely based on the explanations.

We propose the Dynamic Clue Bottleneck Model (DCLUB ) for interpretable by design visual question answering. Our system design takes inspiration from the concept bottleneck model Koh et al. (2020). Unlike blackbox VQA systems, DCLUB is interpretable because it factors prediction into two stages: a human readable information bottleneck and a predictor that only conditions on the bottleneck. Abstractly, as shown in Figure 1, our bottleneck model factors the full predictor as y = f(g(x)), where g is the bottleneck predicting function, and f forms the final prediction. g is allowed to be arbitrarily complex, adding expressivity, but f must be easy for a person to understand, enforcing interpretability. Previous work manually designed static bottleneck g or specified it with common sense from language models Yang et al. (2023), for image classification.

As illustrated in Figure 2, we address the challenges of building bottlenecks for VQA by creating a system *g* that tries to generate simple natural language arguments that may be useful for answering a question. Possible answer candidates are pre-given in our setting, and we use top-k answers from the same blackbox VQA model that we compare with in our experiments. The final predictor, *f*, iterates over the generated visual clues with a simple NLI system evaluating how much visual clues support each answer proposal and returning the answer with highest support.

We also collect a dataset of 1.7k VQA instances requiring reasoning (Selvaraju et al., 2020; Goyal et al., 2017) to annotate with visual clues. The dataset is used to fine tune our visual clue generator *g*, and as a reasoning focused test set. In comparison to a BLIP-2 (Li et al., 2023) model fine tuned on equal data, DCLUB improves by **4.64**% on our reasoning focused test set, and maintains 99.43% of performance on benchmark data from VQA v2 (Goyal et al., 2017), while offering better interpretability. Additional experiments show that if we use a

zero-shot MLLM such as LLaVA-v1.5 (Liu et al., 2023a) to replace our supervised bottleneck *g*, it would be 9.98% worse, proving efficacy of our fine tuned visual clue generator *g*. Our results demonstrate a promising direction toward building faithful and interpretable by design multi-modal systems that perform as well as their black-box counterparts.

To summarize, the contribution of our work are as follows: 1) We create an interpretable by design VQA system by formulating an effective bottleneck structure 2) Our system DCLUB achieves comparable performance as its blackbox counterparts while providing faithful explanations; 3) We collected a 1.7k dataset for training and evaluation with VQA explanations.

# 2 Related Works

# 2.1 VQA Interpretability

Some earlier attempts to rationalize VQA decisions Xiong et al. (2016); Shih et al. (2016); Das et al. (2017) try to answer the question "Where should we look at the image to answer the question?" through attention maps. However, it is unclear how focusing on certain parts of the image help answer the question. Several works in this direction have achieved higher interpretability by generating visual attention scores as intermediate steps of black box models Xiong et al. (2016); Shih et al. (2016); Das et al. (2017); Hendricks et al. (2018); Anderson et al. (2018). However, attention scores are not interpretable to humans since they cannot clearly state how the attended area connects to the final answer. Some recent VQA datasets are designed to encourage interpretability (Fu et al., 2022; Schwenk et al., 2022). More recent works generate post-hoc natural language explanations Hendricks et al. (2016); Dua et al. (2021); Schwenk et al. (2022); Fu et al. (2023), so as to reason between vision and language inputs at the same time. However, the post-hoc explanations are not proven to be the exact reasons for the model predictions and thus are difficult to use to guide interventions or bring improvements.

### 2.2 Textual Interpretability

With the rapid development of LLMs, the community has spent major effort on language model reasoning (Wei et al., 2022; Creswell et al., 2023; Yao et al., 2023; Hong et al., 2023). Some papers propose a decomposition process with LMs Zhou et al. (2022); Khattab et al. (2022), or use post-hoc explanations from LLMs as a training or inference signal Feng et al. (2023). These methods have shown large improvement and huge potential, but are specific to different problems and cannot be directly applied to the visual question answering area. It is worth mentioning that Koh et al. (2020); Yang et al. (2023) made attempts to design high-performance interpretable-by-design image classifier systems with the help of LLMs Brown et al. (2020). However, this method is limited to image classification and cannot be easily transformed to the visual question answering problems.

# 3 Dynamic Clue Bottlenecks VQA

As illustrated in Figure 1, blackbox VQA methods in general learn a function m for the answer prediction y = m(x) where x denotes the question and image input. In contrast, our DCLUB composes two functions f and g and predicts following y = f(g(x)), where g(x) is our bottleneck model induced by visual clues, and f is a natural language inference (NLI) function. To better illustrate our overall method, we first define the aforementioned term as following.

**Visual Clues.** As illustrated in Figure 4, we define *visual clue* as natural language descriptions that help to answer the question while entirely grounded inside the corresponding image. This is the intended output of g(x). For clarification, our visual clues are dynamic and should be different for cases with same question and different images, or with same image and different questions. Example can be found in Figure 3.

Given a visual question answering pair (v, q, a) where v denotes the image, q denotes the question, and a represents the answer respectively, we train a separate multimodal model that generates visual clues grounded in v, q. Given a set of possible answer proposals  $\hat{A} = \{\hat{a_1}, \hat{a_2}, ...\}$ , we deduce the final answer based on the visual clues.

#### 3.1 Visual Clue Generator g(x)

This step aims to develop a visual-language model to reason over the image and question and generate visual clues that help lead to an answer. Specifically we define

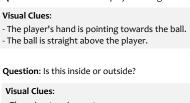
$$visual\_clues(v,q) = g(v,q)$$

We implement this function with a finetuned BLIP-2 model Li et al. (2023) following similar settings as in Dai et al. (2023). Specifically, we provide the Qformer module with the question to help it better extract image features and include the question again in input to the frozen LLM inside BLIP-2. The frozen LLM input includes image features and a prompt as "Question:  $\{q\}$ . Visual Clues: " during both training and inference.

Note that there are some differences between our visual clue generator and the original BLIP-2 model. When the original BLIP-2 model was trained for image captioning, each image with *N* gold captions will compose *N* input data with one single caption in each training input. In our case, we find that the generated clues trained this way always share high similarity and have



Question: What shot is this player hitting?



There is a tennis court.The ground is wet.

Figure 3: Examples showing the dynamic nature of DCLUB's visual clues: for the same image, different questions should have different visual clues.

same starting tokens. Instead, for a data with N gold visual clues, we follow previous works Klein et al. (2022); Chen et al. (2023) and compose N training inputs, each containing one unique permutation of concatenated visual clues. The BLIP-2 clue generation model is trained with standard language modeling loss to directly generate all the visual clues at the same time given an image and question. This strategy is used to encourage the diversity and comprehensiveness of generated clues.

#### 3.2 Final Predictor *f*

With visual clues generated, we concatenate all of them together and ask a natural language inference (NLI) model to rate the likelihood of the candidate answers. Notice that in our setting, the answer proposals  $\hat{A} = \{\hat{a_1}, \hat{a_2}, ...\}$  are pre-given. In our experiments, the candidate answers are top-k answers from the blackbox counterparts (*e.g.*, we finetune a base model with visual clues training data and get g(x), then we finetune the same base model with VQA pairs of the same set of training data as the blackbox conterpart). We first turn the proposals and the question into statements. For instance, for the question "Was the photo taken during the day?" with answer proposals being "Yes; No", we get the candidate answer statements as "The photo was taken during the day; The photo was not taken during the day". They we deploy a NLI model to determine the score for each candidate answer statement:

$$score(\hat{a}_i) = entail(visual\_clues(v,q), statement(q, \hat{a}_i))$$

where  $\hat{a}_i$  is the *i*<sup>th</sup> answer proposal. *score*( $\hat{a}_i$ ) rates how likely the statement can be true given the visual clues on a scale of 1 to 9, with 1 being not likely and 9 meaning almost surely




Figure 4: Collected visual clues examples in our training data.

true. The final answer prediction  $\hat{y}$  is simply decided by selecting the answer proposal with highest score:

$$\hat{y} = \operatorname*{argmax}_{\hat{a}_i} score(\hat{a}_i)$$

The NLI is conducted using a LLaMa (Touvron et al., 2023) model <sup>1</sup> under few-shot prompting, and the prompt we use can be found in Figure 9.

# 4 Visual Clues Dataset Collection

Since there is no existing visual clue data ready for our proposed DCLUB system, we use Amazon Turk to collect 1.7K high-quality data for learning, evaluation, and analysis purposes, while focusing on questions that require reasoning besides simple recognition or perception following Selvaraju et al. (2020). Given a question, image, and answer data pair, we ask the annotators to provide explicit visual clues that are entirely grounded in the image, and inferences that connect the visual clues to the answer. We also have additional filtering step of removing ambiguous questions by asking "if there is significant direct evidence in the image that supports a different answer" and deleting the questions with "yes" answers.

As illustrated in Figure 4, the turkers always give us two to four visual clues for each VQA data pair. These clues are natural language bottlenecks, corresponding to salient visual evidence in an image that supports the answer to a question, but without directly telling the answers. Dataset statistics can be found in Table 1. We try to have a more balanced set by maintaining a similar boolean question ratio (around 40%) as in the VQA V2 dataset. The detailed annotation guidelines and an example data entry are shown in Appendix A.2.

 $<sup>^1{\</sup>rm We}$  use the LLaMa-2-70B-instruct model from <code>https://huggingface.co/upstage/Llama-2-70b-instruct</code>

Dataset	Train	Dev	Test	All
DCLUB	1,143	302	291	1,736

Table 1: Dataset statistics for the visual clues collected in DCLUB. Details are in Section 4.




Figure 5: Qualitative examples outputs using DCLUB **③**. Human annotated visual clues are in the grey boxes under the human icon, and DCLUB visual clues are in colored boxes.

# 5 Experiments

We evaluate on three datasets: our annotated DCLUB dataset, the VQA v2 Goyal et al. (2017) benchmark, and GQA benchmark Hudson & Manning (2019). Since our system depends on LLM model for entailment and is therefore limited by the LLM query speed, we randomly select a subset of size 300 from VQA v2 and from GQA for computation efficiency concerns. In this section, we first describe the baseline models and experimental setup (§5.1). Then we present evaluation of both blackbox models and DCLUB (§5.2). We demonstrate that as an interpretable-by-design VQA method, DCLUB can achieve black-box model-level performances. Finally, we provide detailed analysis on when and how DCLUB succeeds or fails through intermediate outputs(§5.3).

#### 5.1 Blackbox Counterpart Baselines

We compare DCLUB with its blackbox counterparts. Specifically, we fine-tune visual clue generator on a base pre-trained BLIP-2 Li et al. (2023), and it has no access to the gold VQA answer at any time. In comparison, the blackbox counterpart is the same base pre-trained BLIP-2 model fine-tuned on the same set of data, but with image-question-answer paired supervision only. We deploy the pre-trained BLIP-2 checkpoint "pretrain\_flant5xl" in our experiments.

**Implementation Details** We implement our visual clue generator based on the BLIP-2 model in LAVIS library Li et al. (2023) and follow the same fine-tuning settings as in the original paper. In our experiments, we adopt the image encoder ViT-L/14 from CLIP Radford et al. (2021)) and frozen LLM: FlanT5-XL (3B), by using the pre-trained checkpoints released from the original BLIP-2 paper. Training details including hyperparameters can be found in Appendix A.3. All models are trained utilizing NVIDIA RTX A6000 (48G) GPUs. The clue generation training can be completed within two days on average with single GPU resource. Since the training data size is only about 1.1k, we augmented our training set with examples from existing dataset Selvaraju et al. (2020) where each image-question pair are equipped with sub-questions and sub-answers. We turn the sub-questions and sub-answers into statements, and serve as low-quality visual clues for the original data. We fine-tune our visual clue generation model following a two-stage training strategy: first on the large weak supervision set, then on DCLUB.

#### 5.2 Main Results

Dataset/Model	Blackbox	DCLUB	Percentage
Our	71.48	74.8	<b>104.64</b>
VQA-v2	58.11	57.78	99.43
GQA	42.00	40.00	95.24

Table 2: VQA performance comparisons between blackbox (BB) baseline model: BLIP-2, and DCLUB, which uses BLIP-2 fine-tuned visual clue generator. Blackbox model performance coverage percentage (our / blackbox) is calculated on the right column, showing that DCLUB can achieve comparison results to blackbox models consistently.

We report the end task performance calculated following the standard VQA evaluation metric in Antol et al. (2015), and show the performance comparisons between our interpretable vqa model and their blackbox counterparts. In Table 2, we demonstrate that DCLUB achieves a comparable result with its blackbox counterpart on both of VQA v2 and GQA: covering 99.43% and 95.24% of the blackbox model performances corresponding, and even reaches a higher accuracy score on our collected testing set, achieving 104.64% of the blackbox model performance.

Since DCLUB has no access to the gold VQA answers of the training data during finetuning, we believe the percentage comparison illustrates the efficacy of visual clues in helping answer the VQA questions.

**Demonstrating Generated Visual Clues** We demonstrate a random select of generated clues examples from the DCLUB data dev set as in Figure 8. From our observation, the overall clue quality is good, but sometimes the model tends to directly include the answer to the question in the visual clues.

Additional Experiments with Zero-shot MLLM Explainer: An additional experi-



Figure 6: Comparison between the performance percentage coverage (DCLUB/ blackbox performance) using fine-tuned visual clue generator *vs.* zero-shot prompted visual clues. Compared with the performance coverages in Table 2, we find that training a visual clue gengerator can help achieves better VQA results.

ment is included in Figure 5.2, where we test the efficacy of the two-step pipeline versus blackbox end-to-end pipeline with

the widely used open source MLLM model:

LLaVa-v1.5-13b (Liu et al., 2023a). Specifically, we compare LLaVa's blackbox VQA performance with that of interpretable-by-design VQA using LLaVa prompted visual clues following our pipeline. The results show that using zero-shot LLaVa visual clues could obtain about 95% LLaVa's blackbox performance on all three datasets, showing efficacy of the fine-tuned visual clue generator in DCLUB.

5.3 When does DCLUB Succeed or Fail?

As an interpretable-by-design methods, DCLUB provides intermediate human-legible explanations and can help humans understand why the model succeeds or fails. From our observations, for cases where DCLUB gives correct predictions, it succeeds mainly because it generates correct explanations (visual clues) supporting its prediction, as illustrated in Figure 5. However, it is unclear what happens when DCLUB gives wrong predictions.

To answer this quesiton, we manually go through the error cases on the dev set of our collected data, and categorize the errors into three common reasons as illustrated in Figure 7–1. object attributes: as in the top row examples where the questions ask about a specific object attribute, DCLUB fails to find the explanations for these fine-grained attributes; 2. object status: as in the second row examples in the figure, DCLUB sometimes can hardly tell the status of an object *e.g.* short or long, and thick or thin, and produces self-conflicting visual clues; and 3. small region recognition: as in the last row examples in the figure, the model only needs to focus on a relatively small region in the whole image to answer the question, *e.g.* the blow dryer region and the stove burner region. However, DCLUB tends to either neglect the small region, as in the blow dryer example, or directly tell the VQA answer, as in the stove example, resulting in bad visual clues and thus incorrect answers.

# 6 Conclusion

In conclusion, we have presented DCLUB, an inherently interpretable VQA system that breaks down the VQA process into visual clues, and entailment. Our approach enables a deeper understanding of how the model arrives at a final answer while maintaining competitive performance compared with black-box VQA systems. By making AI more accessible and comprehensible to users, we ultimately enhance the potential for beneficial applications across a variety of real-world domains, such as healthcare, finance, and more.

**Limitations** The pretrained model in our approach may be able to extend beyond English given their pretraining data, we did not investigate such directions because our focus was primarily developing interpretability methods. Our main evaluation is end performance, and we assumed the bottlenecks we generate are fluent, without deep evaluation. Finally, our approach uses large language models for NLI, leaving the possibility that one component failure on new data negatively impacts the performance of the rest.

# **Ethics Statement**

As introduced in Section 4, we annotated the data using crowd-workers through Amazon Mechanical Turk. They are voluntary participants who were aware of any risks of harm associated with their participation. We require the workers to be located in either Australia, Canada, Great Britain or the United States such that they are English speakers. We also require the workers to have HIT Approval Rate (%) for all Requesters' HITs greater than or equal to 95%. All crowd-workers were compensated by a fair wage determined by estimating the average completing time of each annotation task. Each worker earn \$7 per 10 queries and each query should take less than 2 minutes to annotate.

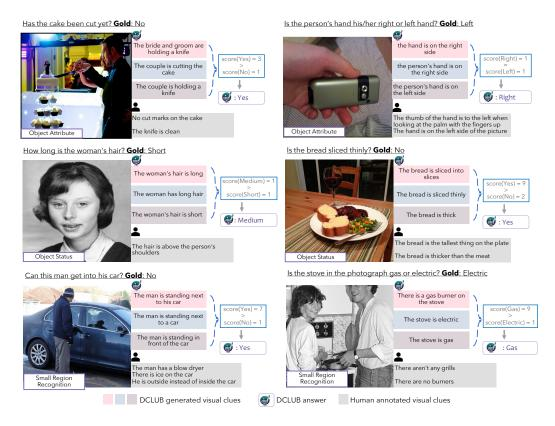


Figure 7: Examples of some common errors of DCLUB: object fine-grained attributes, object status recognition, and small region recognition. Examples are from the validation set.

Finally, our methods rely on pretrained models that took may have had many negative environmental impacts during their training. During development of our models, we took care to avoid replicating such harms by needlessly retraining or finetuning models already available, although our continued dependence on large models may encourage new training runs of even larger models.

# References

- Peter Anderson, Xiaodong He, Chris Buehler, Damien Teney, Mark Johnson, Stephen Gould, and Lei Zhang. Bottom-up and top-down attention for image captioning and visual question answering. In *Proceedings of the IEEE conference on computer vision and pattern recognition*, pp. 6077–6086, 2018.
- Stanislaw Antol, Aishwarya Agrawal, Jiasen Lu, Margaret Mitchell, Dhruv Batra, C Lawrence Zitnick, and Devi Parikh. Vqa: Visual question answering. In *Proceedings of the IEEE international conference on computer vision*, pp. 2425–2433, 2015.
- Tom Brown, Benjamin Mann, Nick Ryder, Melanie Subbiah, Jared D Kaplan, Prafulla Dhariwal, Arvind Neelakantan, Pranav Shyam, Girish Sastry, Amanda Askell, et al. Language models are few-shot learners. *Advances in neural information processing systems*, 33:1877–1901, 2020.
- Sihao Chen, Senaka Buthpitiya, Alex Fabrikant, Dan Roth, and Tal Schuster. Propsegment: A large-scale corpus for proposition-level segmentation and entailment recognition. In *Findings of the Association for Computational Linguistics: ACL 2023*. Association for Computational Linguistics, 2023.



Question: What way can you drive? There is a stop sign on the street



Question: Is this beef or pork? There is meat in the bowl. The meat is brown.



Question: Is the cat sitting at a window or a door? The cat is looking out of a window. The cat is sitting at a window.



Question: Does it look like a cake for a girl or a boy? The cake is pink. The cake is for a boy. The cake is for a girl. there is a bear on the cake.



Question: What time of year is it? Snow is on the ground. There is snow. There is snow on the ground.



Question: Does this giraffe live in the wild? There are no fences around the giraffes. The giraffes are in the wild. The giraffes are free.



Question: Is the woman standing out waiting or inside?

The woman is standing inside There is a suitcase on the floor The woman is standing next to a suitcase



Question: Does the countertop appear organized or disorganized? There are a lot of things on the countertop. The countertop is messy. There is a lot of clutter on the countertop.



Question: Do these people know each other? The people are holding surfboards The people are talking to each other The people are standing next to each other The people are in the water

Figure 8: Examples of generated visual clues (in grey boxes) using DCLUB.

- Antonia Creswell, Murray Shanahan, and Irina Higgins. Selection-inference: Exploiting large language models for interpretable logical reasoning. In *The Eleventh International Conference on Learning Representations*, 2023. URL https://openreview.net/forum?id= 3Pf3Wg6o-A4.
- Wenliang Dai, Junnan Li, Dongxu Li, Anthony Meng Huat Tiong, Junqi Zhao, Weisheng Wang, Boyang Li, Pascale Fung, and Steven Hoi. Instructblip: Towards general-purpose vision-language models with instruction tuning, 2023.
- Abhishek Das, Harsh Agrawal, Larry Zitnick, Devi Parikh, and Dhruv Batra. Human attention in visual question answering: Do humans and deep networks look at the same regions? *Computer Vision and Image Understanding*, 163:90–100, 2017.
- Radhika Dua, Sai Srinivas Kancheti, and Vineeth N Balasubramanian. Beyond vqa: Generating multi-word answers and rationales to visual questions. In *Proceedings of the IEEE/CVF Conference on Computer Vision and Pattern Recognition*, pp. 1623–1632, 2021.
- Yu Feng, Ben Zhou, Haoyu Wang, Helen Jingshu Jin, and Dan Roth. Generic temporal reasoning with differential analysis and explanation. *ACL*, 2023.

- Xingyu Fu, Ben Zhou, Ishaan Preetam Chandratreya, Carl Vondrick, and Dan Roth. There's a time and place for reasoning beyond the image. *ACL*, 2022.
- Xingyu Fu, Sheng Zhang, Gukyeong Kwon, Pramuditha Perera, Henghui Zhu, Yuhao Zhang, Alexander Hanbo Li, William Yang Wang, Zhiguo Wang, Vittorio Castelli, Patrick Ng, Dan Roth, and Bing Xiang. Generate then Select: Open-ended Visual Question Answering Guided by World Knowledge. In *Findings of the Annual Meeting of the Association for Computational Linguistics (ACL)*, 2023. URL https://cogcomp.seas.upenn.edu/papers/ paper-to-come.pdf.
- Yash Goyal, Tejas Khot, Douglas Summers-Stay, Dhruv Batra, and Devi Parikh. Making the V in VQA matter: Elevating the role of image understanding in Visual Question Answering. In *Conference on Computer Vision and Pattern Recognition (CVPR)*, 2017.
- David Gunning and David Aha. Darpa's explainable artificial intelligence (xai) program. *AI* magazine, 40(2):44–58, 2019.
- Lisa Anne Hendricks, Zeynep Akata, Marcus Rohrbach, Jeff Donahue, Bernt Schiele, and Trevor Darrell. Generating visual explanations. In *Computer Vision–ECCV 2016: 14th European Conference, Amsterdam, The Netherlands, October 11–14, 2016, Proceedings, Part IV 14*, pp. 3–19. Springer, 2016.
- Lisa Anne Hendricks, Ronghang Hu, Trevor Darrell, and Zeynep Akata. Grounding visual explanations. In *Proceedings of the European conference on computer vision (ECCV)*, pp. 264–279, 2018.
- Ruixin Hong, Hongming Zhang, Hong Zhao, Dong Yu, and Changshui Zhang. Faithful question answering with monte-carlo planning. *arXiv preprint arXiv:2305.02556*, 2023.
- Drew A Hudson and Christopher D Manning. Gqa: A new dataset for real-world visual reasoning and compositional question answering. In *Proceedings of the IEEE/CVF conference on computer vision and pattern recognition*, pp. 6700–6709, 2019.
- Omar Khattab, Keshav Santhanam, Xiang Lisa Li, David Hall, Percy Liang, Christopher Potts, and Matei Zaharia. Demonstrate-search-predict: Composing retrieval and language models for knowledge-intensive nlp. *arXiv preprint arXiv:*2212.14024, 2022.
- Ayal Klein, Eran Hirsch, Ron Eliav, Valentina Pyatkin, Avi Caciularu, and Ido Dagan. QASem parsing: Text-to-text modeling of QA-based semantics. In *Proceedings of the 2022 Conference on Empirical Methods in Natural Language Processing*, pp. 7742–7756, Abu Dhabi, United Arab Emirates, December 2022. Association for Computational Linguistics. URL https://aclanthology.org/2022.emnlp-main.528.
- Pang Wei Koh, Thao Nguyen, Yew Siang Tang, Stephen Mussmann, Emma Pierson, Been Kim, and Percy Liang. Concept bottleneck models. In Hal Daumé III and Aarti Singh (eds.), *Proceedings of the 37th International Conference on Machine Learning*, volume 119 of *Proceedings of Machine Learning Research*, pp. 5338–5348. PMLR, 13–18 Jul 2020. URL https://proceedings.mlr.press/v119/koh20a.html.
- Junnan Li, Dongxu Li, Silvio Savarese, and Steven Hoi. Blip-2: Bootstrapping languageimage pre-training with frozen image encoders and large language models. *arXiv preprint arXiv:*2301.12597, 2023.
- Haotian Liu, Chunyuan Li, Yuheng Li, and Yong Jae Lee. Improved baselines with visual instruction tuning, 2023a.
- Haotian Liu, Chunyuan Li, Qingyang Wu, and Yong Jae Lee. Visual instruction tuning, 2023b.
- Qing Lyu, Shreya Havaldar, Adam Stein, Li Zhang, Delip Rao, Eric Wong, Marianna Apidianaki, and Chris Callison-Burch. Faithful chain-of-thought reasoning. In Jong C. Park, Yuki Arase, Baotian Hu, Wei Lu, Derry Wijaya, Ayu Purwarianti, and Adila Alfa Krisnadhi (eds.), Proceedings of the 13th International Joint Conference on Natural Language Processing and

the 3rd Conference of the Asia-Pacific Chapter of the Association for Computational Linguistics (Volume 1: Long Papers), pp. 305–329, Nusa Dua, Bali, November 2023. Association for Computational Linguistics. URL https://aclanthology.org/2023.ijcnlp-main.20.

Kenneth Marino, Mohammad Rastegari, Ali Farhadi, and Roozbeh Mottaghi. Ok-vqa: A visual question answering benchmark requiring external knowledge. In *Conference on Computer Vision and Pattern Recognition (CVPR)*, 2019.

OpenAI. Gpt-4 technical report. ArXiv, abs/2303.08774, 2023.

- Dong Huk Park, Lisa Anne Hendricks, Zeynep Akata, Anna Rohrbach, Bernt Schiele, Trevor Darrell, and Marcus Rohrbach. Multimodal explanations: Justifying decisions and pointing to the evidence. In *Proceedings of the IEEE conference on computer vision and pattern recognition*, pp. 8779–8788, 2018.
- Alec Radford, Jong Wook Kim, Chris Hallacy, Aditya Ramesh, Gabriel Goh, Sandhini Agarwal, Girish Sastry, Amanda Askell, Pamela Mishkin, Jack Clark, et al. Learning transferable visual models from natural language supervision. In *International conference on machine learning*, pp. 8748–8763. PMLR, 2021.
- Cynthia Rudin. Stop explaining black box machine learning models for high stakes decisions and use interpretable models instead. *Nature machine intelligence*, 1(5):206–215, 2019.
- Dustin Schwenk, Apoorv Khandelwal, Christopher Clark, Kenneth Marino, and Roozbeh Mottaghi. A-okvqa: A benchmark for visual question answering using world knowledge. In *Computer Vision–ECCV 2022: 17th European Conference, Tel Aviv, Israel, October 23–27, 2022, Proceedings, Part VIII*, pp. 146–162. Springer, 2022.
- Ramprasaath R Selvaraju, Abhishek Das, Ramakrishna Vedantam, Michael Cogswell, Devi Parikh, and Dhruv Batra. Grad-cam: Why did you say that? *arXiv preprint arXiv:1611.07450*, 2016.
- Ramprasaath R Selvaraju, Purva Tendulkar, Devi Parikh, Eric Horvitz, Marco Tulio Ribeiro, Besmira Nushi, and Ece Kamar. Squinting at vqa models: Introspecting vqa models with sub-questions. In *Proceedings of the IEEE/CVF Conference on Computer Vision and Pattern Recognition*, pp. 10003–10011, 2020.
- Kevin J Shih, Saurabh Singh, and Derek Hoiem. Where to look: Focus regions for visual question answering. In *Proceedings of the IEEE conference on computer vision and pattern recognition*, pp. 4613–4621, 2016.
- Hugo Touvron, Thibaut Lavril, Gautier Izacard, Xavier Martinet, Marie-Anne Lachaux, Timothée Lacroix, Baptiste Rozière, Naman Goyal, Eric Hambro, Faisal Azhar, et al. Llama: Open and efficient foundation language models. *arXiv preprint arXiv:2302.13971*, 2023.
- Miles Turpin, Julian Michael, Ethan Perez, and Samuel Bowman. Language models don't always say what they think: unfaithful explanations in chain-of-thought prompting. *Advances in Neural Information Processing Systems*, 36, 2024.
- Jason Wei, Xuezhi Wang, Dale Schuurmans, Maarten Bosma, brian ichter, Fei Xia, Ed Chi, Quoc V Le, and Denny Zhou. Chain-of-thought prompting elicits reasoning in large language models. In S. Koyejo, S. Mohamed, A. Agarwal, D. Belgrave, K. Cho, and A. Oh (eds.), Advances in Neural Information Processing Systems, volume 35, pp. 24824–24837. Curran Associates, Inc., 2022. URL https://proceedings.neurips.cc/paper\_files/ paper/2022/file/9d5609613524ecf4f15af0f7b31abca4-Paper-Conference.pdf.
- Caiming Xiong, Stephen Merity, and Richard Socher. Dynamic memory networks for visual and textual question answering. In *International conference on machine learning*, pp. 2397–2406. PMLR, 2016.

- Yue Yang, Artemis Panagopoulou, Shenghao Zhou, Daniel Jin, Chris Callison-Burch, and Mark Yatskar. Language in a bottle: Language model guided concept bottlenecks for interpretable image classification. In *Proceedings of the IEEE/CVF Conference on Computer Vision and Pattern Recognition*, pp. 19187–19197, 2023.
- Shunyu Yao, Jeffrey Zhao, Dian Yu, Nan Du, Izhak Shafran, Karthik Narasimhan, and Yuan Cao. ReAct: Synergizing reasoning and acting in language models. In *International Conference on Learning Representations (ICLR)*, 2023.
- Ben Zhou, Kyle Richardson, Xiaodong Yu, and Dan Roth. Learning to decompose: Hypothetical question decomposition based on comparable texts. *EMNLP*, 2022.

# A Appendix

A.1 Prompts used in DCLUB

We include the prompt we used to query the NLI model for entailment score as in Figure 9.

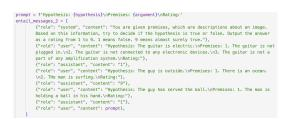


Figure 9: The prompt we use to calculate entailment scores through LLM model as an example for the question in Figure 2.

#### A.2 Dataset Annotation Details

For every the crowd-source annotation, we offer \$0.7 for each single entry, which is equivalent to \$14 hour pay. The annotation guidelines are as shown in Figures 10 and 11. Examples of annotated data are shown in Figure 4.

A.3 Blip-2 Hyperparameters

When fine-tuning on the large weak supervision dataset, we apply a linear warmup of the learning rate during the initial 3K steps, increasing from 1e-8 to 1e-6, followed by a cosine decay with a minimum learning rate of 1e-8.

#### Instruction:

Below is an image with its corresponding question and the correct answer to this question. Why is this provided answer correct? How would you explain to your children or grandparents about this correct answer?

Think about describing in a simple sentence on each clue that could lead to the right answer based on this image. Find at least two clues. List important clues first.

Then, write down your explanation combining those clues. Any information that help to explain but are not clues inside the image fit in this part. Do not repeat the contents in the clue, but use symbols [AA] - [DD] to represent them. Check instructions.

[Hover over me for example]. Click Instructions on the left top corner and then click More Instructions for examples!

#### 

Question: \${image1\_question}

Answer: \${image1\_answer}.

Statement [QA]: \${image1\_statement}

If you agree with the given answer, leave this blank. Otherwise, leave an explanation and type your own answer here if you can find one, fill in N/A f...

#### [AA]: Clue 1

Clue 1 from the image that help answer the question.

[BB]: Clue 2

Clue 2 from the image that help answer the question.

[CC]: Clue 3

Clue 3 from the image that help answer the question.

[DD]: Clue 4 Clue 4 from the image that help answer the question.

Reason 1

How does [AA] indicate [QA], feel free to include knowledge not from the image.

Reason 2 How does [BB] indicate [QA], feel free to include knowledge not from the image.

Reason 3

How does [CC] indicate [QA], feel free to include knowledge not from the image.

Reason 4

How does [DD] indicate [QA], feel free to include knowledge not from the image..

Submit

Figure 10: The annotation guidelines we give to mturk workers.

#### Instruction:

Below is an image, a question about it, and the correct answer to the question.

Is there any possible answer other than the provided one? Select if there is significant direct evidence in the image that supports a difference answer. Question: \${image1\_question}

Answer: \${image1\_answer}.

Instructions Shortcuts Is there significant direct evidence in the image to support a difference answer than the one given?		۲
	Select an option	
	The provided answer is the only <sup>1</sup> correct answer.	
	There is significant direct <sup>2</sup> evidence in the image to support a difference answer.	
	Cannot Determine 3	

Figure 11: The annotation guidelines we give to mturk workers for filtering out ambiguous ones.

Clue Generation Stage 1				
LLM	FlanT5 XL			
Fine-tuning epochs	3081			
Warmup steps Learning rate	5001 5e - 6			
Weight decay	0.01			
Image resolution	224			
Prompt	"Question: {} Related Clues:"			
Inference beam size	5			
Clue	Generation Stage 2			
LLM	FlanT5 XL			
Fine-tuning epochs	3			
Warmup steps	255			
Learning rate	5e - 8			
Weight decay	0.01			
Image resolution	224			
Prompt	"Question: {} Related Clues:"			
Inference beam size	e 5			
A	nswer Proposal			
LLM	FlanT5 XL			
Fine-tuning epochs	5			
Warmup steps	1000			
Learning rate	1e - 5			
Weight decay	0.05			
Image resolution	224			
Prompt	"Question: {} Possible Answers:"			
Inference beam size	5			
Baseline VQA				
LLM	FlanT5 XL			
Fine-tuning epochs	5			
Warmup steps	1000			
Learning rate	1e - 5			
Weight decay	0.05			
Image resolution	224			
Prompt	"Question: {} Answer:"			
Inference beam size	5			

Table 3: Hyperparameters for fine-tuning BLIP-2 (continued).