# LEARNING UI-TO-CODE REVERSE GENERATOR USING VISUAL CRITIC WITHOUT RENDERING

Davit Soselia University of Maryland dsoselia@cs.umd.edu Khalid Saifullah University of Maryland khalids@cs.umd.edu Tianyi Zhou University of Maryland zhou@umiacs.umd.edu

November 6, 2023

#### ABSTRACT

Automated reverse engineering of HTML/CSS code from UI screenshots is an important yet challenging problem with broad applications in website development and design. In this paper, we propose a novel *vision-code transformer* (ViCT) composed of a vision encoder processing the screenshots and a language decoder to generate the code. They are initialized by pre-trained models such as ViT/DiT and GPT-2/LLaMA but aligning the two modalities requires end-to-end finetuning, which aims to minimize the visual discrepancy between the code-rendered webpage and the original screenshot. However, the rendering is non-differentiable and causes costly overhead. We address this problem by actor-critic fine-tuning where a *visual critic without rendering* (ViCR) is developed to predict visual discrepancy given the original and generated code. To train and evaluate our models, we created two synthetic datasets of varying complexity, with over 75,000 unique (code, screenshot) pairs. We evaluate the UI-to-Code performance using a combination of automated metrics such as MSE, BLEU, IoU, and a novel htmIBLEU score. ViCT outperforms a strong baseline model DiT-GPT2, improving IoU from 0.64 to 0.79 and lowering MSE from 12.25 to 9.02. With much lower computational cost, it can achieve comparable performance as when using a larger decoder such as LLaMA.

#### 1 Introduction

Recent Language Models (LMs) have demonstrated a remarkable capability in generating coherent code. For example, Codex [1], GPT-4, Code Llama [2], and CodeRL [3] have shown promise in aiding software engineers in their daily work. On the other hand, attention-based models have achieved success in various vision tasks, such as image classification, segmentation, and annotation. Among them, some landmark works are Vision Transformer (ViT) [4], Swin [5], and other architectures, with a few specifically targeting document-related tasks, e.g., Document Image Transformer (DiT) [6].

In this paper, we take the first step towards reverse-engineering a UI screenshot, i.e., generating an HTML/CSS code that can reproduce the image. By combining the strengths of both LLMs in code generation and Vision Transformer in image representation, and aligning them for the above task, we investigate the possibility of generating the markup code from the visual representations of the original image. Our contributions are threefold. *First, we develop a synthetic dataset generation module used for front-end UI screenshot images and corresponding code generation.* The module is designed to generate images with varying complexity and styles, as well as the corresponding markup code. This dataset is used for training and evaluating our proposed approach and baselines. We also propose htmlBLEU, a more accurate HTML and CSS code similarity metric.

Secondly, we propose a vision-code transformer (ViCT) architecture composed of a vision encoder and a language model decoder. We then evaluate the performance of several choices for the encoder and decoder for this task. Specifically, we experiment with GPT-2 [7] and LLaMA [8] as the text decoder for code generation, and compare the performance of ViT and DiT as image encoders. ViT is a widely utilized model trained on natural images for image recognition tasks. In contrast, DiT is specifically designed for document-related tasks, whose domain tends to be closer to that of our task. We explore the efficacy of these architectures in generating HTML/CSS code from webpage screenshots.

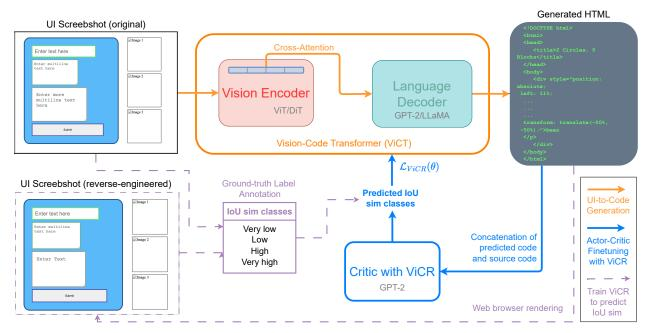


Figure 1: Schematic representation of the proposed vision-code Transformer (ViCT). ViCT applies a vision encoderlanguage decoder model to a webpage screenshot and generates the code that aims to reproduce the input screenshot. We finetune ViCT by minimizing the visual discrepancy between the original and reverse-engineered UI screenshots. To this end, we train a visual critic without rendering (ViCR) as a classifier to measure the visual discrepancy given the generated code as the only input. The training labels for ViCR are generated by rendering the UI image via a browser and computed as the Intersection over Union (IoU) bracket between the original screenshot and the rendered image. Actor-critic fine-tuning is then applied to minimize loss  $\mathcal{L}_{ViCR}(\theta)$ , with ViCT as the actor with parameter  $\theta$  and ViCR as the critic.

Thirdly, we develop a novel visual critic without rendering (ViCR) used to finetune ViCT for stepby-step code generation. In particular, we train a critic model that aims to evaluate the discrepancy between the original UI screenshot and the one to be created by the generated code without rendering from the code. ViCR avoids the non-differential rendering loss and its induced overheads. We then apply an Actor-Critic algorithm (AC2) to train ViCT in an end-to-end manner.

Our work, for the first time, establishes a robust baseline for generating markup code from images using vision-code transformers. Moreover, we deTable 1: RUID and RUID-Large datasets created in this paper. RUID combines basic HTML elements, while RUID-Large incorporates all HTML elements, providing more complex and similar examples to real user interfaces.

	RUID	RUID-Large
Samples	25000	50000
Colors	Arbitrary	Arbitrary
Objects	6	12
Words	1	5
Elements	Rectangle,	a, img, div, span,
	Eclipse,	button, text, textarea,
	Button, div	input, submit, radio,
		select, p, checkbox

veloped a novel evaluation metric htmlBLEU to assess the task. Our proposed approach holds potential applications in front-end web development, as it could offer a more efficient and automated method for generating markup code for web designers.

# 2 Related Works

Recent years have witnessed significant progress in both image-understanding and text-generation tasks, empowered by deep learning and the availability of massive datasets [9, 10, 11, 12, 13, 14]. Transformer models trained on large-scale data in a self-supervised manner have played a key role in these advancement [15, 16].

Code prediction and generation have received growing attention in the realm of text generation. While traditional NLP methods like N-grams and Probabilistic Context-Free Grammar (PCFG) have encountered challenges in code generation tasks [17], recent advancements in Transformer models have led to remarkable improvements. For instance,

Codex [1] and its derivative tool Copilot, fine-tuned on publicly available code from GitHub, have achieved impressive performance on code generation tasks.

InCoder [18] enables bidirectional context for code infilling by training on publicly available repositories where code regions have been randomly masked and moved to the end of each file. CodeGen [19] explores a multi-step paradigm for program synthesis, dividing a single program into multiple subproblems specified by multiple prompts. CodeRL [3] incorporates deep Visual Critic with an error-predictor critic network that generates rewards by classifying the code.

Works like BLiP [20], Git [21], and CoCA [22] have leveraged large-scale pre-training on visual-textual data followed by fine-tuning on target tasks and outperformed traditional methods. Recent works such as BLiP 2 [23], and derivatives such as Minigpt-4 [24] and InstructBLIP [25] significantly improve the text generation capacity by employing larger language models such as Vicuna [26] and LLaMA-2 [27].

Other models aiming to generate code from images include pix2code [28], which generates code based on context and GUI images, and Sketch2code [29], which attempts to generate code from wireframes using traditional computer vision and deep learning algorithm. The paper found the deep learning-based pipeline to perform better. While some works add components such as image style transfer, they rely on predefined classification for code generation.

Another work Pix2Struct [30] uses a novel screenshot parsing objective to generate a simplified HTML parse from a masked screenshot of a webpage, effectively learning rich representations of the underlying structure of web pages. It encourages joint reasoning about the co-occurrence of text, images, and layouts in webpages.

In contrast, our work builds upon these foundations and offers innovative approaches to generating HTML/CSS code. We employ transformer architecture and introduce a visual similarity signal in the training process, enhancing the accuracy and versatility of our model. Furthermore, we curate a diverse dataset tailored for this specific task and establish a strong baseline for generating markup code from images using vision-code transformers, contributing to the solving of this challenge. Additionally, we introduce a novel evaluation metric designed to facilitate a more accurate assessment of the task's performance

## 3 Methodology

In this section, we elucidate the components of our approach, including the dataset, evaluation metrics, baseline training procedure, task formulation using actor-critic, and details of our experiments.

#### 3.1 New Datasets for UI to Code generation

While a variety of code generation datasets are available [2] the space of open UI-code correspondence datasets is scarce. Due to this, we utilize a synthetic generation process to create two datasets of varying complexity. We generate Random UI Dataset (RUID) by combining a small number of HTML elements, such as two types of Divs, a square, a circle, and a button element, with randomly chosen style attributes. This results in a diverse set of images that can be used for the training process. We then create RUID-Large, which incorporates elements in RUID but expands it to most tags available in HTML, randomly generating trees with forms, divs, inputs, dropdowns, etc.

All the synthetic dataset code is enclosed in standard HTML opening and closing tags, specifically:

```
1 <!DOCTYPE html>
2 <html>
3 <head>
4 <title>{title}</title>
5 </head>
6 <body>
7 {elements}
8 </body>
9 </html>
```

For RUID We set the description of the elements present in the body as the title, for example, "2 Circles, 0 Blocks". For each element, a paragraph containing a number of words has been added, with the text sourced from Project Gutenberg [31]. The dataset generator can be used to create samples of varying complexity. We focus on sampling small elements for the RUID dataset. Most of our experiments are performed on the RUID dataset.

A summary of the settings used for the work can be found in Table 1. Overall, the maximal input length of the adopted models acts as a ceiling to the length of the generated code.

An example of the generated element is below. Note that some of the parameters in Table 1 have been adjusted to fit the webpage, but the aesthetics of the generated elements have not been taken into account.

The datasets are used with a split of 80:10:10 for training, validation, and testing. For each code sample, we take a screenshot of its generated webpage as it looks when opened in a Chromium browser. Thereby, we collected a dataset of (image, code) pairs, facilitating the training and evaluation of our models.

It is worth noting that the traditional pipelines cannot directly address the task studied in this paper due to their different problem formulations and dataset formats. Specifically, they reduce the problem to classification between predefined building blocks while our approach focuses on free-form code generation. Hence, comparisons to them on our proposed dataset and task are infeasible. That being said, we create baselines for Transformer models on our dataset for HTML/CSS code generation that explores greater freedom in attributes and has no restrictions on color variety. In addition, we

It is worth noting that the traditional pipelines cannot directly address the task studied in this paper due to their different problem formulations and

Properties	Rectangle	Ellipse	Button
Left (%)	0-80	0-80	0-80
Top (%)	0-80	0-80	0-80
Width (%)	10-30	10-30	10-30
Height (%)	10-30	10-30	10-30
Background	Uniform	Uniform	_
Text Length	1 Word	1 Word	1 Word
Occurrence	12/25	12/25	1/25

have evaluated the performance of general Visual Language Models such as InstructBlip [25], minigpt-4 [24], and Bing chat in executing the specified task.

#### 3.2 Proposed Vision-Code Transformer (ViCT)

Our model employs a Visual Transformer (ViT) [4] as the vision encoder. The ViT processes the input image by dividing it into patches and encoding them as a sequence of tokens, supplemented by a [CLS] token representing the image's global features. This computationally efficient approach, which has become widely adopted in recent methods such as [32], eliminates the need for pre-trained object detectors for visual feature extraction. Since ViT was usually pre-trained on natural images while the images in our dataset are mainly UI images, we further explored the DiT model [6], a transformer trained on document images (which has a smaller domain gap to UI images), as an alternative image encoder. We use GPT-2 [7] and LLaMA [8], autoregressive language models, as the image-grounded text decoder. This model integrates the ViT encoder's output tokens into its first-layer inputs via a cross-attention (CA) layer, positioned between the causal self-attention (CSA) layer and the feedforward network (FFN) of the text encoder. The input sequence length is set to 900 while each sequence begins with a [BOS] token and is terminated by a [EOS] token. By optimizing a cross-entropy loss function, we train the ViT encoder and GPT-2 decoder in an end-to-end manner, which maximizes the likelihood of the ground-truth code in an autoregressive way. This objective provides the model with the ability to generalize and effectively convert visual information into coherent HTML/CSS code.

#### 3.3 Fine-tuning using Visual Critic without Rendering (ViCR)

Our goal in the finetuning process is to improve the visual similarity between the original and the predicted code samples when rendered. To do this we formulate the imageto-code generation as an RL problem, where visual similarity score, like IoU serves as the basis for the reward signal, while the finetuned encoder-decoder model serves as the stochastic policy, with token predictions as action steps.



Figure 2: Comparison of ViCT (ours) and miniGPT-4 reverseengineered images with the original UI screenshot.

$$L_{\text{ViCR}}(\theta) = -\mathbb{E}_{W^s \sim p_\theta}[\text{IoU}(I_{\text{org}}, I_{W^s})] \tag{1}$$

where  $\theta$  are the parameters of our model.  $\mathbb{E}_{W^s \sim p_{\theta}}$  represents the expectation over synthetic samples  $W^s$  drawn from the policy  $p_{\theta}$ , which is the distribution over actions defined by the model. IoU( $I_{org}, I_{W^s}$ ) is the Intersection over Union (IoU) score, a measure of the visual similarity between the input image  $I_{org}$  and the image  $I_{W^s}$  rendered from the synthetic sample  $W^s$ .

Due to challenges in the training in text generation setups [33] [3] we modify the actor-critic apporach used by CodeRL [3] where a language model is used as the critic. We experiment with using GPT2 and BERT [16] models. Though from initial results, we see that GPT2 Critic significantly outperforms BERT, with the BERT model collapsing to single

class prediction even after oversampling. So we proceed with using GPT2 Critic for the experiments. The performance of the critic can be seen in Figure 4.

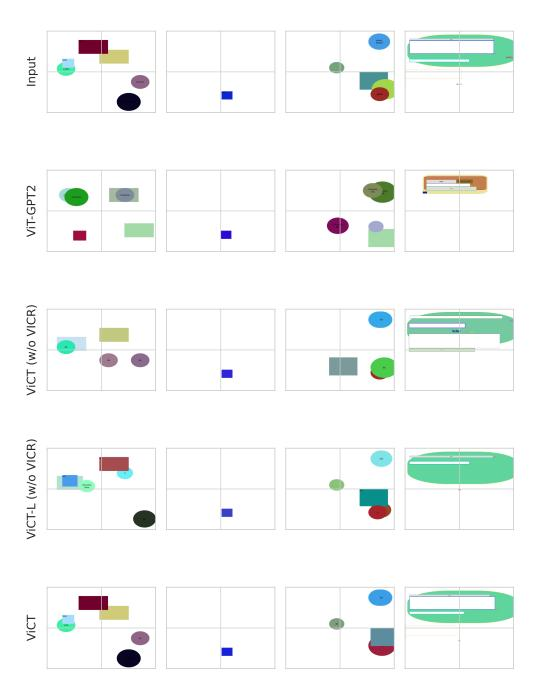


Figure 3: Example renderings from different models tested on the RUID dataset. The top row shows input UI screenshots from the dataset. The subsequent rows show renderings of the code predicted by each model for those specific inputs.

The critic model is trained using source code samples from the training set paired with the sampled result from the baseline model as input, and the similarity score between respective rendered visualizations as the label. The inputs are concatenated using the following template: f"{predicted\_code}\nGround:{source\_code}".

To simplify the training process, we do not use raw similarity values, rather approaching the critic training as a classification problem between 4 classes. Specifically, the IoU thresholds used are: very low (0-0.23), low (0.23-0.42), high (42-77), and very high (77+).

We then use the critic model to generate intermediate outputs for each prediction, and source code samples in the training set. We also create a mask to only use the values related to predicted code tokens in the tuning loss calculation. We then apply softmax to each token's corresponding output and select values of the IoU ground truth bucket. The resulting vector is then multiplied by the corresponding assigned reward. We assign rewards of -1, -0.7, and -0.3 to classes 0, 1, and 2, respectively, and a positive reward of 1 to class 3. The resulting vector is used to scale the original loss during the fine-tuning phase using the update:

$$\nabla_{\theta} \mathcal{L}_{\text{ViCR}}(\theta) \approx -\mathbb{E}_{W^s \sim p_{\theta}} \left[ r(W^s) \sum \hat{q}_{\phi}(w_t^s) \nabla_{\theta} \log p_{\theta}(w_t^s \mid w_{1:t-1}^s, D) \right]$$
(2)

Where  $\nabla_{\theta} \mathcal{L}_{ViCR}(\theta)$  represents the gradient of the RL loss function with respect to the model parameters  $\theta$ . The term  $\hat{q}_{\phi}(w_t^s)$  represents the critic's estimated value for the token  $w_t^s$  at time step t.  $\nabla_{\theta} \log p_{\theta}(w_t^s | w_{1:t-1}^s, D)$  is the gradient of the log-probability of token  $w_t^s$  at time step t, given the history of previous tokens  $w_{1:t-1}^s$  and additional data D, with respect to the model parameters  $\theta$ .

#### 3.4 Improving Metrics

Evaluating Vision-Code models can be challenging. Some of the common metrics for language generation, such as BLEU scores can be misleading since there are multiple ways to achieve the same visual look during rendering. Similar goes for using a large language model such as GPT-4 for evaluating the output. Rendering itself is costly since it depends on an eternal browser. Inspired by CodeBLEU [34] to improve generated code evaluation without rendering we propose htmlBLEU metric which emphasizes important pieces of code as well as aligning attributes and elements in the DOM tree.

Still, the metrics are a proxy for target, which is a human assessment of quality. To measure this we conducted a survey with 59 volunteers. The participants were presented with the original screenshot and the rendered one side-by-side and then asked to rate them on a scale of 0 to 100 in terms of structural and color similarity. For each model, we report the averaged min-max normalized score across all annotators and samples.

For automated metrics, we employed two groups to assess the model performance: (1) code-based metrics, which compare the generated code against the original code producing the input screenshot; and (2) image-based metrics, which evaluate the screenshot of the generated images against the input.

We measure image similarity (2) in the following ways. First, we calculate the mean squared error (MSE) between the pixel values of the two images. Second, we create binary masks for each image, setting pixels to 1 wherever the magnitude is greater than zero. We then compute the MSE and intersection over union (IoU) between these masks. For (1), we employed BLEU score and a dataset-specific metric called Element Counts, where the presence of all elements in the generated code results in a score of 1, and misalignment yields a score of 0.

Since the BLEU score equally penalizes any differences between the two pieces of code, it is not an ideal metric for code evaluation. To avoid penalizing differences that do not lead to visual discrepancies, we develop a new metric, htmlBLEU, from CodeBLEU [34], as HTML code lacks data flow or syntactic abstract syntax tree (AST). htmlBLEU comprises four components: a basic BLEU score, a weighted BLEU score focusing on the most important keywords for HTML code, a Document Object Model (DOM) Tree Matching between the corresponding HTML elements, and an attribute matching that aims to correspond elements and attributes.

To examine the efficacy of htmlBLEU, we measure the Spearman's rank correlation coefficient [35] between htmlBLEU scores and the MSE between input and generated images. The correlation between htmlBLEU and MSE is 0.764, compared to 0.329 for the correlation between BLEU and MSE. The significantly higher correlation of htmlBLEU demonstrates that it more accurately reflects visual similarity than BLEU.

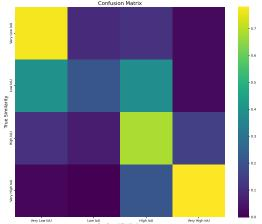


Figure 4: Confusion matrix for ViCR evaluating visual similarity of two code snippets.

# 4 **Experiments**

#### 4.1 Establishing baselines

To establish baselines, we tested two recent visual language models - InstructBLIP and Minigpt-4 - on two tasks. The first was identifying the number of distinct shapes in an image. The second was recreating the source code for the image. In our experiments, neither model achieved strong performance on these tasks. They generated unchanging or nonsensical output for the source code and hallucinated the number of shapes. For example, Minigpt-4 produced the same incorrect output regardless of the input image (Figure 2). These results indicate that general visual language models of this type may not be well-suited for source code generation from image inputs without additional training or modifications.

#### 4.2 RUID and RUID-Large Datasets

We report the image similarity and code generation metrics for different models in Table 3, in which the DiT-based model significantly outperforms the ViT-based model across all metrics. Although ViT can accurately handle simpler images with a single element, it struggles to correctly capture > 1 types of elements present in the input image, as well as their positions and colors.

This is consistent with the qualitative results of our study: The ViT-based model was found to frequently miss or misinterpret elements and had difficulty accurately predicting the hexadecimal values of the colors. Figure 3 show some examples: DiT model accurately identifies the types and locations of the elements, while ViT model struggles with these tasks.

The ViCT-L (w/o ViCR) model which uses DiT-Large encoder and GPT2-Large decoder models further improves the performance, demonstrating the benefits of leveraging larger models in the image-to-code generation task. The DiT-Large-GPT2-Large model exhibits enhanced results in terms of IoU, MSE, and element counts compared to the ViCT (w/o ViCR) model.

Moreover, we explore the application of Visual Critic to further enhance the code generation process. Specifically, the ViCR model outperforms its normal finetuning variants in all metrics, showcasing the effectiveness of RL-based approaches in improving the visual similarity between the generated code and the input image. Additionally, when compared to the DiT-Large-GPT2-Large model, the ViCR model achieves superior results in certain metrics, indicating the added benefits of RL integration. These findings highlight the potential of RL-based approaches in enhancing code generation and improving the visual fidelity of the generated code.

As shown in Figure 5, both models' performance drops as the code samples get more complex. But DiT suffers a much slower

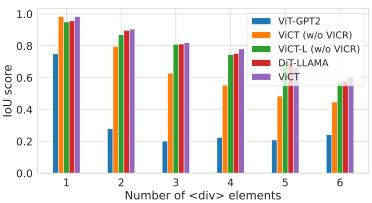


Figure 5: IoU vs. complexity (the number of <div> elements in the ground-truth code). Approximates complexity of reverse generation. Scores for different models tested. IoU drops as more elements are added.

drop on the IoU curve than ViT when predicting more than one element. Another interesting observation is that the generated code does not necessarily have a high text similarity as the ground-truth code for the input screenshot. It can still produce visually similar webpage even if the textual similarity is low, which indicates a promising generalization capability of the models.

#### 4.3 Ablation

We conducted an ablation study by using cross-entropy (CE) instead of IOU as the metric to create classification labels for the critic model. There is no notable improvements from ViCT (w/o ViCR) scores of IoU of 0.64 or MSE of 12.25 for RUID dataset. In tables 2 and 4 we can see gains of ViCT versus when trained without ViCR. In figure 5 we also see that there is a significant improvement in the drop of performance over increasing sample complexity when ViCR is used.

Table 3: Comparison of various model performances on the RUID dataset, comprising basic shapes and elements. Our
model, ViCT exhibits superior performance over ViCT without ViCR finetuning and is competitive with, or exceeds,
larger models. The "Metrics" section presents automatically calculated metrics, while "Human Evaluation" provides
normalized survey results, both displayed with mean and variance values.

Model	ViT-GPT2	ViCT (w/o ViCR)	DiT-GPT2 (L.)	ViCT (Our)		
Metrics						
BLEU ↑	$0.65 \pm 0.08$	$0.74 \pm 0.09$	$0.68 \pm 0.11$	<b>0.76</b> ± 0.08		
htmlBLEU ↑	$0.62 \pm 0.13$	$0.69 \pm 0.14$	$0.67 \pm 0.12$	<b>0.70</b> ± 0.13		
IoU ↑	$0.31 \pm 0.25$	$0.64 \pm 0.27$	<b>0.81</b> ± 0.19	$0.79 \pm 0.23$		
MSE↓	$19.63 \pm 11.59$	$12.25 \pm 8.83$	$11.34 \pm 8.17$	<b>9.02</b> ± 6.96		
MSE (Mask)↓	$0.15 \pm 0.09$	$0.07 \pm 0.06$	<b>0.03</b> ± 0.05	$0.03 \pm 0.04$		
Element N $\uparrow$	$0.97 \pm 0.16$	$0.97 \pm 0.18$	$0.86 \pm 0.36$	$0.96 \pm 0.20$		
Human Evaluation (Normalized)						
Color Fidelity ↑	$0.41 \pm 0.29$	$0.66 \pm 0.28$	$0.51 \pm 0.27$	<b>0.83</b> ± 0.21		
Structural Sim. ↑	$0.49 \pm 0.33$	$0.67 \pm 0.27$	<b>0.85</b> ± 0.18	$0.83 \pm 0.25$		

Table 4: Comparison of various model performances on the RUID-Large dataset, overall scores are lower than RUID due to the dataset being more challenging, incorporating most HTML elements in complex combinations. Still, our model, ViCT performs similar or better than larger models.

Model	ViT-GPT2	ViCT (w/o ViCR)	Dit-GPT2 (L.)	DiT-LLaMA	ViCT (Our)	
Metrics (800 token dataset)						
BLEU ↑	$0.60 \pm 0.07$	$0.72\pm0.08$	$0.65\pm0.10$	$0.72\pm0.09$	<b>0.74</b> ±0.07	
htmlBLEU ↑	$0.59\pm0.12$	$0.68 \pm 0.11$	$0.64\pm0.13$	$0.66\pm0.12$	<b>0.69</b> ±0.12	
IoU ↑	$0.24\pm0.20$	$0.38 \pm 0.18$	$0.42 \pm 0.16$	$0.41\pm0.17$	$0.40\pm0.19$	
MSE↓	$19.95 \pm 10.50$	$15.86 \pm 9.20$	$14.90 \pm 8.50$	$14.20\pm8.20$	$13.50 \pm 7.80$	
MSE (Mask)↓	$0.15\pm0.08$	$0.11\pm0.07$	$0.09\pm0.06$	$0.08 \pm 0.06$	$0.08 \pm 0.05$	
Element N ↑	$0.92\pm0.15$	$0.94\pm0.16$	$0.89\pm0.18$	$0.91\pm0.17$	$\textbf{0.93} \pm 0.17$	
Human Evaluation (Normalized)						
Color Fidelity ↑ Structural Sim. ↑	$0.73 \pm 0.10 \\ 0.76 \pm 0.12$	$0.77 \pm 0.08 \\ 0.81 \pm 0.06$	$0.74 \pm 0.09 \\ 0.83 \pm 0.10$	$0.76 \pm 0.09$ <b>0.84</b> $\pm 0.09$	<b>0.81</b> ±0.07 <b>0.84</b> ±0.08	

# 5 Conclusion

This paper investigates how to build and train a vision-code transformer for reverse engineering a webpage screenshot and generating the HTML/CSS code that can reproduce the screenshot. We apply ViT or DiT as an image encoder and GPT-2 as a textual decoder that generates code from the ViT/DiT features of the input image. Unlike traditional pipelines, our models can be trained in an end-to-end manner for free-form code generation. Moreover, we collect a synthetic dataset to train and evaluate the proposed models and develop a novel htmlBLEU metric to evaluate the matching between the ground-truth code and the generated one. Our experimental results show that the ViCT (w/o ViCR) model outperforms ViT-GPT2 in terms of multiple metrics and human evaluation. Furthermore, we explore the effect of model size, as well as of Actor-Critic finetuning on the model performance. We train the critic model to consider visual similarity information and modify the actor encoder-decoder network's loss function to incorporate the critic model's output. The results show that the RL finetuning is effective at significantly boosting the underlying model's performance, with the resulting model scoring similarly or better larger sized models on most metrics.

This study serves as a proof-of-concept in the field, demonstrating that Transformer architectures could be a viable end-to-end solution for this task. However, further research is necessary to extend the generated code's length, improve text snippet identification in the image, and explore more complex examples where the corresponding code may not be as straightforward.

## 6 Limitations

Despite the promising results, it is essential to highlight the limitations of this study. The synthetic dataset used, albeit including variations in the size and location of elements, may not fully encapsulate the complexity of real-world web pages. Moreover, the dataset does not strictly adhere to all front-end development best practices, necessitating further research for practical implementation in real products. Additionally, our current pipeline is solely capable of generating static text pages and is limited to small samples.

Moreover, the Visual Critic pipeline necessitates tuning of certain hyperparameters, specifically learning rate, and rewards, to ensure stable training. Consequently, while our method is efficient, it introduces a degree of overhead when adapting to new datasets and tasks.

## References

- [1] Mark Chen, Jerry Tworek, Heewoo Jun, Qiming Yuan, Henrique Ponde de Oliveira Pinto, Jared Kaplan, Harri Edwards, Yuri Burda, Nicholas Joseph, Greg Brockman, et al. Evaluating large language models trained on code. *arXiv preprint arXiv:2107.03374*, 2021.
- [2] Baptiste Rozière, Jonas Gehring, Fabian Gloeckle, Sten Sootla, Itai Gat, Xiaoqing Ellen Tan, Yossi Adi, Jingyu Liu, Tal Remez, Jérémy Rapin, et al. Code llama: Open foundation models for code. *arXiv preprint arXiv:2308.12950*, 2023.
- [3] Hung Le, Yue Wang, Akhilesh Deepak Gotmare, Silvio Savarese, and Steven CH Hoi. Coderl: Mastering code generation through pretrained models and deep reinforcement learning. *arXiv preprint arXiv:2207.01780*, 2022.
- [4] Alexey Dosovitskiy, Lucas Beyer, Alexander Kolesnikov, Dirk Weissenborn, Xiaohua Zhai, Thomas Unterthiner, Mostafa Dehghani, Matthias Minderer, Georg Heigold, Sylvain Gelly, Jakob Uszkoreit, and Neil Houlsby. An image is worth 16x16 words: Transformers for image recognition at scale, 2020.
- [5] Ze Liu, Yutong Lin, Yue Cao, Han Hu, Yixuan Wei, Zheng Zhang, Stephen Lin, and Baining Guo. Swin transformer: Hierarchical vision transformer using shifted windows. In *Proceedings of the IEEE/CVF international conference on computer vision*, pages 10012–10022, 2021.
- [6] Junlong Li, Yiheng Xu, Tengchao Lv, Lei Cui, Cha Zhang, and Furu Wei. Dit: Self-supervised pre-training for document image transformer, 2022.
- [7] Alec Radford, Jeffrey Wu, Rewon Child, David Luan, Dario Amodei, Ilya Sutskever, et al. Language models are unsupervised multitask learners. *OpenAI blog*, 1(8):9, 2019.
- [8] Hugo Touvron, Thibaut Lavril, Gautier Izacard, Xavier Martinet, Marie-Anne Lachaux, Timothée Lacroix, Baptiste Rozière, Naman Goyal, Eric Hambro, Faisal Azhar, Aurelien Rodriguez, Armand Joulin, Edouard Grave, and Guillaume Lample. Llama: Open and efficient foundation language models, 2023.
- [9] Ian J. Goodfellow, Jean Pouget-Abadie, Mehdi Mirza, Bing Xu, David Warde-Farley, Sherjil Ozair, Aaron Courville, and Yoshua Bengio. Generative adversarial networks, 2014.
- [10] Alec Radford, Luke Metz, and Soumith Chintala. Unsupervised representation learning with deep convolutional generative adversarial networks, 2016.
- [11] Patrick Esser, Robin Rombach, and Björn Ommer. Taming transformers for high-resolution image synthesis, 2021.
- [12] Ilya Sutskever, Oriol Vinyals, and Quoc V. Le. Sequence to sequence learning with neural networks, 2014.
- [13] Alex Graves, Abdel rahman Mohamed, and Geoffrey Hinton. Speech recognition with deep recurrent neural networks, 2013.
- [14] Tom B. Brown, Benjamin Mann, Nick Ryder, Melanie Subbiah, Jared Kaplan, Prafulla Dhariwal, Arvind Neelakantan, Pranav Shyam, Girish Sastry, Amanda Askell, Sandhini Agarwal, Ariel Herbert-Voss, Gretchen Krueger, Tom Henighan, Rewon Child, Aditya Ramesh, Daniel M. Ziegler, Jeffrey Wu, Clemens Winter, Christopher Hesse, Mark Chen, Eric Sigler, Mateusz Litwin, Scott Gray, Benjamin Chess, Jack Clark, Christopher Berner, Sam McCandlish, Alec Radford, Ilya Sutskever, and Dario Amodei. Language models are few-shot learners, 2020.
- [15] Ashish Vaswani, Noam Shazeer, Niki Parmar, Jakob Uszkoreit, Llion Jones, Aidan N. Gomez, Lukasz Kaiser, and Illia Polosukhin. Attention is all you need, 2017.
- [16] Jacob Devlin, Ming-Wei Chang, Kenton Lee, and Kristina Toutanova. Bert: Pre-training of deep bidirectional transformers for language understanding, 2019.

- [17] Chris Maddison and Daniel Tarlow. Structured generative models of natural source code. In *International Conference on Machine Learning*, pages 649–657. PMLR, 2014.
- [18] Daniel Fried, Armen Aghajanyan, Jessy Lin, Sida Wang, Eric Wallace, Freda Shi, Ruiqi Zhong, Wen-tau Yih, Luke Zettlemoyer, and Mike Lewis. Incoder: A generative model for code infilling and synthesis. *arXiv preprint arXiv:2204.05999*, 2022.
- [19] Erik Nijkamp, Bo Pang, Hiroaki Hayashi, Lifu Tu, Huan Wang, Yingbo Zhou, Silvio Savarese, and Caiming Xiong. Codegen: An open large language model for code with multi-turn program synthesis. arXiv preprint arXiv:2203.13474, 2022.
- [20] Junnan Li, Dongxu Li, Caiming Xiong, and Steven Hoi. Blip: Bootstrapping language-image pre-training for unified vision-language understanding and generation, 2022.
- [21] Jianfeng Wang, Zhengyuan Yang, Xiaowei Hu, Linjie Li, Kevin Lin, Zhe Gan, Zicheng Liu, Ce Liu, and Lijuan Wang. Git: A generative image-to-text transformer for vision and language, 2022.
- [22] Jiahui Yu, Zirui Wang, Vijay Vasudevan, Legg Yeung, Mojtaba Seyedhosseini, and Yonghui Wu. Coca, 2022.
- [23] Junnan Li, Dongxu Li, Silvio Savarese, and Steven Hoi. Blip-2: Bootstrapping language-image pre-training with frozen image encoders and large language models, 2023.
- [24] Deyao Zhu, Jun Chen, Xiaoqian Shen, Xiang Li, and Mohamed Elhoseiny. Minigpt-4: Enhancing vision-language understanding with advanced large language models, 2023.
- [25] Wenliang Dai, Junnan Li, Dongxu Li, Anthony Meng Huat Tiong, Junqi Zhao, Weisheng Wang, Boyang Li, Pascale Fung, and Steven Hoi. Instructblip: Towards general-purpose vision-language models with instruction tuning, 2023.
- [26] Wei-Lin Chiang, Zhuohan Li, Zi Lin, Ying Sheng, Zhanghao Wu, Hao Zhang, Lianmin Zheng, Siyuan Zhuang, Yonghao Zhuang, Joseph E. Gonzalez, Ion Stoica, and Eric P. Xing. Vicuna: An open-source chatbot impressing gpt-4 with 90%\* chatgpt quality, March 2023.
- [27] Hugo Touvron, Louis Martin, Kevin Stone, Peter Albert, Amjad Almahairi, Yasmine Babaei, Nikolay Bashlykov, Soumya Batra, Prajjwal Bhargava, Shruti Bhosale, Dan Bikel, Lukas Blecher, Cristian Canton Ferrer, Moya Chen, Guillem Cucurull, David Esiobu, Jude Fernandes, Jeremy Fu, Wenyin Fu, Brian Fuller, Cynthia Gao, Vedanuj Goswami, Naman Goyal, Anthony Hartshorn, Saghar Hosseini, Rui Hou, Hakan Inan, Marcin Kardas, Viktor Kerkez, Madian Khabsa, Isabel Kloumann, Artem Korenev, Punit Singh Koura, Marie-Anne Lachaux, Thibaut Lavril, Jenya Lee, Diana Liskovich, Yinghai Lu, Yuning Mao, Xavier Martinet, Todor Mihaylov, Pushkar Mishra, Igor Molybog, Yixin Nie, Andrew Poulton, Jeremy Reizenstein, Rashi Rungta, Kalyan Saladi, Alan Schelten, Ruan Silva, Eric Michael Smith, Ranjan Subramanian, Xiaoqing Ellen Tan, Binh Tang, Ross Taylor, Adina Williams, Jian Xiang Kuan, Puxin Xu, Zheng Yan, Iliyan Zarov, Yuchen Zhang, Angela Fan, Melanie Kambadur, Sharan Narang, Aurelien Rodriguez, Robert Stojnic, Sergey Edunov, and Thomas Scialom. Llama 2: Open foundation and fine-tuned chat models, 2023.
- [28] Tony Beltramelli. pix2code: Generating code from a graphical user interface screenshot. In *Proceedings of the* ACM SIGCHI Symposium on Engineering Interactive Computing Systems, pages 1–6, 2018.
- [29] Alex Robinson. Sketch2code: Generating a website from a paper mockup, 2019.
- [30] Kenton Lee, Mandar Joshi, Iulia Turc, Hexiang Hu, Fangyu Liu, Julian Eisenschlos, Urvashi Khandelwal, Peter Shaw, Ming-Wei Chang, and Kristina Toutanova. Pix2struct: Screenshot parsing as pretraining for visual language understanding, 2022.
- [31] Project Gutenberg. Project gutenberg. https://www.gutenberg.org/, 2023. Accessed: 2023-02-13.
- [32] Yawei Li, Kai Zhang, Jiezhang Cao, Radu Timofte, and Luc Van Gool. Localvit: Bringing locality to vision transformers, 2021.
- [33] Victor Zhong, Caiming Xiong, and Richard Socher. Seq2sql: Generating structured queries from natural language using reinforcement learning, 2017.
- [34] Shuo Ren, Daya Guo, Shuai Lu, Long Zhou, Shujie Liu, Duyu Tang, Neel Sundaresan, Ming Zhou, Ambrosio Blanco, and Shuai Ma. Codebleu: a method for automatic evaluation of code synthesis. *arXiv preprint arXiv:2009.10297*, 2020.
- [35] C. Spearman. The proof and measurement of association between two things. *The American Journal of Psychology*, 15(1):72–101, 1904.