# *EASE*: An <u>*E*</u>asily-Customized <u>*A*</u>nnotation <u>System</u> Powered by <u>*E*</u>fficiency Enhancement Mechanisms

Naihao Deng<sup>\*</sup> Yikai Liu<sup>\*</sup> Mingye Chen<sup>\*</sup> Winston Wu<sup>◊</sup> Siyang Liu<sup>◊</sup> Yulong Chen<sup>†</sup> Yue Zhang<sup>†</sup> Rada Mihalcea<sup>◊</sup> <sup>◊</sup> University of Michigan <sup>†</sup>Westlake University {dnaihao,yikai.liu,mingyech}@umich.edu

#### Abstract

The performance of current supervised AI systems is tightly connected to the availability of annotated datasets. Annotations are usually collected through annotation tools, which are often designed for specific tasks and are difficult to customize. Moreover, existing annotation tools with an active learning mechanism often only support limited use cases. To address these limitations, we present EASE, an Easily-Customized Annotation System Powered by Efficiency Enhancement Mechanisms. EASE provides modular annotation units for building customized annotation interfaces and also provides multiple back-end options that suggest annotations using (1) multi-task active learning; (2) demographic feature based active learning; (3) a prompt system that can query the API of large language models. We conduct multiple experiments and user studies to evaluate our system's flexibility and effectiveness. Our results show that our system can meet the diverse needs of NLP researchers and significantly accelerate the annotation process.

#### 1 Introduction

The surge of data-driven methods has accentuated the demand for faster data annotation, with various tasks and applications requiring customized data collection solutions. Recent years have witnessed a significant increase in the number of proposed benchmarks (Zhang et al., 2021), and a myriad of tasks and datasets have been emerging to address the resource bottleneck of AI applications (Deng et al., 2009; Bowman et al., 2015; Rajpurkar et al., 2016; Swayamdipta et al., 2020; Mazumder et al., 2022), suggesting the necessity for data annotation systems that allow fast and economic data construction under diverse needs. Many existing annotation systems either are designed for specific tasks, or do not adequately assist the annotator in efficiently

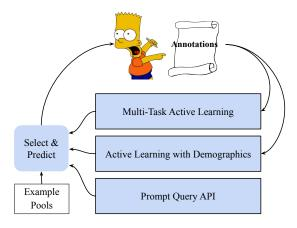


Figure 1: System workflow for *EASE*. We provide a customizable front end interface (Section 2) with 3 backend options of multi-task active learning (Section 4), active learning with demographic features (Section 5), prompt query API (Section 6).

providing annotations. In this paper, we propose *EASE*, an *E*asily-Customized *A*nnotation *S*ystem Powered by *E*fficiency Enhancement Mechanisms, aiming to assist researchers with high-volume data annotation in more effective ways. *EASE* has two main advantages over existing annotation interfaces:

(1) *EASE* is flexible, supporting a wide range of customization options. Existing annotation tools mostly support annotations for specific tasks (Li et al., 2021) or have fixed templates that are difficult to customize to meet the specific needs of researchers. In contrast, we define a series of minimum front-end modular units, which researchers can specify using JSON. *EASE* will then render the corresponding interface. This allows researchers to build the annotation interface according to their intents while exempting them from the tedious work of coding the interface from scratch.

(2) *EASE* boosts annotation efficiency with diverse options for annotation suggestion, as shown in Figure 1. First, the flexibility of our annotation interface allows researchers to collect data for

<sup>&</sup>lt;sup>\*</sup>Naihao Deng, Yikai Liu, and Mingye Chen contributed equally to the manuscript.

Task Family	Task	Dataset	Input Form	Annotation Form
Text Classification	Ontology Classification	DBpedia-14 (Zhang et al., 2015)	Question	Multi-choice
	Fact Checking	FEVER (Thorne et al., 2018)	Text	Multi-choice
	Sentiment Analysis	Restaurants (Pontiki et al., 2016)	Question	Scores
	Textual Entailment	SNLI (Bowman et al., 2015)	Statements	Multi-choice
	Syntactic Analysis	CoNLL 2003 (Sang and De Meulder, 2003)	Question	Tag sequence
	Word Segmentation	MSR (Gao et al., 2005)	Question	Segmentation
Text Generation	Semantic Parsing	WikiSQL (Zhong et al., 2017)	Question, Table	SQL
	Summarization	CNN/Daily Mails (See et al., 2017)	Text	Text

Table 1: Some existing NLP datasets with their input forms and annotation forms.

Component Type	How to Use	Corresponding Components in Tasks	Example
Input Form			
Text	Present questions	Questions in QA or passage in Summariza- tion.	Figure 5 (a)
Table	Present tables	Tables in Text-to-SQL or TableQA task.	Figure 5 (d)
Annotation Form			
Text	Type in the text	Summaries in Summarization or transla- tions in Machine Translation.	Figure 5 (a)
Multi-Choice	Select an option	Inference choices for NLI.	Figure 5 (b)
Segmentation	Use cursors to highlight text span	Answer span for Reading Comprehension.	Figure 5 (c)
Dropdown	Select an option in the dropdown menu, then use cursors to highlight the correspond- ing text span	Entities and their pos-tags in POS Tagging.	Figure 5 (e)
Slider	Move the Slider	Scores in Textual Semantic Similarity.	Figure 5 (f)

Table 2: Components provided in EASE to support the construction of customized annotation interfaces.

multiple sub-tasks at the same time. Correspondingly, EASE includes a multi-task active learning (MTAL) system for annotation suggestions in such a setting. Hence, researchers can adopt a single versatile active learning model which reuses parameters, rather than having multiple models each dedicated to a single task. Second, EASE can collect certain annotator demographic features while collecting annotations. We construct another active learning system that leverages these demographic features, such as the age of the annotators, to make suggestions better aligned with the annotators' intentions. Third, given the recent advances in large language models (LLMs) (Brown et al., 2020), our system also provides the ability to prompt LLMs using an API.

We conduct multiple experiments to demonstrate the effectiveness of our interface and the diverse annotation options it provides. Additionally, through user studies from the perspective of both researchers and annotators, we demonstrate that *EASE* is flexible and can meet the various needs of NLP researchers, as well as accelerate the annotation process for annotators. The video link to our demo system is at https://www.youtube. com/watch?v=0trF6zpIax0.

# 2 Front-End

Many tasks in NLP can be decomposed into a small set of basic actions. For example, given a piece of text, an annotator should select from a fixed set of labels (e.g. NLI) or provide a numeric score (e.g. sentiment analysis). We surveyed several existing NLP datasets (in Table 1) to identify common basic actions. We then developed several modular frontend components (in Table 2) which researchers can use to construct custom interfaces for presenting examples to annotate and collecting annotations. These components cover many comprehensive NLP annotation tasks: Figure 5 in Appendix A shows several interfaces for common NLP tasks constructed using these components. These interfaces are also provided in *EASE*.

**Building Custom Interfaces** In addition, researchers can build their own custom interfaces by simply specifying the desired components in a JSON file. These components can be added in any order or repeatedly to meet researchers' needs. Figure 2 provides a simple example of a custom interface, consisting of the Segmentation and Text components. The corresponding JSON to construct this interface is presented in Appendix H. Appendix A presents more details about annotation procedures



Figure 2: A custom *EASE* annotation interface consisting of the Segmentation and Text components. This interface requires the annotator to complete two tasks, evidence selection and free-form question answering, at the same time for one instance.

and our implementation.

**Survey of Front-End Effectiveness** To further motivate and validate the effectiveness of our modular front-end components and custom interface building, we surveyed ten NLP researchers, asking them to design a project where they need to collect data, and to describe in detail the types of data they want to collect. The responses from this survey (in Appendix G) demonstrate that *EASE* can fulfill researchers' needs on a variety of tasks.

#### **3** Back-End

To match the flexibility of the front-end interface, we provide several back-end options to assist the annotator. In the Multi-Task Active Learning backend (Section 4), annotators annotate sub-tasks at the same time for the same instance, and we train a single back-end model on those sub-tasks simultaneously. The Active Learning with Demographic Features back-end (Section 5) provides another option for active learning, which leverages demographic information collected from the annotator to improve the accuracy of annotation suggestions. With the surge of large language models (LLMs), we also introduce a Prompt Query System as an alternative back-end (Section 6), which queries the API of certain LLMs to provide annotation suggestions.

# 4 Back-End Option 1: Multi-Task Active Learning

Some annotation tasks in NLP may require annotating multiple types of information for the same input, e.g. providing part of speech tags and labeling named entities in a sentence. In the pro-

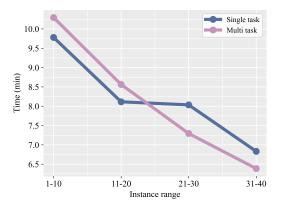


Figure 3: Average annotation time for user studies on CONLL2003 datasets. For "Single task", annotators annotate chunk parsing and named entity recognition sub-tasks separately, and we calculate the sum of their annotation time. For "Multi task", annotators annotate the two sub-tasks together for the same instance. The time for each range of 10 annotations is the sum of time for 5 chunk parsing tasks and 5 NER tasks.

cess of providing answers to multiple sub-tasks for the same input, annotators may be able to annotate these sub-tasks more quickly when done together on the same input, rather than separately, due to their growing familiarity with the sub-tasks through the annotation process. To test this hypothesis, we conduct a user study with six annotators, who were tasked with annotating chunk parsing and named entity recognition for 20 sentences from the CoNLL2003 shared task (Tjong Kim Sang and De Meulder, 2003). We measured the time it took for them to annotate the two sub-tasks separately versus together for the same input.

We find that annotators tend to spend less time as they become more familiar with the tasks, as shown in Figure 3. In addition, annotators become more efficient when annotating the sub-tasks together instead of annotating them individually once the annotator gets more familiar with the task. Appendix B provides more details of the study.

Leveraging this result, we build a multi-task active learning back-end system to assist annotators on the front-end. We employ a single versatile model that can suggest annotations for various tasks, which has benefits over training multiple models each dedicated to an individual task.

#### 4.1 Method

Given a model with a linear prediction layer, we define the probability of the model generating an answer to be the softmax of logits from the linear layer. That is, given the logits  $\{h_1, h_2, \dots, h_n\}$ , where *n* is the number of possible answers, the probability of selecting answer *i* is:

$$P_i = \frac{e^{h_i}}{\sum_{j=1}^n e^{h_j}}$$

Following the uncertainty sampling method from Lewis (1995); Settles (2009), we query the instance whose best labeling (the predicted label in our case) is the least confident. The flexibility of the annotation interface builder allows for collecting data for different tasks for the same input at the same time. Therefore, we calculate a joint loss L over multiple tasks:

$$L = \sum_{i=1}^{m} \alpha_i L_i,$$

where  $L_i$  is the loss for the *i*th task,  $\alpha_i$  is a weight hyperparameter.

#### 4.2 Experiments

We conduct experiments to investigate the performance of single-task vs. multi-task active learning using *EASE*. The data for these experiments are from the CoNLL 2003 shared task (Tjong Kim Sang and De Meulder, 2003), which includes chunk parsing and named entity recognition. Appendix C provides more details about the models we use for our experiments. We train a single model jointly on both tasks and compare with models trained separately on each task.

**Results** Table 3 shows models' performance on the original CoNLL 2003 test set. Active learning on each task separately yields slightly better results on named entity recognition, while multitask active learning with EASE performs better on chunk parsing. In terms of performance, the difference is only about or within 1 percent. However, we see substantial gains in terms of training time: EASE trains in around half of the time than training on each task separately. Thus, multi-task active learning from EASE saves GPU hours while still performing comparably to active learning on each task separately. In Appendix D, Figures 11 to 14 show the model performance on the validation set as the number of instances increases. EASE can achieve an accuracy of 95% and 80% on chunk parsing and named entity recognition after tuning on 1,000 examples, respectively. After this point, EASE can start suggesting annotations with high accuracy and f1 scores.

Setting	Task	Acc	F1	Time (h)
AL	CP NER	94.07 0.07 97.70 0.04	93.57 0.07 90.18 0.23	7.61 0.16
EASE o1	CP NER	<b>94.20 0.07</b> 97.33 0.23		4.28 0.03

Table 3: Model performance on chunk parsing ("CP") and named entity recognition ("NER"). "AL" refers to active learning, *EASE* <sub>o1</sub> refers to the first option of multi-task active learning in Section 4. "Acc", "F1" refer to accuracy and f1 scores, respectively. The experiments are on a single NVIDIA Tesla V100 GPU. We run each experiment 3 times and report the average scores and the standard deviation as the footnote.

# 5 Back End Option 2: Active Learning With Demographic Features

Prior work has shown that annotators may have different opinions in tasks such as sentiment analysis or natural language inference (Plank et al., 2014; Aroyo and Welty, 2015; Pavlick and Kwiatkowski, 2019). In those cases, annotators' demographic information has been shown to be correlated with their annotations (Al Kuwatly et al., 2020). Thus, we built *EASE*'s customizable interface with the ability to collect basic demographic features of the annotators, such as age, race, or gender. On the back-end, we develop an active learning method that incorporates annotators' demographic features to make personalized annotation suggestions.

#### 5.1 Method

Following Geva et al. (2019), we concatenate demographic features  $(d_1, d_2, \cdots, d_m)$ the the sentence  $(w_1, w_2, \cdots, w_n)$ to tokens feed the concatenated and sequence  $(d_1, d_2, \cdots, d_m, w_1, w_2, \cdots, w_n)$  to the model to make a prediction, where  $d_i$  is a single value for one type of demographic feature (e.g. age),  $w_i$  is a token in the input instance. We follow the same active learning paradigm as in multi-task active learning (Section 4).

#### 5.2 Experiments

We conduct experiments to investigate the performance of active learning when augmenting an input passage with the annotators' age as a demographic feature. We use the sentiment analysis dataset of (Díaz et al., 2018), a 5-way classification dataset. Appendix E gives more details about the datasets and our model.

	Acc
Random	26.80 0.86
Statement-Only	29.61 17.69
EASE <sub>02</sub>	<b>38.04 8.08</b>

Table 4: Model performance on the Sentiment Analysis dataset (Díaz et al., 2018) (5-way classification). For "Random", the model randomly chooses from the 5 labels; The inputs are: "Statement-Only": only the statement; In *EASE*  $_{o2}$ , we concatenate the statement with age as the demographic feature as discussed in Section 5.

Results There has been a recent trend in our community to collect different annotations from different annotators on the same instance (Plank, 2022). Our experiments show that under such a setting, providing annotation suggestions is difficult. If we only provide the input sentence to the active learning model, the model performs poorly, close to random performance (Table 4), as it might get confused with different labels given by different annotators on the same instance. Moreover, datasets such as the Sentiment Analysis dataset involve over 7k annotators; it is unrealistic to train an annotation suggestion model for each annotator. However, our active learning model performs substantially better when the demographic feature of annotator age is fed along with the input sentence (Table 4). Therefore, by leveraging some non-essential demographic features such as age, EASE is able to make annotation suggestions that better align with annotators' intents.

#### 6 Back End Option 3: Prompt Query System

In recent years, LLMs have demonstrated an undeniable capability to perform few-shot tasks and data augmentation (Brown et al., 2020; Yoo et al., 2021; Huang et al., 2022). To this end, *EASE* supports a third back-end option: leveraging LLMs to suggest annotations by querying via API calls.

#### 6.1 Method

We devise a few-shot prompt consisting of example training annotations, followed by an instance where the model must provide the annotations. The prompt structure we use is:

Given the sentence [Sentence1] the [Task Name] are [Answer1]\n\n Given the sentence [Sentence2] the [Task Name] are [Answer2]\n\n ··· Given the sentence [Sentence2] the [Task Name] are, An example prompt is shown in Appendix F. EASE allows for specifying the number of few-shot examples as well as multiple methods for selecting these examples. One way of constructing the prompt is by choosing examples randomly. Another way is to select similar examples from the training data to construct the prompt (Su et al., 2022). Specifically, to select similar examples, we provide the input sentence from the training set and test set to the BERT model. We then take the N training examples that have the highest cosine similarity scores to the example in the test set.

#### 6.2 Experiments

To determine the effectiveness of these prompts, we conduct experiments where we vary the number of few-shot examples (5 or 10) and the methods for selecting examples for the prompt (random or similar). In these experiments, we again use the CoNLL 2003 shared task data, and we query the API of the GPT3 (Brown et al., 2020) text-curie-001 model (6.7B).

**Results** Performance of the LLMs with various prompt settings is shown in Table 5. First, we find that the performance of LLMs on the POS tagging and NER tasks is much worse than the performance of a tuned active learning model (Table 3). This aligns with other observations that prompt-based methods are not appropriate for sequence labeling tasks (Hou et al., 2022). The reason could be that sequence labeling tasks differ from text completion, and the LLMs lack the knowledge of the syntactic structure of the sentence in order to make correct predictions. In addition, accuracy on named entity recognition is unproportionally high, because the model "cheats" by predicting many "O"s (in BIO tagging) instead of the actual entities. However, due to the input length limit to the API of GPT3, we cannot feed an unlimited number of examples, which limits the power of utilizing prompts for annotation suggestions. Our results show that the prompt might not be suitable to be used as an annotation suggestion for tasks such as sequence labeling, but researchers might find prompts useful in other tasks, especially text generation (Chen et al., 2022a,b).

#### 7 Related Work

As *EASE* is designed to be accessible, flexible, and efficient for annotators, we briefly compare our tool with existing annotation tools in these aspects.

	Setting	Acc	R	Р	F1
СР	${f Random_5}\ {f Random_10}\ {f Sim_5}\ {f Sim_{10}}$	18.58 <b>31.34</b> 24.45 25.54	18.37 25.84 26.07 <b>26.22</b>	5.26 <b>6.71</b> 4.62 4.48	8.17 <b>10.66</b> 7.85 7.65
NER	$\begin{array}{l} Random_5\\ Random_{10}\\ Sim_5\\ Sim_{10} \end{array}$	55.24 <b>64.66</b> 59.26 53.09	1.10 4.41 <b>8.85</b> 8.68	1.49 <b>6.24</b> 0.49 0.52	1.27 <b>5.17</b> 0.92 0.97

Table 5: Prompt performance on chunk parsing (CP) and named entity recognition (NER) for settings of random selection (Random) and selecting the most similar examples (Sim) from the training set. Footnote  $_5$  and  $_{10}$  denote the number of examples selected to construct the prompt query.

First, regarding accessibility, popular existing paid annotation tools such as Prodigy<sup>1</sup> are hundreds of dollars for a single license, which may be costprohibitive for small research labs or hobbyists. In contrast, our tool is free and open-source, which is ideal for researchers to use and extend for their own annotation purposes.

Second, regarding flexibility, many existing tools have been developed for individual tasks, such as coreference resolution (Bornstein et al., 2020) or sentiment analysis (Yimam et al., 2020). Recently, there has been work developing tools that support multiple tasks within the same framework, including Doccano (Nakayama et al., 2018) and Crowdaq (Ning et al., 2020). Others have extended this concept to allow the annotation of multiple tasks at the same time, including WebAnno (Yimam et al., 2013) and LexiClean (Bikaun et al., 2021). Similar to these tools, EASE provides several modular front-end components which researchers can use to construct annotation interfaces for their own needs. Furthermore, EASE does not need technical knowledge, as custom interfaces can simply be defined in JSON.

One of *EASE*'s main contributions is its support of multi-task active learning, which is not supported by the above tools. For an overview of active learning, we refer the reader to the survey of Settles (2009). Recent work has focused on active learning in annotation tools to save annotators' time and effort. These include INCEpTION (Klie et al., 2018), which used uncertainty sampling, and DART (Chang et al., 2020), which proposed a retrieval-based method to suggest labels to the annotator. Ein-Dor et al. (2020) also presents an

analysis of different example selection methods under data imbalance scenarios. *EASE* supports *multitask* active learning, where a model can learn from different task annotations of the same sentence or document. Most comparable to our tool are ActiveAnno (Wiechmann et al., 2021) and POTATO (Pei et al., 2022), which also support modular components and multi-task active learning. However, these papers do not present experiments validating their multi-task active learning setup. In contrast, we perform extensive experiments on multi-task active learning with human annotators.

#### 8 Conclusion

We present our annotation system EASE, which is designed to be flexible, customizable, and support efficient annotation collection. EASE consists of a customizable front-end interface and multiple back-ends for suggesting annotations. Through user studies, we demonstrate that our modular frontend components can be used to construct custom interfaces that support various needs of data collection by NLP researchers. We also conducted several experiments that showcase EASE's backends for multi-task active learning, demographic feature based active learning, and LLM prompting. Our work continues a recent trend of building customizable front-end annotation interfaces. Moreover, we design efficient back-end systems that can take advantage of the custom interface as well as the recent advances of LLMs to more efficiently gather annotations. Future work might further consider how to leverage the power of LLMs to ease the annotation process for annotators.

#### 9 Limitations

We demonstrated that the front-end components we provide in *EASE* can cover a wide range of data collection. But further investigation might be needed to study annotation for certain custom tasks, especially tasks involving languages other than Chinese and English. We welcome additional contributions to *EASE*.

Due to budget, we only tested the LLM prompts with *EASE* using the GPT3 text-curie-001 model, but our framework can be easily adapted to query other LLMs. With advances in LLMs, researchers might get better performance on tasks such as sequence labeling by using more powerful models such as ChatGPT.

#### 10 Ethics

**Large Language Models (LLMs)** We use one GPT-3.5 model, text-curies-001, to provide annotation options in *EASE*. We only use text-curies-001 for experiments and analysis, which are presented in § 6. Other usage of GPT-3 or its family (e.g., ChatGPT) is not included.

**Human Evaluation** We surveyed ten NLP researchers, who are currently holding research positions in NLP and have published articles in \*ACL venues, to demonstrate that *EASE* can cover diverse NLP tasks. The annotation study is conducted by six college students voluntarily, who are to complete or have completed courses from universities in the U.S.

#### References

- Hala Al Kuwatly, Maximilian Wich, and Georg Groh. 2020. Identifying and measuring annotator bias based on annotators' demographic characteristics. In *Proceedings of the Fourth Workshop on Online Abuse* and Harms, pages 184–190, Online. Association for Computational Linguistics.
- Lora Aroyo and Chris Welty. 2015. Truth is a lie: Crowd truth and the seven myths of human annotation. *AI Magazine*, 36(1):15–24.
- Tyler Bikaun, Tim French, Melinda Hodkiewicz, Michael Stewart, and Wei Liu. 2021. LexiClean: An annotation tool for rapid multi-task lexical normalisation. In *Proceedings of the 2021 Conference on Empirical Methods in Natural Language Processing: System Demonstrations*, pages 212–219, Online and Punta Cana, Dominican Republic. Association for Computational Linguistics.
- Ari Bornstein, Arie Cattan, and Ido Dagan. 2020. CoRefi: A crowd sourcing suite for coreference annotation. In Proceedings of the 2020 Conference on Empirical Methods in Natural Language Processing: System Demonstrations, pages 205–215, Online. Association for Computational Linguistics.
- Samuel R. Bowman, Gabor Angeli, Christopher Potts, and Christopher D. Manning. 2015. A large annotated corpus for learning natural language inference. In Proceedings of the 2015 Conference on Empirical Methods in Natural Language Processing, pages 632–642, Lisbon, Portugal. Association for Computational Linguistics.
- Tom Brown, Benjamin Mann, Nick Ryder, Melanie Subbiah, Jared D Kaplan, Prafulla Dhariwal, Arvind Neelakantan, Pranav Shyam, Girish Sastry, Amanda Askell, et al. 2020. Language models are few-shot learners. Advances in neural information processing systems, 33:1877–1901.

- Ernie Chang, Jeriah Caplinger, Alex Marin, Xiaoyu Shen, and Vera Demberg. 2020. DART: A lightweight quality-suggestive data-to-text annotation tool. In *Proceedings of the 28th International Conference on Computational Linguistics: System Demonstrations*, pages 12–17, Barcelona, Spain (Online). International Committee on Computational Linguistics (ICCL).
- Guandan Chen, Jiashu Pu, Yadong Xi, and Rongsheng Zhang. 2022a. Coherent long text generation by contrastive soft prompt. In *Proceedings of the 2nd Workshop on Natural Language Generation, Evaluation, and Metrics (GEM)*, pages 445–455, Abu Dhabi, United Arab Emirates (Hybrid). Association for Computational Linguistics.
- Yulong Chen, Yang Liu, Ruochen Xu, Ziyi Yang, Chenguang Zhu, Michael Zeng, and Yue Zhang. 2022b. Unisumm: Unified few-shot summarization with multi-task pre-training and prefix-tuning. arXiv preprint arXiv:2211.09783.
- Jia Deng, Wei Dong, Richard Socher, Li-Jia Li, Kai Li, and Li Fei-Fei. 2009. Imagenet: A large-scale hierarchical image database. In 2009 IEEE conference on computer vision and pattern recognition, pages 248–255. IEEE.
- Jacob Devlin, Ming-Wei Chang, Kenton Lee, and Kristina Toutanova. 2019. BERT: Pre-training of deep bidirectional transformers for language understanding. In Proceedings of the 2019 Conference of the North American Chapter of the Association for Computational Linguistics: Human Language Technologies, Volume 1 (Long and Short Papers), pages 4171–4186, Minneapolis, Minnesota. Association for Computational Linguistics.
- Mark Díaz, Isaac Johnson, Amanda Lazar, Anne Marie Piper, and Darren Gergle. 2018. Addressing agerelated bias in sentiment analysis. In *Proceedings of the 2018 chi conference on human factors in computing systems*, pages 1–14.
- Liat Ein-Dor, Alon Halfon, Ariel Gera, Eyal Shnarch, Lena Dankin, Leshem Choshen, Marina Danilevsky, Ranit Aharonov, Yoav Katz, and Noam Slonim. 2020. Active Learning for BERT: An Empirical Study. In Proceedings of the 2020 Conference on Empirical Methods in Natural Language Processing (EMNLP), pages 7949–7962, Online. Association for Computational Linguistics.
- Jianfeng Gao, Mu Li, Andi Wu, and Chang-Ning Huang. 2005. Chinese word segmentation and named entity recognition: A pragmatic approach. *Computational Linguistics*, 31(4):531–574.
- Mor Geva, Yoav Goldberg, and Jonathan Berant. 2019. Are we modeling the task or the annotator? an investigation of annotator bias in natural language understanding datasets. In Proceedings of the 2019 Conference on Empirical Methods in Natural Language Processing and the 9th International Joint Conference

*on Natural Language Processing (EMNLP-IJCNLP)*, pages 1161–1166, Hong Kong, China. Association for Computational Linguistics.

- Yutai Hou, Cheng Chen, Xianzhen Luo, Bohan Li, and Wanxiang Che. 2022. Inverse is better! fast and accurate prompt for few-shot slot tagging. *arXiv preprint arXiv:2204.00885*.
- Jiaxin Huang, Shixiang Shane Gu, Le Hou, Yuexin Wu, Xuezhi Wang, Hongkun Yu, and Jiawei Han. 2022. Large language models can self-improve. *arXiv preprint arXiv:2210.11610*.
- Jan-Christoph Klie, Michael Bugert, Beto Boullosa, Richard Eckart de Castilho, and Iryna Gurevych. 2018. The INCEpTION platform: Machine-assisted and knowledge-oriented interactive annotation. In Proceedings of the 27th International Conference on Computational Linguistics: System Demonstrations, pages 5–9, Santa Fe, New Mexico. Association for Computational Linguistics.
- David D Lewis. 1995. A sequential algorithm for training text classifiers: Corrigendum and additional data. In *Acm Sigir Forum*, volume 29, pages 13–19. ACM New York, NY, USA.
- Yanzeng Li, Bowen Yu, Li Quangang, and Tingwen Liu. 2021. Fitannotator: A flexible and intelligent text annotation system. In Proceedings of the 2021 Conference of the North American Chapter of the Association for Computational Linguistics: Human Language Technologies: Demonstrations, pages 35– 41.
- Mark Mazumder, Colby Banbury, Xiaozhe Yao, Bojan Karlaš, William Gaviria Rojas, Sudnya Diamos, Greg Diamos, Lynn He, Douwe Kiela, David Jurado, et al. 2022. Dataperf: Benchmarks for data-centric ai development. *arXiv preprint arXiv:2207.10062*.
- Hiroki Nakayama, Takahiro Kubo, Junya Kamura, Yasufumi Taniguchi, and Xu Liang. 2018. doccano: Text annotation tool for human. Software available from https://github.com/doccano/doccano.
- Qiang Ning, Hao Wu, Pradeep Dasigi, Dheeru Dua, Matt Gardner, Robert L. Logan IV, Ana Marasović, and Zhen Nie. 2020. Easy, reproducible and quality-controlled data collection with CROWDAQ. In Proceedings of the 2020 Conference on Empirical Methods in Natural Language Processing: System Demonstrations, pages 127–134, Online. Association for Computational Linguistics.
- Ellie Pavlick and Tom Kwiatkowski. 2019. Inherent disagreements in human textual inferences. *Transactions of the Association for Computational Linguistics*, 7:677–694.
- Jiaxin Pei, Aparna Ananthasubramaniam, Xingyao Wang, Naitian Zhou, Apostolos Dedeloudis, Jackson Sargent, and David Jurgens. 2022. POTATO: The portable text annotation tool. In Proceedings of the The 2022 Conference on Empirical Methods in

*Natural Language Processing: System Demonstrations*, pages 327–337, Abu Dhabi, UAE. Association for Computational Linguistics.

- Barbara Plank. 2022. The "problem" of human label variation: On ground truth in data, modeling and evaluation. In *Proceedings of the 2022 Conference on Empirical Methods in Natural Language Processing*, pages 10671–10682, Abu Dhabi, United Arab Emirates. Association for Computational Linguistics.
- Barbara Plank, Dirk Hovy, and Anders Søgaard. 2014. Linguistically debatable or just plain wrong? In Proceedings of the 52nd Annual Meeting of the Association for Computational Linguistics (Volume 2: Short Papers), pages 507–511, Baltimore, Maryland. Association for Computational Linguistics.
- Maria Pontiki, Dimitris Galanis, Haris Papageorgiou, Ion Androutsopoulos, Suresh Manandhar, Mohammed AL-Smadi, Mahmoud Al-Ayyoub, Yanyan Zhao, Bing Qin, Orphée De Clercq, et al. 2016. Semeval-2016 task 5: Aspect based sentiment analysis. In *ProWorkshop on Semantic Evaluation* (SemEval-2016), pages 19–30. Association for Computational Linguistics.
- Pranav Rajpurkar, Jian Zhang, Konstantin Lopyrev, and Percy Liang. 2016. SQuAD: 100,000+ questions for machine comprehension of text. In *Proceedings of the 2016 Conference on Empirical Methods in Natural Language Processing*, pages 2383–2392, Austin, Texas. Association for Computational Linguistics.
- Roi Reichart, Katrin Tomanek, Udo Hahn, and Ari Rappoport. 2008. Multi-task active learning for linguistic annotations. In *Proceedings of ACL-08: HLT*, pages 861–869.
- Guy Rotman and Roi Reichart. 2022. Multi-task active learning for pre-trained transformer-based models. *arXiv preprint arXiv:2208.05379*.
- Erik F Sang and Fien De Meulder. 2003. Introduction to the conll-2003 shared task: Language-independent named entity recognition. arXiv preprint cs/0306050.
- Abigail See, Peter J. Liu, and Christopher D. Manning. 2017. Get to the point: Summarization with pointergenerator networks. In Proceedings of the 55th Annual Meeting of the Association for Computational Linguistics (Volume 1: Long Papers), pages 1073– 1083, Vancouver, Canada. Association for Computational Linguistics.

Burr Settles. 2009. Active learning literature survey.

- Hongjin Su, Jungo Kasai, Chen Henry Wu, Weijia Shi, Tianlu Wang, Jiayi Xin, Rui Zhang, Mari Ostendorf, Luke Zettlemoyer, Noah A. Smith, and Tao Yu. 2022. Selective annotation makes language models better few-shot learners. *ArXiv*.
- Swabha Swayamdipta, Roy Schwartz, Nicholas Lourie, Yizhong Wang, Hannaneh Hajishirzi, Noah A. Smith, and Yejin Choi. 2020. Dataset cartography: Mapping

and diagnosing datasets with training dynamics. In *Proceedings of the 2020 Conference on Empirical Methods in Natural Language Processing (EMNLP)*, pages 9275–9293, Online. Association for Computational Linguistics.

- James Thorne, Andreas Vlachos, Christos Christodoulopoulos, and Arpit Mittal. 2018. FEVER: a large-scale dataset for fact extraction and VERification. In Proceedings of the 2018 Conference of the North American Chapter of the Association for Computational Linguistics: Human Language Technologies, Volume 1 (Long Papers), pages 809–819, New Orleans, Louisiana. Association for Computational Linguistics.
- Erik F. Tjong Kim Sang and Fien De Meulder. 2003. Introduction to the CoNLL-2003 shared task: Language-independent named entity recognition. In *Proceedings of the Seventh Conference on Natural Language Learning at HLT-NAACL 2003*, pages 142– 147.
- Max Wiechmann, Seid Muhie Yimam, and Chris Biemann. 2021. ActiveAnno: General-purpose document-level annotation tool with active learning integration. In *Proceedings of the 2021 Conference* of the North American Chapter of the Association for Computational Linguistics: Human Language Technologies: Demonstrations, pages 99–105, Online. Association for Computational Linguistics.
- Seid Muhie Yimam, Hizkiel Mitiku Alemayehu, Abinew Ayele, and Chris Biemann. 2020. Exploring Amharic sentiment analysis from social media texts: Building annotation tools and classification models. In Proceedings of the 28th International Conference on Computational Linguistics, pages 1048– 1060, Barcelona, Spain (Online). International Committee on Computational Linguistics.
- Seid Muhie Yimam, Iryna Gurevych, Richard Eckart de Castilho, and Chris Biemann. 2013. WebAnno: A flexible, web-based and visually supported system for distributed annotations. In *Proceedings of the 51st Annual Meeting of the Association for Computational Linguistics: System Demonstrations*, pages 1–6, Sofia, Bulgaria. Association for Computational Linguistics.
- Kang Min Yoo, Dongju Park, Jaewook Kang, Sang-Woo Lee, and Woomyeong Park. 2021. Gpt3mix: Leveraging large-scale language models for text augmentation. arXiv preprint arXiv:2104.08826.
- Daniel Zhang, Saurabh Mishra, Erik Brynjolfsson, John Etchemendy, Deep Ganguli, Barbara Grosz, Terah Lyons, James Manyika, Juan Carlos Niebles, Michael Sellitto, et al. 2021. The ai index 2021 annual report. *arXiv preprint arXiv:2103.06312*.
- Xiang Zhang, Junbo Zhao, and Yann LeCun. 2015. Character-level convolutional networks for text classification. *Advances in neural information processing systems*, 28.

Victor Zhong, Caiming Xiong, and Richard Socher. 2017. Seq2sql: Generating structured queries from natural language using reinforcement learning. *CoRR*, abs/1709.00103.

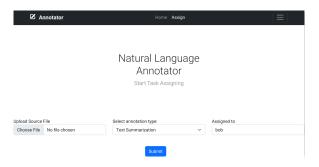


Figure 4: The administrator uploads the data to be annotated, selects the "annotation type" by choosing predefined ("Text Summarization" in this figure) or his customized version of the interface, and assigns to the annotator "bob".

# A More Details about Our System

**Annotation Interface Examples** Figure 5 shows some basic annotation interface examples constructed by *EASE*, where the basic components correspond to those described in Table 2.

**Annotation Procedure** We define two types of roles: administrator and annotator in the system. The administrator is the person who composes the annotation interface, while annotators are the people who annotate the data. A typical annotation process is:

- 1. The administrator designs the task format and uploads the dataset to be annotated.
- 2. The administrator creates and assigns tasks to specific users, as shown in Figure 4.
- 3. The annotators annotate the data with annotations suggested by our back-end system (discussed in Section 3).
- 4. The administrator exports the annotated data in JSON format.

**Implementation and Logistics** The annotation interface is built using the React.js framework and various open-source web components. The interface is responsive and can adapt to many screen sizes. The server-side back-end system uses the Flask framework in Python to serve REST APIs for interaction with the front-end interface. We use a SQLite database to store and manage annotation data. For tasks with active learning support, we define a REST API interface for interaction with the back-end active learning model using sockets, threads, and JSON (Appendix H shows an example JSON file for the customized interface). With

this new REST API interface, new models can be connected easily.

### **B** Multi-Task User Studies

Figures 6 to 9 show the annotators' performance on the tasks of chunk parsing and named entity recognition. We compare the annotations we collect to the ground truth labels from the original CoNLL2003 to calculate the annotation performance. In general, annotators perform about the same when annotating the two tasks separately v.s. annotating tasks for the same instance at the same time in terms of accuracy and f1 scores. Note that there is a big fluctuation in the f1 score for named entity recognition because of the way we calculate the score. The f1 score only considers tags that are not "O" into account, small variations in annotations might lead to a big f1 score difference then.

# C Experiment Set-ups for Back-End Option 1: Multi-Task Active Learning

Following Reichart et al. (2008); Rotman and Reichart (2022), we build upon BERT-base (Devlin et al., 2019) for all experiments. For each task, we add a linear layer on top of the BERT encoder. For multi-task training, parameters in the BERT encoder are shared while parameters in the linear layers are not. Figure 10 shows an example of the model structure for the multi-task active learning setting.

#### D EASE Results on CoNLL2003

Figures 11 to 14 show the model performance on the validation set as the training goes. In general *EASE*  $_{o1}$  (multi-task active learning) performs comparably with active learning.

# E Experiment Set-ups for Back End Option 2: Active Learning With Demographic Features

The Sentiment Analysis dataset (Díaz et al., 2018) provides abundant demographic features such as age, race, gender, etc. For each statement, annotators choose one of five sentiments: negative, somewhat negative, neutral, somewhat positive, or positive. We use the BERT-base model with a linear classification layer in the experiments. We experiment on various combinations of the demographic features in our preliminary experiments and find

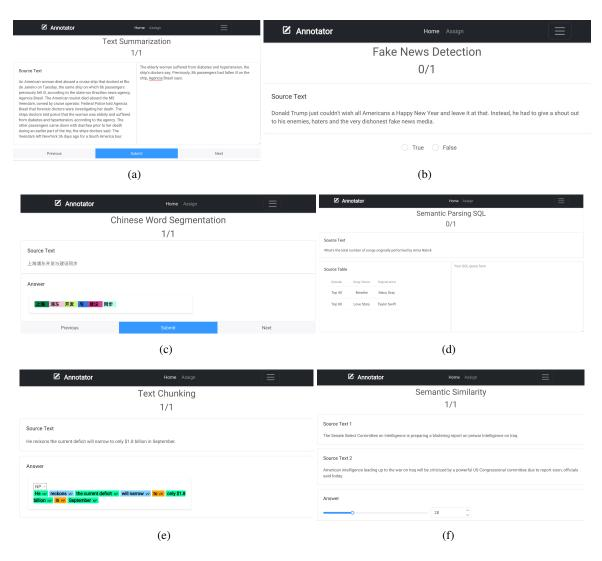


Figure 5: Annotation interfaces constructed by *EASE* for (a) text summarization; (b) fake news detection; (c) Chinese word segmentation; (d) text-to-SQL; (e) text chunking; (f) semantic similarity.

that the model trained with the age concatenated to the input performs the best.

# **F Prompt Examples**

Figure 15 gives an example of the prompt for the task of named entity recognition.

# G Front-End User Study

# G.1 Online Survey Content

Here are the questions we asked in the online survey:

- 1. Describe **one** of the NLP tasks that you want to work on (e.g. text-to-SQL, summarization, etc)
- 2. Describe the data that you wish to gather for a specific task.

Here are some examples for your reference:

- (a) To investigate individual biases in summarization, data that can be collected includes individual summaries of a passage and the annotator's identification who created it.
- (b) For analyzing models' performance on various question types in the Natural Language Inference task, the data collected could include text data in the form of questions along with their corresponding inferences in a text box. Additionally, annotators can be asked to categorize the question types by providing multiplechoice options for classification.

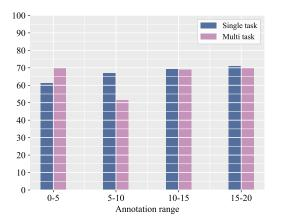


Figure 6: Accuracy scores of annotators' performance on 30 chunk parsing examples. "Single task" corresponds to the time they spend on the examples when they annotate the 2 tasks separately, while "Multi task" corresponds to the time they spend when they annotate the two tasks (chunk parsing and named entity recognition) for the same instance at the same time.

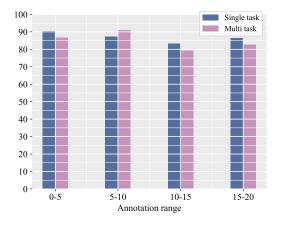


Figure 7: Accuracy scores of annotators' performance on 30 named entity recognition examples.

#### G.2 Collected Answers

We collected 10 answers from NLP researchers and list them in the form of **NLP task** and their detailed descriptions as follows:

**Sequence editing** Given the source sentence, apply a set of actions to change the sentence. So the data will be (source sentence, set of actions, target sentence). Humans will need to apply several actions and the tool should be able to record those actions.

**Counselor response editing** Provide an example of rewriting, then provide a response and ask for a rewrite. Importantly, I will also provide examples of varying degrees of content preservation, and ask the annotator to conform to the specified level.

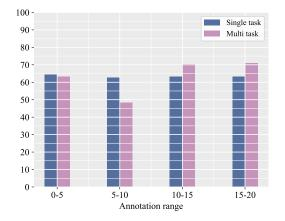


Figure 8: F1 scores of annotators' performance on 30 chunk parsing for user studies.

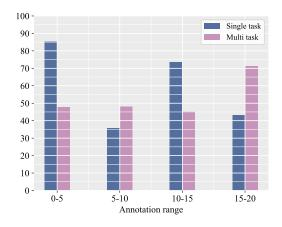


Figure 9: F1 scores of annotators' performance on 30 named entity recognition examples.

**Response generation** To investigate the cultural factors behind the conversations among people from different backgrounds, data that can be collected would include a conversation on a controversial topic and annotations on the speakerâĂŹs background information and the utterance aligned to those background annotations.

**Commonsense inference** To study how annotators' cultural background affects the commonsense inference, the data can be collected by writing the tail entity given the head entity and relations or identifying inferences in the existing knowledge base that are incorrect in some cultures.

**Text to text generation** To investigate perspective differences of Tweets written by different languages, Tweets regarding a certain topic and their language labels can be collected.

**Chinese sentiment analysis** I want the annotated Chinese texts.

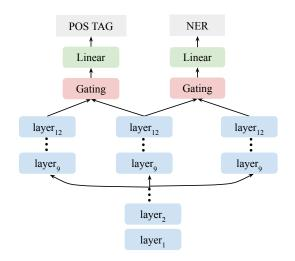


Figure 10: Model structure for multi-task active learning of the BERT base model. "layer<sub>1</sub>,...,12" correspond to encoder layers in BERT-base encoder. We adopt the same structure following Rotman and Reichart (2022).

Generally, annotators should be asked to do multiple choices for different classifications like Positive, Neutral, and Negative. They may also be asked to label a range of sentiment levels in -3, -2, -1, 0, 1, 2, 3. Other necessary information includes AnnotatorID, Language background, Education background (CS, Linguistics, Chinese Studies, High Schools, etc.), and age.

In addition, the task of annotation could be a Chinese sentence. It could also be a Chinese paragraph. These two methods may result in two results.

If the research needs to compare Chinese sentiment annotations and English sentiment annotations, it would be better to shuffle the same meaning of texts in two languages. If the same meaning of texts in two languages appears at the same time, most annotators may choose the same evaluation.

**Machine translation** I would want to have paired data for the source and target language, from a diverse range of sources to get good representations. Therefore, I want to collect translations for colloquial terms in daily dialogues.

**Commonsense reasoning QA in cultural contexts** Data could be collected in form of questions about events or actions together with a set of possible answers. Among those, one of the answers is the most plausible in the context described in the question.

**Summarization** For evaluating existing models as well as formulating new ones to summarize dialogue, data can be collected by obtaining meet-

ing transcripts paired with meeting summaries authored by participants of that meeting.

**Dialogue evaluation** Given a dialogue, annotate the level of empathy across multiple dimensions.

#### G.3 Constructed Script

*EASE* can support all answers we collect in Appendix G.2. The JSON scripts to construct these interfaces are provided in our GitHub repo.

Figure 16 provides the interface constructed for **Chinese sentiment analysis**.

Here we provide an example JSON script to render the annotation interface corresponding to Figure 16 in Code Snippet G.3 as the following:

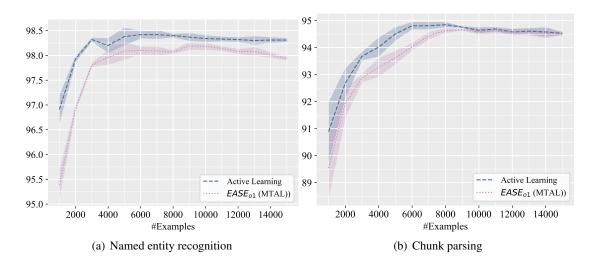


Figure 11: Validation accuracy v.s. the number of training instances for (a) named entity recognition and (b) chunk parsing for CoNLL2003 dataset.

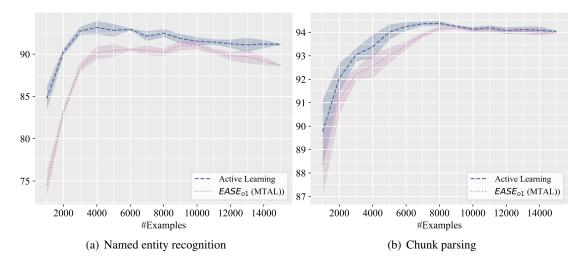


Figure 12: Validation recall v.s. the number of training instances for (a) named entity recognition and (b) chunk parsing for CoNLL2003 dataset.

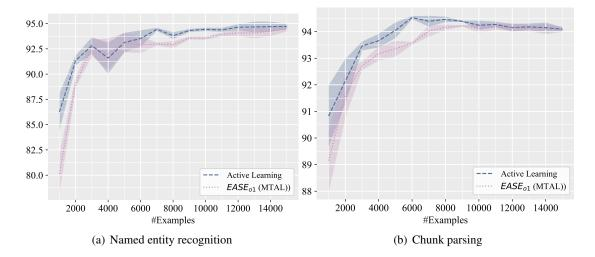


Figure 13: Validation precision v.s. the number of training instances for (a) named entity recognition and (b) chunk parsing on the CoNLL 2003 dataset.

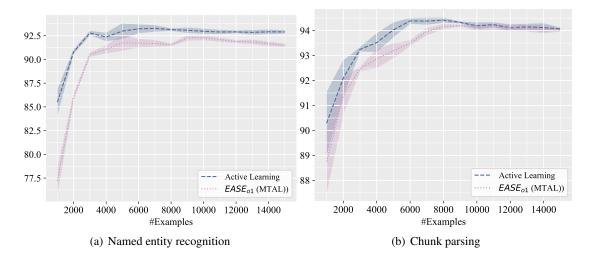


Figure 14: Validation f1 v.s. the number of training instances for (a) named entity recognition and (b) chunk parsing for CoNLL 2003 dataset.

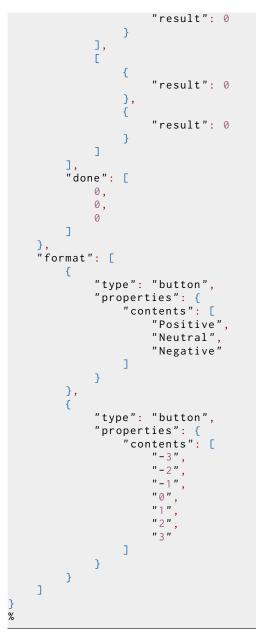
Given the sentence " 1860 Munich 3 1 0 2 3 5 3 " the entities-recognition are "B-ORG I-ORG 0 0 0 0 0 0 0 "\n\n Given the sentence " Production of cold laminates was 120,500 tonnes , 4.2 percent higher than the same month last year and 11 percent higher than in June . " the entities-recognition are " 0 "\n\n Given the sentence " Jul-18.Jul " the entities-recognition are " O "\n\n Given the sentence " 5/8 -Meluawati ( Indonesia ) beat Chan Chia Fong ( Malaysia ) 11-6 " the entities-recognition are O O B-PER O B-LOC O O B-PER I-PER I-PER O B-LOC O O "\n\n Given the sentence " The poll , taken on Sunday and Monday as the president engaged in a whistle-stop train trip to the Democratic Convention in Chicago , put Clinton at 51 percent , Dole at 36 percent and Ross Perot of the Reform Party at 8 percent . " the entities-recognition are "00000000000000000000000 B-MISC I-MISC O B-LOC O O B-PER O O O O B-PER O O 0 0 B-PER I-PER 0 0 B-ORG I-ORG 0 0 0 0 "\n\n Given the sentence " 1. Ilke Wyludda ( Germany ) 66.60 metres " the entities-recognition are " O B-PER I-PER 0 B-LOC 0 0 0 "\n\n Given the sentence " -DOCSTART- " the entities-recognition are " O "\n\n Given the sentence " Dynamo Kiev 5 Kremin Kremenchuk 0 " the entities-recognition are " B-ORG I-ORG O B-ORG I-ORG O "\n\n Given the sentence " MANCHESTER , England 1996-08-27 " the entities-recognition are " B-LOC 0 B-LOC 0 "\n\n Given the sentence " Sokol Tychy 5 Lech Poznan 3 " the entities-recognition are " B-ORG I-ORG O B-ORG I-ORG O "\n\n Given the sentence " Longyear is a town in mourning , a close-knit community that has been shattered . " the entities-recognition are

Figure 15: Sample prompt given to the language model.

Annotator				
Custom Task				
	2/5			
Source Text				
Moonlight reflects off the front of my bed. Could it actually be the frost on the grou	Moonlight reflects off the front of my bed. Could it actually be the front on the ground? I look up to view the bright moon, And look down to reminister about my hometown.			
Question 1: What is the sentiment of this paragraph?				
Positive      Neutral      Negative				
Question 2: Please level your sentiment (-3 to 3)				
0 3 0 4 0 4 0 0 1 0 2 0 3				
Previous	Submit	Next		
		Back to the		

Figure 16: Example interface constructed for **Chinese** sentiment analysis by *EASE*. For display purposes, we translate the Chinese poem into English.

```
{
    "data": {
         "source": [
              "Goose, goose, goose,You bend your neck towards the sky and sing. Your
                  white feathers float on the emerald water, Your red feet push the
                  clear waves.",
              "Moonlight reflects off the front of my bed. Could it actually be the
                  frost on the ground? I look up to view the bright moon, And look
                  down to reminisce about my hometown."
             "Green hills skirt the northern border, White waters gird the eastern
town; Here we part with each other, And you set out like a lonesome
wisp of grass, Floating across the miles, farther and farther away.
                  YouâĂŹve longed to travel like roaming clouds, But our friendship,
                  unwilling to wane as the sun is to set, Let it be here to stay. As
                  we wave each other good-bye, Our horses neigh, as if for us they
                  sigh."
         ],
         "question": [
             Ε
                   "What is the sentiment of this paragraph?",
                   "Please level your sentiment (-3 to 3)"
              ],
              Ε
                   "What is the sentiment of this paragraph?",
                  "Please level your sentiment (-3 to 3)"
              ],
              Ε
                   "What is the sentiment of this paragraph?",
                   "Please level your sentiment (-3 to 3)'
              ]
         ],
"result": [
             Ε
                  {
                       "result": 0
                  },
                  {
                       "result": 0
                  }
              ],
              Ε
                  {
                       "result": 0
                  },
                   {
```



JSON file for the requested interface of Chinese sentiment analysis. For display purposes, we translate Chinese poems into English.

# H Example of JSON file

Code Snippet H shows the JSON file that corresponds to the custom interface as follows:

```
{
    "data": {
        "source": [
            "The heat required for boiling the water and supplying the steam can be
                derived from various sources, most commonly from burning combustible
                materials with an appropriate supply of air in a closed space (
                called variously combustion chamber, firebox). In some cases the
                heat source is a nuclear reactor, geothermal energy, solar energy or
                waste heat from an internal combustion engine or industrial process
                . In the case of model or toy steam engines, the heat source can be
               an electric heating element."
            "The most useful instrument for analyzing the performance of steam
                engines is the steam engine indicator. Early versions were in use by
                 1851, but the most successful indicator was developed for the high
                speed engine inventor and manufacturer Charles Porter by Charles
                Richard and exhibited at London Exhibition in 1862. The steam engine
                indicator traces on paper the pressure in the cylinder throughout
                the cycle, which can be used to spot various problems and calculate
                developed horsepower. It was routinely used by engineers, mechanics
                and insurance inspectors. The engine indicator can also be used on
                internal combustion engines. See image of indicator diagram below (
                in Types of motor units section)."
        "question": [
            Ε
                "What is the usual source of heat for boiling water in the steam
                   engine?",
                "Aside from firebox, what is another name for the space in which
                    combustible material is burned in the engine?",
                "What is the sentiment of this paragraph?"
                "Please do the part of speech tagging on this paragraph.",
                "Translate the paragraph into Chinese."
            ],
            Г
                "What instrument is used to examine steam engine performance?",
                "What year saw the earliest recorded use of the steam engine
                    indicator?"
                "What is the sentiment of this paragraph?",
                "Please do the part of speech tagging on this paragraph.",
                "Translate the paragraph into Chinese."
            ]
        ],
"result": [
            Ε
                {
                    "result": []
                },
                {
                    "result": ""
                },
                {
                    "result": 0
                },
                {
                    "result": []
                },
                {
                    "result": ""
                }
            ],
[
                {
                    "result": []
                },
                {
                    "result": ""
                },
                    "result": 0
```

```
},
{
                             "result": []
                       },
{
                             "result": ""
                       }
                 ]
           ],
"done": [
                 0,
                 0
           ]
     },
"format": [
           {
                 "type": "selection",
                 "properties": {
                     "contents": []
                 }
           },
           {
                 "type": "textbox",
"properties": {}
           },
           {
                 "type": "button",
                 "properties": {
    "contents": [
                             "positive",
"negative",
                             "neutral"
                       ]
                 }
           },
{
                 "type": "selection",
"properties": {
"contents": [
                             "NP",
"PP",
"VP"
                       ]
                 }
           },
{
                 "type": "textbox",
"properties": {}
           }
     ]
}
```

JSON file for the customized interface