MaNtLE: Model-agnostic Natural Language Explainer

Rakesh R Menon Kerem Zaman Shashank Srivastava UNC Chapel Hill

{rrmenon, kzaman, ssrivastava}@cs.unc.edu

Abstract

Understanding the internal reasoning behind the predictions of machine learning systems is increasingly vital, given their rising adoption and acceptance. While previous approaches, such as LIME, generate algorithmic explanations by attributing importance to input features for individual examples, recent research indicates that practitioners prefer examining language explanations that explain sub-groups of examples (Lakkaraju et al., 2022). In this paper, we introduce MaNtLE, a model-agnostic natural language explainer that analyzes multiple classifier predictions and generates faithful natural language explanations of classifier rationale for structured classification tasks. MaNtLE uses multi-task training on thousands of synthetic classification tasks to generate faithful explanations. Simulated user studies indicate that, on average, MaNtLE-generated explanations are at least 11% more faithful compared to LIME and Anchors explanations across three tasks. Human evaluations demonstrate that users can better predict model behavior using explanations from MaNtLE compared to other techniques.¹

1 Introduction

The increasing adoption of black-box machine learning models across various applications (Shi et al., 2022; Dada et al., 2019) has led to a pressing need for generating human-understandable explanations of their decision-making process. While such models may yield high predictive accuracies, their underlying reasoning often remains opaque to their end users. This lack of transparency is a critical barrier to their adoption in critical domains, such as healthcare, law, and medicine.

To interpret decisions made by machine learning models, prior work has proposed multiple techniques including feature importances (LIME, Ribeiro et al. (2016)), rule lists (Anchors, Ribeiro

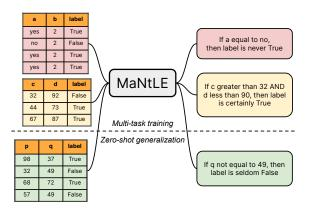


Figure 1: MaNtLE is a model-agnostic natural language explainer. Following massive multi-task learning, MaNtLE can generate explanations of decision-making rationale for new classifiers and datasets.

et al. (2018)), and model-generated explanations (Rajani et al., 2019; Narang et al., 2020). However, these explanations predict model behavior at the level of individual examples rather than subgroups, which makes it hard for designers to identify systemic problems and suggest model improvements. Recent work suggests that this shortcoming contributes to practitioners' reluctance to utilize machine learning systems for critical applications (Lakkaraju et al., 2022).

In this paper, we introduce MaNtLE, a model-agnostic natural language explainer that analyzes multiple classifier predictions and generates *faithful natural language explanations* of the classifier's reasoning for structured classification tasks, as depicted in Figure 1. The goal of MaNtLE is to explain the rationale of classifiers on real-world tasks. To develop MaNtLE, we fine-tune a T5-Large model on thousands of synthetic classification tasks, each paired with natural language explanations, in a multi-task learning setup following recent research (Wei et al., 2022; Sanh et al., 2022; Mishra et al., 2022; Menon et al., 2022). In §3.4, we discuss inference procedures to improve explanation quality and adapt the model trained on

¹Work in progress

synthetic data for real-world tasks.

We test MaNtLE explanations on real-world tasks by assessing their ability to aid explanation-guided zero-shot classifiers in the CLUES-Real benchmark (Menon et al., 2022). Our results show that MaNtLE explanations are as helpful as human-written explanations in guiding classifiers (§6.2). Next, we compare the faithfulness (Jacovi and Goldberg, 2020) and simulatability (Hase and Bansal, 2020) of explanations generated by MaNtLE, LIME, and Anchors for four classification techniques on three real-world tasks (§6.3). In budget-constrained scenarios, where the number of available examples is comparable across methods, MaNtLE explanations are 37% and 11% more faithful on average than LIME and Anchors, respectively.

In user studies (§6.4), we observe that users without strict machine learning expertise prefer explanations from MaNtLE over attribution-score-based explanations by LIME (overall preference of 3.44 vs 2.16 on a five-point Likert scale; p<0.001 ttest). Further, users can predict model behavior better using MaNtLE explanations in at least 25% more instances than LIME and Anchors for the adult dataset (Dua and Graff, 2017). Our results corroborate the findings of Lakkaraju et al. (2022) on the need for providing natural language explanations that explain subgroups of examples to help practitioners interpret ML models.

Finally, we analyze the contributions of the multitask-training dataset and model size to MaNtLE's generated explanations. Further, we show that increasing the number of examples accessible by MaNtLE can enhance explanation quality, highlighting possibilities for using the model in resource-rich settings.

In summary, our contributions are:

- We develop MaNtLE, and demonstrate its efficacy on real-world tasks by comparing (a) classification-utility of explanations with human-written explanations on the CLUES-Real benchmark, (b) faithfulness and simulatability of explanations with popular approaches.
- We show that users predict model behavior better with MaNtLE explanations compared to LIME and Anchors. Users also rate MaNtLE explanations as better in understandability, informativeness, and overall preference.
- We analyze factors contributing to MaNtLE's performance and outline opportunities for improving explanations.

2 Related Work

Explainability methods. Previous research has proposed methods for understanding model rationale, which can be broadly categorized into feature attribution and language explanation methods.

Feature attribution techniques (Kim et al., 2018; Lundberg and Lee, 2017; Sundararajan et al., 2017) provide information about how models use certain features to derive classification decisions, utilizing methods such as sparse linear regression models (Ribeiro et al., 2016, LIME) and rule lists (Ribeiro et al., 2018, Anchors). These methods have two shortcomings: (a) they explain model behavior in a local region around an example, and (b) they generate explanations by solving a search problem over a set of instances from the original training data or by generating perturbations around an example (typically, ~ 1000 examples). However, gaining access to model predictions on thousands of examples can be resource-intensive or financially unviable for large models, such as GPT-3 (Brown et al., 2020). In contrast, we introduce a method that looks at tens of examples and generates explanations without additional data or perturbations. Some recent works such as CAGE (Rajani et al., 2019) and WT5 (Narang et al., 2020) have explored natural language explanations for reasoning and rationalizing classification decisions for language understanding tasks. Like LIME and Anchors, these explanations are specific to individual examples. Crucially, the function of explanations in these works is to help improve classification performance rather than to interpret model behavior. Further, training these models requires thousands of human-written explanations for a task of interest which is often impractical. Our work is distinct from this line of research as we seek to explain model behavior rather than improving classification models, using only a few examples.

Multi-task Training of Language Models. Large language models (LLMs) pretrained on large text corpora have shown impressive performances on various tasks (Brown et al., 2020; Scao et al., 2022). Some recent works (Wei et al., 2022; Sanh et al., 2022) have explored multitask training of language models on labeled datasets paired with natural language instructions to enhance zero-shot generalization, a procedure called instruction finetuning. In contrast, MaNtle generates explanations when prompted with feature-prediction pairs.

3 MaNtLE

3.1 Problem Setup

We assume access to a set of input-prediction pairs, $\{(X_i,y_{\theta_t,i})_{i:1\to N}\}$, from a black-box classifier, θ_t , trained for a structured classification task t. Formally, we define the model (or classifier) rationale as a natural language statement that describes the feature constraints used by the classifier to predict $y_{\theta_t,1:M}$ for M inputs $X_{1:M}$ (see Figure 1). The aim of the explainer, here **MaNtle**, is to derive explanations, $e\in\mathcal{E}$, where \mathcal{E} is the set of all possible natural language explanations.

3.2 Model

We frame the task of explanation generation from input-prediction pairs as a sequence-tosequence problem. Specifically, we linearize inputprediction pairs as text and predict text explanations using our model. Framing the task as a sequence-to-sequence problem enables fine-tuning of pre-trained language models to generate language explanations. We initialize MaNtLE using T5-Large (Raffel et al., 2020) ² language model. Our input-linearization strategy converts a set of k examples into text with an additional prompt, explanation: <extra_id_0>. Figure 2 illustrates the encoding process with two examples. At the decoder side, we begin prediction from the <extra_id_0> sentinel token to match the spanprediction objective of T5.

3.3 Multi-task Training

To train MaNtLE, we use massive multi-task training following recent advancements in this area (Wei et al., 2022; Sanh et al., 2022; Mishra et al., 2022). This approach equips MaNtLE with the ability to generate explanations for any classifier without the need for additional fine-tuning. The degree of generalization achieved by the model depends

²Due to computational constraints, we do not experiment with larger models (T5-3B or T5-11B).

			Per-example Text Encoding:
yes	2	True	a equal to yes. b equal to 2. lbl equal to True.
no	2	False	a equal to no. b equal to 2. lbl equal to False.

MaNtLE Input:

example 1: a equal to yes. b equal to 2. lbl equal to True.
example 2: a equal to no. b equal to 2. lbl equal to False.
explanation: <extra_id_0>

Figure 2: **MaNtLE**'s strategy for linearizing structured data to text.

on the number and diversity of tasks used during multi-task training. However, obtaining language explanations for thousands of classifiers for training purposes is infeasible. To address this, we adopt a strategy proposed by Menon et al. (2022) and generate synthetic classification tasks programmatically, where the tasks have known natural language explanations and the examples are used to predict these explanations. To diversify the set of tasks, we generate tasks with explanations that include a variety of logical operations in addition to explanations conditioned on a single feature, e.g., 'If fruit color is red, then apple'. According to Menon et al. (2022), the synthetic tasks and explanations vary in terms of the logical operations present, including conjunctions, disjunctions, negations, and quantifiers. We refer the reader to §A.3 and Table 4 for information on the task variations/complexities. These variations are based on prior research, which explores the linguistic elements used by humans to communicate task intents through language (Chopra et al., 2019).

Additionally, we assume that users are interested in understanding the rationale behind a specific class of a classifier at any given point. Thus, we re-frame all examples as binary classification examples for MaNtlE, where the label of interest is maintained, as {label} say, and the remaining labels are re-labeled as "not {label}".

3.4 Inference Techniques

For inference, we experiment with three decoding approaches. The first is greedy decoding, where we generate the most likely explanation from MaNtLE conditioned on the input. The second approach aims to improve explanations by sampling multiple candidates and returning the explanation that most faithfully explains model behavior on the inputs (see §3.6 for the definition of faithfulness). For this, we use beam-search, with beam size 20, and generate 20 explanations from MaNtLE, following which we return the most faithful explanation. Assessing beam-search generations, we found that sequences often repeated the same feature. To diversify explanations, we develop PerFeat decoding, our third decoding approach. Here, we prompt the MaNtLE decoder with 'If {feature_name}' to generate sequences for each feature and return the most faithful explanation.

3.5 Training Details

We perform multi-task training for MaNtLE on $\sim 200 \mathrm{K}$ synthetic datasets that have five features in all tasks covering a wide range of explanation types (§3.2). We cap the maximum number of tokens to 1024 and 64 tokens, respectively, for the input and the output. This corresponds to packing between 10-12 examples in the input when generating explanations for classifier rationale. Additionally, since **MaNtLE** derives explanations by extracting patterns in examples from both classes ({label} and not {label}), we ensure that at least 10% of the input examples belong to each of the two classes. The model is trained for 2 million steps with a batch size of 4 using AdamW (Loshchilov and Hutter, 2019), a learning rate of 1e-5, and a linear decay schedule with a warmup of 50K steps.

After training, we select the best model checkpoint using the highest score (sum of all metrics in §3.6) on the validation sets of 20 randomly selected synthetic tasks from those used during training.

3.6 Evaluation Metrics

To evaluate the generated language explanations, we use BERTScore (Zhang* et al., 2020), ROUGE (Lin, 2004), and BLEU (Papineni et al., 2002). However, these metrics capture surface-level similarities between the generated explanation and a reference. In our scenario, we want to ensure that the explanations are faithful to the input and that users can simulate model behavior on new examples based on the explanation. We measure faithfulness by using the explanations to make predictions on the inputs, $X_{1:N}$, and evaluating how often the labels suggested by the explanations match with the original predictions from the classifier in question, $y_{1:N}$. Similarly, to measure simulatability, we use the explanations to make predictions on unseen examples from the task, $X'_{1:M}$, and assess their alignment with the ground-truth labels, $y'_{1:M}$. We use a semantic parser to parse explanations generated for unseen synthetic and real-world tasks.

4 Unseen Synthetic Task Results

Following training, we evaluate **MaNtLE** by generating explanations for 20 synthetic datasets from the different task complexities described in §A.3 (presence/absence of *conjunctions*, *negations*, and *quantifiers*; Table 4). These datasets were not used

during training and are therefore considered *unseen* tasks. We use greedy decoding to generate the explanations from **MaNtLE**.

Example generations in Table 1 indicate that while we train MaNtLE equally across all complexities, the generations are biased towards using quantifiers in the explanations. Consequently, surface-level metrics, such as BLEU, are highest for the generated explanations in the quantifier tasks category (see Figure 3a). The generated explanations seldom contain conjunctions leading to lower faithfulness and simulatability measures on datasets that contain conjunctive explanations in Figure 3. Further, generated explanations never have negations in the label, i.e., no 'not {label}' explanations. Hence, the faithfulness and simulatability are lower than the no-negation datasets (Figure 3; second and fourth bars in each of the four sets).

5 Explaining Datasets with MaNtLE

We investigate the efficacy of MaNtle explanations compared to human-written explanations for aiding in classifying examples from datasets in the CLUES-Real benchmark (Menon et al., 2022). Specifically, we evaluate the accuracy of LaSQuE (Ghosh et al., 2022), a recent explanation-guided classifier for the benchmark, using both explanations across three binary classification tasks from the benchmark's zero-shot evaluation set. Explanations justifying the labeling rationale for datasets in CLUES-Real were developed by individuals that were shown a few examples. Hence, this benchmark provides an ideal setting for evaluating MaNtle explanations, which are also generated based on patterns observed in a few examples.

Results in Table 2 show the the performance of LaSQuE with the best MaNtLE explanations is able to get within 7% of the performance with crowd-sourced explanations across tasks. Additionally, when optimizing for faithfulness, diversifying the pool of candidate explanations is helpful as indicated by the consistent performance improvement of PerFeat decoding over beam search.

We provide qualitative examples of generated explanations for different tasks in Table 5. While **MaNtLE** can recover some crowd-sourced explana-

³This approach is also referred to as *fidelity* in the Explainable AI literature (Jacovi and Goldberg, 2020).

⁴FLAN-T5-XL (Chung et al., 2022), an effective model at learning from instructions, underperformed LaSQuE here.

⁵In the implementation, we test the performance of the top-10 generated **MaNtLE** explanations (seeing 10 input examples) with 10 crowd-sourced explanations for each task from CLUES-Real.

Task Complexity	Ground-truth Explanations	MaNtLE Explanations
simple	If pdsu lesser than or equal to 1014, then no	If pdsu not greater than 1020, then it is certainly no
	If vpgu equal to antartica, then blicket	If vpgu equal to antartica, then it is definitely blicket
	If twqk equal to no, then it is seldom fem	If twqk equal to no, then it is seldom fem
quantifier	If bgbs not equal to 4, then it is certainly 2	If bgbs equal to 4, then it is seldom 2
	If aehw equal to no AND hxva equal to africas, then tupa.	If hxva equal to africas, then it is definitely tupa
conjunction	If kjwx greater than or equal to 18 OR bzjf greater than 1601, then it is definitely 1.	If kjwx not lesser than 19, then it is likely 1

Table 1: Explanations generated by MaNtLE for unseen synthetic tasks for different task complexities.

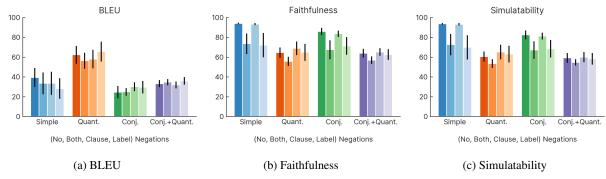


Figure 3: Results on unseen tasks of different complexities (negations, quantifiers, conjunctions). These are numbers averaged over 20 datasets per task category. Error bars indicate standard deviation.

Task	MaNtLE Decoding Strategy Accuracy		Human Explanation Accuracy	
banknote authentication	Greedy Beam PerFeat	50.6 52.0 52.4	56.4	
indian liver patient	Greedy Beam PerFeat	44.6 40.5 51.4	48.6	
tic-tac-toe endgame	Greedy Beam PerFeat	63.0 56.8 57.8	66.1	

Table 2: Simulatability of **MaNtLE** explanations as measured by LaSQuE (Ghosh et al., 2022). Accuracy measures LaSQuE's ability to predict ground-truth labels.

tions, we also observed hallucinations and a lack of numerical understanding leading to errors in explanations. We leave these errors for future studies to investigate and address.

6 Interpreting Classifiers with MaNtLE

In this section, we compare the quality of **MaNtLE** explanations to two popular explanation methods in LIME and Anchors using simulated (§6.3) and human user studies (§6.4). Before the experiments, we briefly describe the baselines (§6.1) and datasets (§6.2) that we use in our experimentation.

6.1 Baseline Explanation Methods

LIME. Ribeiro et al. (2016) approximates model behavior locally by fitting a linear model to the outputs of the black box model on perturbations sampled from a distribution around an input. The linear model output is the probability of an example belonging to the same class as the input used for constructing the explanation. The quality of LIME explanations depends on the number of perturbations sampled around an input. Typically, LIME uses 5000 perturbations to fit a good linear model and generate explanations for tabular datasets.

Anchors. Ribeiro et al. (2018) proposed a technique for building rule lists that predict model behavior with high precision, i.e., the label mentioned in the explanation matches the model prediction with a high likelihood when the rules apply. To achieve high precision, Anchors often sacrifices explanation coverage, i.e., the number of instances where the rules apply may be very limited. Anchors employs a PAC (probably approximately correct) learning approach to generate a rule list based on samples from a distribution around an input. Unlike LIME which uses input perturbations, Anchors uses training set samples of the black-box model that is close to the input for its construction.

6.2 Datasets and Models

Following previous work (Ribeiro et al., 2018), we perform experiments for three structured classification tasks. The first is the adult dataset from the UCI-ML repository (Dua and Graff, 2017), where the objective is to predict the income level of a person (more or less than \$50,000). The second dataset used is the recidivism dataset (Schmidt and Witte, 1988), where the task is to predict if a convict is likely to re-commit crimes. The third dataset is the travel-insurance dataset (Tejashvi, 2019) obtained from Kaggle, where the task is to predict if a traveler will purchase travel insurance.

In all experiments, we use five features from the available set of features for each dataset.⁶ To ensure consistency, we follow the data-processing scheme and model architectures used in Ribeiro et al. (2018). For each dataset, we train and explain four classifiers: logistic regression, decision trees, neural networks, and gradient-boosted trees.

We report the faithfulness and simulatability of explanations generated by different methods. Here, simulatability is measured as the proportion of test set examples for which the model prediction matches the label in the explanation.

6.3 Automated Evaluation

In this section, we conduct simulated user studies to compare the effectiveness of LIME, Anchors, and **MaNtLE** in generating explanations for classifiers.

Setup. For each classifier-dataset pair, we subsample 100 random subsets from the validation set, each with 10 examples and the corresponding predictions from the classifier. Next, for each subset, we generate explanations using LIME, Anchors, and the different **MaNtle** variants. For LIME and Anchors, we compute the submodular pick (SP) variant of the explanations (Ribeiro et al., 2016).

As mentioned in §6.1, LIME and Anchors need to sample examples or perturbations around the input to generate high-quality explanations. However, MaNtLE generates explanations without any additional information beyond the examples from the subset. To perform a fair evaluation, we report results for a budget-constrained setting, wherein methods can make a maximum of 15 classifier calls. This corresponds to performing 1 perturbation per example for LIME and using 5 training examples for Anchors. Budget-constrained scenarios form

a realistic setting in the current landscape where black-box classifiers, like GPT-3, are expensive to query both monetarily and computationally.

	lı		r dt		nn		xgb		
	explanation	faith	sim	faith	sim	faith	sim	faith	sim
	LIME	51.3	50.2	53.4	49.8	53.9	50.8	52.8	50.0
ų	Anchor	80.2	70.9	57.8	52.9	57.3	50.7	55.3	52.1
adu]	MaNtLE	56.3	49.2	55.8	49.2	56.2	49.6	57.1	49.3
ä	MaNtLE-BS	67.6	52.9	67.1	51.9	67.5	52.6	68.4	51.4
	MaNtLE-PF	74.3	57.4	74.4	54.6	75.1	56.5	75.0	55.9
	LIME	53.0	50.6	54.9	54.0	52.6	51.3	53.0	50.4
ins	Anchor	60.6	69.6	73.5	71.7	61.3	69.2	45.5	51.1
ᅜ	MaNtLE	58.7	61.1	56.4	63.0	57.5	60.0	55.1	52.8
avel	MaNtLE-BS	73.3	63.5	71.7	63.0	72.7	62.5	68.8	54.1
ţ	MaNtLE-PF	72.6	60.2	71.7	60.5	72.1	60.3	71.8	53.4
E	LIME	53.9	50.0	51.4	50.0	51.7	50.0	50.7	50.0
/is	Anchor	58.5	60.6	76.1	58.8	77.4	58.5	76.1	58.9
į	MaNtLE	53.9	50.6	54.3	51.9	52.4	51.4	53.9	51.7
recidivism	MaNtLE-BS	69.7	51.3	69.1	52.8	68.8	52.7	69.1	52.5
	MaNtLE-PF	70.9	51.6	69.3	51.6	69.7	51.3	69.4	51.1

Table 3: Faithfulness and simulatability when executing different explanations for three datasets. Results are averaged over 100 runs (or subsets). **Bold** numbers indicate the best explanation for a particular classifiermetric pair. BS = beam search, PF = PerFeat decoding.

Results. In Table 3, we see that LIME falls short of Anchors and MaNtLE variants on all classifier-dataset combinations, likely caused by the small number of perturbations available to LIME. Among different MaNtLE decoding strategies, the results suggest that faithfulness improves with better decoding strategies, with MaNtLE-PF having the best performance overall. Overall, we observe that across the three datasets, MaNtLE-PF is more faithful than LIME and Anchors by 37% and 11%, respectively, highlighting the utility of our approach in this budget-constrained scenario.

To address scenarios where many examples are accessible cheaply, in §7.2, we explore ways to incorporate more examples to improve the quality of MaNtLE explanations.

6.4 Human Evaluation

In user studies, we measure the ability of users to interpret explanations and predict the behavior of models trained on the adult dataset. We use the full budget LIME and Anchors explanations and the MaNtle-PerFeat explanations from the previous section. In a pilot study, we found workers had difficulty interpreting the meaning of different quantifiers. Hence, we post-process MaNtle explanations by converting quantifiers to confidence values based on previous work (Menon et al., 2022).⁷

⁶For each dataset, we use the top-5 features that maximize information between labels and examples in the training set.

⁷Fig. 13 shows examples of post-processed explanations.

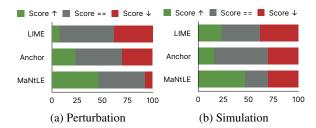


Figure 4: Percentage of instances where workers understanding of model behavior improved (green), declined (red), and did not change (gray) on reviewing different explanations for the adult dataset.

Which explanations help users predict model behavior? In Figure 4, we present the results of our study. We report the percentage of instances where the user predictions of model behavior improve, worsen, or remain the same on perturbed examples (perturbation) and test examples (simulation) after reviewing explanations, following the setup in Hase and Bansal (2020). 23 workers took part in this study conducted on Amazon Mechanical Turk and were compensated at \$12/hr.

In our results (Figure 4), we found that users can predict model behavior more accurately in 46% of cases after reviewing MaNtLE explanations, compared to 15% for LIME and 19% for Anchors. Additionally, users were less likely to make more incorrect predictions of model behavior after viewing MaNtLE explanations, with only 19% of cases, compared to 38% for LIME and 31% for Anchors. Hence, our explanations are more reliable in helping users predict model behavior.

Which explanations would general practitioners prefer? For this study, we recruited 25 participants on Prolific who are currently pursuing at least an undergraduate degree to rate explanations on a 1-5 Likert scale for understandability, informativeness, and overall preference. We chose this demographic to reflect the expected diversity of industry experts' educational backgrounds likely to use explanations to better understand their systems.

Results in Fig. 5 indicate that workers struggled to comprehend attribution scores from LIME compared to MaNtle. A paired-sample t-test for overall preference revealed significance (2.16 vs. 3.44; p-value < 0.001). In contrast, workers found Anchors informative, but their low coverage hindered their overall preference compared to MaNtle.

Notably, workers prefer MaNtLE explanations for

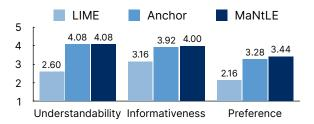


Figure 5: Preference for different explanation techniques by workers with at least undergraduate level education, as indicated by Likert ratings on a 1-5 scale.

their clarity and simplicity, citing phrases such as 'clearly defines information' and 'uses more layman terms'. Nevertheless, some expressed concerns that the explanations were 'not descriptive enough', '...semi-specific when compared to LIME'. This suggests that explanations clarifying how each feature affects the classifier's decision-making process could improve user understanding and satisfaction.

7 Analysis

In this section, we analyze MaNtLE based on two key aspects: (a) factors affecting the strong generalization of MaNtLE, and (b) stability of MaNtLE when the number of input examples is varied.

7.1 How does scale affect the performance of MaNtLE?

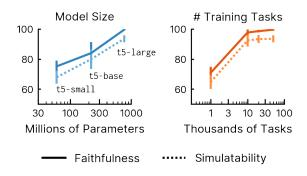


Figure 6: Faithfulness and simulatability performance of MaNtLE on held-out tasks with increase in the scale of model size (left) and dataset size (right). Error bars indicate standard deviation.

Here, we evaluate MaNtLE's performance by scaling model parameters and training tasks. To accomplish this, we create a synthetic benchmark consisting of 50K datasets, each with ground-truth explanations using conjunctions, which are challenging for MaNtLE to learn. For evaluation, 20 datasets from the benchmark were held-out and we measure the faithfulness and simulatability of

⁸Fig. 12 shows how we define the scale for each property.

explanations generated by fine-tuned models on these datasets. We fine-tune a T5-Large model using nearly all 50K datasets for model scale experiments, and vary tasks between 1K to 50K for task scale experiments.

To study the effect of model scale, we fine-tune different variants of T5, ranging from T5-Small to T5-Large. In Figure 6 (left), we see that increasing the scale of models from T5-Small to T5-Large significantly improves the faithfulness and simulatability of generated explanations. Further, increasing the number of training tasks improves both metrics, as shown in Figure 6 (right). Notably, fine-tuning a T5-Large model on smaller number of tasks (1K) leads to poorer performance than a T5-Small model fine-tuned on larger number of tasks (50K), even when trained with the same hyperparameters for the same duration. Taken together, expanding datasets and increasing model sizes further could improve MaNtLE's performance.

7.2 Can MaNtLE take advantage of more examples?

The maximum number of tokens allowed in the T5 encoder limits the input capacity of MaNtLE. This restricts MaNtLE when a large number of examples are available for the classifier being explained.

To address this challenge, we propose a technique that enables MaNtLE-Beam and MaNtLE-PF to handle more input examples. The method involves dividing a set of N examples into eight subsets of 10 examples each, using them to generate explanations, and selecting the explanation with the highest "simulatability" score among all N examples as the best explanation. Finally, we report the faithfulness and simulatability of our explanations using this approach to explain logistic regression and decision tree classifiers for the adult dataset.

In Figure 7, we see that the proposed procedure improves the faithfulness and simulatability measures of MaNtLE-PF. We also find that MaNtLE-PF performance is comparable the full-budget submodular pick variant of LIME, indicating that our approach allows MaNtLE to match LIME in explanation quality when provided access to a large number of examples. The procedure, however, does not improve the metrics for MaNtLE-Beam which implies that the diversity of generated explanations is essential. Incorporating more than eight subsets could further improve the performance of MaNtLE-PF. We leave this for future work to explore.

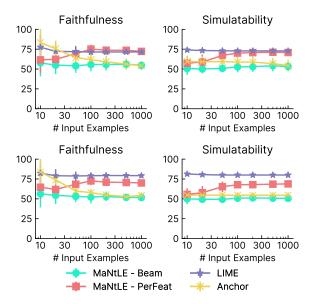


Figure 7: Increasing number of input examples improves simulatability and faithfulness of MaNtLE-PF explanations. While the simulatability of LIME, Anchor, and MaNtLE remain constant with an increase in the number of input examples, explanations from MaNtLE-PF improve simulatability and faithfulness. Here, we compute metrics over 100 runs for two classifiers (logistic regression – top row, decision tree – bottom row) trained on the adult dataset. LIME and Anchors shown here are full-budget submodular pick variants. Error bars show standard deviation.

8 Conclusion

In this work, we introduce MaNtLE, a modelagnostic natural language explainer, that generates faithful explanations for structured classifiers. We use recent insights in massive multi-task training to train models that can generate classifier rationale. As MaNtLE can explain classifiers simply by inspecting predictions made by classifiers, it can be used in a model-agnostic fashion similar to popular explanation methods like LIME and Anchors. In simulation studies and human evaluations, we show that MaNtLE explanations are more faithful than LIME and comparable in faithfulness to Anchors on multiple datasets. Our work suggests the potential for natural language interfaces to enhance end-user trust and promote the safe usage of ML models in critical tasks by providing explanations of the classifier decision-making process. Future work can look to extend our work to develop "patches" (Murty et al., 2022) for improving classifiers, refining decoding techniques for more faithful explanations, and integrating more complex reasoning patterns in generated explanations.

9 Limitations

Our method is exclusively designed to explain classifiers operating on structured datasets. Utilizing **MaNtLE** for other input types, such as raw text and images, is out of the scope of this work.

Moreover, as we have pointed out in our experiments, being a neural text generation model, **MaNtLE** suffers from hallucinations and lacks numerical understanding, as a result of which some generated explanations may be incorrect.

Further, the number of examples that can be packed into the encoder of the MaNtLE is limited to 1024 tokens (limit of T5 encoder). While our work mentions additional strategies to circumvent this issue, future work could look into additional methods for packing more examples into the input to improve the faithfulness and simulatability of generated explanations.

Additionally, the kind of logic that can be represented by the outputs of MaNtLE is likely limited to the ones seen during training. Hence, we may never observe explanations with nested conjunctions. Future work can identify solutions to incorporate more complex reasoning in explanations. Integrating such reasoning without training MaNtLE from scratch is also an interesting future direction.

References

Tom Brown, Benjamin Mann, Nick Ryder, Melanie Subbiah, Jared D Kaplan, Prafulla Dhariwal, Arvind Neelakantan, Pranav Shyam, Girish Sastry, Amanda Askell, Sandhini Agarwal, Ariel Herbert-Voss, Gretchen Krueger, Tom Henighan, Rewon Child, Aditya Ramesh, Daniel Ziegler, Jeffrey Wu, Clemens Winter, Chris Hesse, Mark Chen, Eric Sigler, Mateusz Litwin, Scott Gray, Benjamin Chess, Jack Clark, Christopher Berner, Sam McCandlish, Alec Radford, Ilya Sutskever, and Dario Amodei. 2020. Language models are few-shot learners. In Advances in Neural Information Processing Systems, volume 33, pages 1877–1901. Curran Associates, Inc.

Sahil Chopra, Michael Henry Tessler, and Noah D. Goodman. 2019. The first crank of the cultural ratchet: Learning and transmitting concepts through language. In *CogSci*.

Hyung Won Chung, Le Hou, Shayne Longpre, Barret Zoph, Yi Tay, William Fedus, Eric Li, Xuezhi Wang, Mostafa Dehghani, Siddhartha Brahma, Albert Webson, Shixiang Shane Gu, Zhuyun Dai, Mirac Suzgun, Xinyun Chen, Aakanksha Chowdhery, Sharan Narang, Gaurav Mishra, Adams Yu, Vincent Zhao, Yanping Huang, Andrew Dai, Hongkun Yu, Slav

Petrov, Ed H. Chi, Jeff Dean, Jacob Devlin, Adam Roberts, Denny Zhou, Quoc V. Le, and Jason Wei. 2022. Scaling instruction-finetuned language models.

Emmanuel Gbenga Dada, Joseph Stephen Bassi, Haruna Chiroma, Shafi'i Muhammad Abdulhamid, Adebayo Olusola Adetunmbi, and Opeyemi Emmanuel Ajibuwa. 2019. Machine learning for email spam filtering: review, approaches and open research problems. *Heliyon*, 5(6):e01802.

Dheeru Dua and Casey Graff. 2017. UCI machine learning repository.

Sayan Ghosh, Rakesh R Menon, and Shashank Srivastava. 2022. Lasque: Improved zero-shot classification from explanations through quantifier modeling and curriculum learning. *ArXiv*, abs/2212.09104.

Peter Hase and Mohit Bansal. 2020. Evaluating explainable AI: Which algorithmic explanations help users predict model behavior? In *Proceedings of the 58th Annual Meeting of the Association for Computational Linguistics*, pages 5540–5552, Online. Association for Computational Linguistics.

Or Honovich, Uri Shaham, Samuel R Bowman, and Omer Levy. 2022. Instruction induction: From few examples to natural language task descriptions. *arXiv preprint arXiv:2205.10782*.

Alon Jacovi and Yoav Goldberg. 2020. Towards faithfully interpretable NLP systems: How should we define and evaluate faithfulness? In *Proceedings of the 58th Annual Meeting of the Association for Computational Linguistics*, pages 4198–4205, Online. Association for Computational Linguistics.

Been Kim, Martin Wattenberg, Justin Gilmer, Carrie Cai, James Wexler, Fernanda Viegas, and Rory sayres. 2018. Interpretability beyond feature attribution: Quantitative testing with concept activation vectors (TCAV). In *Proceedings of the 35th International Conference on Machine Learning*, volume 80 of *Proceedings of Machine Learning Research*, pages 2668–2677. PMLR.

Himabindu Lakkaraju, Dylan Slack, Yuxin Chen, Chenhao Tan, and Sameer Singh. 2022. Rethinking Explainability as a Dialogue: A Practitioner's Perspective. *arXiv preprint arXiv:2202.01875*.

Chin-Yew Lin. 2004. ROUGE: A package for automatic evaluation of summaries. In *Text Summarization Branches Out*, pages 74–81, Barcelona, Spain. Association for Computational Linguistics.

Ilya Loshchilov and Frank Hutter. 2019. Decoupled weight decay regularization. In *International Conference on Learning Representations*.

Scott M Lundberg and Su-In Lee. 2017. A Unified Approach to Interpreting Model Predictions. In *Advances in Neural Information Processing Systems*, volume 30. Curran Associates, Inc.

- Rakesh R. Menon, Sayan Ghosh, and Shashank Srivastava. 2022. CLUES: A benchmark for learning classifiers using natural language explanations. In *Proceedings of the 60th Annual Meeting of the Association for Computational Linguistics (Volume 1: Long Papers)*, pages 6523–6546, Dublin, Ireland. Association for Computational Linguistics.
- Swaroop Mishra, Daniel Khashabi, Chitta Baral, and Hannaneh Hajishirzi. 2022. Cross-task generalization via natural language crowdsourcing instructions. In *Proceedings of the 60th Annual Meeting of the Association for Computational Linguistics (Volume 1: Long Papers)*, pages 3470–3487, Dublin, Ireland. Association for Computational Linguistics.
- Shikhar Murty, Christopher Manning, Scott Lundberg, and Marco Tulio Ribeiro. 2022. Fixing model bugs with natural language patches. In *Proceedings of the 2022 Conference on Empirical Methods in Natural Language Processing*, pages 11600–11613, Abu Dhabi, United Arab Emirates. Association for Computational Linguistics.
- Sharan Narang, Colin Raffel, Katherine Lee, Adam Roberts, Noah Fiedel, and Karishma Malkan. 2020. Wt5?! training text-to-text models to explain their predictions. *arXiv* preprint arXiv:2004.14546.
- Kishore Papineni, Salim Roukos, Todd Ward, and Wei-Jing Zhu. 2002. Bleu: A method for automatic evaluation of machine translation. In *Proceedings of the* 40th Annual Meeting on Association for Computational Linguistics, ACL '02, page 311–318, USA. Association for Computational Linguistics.
- Adam Paszke, Sam Gross, Francisco Massa, Adam Lerer, James Bradbury, Gregory Chanan, Trevor Killeen, Zeming Lin, Natalia Gimelshein, Luca Antiga, Alban Desmaison, Andreas Kopf, Edward Yang, Zachary DeVito, Martin Raison, Alykhan Tejani, Sasank Chilamkurthy, Benoit Steiner, Lu Fang, Junjie Bai, and Soumith Chintala. 2019. Pytorch: An imperative style, high-performance deep learning library. In H. Wallach, H. Larochelle, A. Beygelzimer, F. d'Alché-Buc, E. Fox, and R. Garnett, editors, *Advances in Neural Information Processing Systems 32*, pages 8024–8035. Curran Associates, Inc.
- Colin Raffel, Noam Shazeer, Adam Roberts, Katherine Lee, Sharan Narang, Michael Matena, Yanqi Zhou, Wei Li, Peter J Liu, et al. 2020. Exploring the limits of transfer learning with a unified text-to-text transformer. *J. Mach. Learn. Res.*, 21(140):1–67.
- Nazneen Fatema Rajani, Bryan McCann, Caiming Xiong, and Richard Socher. 2019. Explain yourself! leveraging language models for commonsense reasoning. In *Proceedings of the 57th Annual Meeting of the Association for Computational Linguistics*, pages 4932–4942, Florence, Italy. Association for Computational Linguistics.

- Marco Tulio Ribeiro, Sameer Singh, and Carlos Guestrin. 2016. "Why Should I Trust You?" Explaining the Predictions of Any Classifier. In *Proceedings of the 22nd ACM SIGKDD international conference on knowledge discovery and data mining*, pages 1135–1144.
- Marco Tulio Ribeiro, Sameer Singh, and Carlos Guestrin. 2018. Anchors: High-precision model-agnostic explanations. In *Proceedings of the AAAI conference on artificial intelligence*, volume 32.
- Victor Sanh, Albert Webson, Colin Raffel, Stephen Bach, Lintang Sutawika, Zaid Alyafeai, Antoine Chaffin, Arnaud Stiegler, Arun Raja, Manan Dey, M Saiful Bari, Canwen Xu, Urmish Thakker, Shanya Sharma, Eliza Szczechla, Taewoon Kim, Gunjan Chhablani, Nihal Nayak, Debajyoti Datta, Jonathan Chang, Mike Tian-Jian Jiang, Han Wang, Matteo Manica, Sheng Shen, Zheng Xin Yong, Harshit Pandey, Rachel Bawden, Thomas Wang, Trishala Neeraj, Jos Rozen, Abheesht Sharma, Andrea Santilli, Thibault Fevry, Jason Alan Fries, Ryan Teehan, Teven Le Scao, Stella Biderman, Leo Gao, Thomas Wolf, and Alexander M Rush. 2022. Multitask prompted training enables zero-shot task generalization. In International Conference on Learning Representations.
- Teven Le Scao, Angela Fan, Christopher Akiki, Ellie Pavlick, Suzana Ilić, Daniel Hesslow, Roman Castagné, Alexandra Sasha Luccioni, François Yvon, Matthias Gallé, et al. 2022. Bloom: A 176b-parameter open-access multilingual language model. arXiv preprint arXiv:2211.05100.
- Peter Schmidt and Ann D Witte. 1988. *Predicting recidivism in north carolina, 1978 and 1980*. Interuniversity Consortium for Political and Social Research.
- Si Shi, Rita Tse, Wuman Luo, Stefano D'Addona, and Giovanni Pau. 2022. Machine learning-driven credit risk: a systemic review. *Neural Computing and Applications*, 34(17):14327–14339.
- Chandan Singh, John X Morris, Jyoti Aneja, Alexander M Rush, and Jianfeng Gao. 2022. Explaining patterns in data with language models via interpretable autoprompting. *arXiv preprint arXiv:2210.01848*.
- Shashank Srivastava, Igor Labutov, and Tom Mitchell. 2018. Zero-shot learning of classifiers from natural language quantification. In *Proceedings of the 56th Annual Meeting of the Association for Computational Linguistics (Volume 1: Long Papers)*, pages 306–316, Melbourne, Australia. Association for Computational Linguistics.
- Mukund Sundararajan, Ankur Taly, and Qiqi Yan. 2017. Axiomatic attribution for deep networks. In *Proceedings of the 34th International Conference on Machine Learning*, volume 70 of *Proceedings of Machine Learning Research*, pages 3319–3328. PMLR.

Tejashvi. 2019. Travel insurance prediction data.

Jason Wei, Maarten Bosma, Vincent Zhao, Kelvin Guu, Adams Wei Yu, Brian Lester, Nan Du, Andrew M. Dai, and Quoc V Le. 2022. Finetuned language models are zero-shot learners. In *International Conference on Learning Representations*.

Thomas Wolf, Lysandre Debut, Victor Sanh, Julien Chaumond, Clement Delangue, Anthony Moi, Pierric Cistac, Tim Rault, Remi Louf, Morgan Funtowicz, Joe Davison, Sam Shleifer, Patrick von Platen, Clara Ma, Yacine Jernite, Julien Plu, Canwen Xu, Teven Le Scao, Sylvain Gugger, Mariama Drame, Quentin Lhoest, and Alexander Rush. 2020. Transformers: State-of-the-art natural language processing. In Proceedings of the 2020 Conference on Empirical Methods in Natural Language Processing: System Demonstrations, pages 38–45, Online. Association for Computational Linguistics.

Tianyi Zhang*, Varsha Kishore*, Felix Wu*, Kilian Q. Weinberger, and Yoav Artzi. 2020. Bertscore: Evaluating text generation with bert. In *International Conference on Learning Representations*.

A Experiment Details

Here we provide implementation details such as hyperparameters, hardware and software used for developing MaNtLE and running our experiments.

A.1 Libraries

We use the HuggingFace library (Wolf et al., 2020) for all the transformer-based models. For T5 models, we experiment with t5-small, t5-base, and t5-large⁹ across the main experiments and analyses. Our main experiment results are based on the t5-large model. Pre-trained checkpoints for these models are publicly available on the HuggingFace library. All models are coded in PyTorch 1.13.1 (Paszke et al., 2019).

A.2 Pre-training Hyperparameters

We used the t5-large model and trained it using the AdamW (Loshchilov and Hutter, 2019) optimizer with a learning rate of 1e-5 and weight decay of 1e-2 for 2,000,000 steps using the standard language modeling objective. Each gradient step is computed over a batch of 4 samples with no gradient accumulation steps. The maximum length of the input is clipped to 1024 tokens, which roughly corresponds to 10-12 input-prediction pairs being encoded in each sample, while we limit the decoder to generating 64 tokens since that was sufficient to generate the longest explanations from our

training set. We chose the best checkpoint based on the performance over generation metrics as well as faithfulness and simulatability on 20 held-out validation tasks.

The model was fine-tuned using full precision on a single NVIDIA A100-PCIE-40GB GPU, 400GB RAM, and 40 CPU cores for ~ 25 days.

A.3 Pre-training Datasets

Pre-training was performed using programmatically generated datasets whose explanations followed the if-then structure following Menon et al. (2022). We also utilize the different complexities described in this prior work, which enabled our model to perform diverse types of reasoning. Overall, there were 24 different complexities that varied by: (a) the presence of quantifiers in explanations, (b) the presence of conjunctions in explanations, and (c) the presence of negations in explanations. The quantifiers we adopt in this work, along with their values, follow from prior work in Srivastava et al. (2018). For conjunctions, we can have tasks with explanations that have nested conjunctions (AND-OR / OR-AND explanations) or simple conjunctions (AND / OR). For negations, there are more subdivisions based on the positioning of the negation. For example, if we have an explanation of the form, 'If a equal to 1 then yes', then a clause negation corresponds to an explanation of the form 'If a not equal to 1, then yes', and a label negation corresponds to 'If a equal to 1, then not yes'. Hence, the presence of negations can vary by no negations, only clause negations, only label negations, and negations in clause+label. Overall, we have 2 (quantifier) \times 3 (conjunctions) \times 4 (negations) = 24 different complexities. We use $\sim 8,000$ tasks per complexity for training, which leads to the massive pre-training dataset of $\sim 200,000$ tasks. Table 4 concisely lists the template used for different task complexities.

A.4 Real-world Task Explanation Generation

Owing to the pre-training procedure of MaNtLE, which involved feature names as single-word low-ercase strings, it is essential that input to MaNtLE for real-world tasks is formatted in a similar fashion. Therefore, we transform all feature names from real-world tasks into a format that can be processed by MaNtLE, accomplished by eliminating spaces and converting all characters in the feature names to lowercase. To ensure that the generated explanations are understandable to humans, we perform

⁹https://huggingface.co/t5-large

Task Complexity	Template	Example Explanations
simple	If {cond}, then {label}	If pdsu lesser than or equal to 1014, then no
conjunction	If {cond1} AND/OR {cond1}, then {label}	If aehw equal to no AND hxva equal to africas, then tupa
clause negation	If {feat_name} not equal to {feat_value}, then {label}	If bgbs not equal to 4, then 2
label negation	If {cond(s)}, then not {label}	If aehw equal to yes, then not tupa.
clause+label negation	If {feat_name} not equal to {feat_value}, then not {label}	If szoj not equal to 3, then not 5
quantifier	If {cond}, then it is {quantifier} {label}	If twqk equal to no, then it is seldom fem

Table 4: Templates and example explanations for different task complexities in the synthetic training benchmark. For brevity, we omit mentions of combinations of complexities, e.g., conjunction + quantifier.

a post-processing step to convert these lowercase feature names back into their original format. This process is crucial for achieving accurate explanations using MaNtLE.

A.5 Model and Dataset Scale Analysis

For the model-scale analysis, we fine-tune from a t5-large checkpoint using the conjunction datasets. These models were trained using similar hyperparameters as that from pre-training. However, since the datasets only come from a single complexity, namely conjunctions, these models were trained for 200, 000 steps.

B Extended Related Work

Instruction Generation by Large Language Models. While LLMs can perform many tasks when prompted with instructions or a few examples, their underlying reasoning remains opaque to users. Some recent works (Honovich et al., 2022; Singh et al., 2022) explore techniques to prompt LLMs to generate instructions based on a few examples from synthetic and real-world datasets. While our training procedure learns to generate explanations for datasets akin to these prior works, our primary objective is to explain classifiers to understand their classification rationale rather than datasets.

C OOD Synthetic Task Results

In §4, we evaluated MaNtLE explanations on a set of 20 unseen tasks from the synthetic benchmark. The results of this evaluation, presented in Figure 8, include MaNtLE's performance on the full range of generation metrics, as well as measures of faithfulness and simulatability. As noted previously in §4, the performance metrics for generation, such as BERT-Score, ROUGE-*, and BLEU, have revealed that MaNtLE explanations exhibit a closer alignment to the ground-truth explanations when the latter includes quantifiers. This phenomenon can be attributed to a bias that MaNtLE acquires towards generating quantifiers towards the end of

the training process, as observed in Table 1. However, our analysis of faithfulness and simulatability scores revealed that **MaNtle** explanations were most effective on the simplest datasets that lacked complexities such as negations, quantifiers, or conjunctions, in line with our expectations.

D Extended Analysis

D.1 Can MaNtLE take advantage of more examples?

Extending on the results from §7.2, which presented the performance of logistic regression and decision tree models trained on the adult dataset, we further investigate the performance of neural network and xgboost classifiers in this section. In addition, we evaluate the precision and coverage of the explanations on the simulation set (i.e., the test set). Consistent with our findings in §7.2, increasing the number of examples used by MaNtle consistently improves the precision of the explanations, leading to improved overall performance (Figure 9).

D.2 Can MaNtLE handle tasks with more features?

In this experiment, we evaluate the ability of MaNtLE, and the PerFeat decoding variant of MaNtLE, to generate explanations for logistic regression and decision tree classifiers as we increase the number of features from 5 to 11 for the adult dataset. As in the prior sections, we measure the faithfulness and simulatability metrics.

In §6, we experimented with exactly five features for all datasets. However, in real-world situations, classifiers may operate over more than five features, which is why this evaluation is essential.

The results in Figure 10 suggest that the faithfulness of generated explanations is invariant to the number of input features used by a classifier that we seek to explain. However, while MaNtLE-PF generates more faithful explanations than MaNtLE, this advantage does not translate to improved simulatability as the number of features increases.

Task Explanations from CLUES-Real		Mantle-PF Explanations		
	Below 3.80 skewness leads to the original.	If skewness lesser than or equal to 3.049, then it is occasionally Fake.		
banknote-authentication	Kurtosis is high value so it is original.	If kurtosis lesser than or equal to 0.995, then it is often Fake If kurtosis lesser than 9600, then it is frequently Fake ×		
indian-liver-patient	The SGPT Low percentage so the liver patient was no	If SGPT lesser than or equal to 39, then patient is generally No		
Indian liver patient	Age group above 40 ensures liver patient	If age lesser than or equal to 39, then patient is generally No		
tic-tac-toe-endgame	Without b categories in middle middle square comes under the Positive group.	If middle-middle-square equal to x, then Game over is sometimes positive		

Table 5: Explanations generated by MaNtLE for CLUES-Real datasets.

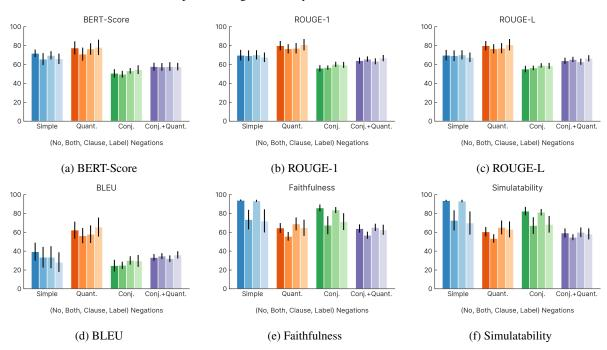


Figure 8: Results on OOD tasks of different complexities (negations, quantifiers, conjunctions). These are numbers averaged over 20 datasets per task category. BERT-Score, ROUGE, and BLEU scores are the highest for Quantifier datasets since our model is more adept at generating content that contains single attribute explanations with quantifiers and negations.

E Human Evaluation

In this section, we expound on some nuances of our human evaluation and also provide templates as well as numeric results for the accuracies of people on solving the adult task using the different explanations.

Firstly, during a pilot study, we identified that workers generally had a hard time interpreting the meanings of different quantifiers and what confidence values to map such accuracies towards while making predictions on new examples. As a result, following the confidence values in Srivastava et al. (2018), we reverse map the quantifiers in MaNtle explanations to confidence values and present them to the turkers. An example of the conversion is 'if Education not equal to Dropout, then Income is certainly >50K' to '95% of the time, the Income is >50K if Education not equal to Dropout'. Secondly,

we also noticed that workers had a preference for explanations that were of high confidence and often rated explanations as poor purely on the grounds that it wasn't of high confidence. Since comparison between baselines and MaNtLE would not be fair in such scenarios, we restrict human evaluations to settings where MaNtLE explanations are at least 85% confident of their explanations (where confidence is measured by the quantifier used in the generated explanation). During experiments, we ask workers to simulate classification performance for the different classifiers used in our simulation experiments.

The templates used in our experiments can be found in Figure 11 (for perturbation and simulation experiments) and Figure 12 (for explanation preference experiments). Examples of how the three explanations were presented to workers can be found in Figure 13.

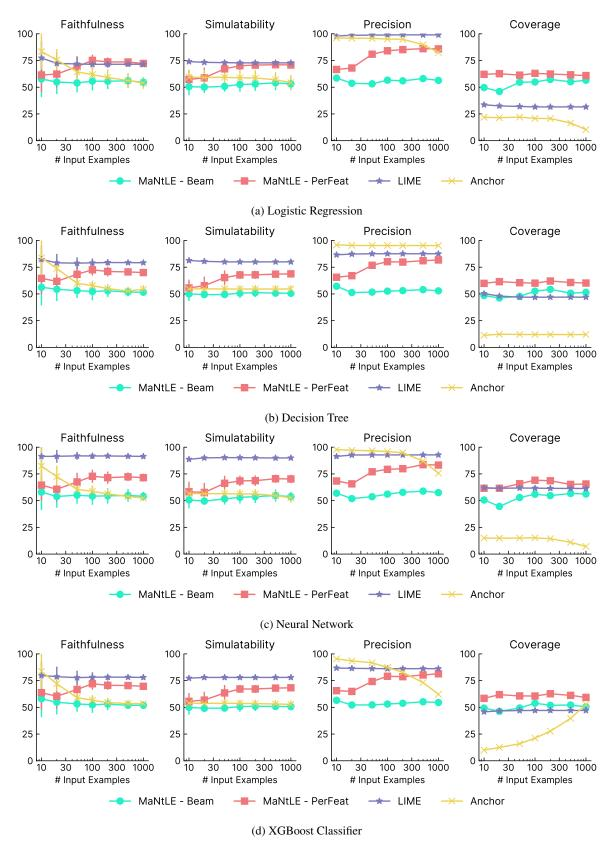


Figure 9: Increasing number of input examples improves simulatability and faithfulness of MaNtLE-PF explanations. Here, we show the results by increasing the number of input examples between 10 and 1000 for different classifiers trained on the Adult dataset. While the simultability of LIME, Anchor, and MaNtLE remain constant with an increase in the number of input examples, explanations from MaNtLE-PF improve simulatability and faithfulness.

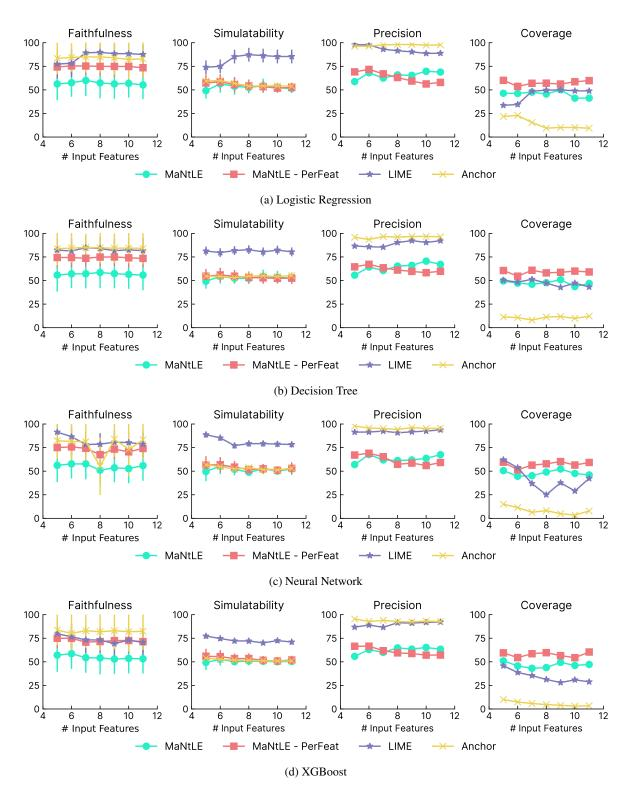


Figure 10: **Faithfulness of MaNtLE-PF explanations is largely independent of the number of input features across models**. Here, we compute metrics over 100 runs for the Adult dataset. The simulatability of explanations decreases with an increase in the number of features, as would be naturally expected.

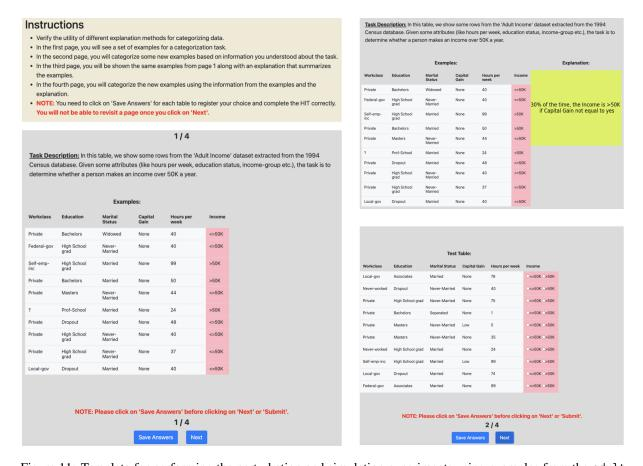


Figure 11: Template for performing the perturbation and simulation experiments using examples from the adult dataset.

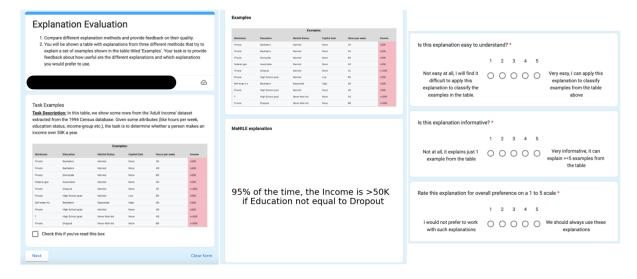


Figure 12: Template for performing the subjective evaluation of different explanations on a 1-5 Likert scale for understandability, informativeness, and overall preference.

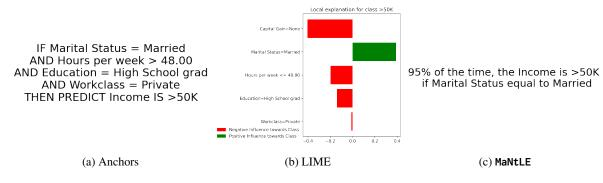


Figure 13: Presentation format of explanations used in human evaluation experiments.

Additionally, we present the classification accuracy (averaged over workers) during the pre-explanation and post-explanation phase of the per-turbation and simulation experiments described in §6.4. It is worth noting that individual workers may have varying degrees of pre-explanation accuracy, thereby making a direct comparison of raw accuracies between explanation methods unfeasible. However, our primary objective is to investigate whether explanations improve the workers' classification ability. Therefore, we depict the percentage of instances where the explanations led to improved classification performance in Figure 4.¹⁰

Experiment	Exp. Method	Pre-Exp. Accuracy	Post-Exp. Accuracy	
Perturbation	LIME	71.5	67.7 (\psi)	
	Anchors	63.1	55.4 (\psi)	
	MaNtLE	53.8	60.8 (\psi)	
Simulation	LIME	60.0	56.9 (\psi)	
	Anchors	67.7	63.8 (\psi)	
	MaNtLE	66.1	67.7 (\psi)	

Table 6: Average classification accuracies of workers on perturbation and simulation experiments for the adult dataset in the pre-explanation and post-explanation phases. Overall, 23 workers took part in this study. Exp.= explanation

¹⁰When we mention the classification performance of human workers, we refer to the number of times they can predict the same label as the classifier, whose examples and explanations they see during the learning phase.