FIT: Far-reaching Interleaved Transformers

Ting Chen[†] Google Deepmind Lala Li Google Deepmind

Abstract

We present FIT: a transformer-based architecture with efficient self-attention and adaptive computation. Unlike original transformers, which operate on a single sequence of data tokens, we divide the data tokens into groups, with each group being a shorter sequence of tokens. We employ two types of transformer layers: local layers operate on data tokens within each group, while global layers operate on a smaller set of introduced latent tokens. These layers, comprising the same set of self-attention and feed-forward layers as standard transformers, are interleaved, and cross-attention is used to facilitate information exchange between data and latent tokens within the same group. The attention complexity is $O(n^2)$ locally within each group of size n, but can reach $O(L^{\frac{4}{3}})$ globally for sequence length of L. The efficiency can be further enhanced by relying more on global layers that perform adaptive computation using a smaller set of latent tokens. FIT is a versatile architecture and can function as an encoder, diffusion decoder, or autoregressive decoder. We provide initial evidence demonstrating its effectiveness in high-resolution image understanding and generation tasks. Notably, FIT exhibits potential in performing end-to-end training on gigabit-scale data, such as 6400×6400 images, or 160K tokens (after patch tokenization), within a memory capacity of 16GB, without requiring specific optimizations or model parallelism.

1 Introduction

Transformer [46] is a neural network architecture designed to operate on a set of data tokens, such as text tokens [38] or image patch tokens [17]. It employs self-attention mechanism that enables *all-to-all* information exchange among the tokens, resulting in an $O(L^2)$ complexity. Although transformers have demonstrated success in various domains, their quadratic complexity poses limitations when dealing with longer sequences. Efforts have been made to address this challenge, but the full quadratic attention mechanism remains the most effective and commonly used, particularly for shorter sequences.

To leverage quadratic attention for long sequences, we draw inspiration from how natural data can be organized into groups. For instance, text tokens in a book can be grouped into chapters, while patch tokens in an image can be organized into blocks or windows. Within each group, we can employ a high-bandwidth communication channel utilizing quadratic attention, while across groups, a lower-bandwidth channel with meaningful compression may suffice. This approach of dividing data tokens into groups or segments has been successfully applied in several existing works [50, 47, 21, 35, 34]. However, the mechanism for coordinating local (intra-group) and global (inter-group) information processing remains under-explored.

In this work, we carefully design a mechanism that coordinates local and global processing efficiently. This is achieved by first introducing a small set of latent tokens [30, 28] for each group. We further interleave two type of transformer layers, one for processing data tokens with local/window attention

[†]Correspondence to: iamtingchen@google.com

¹Code at https://github.com/google-research/pix2seq

and the other for processing latent tokens with global attention. Cross-attention is used to route information between the data tokens and latent tokens within the same group. A single forward pass of the network involves iterative updates of both data tokens and latent tokens, ensuring local and global information to be sufficiently integrated.

We evaluate the proposed architecture on high-resolution image understanding (as image encoder) and generation (as diffusion decoder and autoregressive decoder), and provide initial evidences that the proposed architecture can serves as an efficient and effective extension of transformers for processing and generating long sequences.

2 Background and related work

The primary sources of computational complexity in transformers arise from self-attention, which has a complexity of $O(L^2d)$, and the feed-forward network (FFN) with a complexity of $O(Ld^2)$. It is important to be aware of the typical scale of L (sequence length) and d (embedding dimension) that we may encounter. With the recent surge of large models, d can vary from 1024 to 18432 [3, 13]. Longer contexts are often desired, leading to L ranging from a few hundred to millions or even higher. In cases where d and L are of comparable magnitudes, such as d = 4096 and L = 2048, approximations applied to the original quadratic attention may yield negligible gains as they usually shift the computational burden from $O(L^2d)$ to $O(Ld^2)$. Furthermore, optimized implementations of self-attention, such as FlashAttention [16], can improve efficiency and eliminate the need for $O(L^2)$ memory. Therefore, the full quadratic attention remains the most effective and efficient operation when dealing with relatively short sequences (e.g., in the order of hundreds, or thousands).

Considering the efficacy of full attention for shorter sequences and our objective of developing a single architecture capable of handling sequences of varying lengths, we will focus on reviewing techniques that integrate global attention into architectures with local quadratic attentions (such as window attention). One simple approach is to leverage global attention for only a few transformer layers. Although this primarily reduces the constant factor in terms of computational complexity, it has demonstrated practical effectiveness in certain applications [3, 34]. Another approach is to employ techniques such as shifted window [35] or convolution [51] to propagate information across groups, with a disadvantage that it only affects adjacent groups at a time. A more general approach involves the use of sparse/axial attention [11, 24], mixed or learned attention patterns [50, 52, 32, 41, 40]. These methods allow for more flexible attention patterns, but may involve sparse operations that are not always accelerator-friendly. Another family of methods [14, 39, 4, 27] incorporates recurrent mechanisms to connect transformers on local windows. However, similar to RNNs, these methods often require truncation due to reduced parallelism, which limits the sequence length during training. Lastly, a recent approach [26] incorporates linear attention [31, 48, 12] to bridge the information gap between local windows, but linear attention over all tokens in long sequences can still be expensive. For a comprehensive overview of various efficient transformer variants, we refer readers to [44].

Indeed, the aforementioned techniques are able to enhance long-range dependencies in local attention models. However, the communication channel across groups may be rigid, inefficient with accelerators, or not easily scalable. In contrast, we take a different approach by introducing a small set of adaptive latent tokens specifically designed for global attention. This allows for more flexible and efficient information exchange across groups. Additionally, we propose an interleaved mechanism, utilizing two types of transformer layers to encapsulate local and global processing, creating a dynamic interplay resembling top-down and bottom-up interactions [23], and ensuring the model remains expressive and scalable.

An alternative approach to improving the computational efficiency of transformers is to shift the computation to a reduced set of tokens (i.e. more computation on shorter sequences). Traditional methods often employ fixed-pattern downsampling techniques such as max pooling or average pooling [15], which have shown reasonable effectiveness. More recent approaches [33, 19, 20, 2, 1, 30, 29, 28, 22, 5, 21, 42, 18] explore the use of latent tokens that dynamically attend to data tokens and perform additional computations. Latent tokens are not tied to specific data tokens and remain small in number, thereby offering a compression effect and effectively handling redundancy or non-uniform information distribution in the data [28]. Our work builds upon similar ideas, but with a unique design. We incorporate grouping and local/window attention, seamlessly combining them to optimize efficiency for both encoding and generation tasks.

More discussions on closely related architectures are provided in Appendix E for clarity.

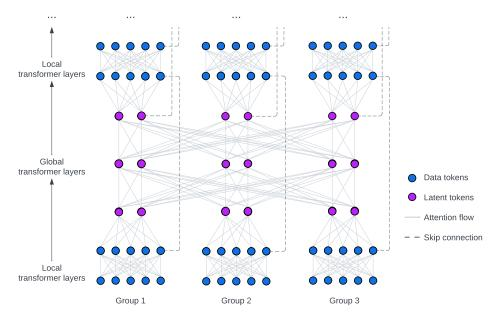


Figure 1: Illustration of the basic FIT architecture. During the forward pass, the local transformer layers operate on the data tokens within each group independently and concurrently. Subsequently, the latent tokens selectively attend to the data tokens through cross attention. The latent tokens then undergo processing by the global transformer layers. Following this, the data tokens retrieve contextualized information from the latent tokens via cross attention. This process represents one block of forward processing. Multiple blocks are interleaved, alternating between the local and global transformers, to ensure a comprehensive mixture of information across the model.

3 Method

We give a quick overview of key concepts in the proposed architecture, termed FIT, or FitTransformer.

Groups. Transformers operate on a set of data tokens, where the ordering of tokens is managed through positional encoding rather than their specific layout in computer memory. The input to transformers, denoted as $x \in \mathbb{R}^{b \times L \times c}$, represents the input shape as (batch size, number of tokens, token dimension). To facilitate processing, we divide a single group of data tokens into multiple groups. This essentially reorganizes the input x into $\mathbb{R}^{b \times t \times n \times c}$, where the new shape represents (batch size, number of groups, number of tokens per group, token dimension) and $L = t \times n$. The process of data grouping is flexible and can be achieved by directly splitting or reshaping a sequence into sub-sequences. In the case of images, it involves blocking the image into sub-images, with each sub-image treated as a separate group.

Data (local) tokens vs. latent (global) tokens: In the context of FIT, we distinguish between data tokens and latent tokens. Data tokens correspond to those used in standard transformers and are typically associated with specific data elements. For example, in the case of an image, a data token can represent a patch embedding vector [17]. Even after undergoing transformations through the transformer layers, data tokens maintain their association with specific parts of the data. On the other hand, latent tokens are a small set of additional tokens introduced, often represented as positional embeddings that are not directly tied to the underlying data at the beginning [30, 28]. However, during the forward pass, latent tokens dynamically aggregate information and become associated with specific parts of the data. This adaptive process varies from example to example, allowing the model to form longer-term memory and effectively compress the information in the data tokens.

Local transformer layers vs. global transformer layers: Both local and global transformer layers share a similar structure, comprising a standard self-attention module followed by a feed-forward network. However, they operate on different sets of tokens within the model. Local transformer layers are applied to data tokens within each group. These layers process the data tokens within their respective groups, allowing for localized information processing and capturing fine-grained

Algorithm 1 FIT architecture. More details are in Algorithm 3.

relationships among the tokens within the group. It is worth noting that local transformer layers can be customized by replacing them with other architectural building blocks, such as convolutions, or simplifying them by removing the self-attention [28]. On the other hand, global transformer layers are responsible for processing the latent tokens across all groups. These layers enable the model to capture global dependencies and long-range relationships between different parts of the input.

3.1 The basic FIT architecture

Figure 1 illustrates the basic FIT architecture that operate on data tokens of $\mathbb{R}^{b \times t \times n \times c}$ and latent tokens of $\mathbb{R}^{b \times t \times m \times d}$ where $m \ll n$. And Algorithm 2 provides a pseudo-code for its implementation. To better understand how the FIT architecture connects to the standard transformer and other existing architectures, we examine several special cases of settings below.

- If we set a single group for data tokens (i.e., no grouping), FIT reduces to an architecture that closely resembles RIN [28]. However, RIN does not use full attention among data tokens due to its computational cost for a large number of tokens. If we specialize it further, by only using a single block of local→global→local layers, it also resembles Perceiver IO [29].
- If we set the number of groups equal to the number of data tokens (i.e., treating each data token as a separate group), FIT becomes similar to the standard transformer, albeit with an additional per-token network that may not be necessary in this case.
- Viewing the local transformer layers operating on data tokens within each group as a standard transformer, FIT can be considered an augmentation of the standard transformer. It introduces extra global transformer layers that connect local segments and provide contextualized feedback, enhancing the model's expressive power.
- Regarding the global transformer layers operating on latent tokens as a standard transformer, FIT can be seen as an augmentation of the standard transformer through the introduction of a learned adaptive tokenization. This tokenization summarizes data tokens, which can be an already compressed patch embedding, into latent tokens, enabling more efficient and compact processing.

3.2 Extending the basic FIT for autoregressive modeling

In autoregressive (language) modeling, it is crucial to prevent the flow of information from future data tokens into the past. This requirement can be easily achieved at the global transformer layers by adopting a block-wise causal mask, which allows full visibility among latents within a group but imposes a causal mask across groups. However, in the basic FIT architecture, there is a potential issue where information can unintentionally leak from future tokens into the past within the same group. To overcome this challenge, we introduce the concept of shifted latents between pushing and pulling information. Specifically, when data tokens in the *i*-th group push information to latent tokens of the same group, they are required to pull information from the latent tokens of the (i - 1)-th group. This shifting mechanism ensures that information flows in a consistent and causal manner,

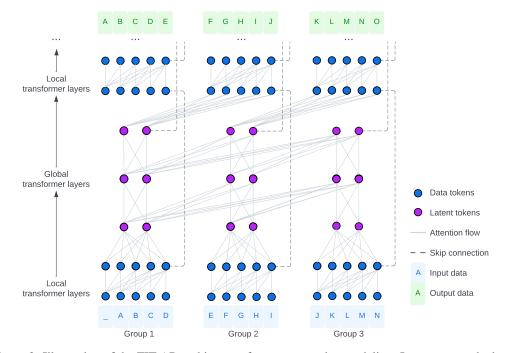


Figure 2: Illustration of the FIT-AR architecture for autoregressive modeling. In contrast to the basic FIT, this variant incorporates causal masks and shifting in cross-attention between data and latent tokens to prevent information leakage from future tokens to the past.

Algorithm 2 FIT-AR architecture (training time). More details are in Algorithm 3.

```
def fitar_transformer(x):
   """Causal computation defined on data tensor of shape (b, t, n, c)."""
  b, t, n, c = x.shape
                               # batch size, num of groups, num of tokens per group, dim.
  x += positional_encoding(x)
                                                                                    # (b, t, n, c).
  latents = initialize_latents()
                                                                                    # (b, t, m, d).
  x = rearrange(x, 'b t n c \rightarrow (b t) n c')
                                                            # reshape to prepare for attention.
  for i in range(num_net_blocks):
    x = local_transformers[i](x, causal_mask)
latents = rearrange(latents, 'b t m d -> (b t) m d')
    latents = learlange(latents, b t m d -> b (t m) d')
latents = rearrange(latents, '(b t) m d -> b (t m) d')
    latents = global_transformers[i](latents, group_causal_mask)
latents = rearrange(latents, 'b (t m) d -> b t m d')
    latents, latents_last =
                                               nts(latents)
                                                                               # ensure causality.
    x = x21_cross_attn[i](x, latents)
                                                                        # latents in (b*t, m, d).
    latents = shift_back_latents(latents, latents_last)
  x = rearrange(x, '(b t) n c \rightarrow b t n c')
                                                            # logits for predicting next token.
  return dense(x)
```

preventing any inadvertent leakage of future information into the past. This is illustrated in Figure 2, and pseudo-code for training FIT-AR architecture is given in Algorithm 2. In terms of inference, the model still decodes one token at a time autoregressively, but the presence of latent tokens summarizing preceding data tokens in FIT can significantly improve decoding speed for long sequences, while also reducing memory usage.

3.3 Complexity and Efficiency Analysis

FIT offers two notable efficiency improvements compared to standard transformers: Firstly, with interleaved local and global attention, it significantly reduces the complexity of attention layers, going from a quadratic complexity of $O(L^2)$ to an optimal complexity of $O(L^{\frac{4}{3}})$. Secondly, the

architecture enables adaptive computation. By offloading the processing of local transformer layers to the global transformer layers, which operate on a smaller set of adaptive latent tokens, the overall computational cost is further reduced. These efficiency improvements in the proposed architecture make it well-suited for handling long sequences while maintaining computational tractability. Table 1 breaks down computation cost for both standard transformers and FIT. And a detailed computational complexity analysis on attention operations can be found in appendix B.

Table 1: Computation and complexity breakdown. The basic computation units in both Transformer and FIT are nearly identical, consisting of (dense) attention layers and feed-forward networks (FFN). Note that total sequence length L = tn, $m \ll n$, and the hidden dimension of local/global layers can be different.

	Transformer (enc./dec. only) FIT			
Operating tensor(s)	Data tokens: $\mathbb{R}^{L \times d}$	Data tokens: $\mathbb{R}^{t \times n \times d}$ Latent tokens: $\mathbb{R}^{t \times m \times d}$		
Attention layer complexity	$O(L^2d)$	$O(L^{\frac{4}{3}}d)$ (optimally) - Local layer: tn^2d - Global layer: $(tm)^2d$ - Cross attention: $tnmd$		
FFN layer complexity	$O(Ld^2)$	$O(Ld^2)$ - Local layer: tnd^2 - Global layer: tmd^2		

Figure 3 presents a case study focusing on the FLOPs (floating-point operations) analysis of a decoder-only transformer model with approximately 13 billion parameters. This model consists of 40 layers with a hidden dimension of 5120 (for both data and latent tokens). The group/window size is set to a fixed value of 2048 for all sequence lengths, resulting in a theoretical attention complexity of $O(L^2)$. However, with 64 latent tokens per group, the global attention operates on approximately 3% of the data tokens.

In Figure 4a, we observe that replacing the full attention of standard transformers with window/group attention can significantly reduce the FLOPs for long sequences. However, in this scenario, there is no global interaction among the groups. With FIT, we incorporate global transformer layers to enable interactions across groups. Notably, thanks to the reduced set of latent tokens, the additional FLOPs required by the global transformer layers are relatively minimal, even for sequence lengths of 1 million tokens. Furthermore, Figure 4b demonstrates that the computation in the local layers is much more computationally expensive compared to the global layers. Consequently, by offloading the

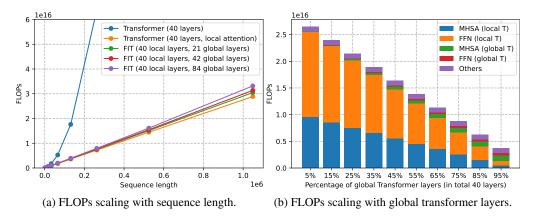


Figure 3: FLOPs analysis based on a \sim 13B transformer model (40 layers with hidden dim of 5120), and for FIT, the global latent tokens is set to 3% of data tokens. (a) FIT shares similar FLOPs as Transformers with *only* local window attention, despite having extra global transformer layers (with even more parameters than local layers). (b) By relying more on the global transformer layers, we can further reduce the FLOPs, facilitated by the adaptive and compressive nature of the latent tokens.

computation from the local layers to the global layers, further reductions in FLOPs can be achieved. Similar analysis of a smaller 350M model and a larger 175B model can be found in appendix C.

4 Experiments

We evaluate the proposed architecture on three tasks: 1) high-resolution image understand via Pix2Seq object detection on object365 [8, 43], 2) high-resolution image generation via pixel-based denoising diffusion models on Imagenet with 512×512 or 1024×1024 resolutions [25, 28, 7], and 3) pixel-based autoregressive image generation on Imagenet- 64×64 [45].

4.1 High-resolution image understanding using Pix2Seq

Pix2Seq [8, 9] is an approach that addresses various vision tasks, including object detection, segmentation, and keypoint detection, by employing an image-conditional language modeling framework. It utilizes an image encoder to extract meaningful visual features and a language decoder that generates object descriptions, such as bounding box coordinates and class labels. Here we evaluate FIT alongside a commonly used vision transformer (ViT) encoder [17]. Since Pix2Seq has a lower inductive bias, it benefits from pretraining on larger datasets like objects365 [43]. Therefore, we follow similar settings as in [8] and assess the performance of different encoders using pretraining negative log-likelihood (NII).

We partition the images into 16 sub-images, treating each sub-image as a group, and assign 32 latent tokens to each group. For comparison with ViT, we maintain a similar architecture but include a few additional global layers. As a result, the standard ViT layers now correspond to local layers operating independently within each group. Specifically, for FIT-B, we have L(4)G(2)L(4)G(2)L(4) layers, and for FIT-L, we have L(6)G(2)L(6)G(2)L(6)G(2)L(6)G(2)L(6) layers, where L/G represents local and global layers, respectively. Our experiments primarily focus on 640×640 images to align with the settings in [8], considering that ViT becomes computationally expensive at higher resolutions. However, we also provide a comparison of training efficiency for higher resolutions.

Table 2: Comparison of visual encoders for Pix2Seq object detection on Objects365.

Image Encoder	Nll↓	Params (M)	FLOPs (G)	Steps per sec. \uparrow
ViT-B	2.49	123.2	368	2.4 (1.0×)
FIT-B	2.47	161.4	332	3.4 (1.4×)
ViT-L	2.37	342.7	1223	0.9 (1.0×)
FIT-L	2.35	371.4	1036	1.6 (1.8×)

(a) On image resolution of 640×640 (with patch size of 16×16 , there are 1600 data tokens in total).

(b) Scaling up the image resolution. Us	sing a single example per TPUv3 core.

Image resolution		640×640	1024×1024	1536×1536	2048×2048
Number of patches		1600	4096	9216	16384
FLOPs (G)	ViT-B	368	1326	4750	12840
	FIT-B	332	815	1900	3627
Steps per sec.	ViT-B	8.2 (1.0×)	2.5 (1.0×)	0.6 (1.0×)	OOM (n/a)
	FIT-B	9.2 (1.1×)	5.8 (2.3×)	2.8 (4.7×)	1.4 (n/a)

The results are summarized in Table 2, and we observe that FIT, by incorporating a few additional global layers, not only increases the steps per second during training but also achieves lowered loss. Furthermore, the speedup become more profound when we scale up the image resolutions. Notably, we are able to train a >300M FIT model on TPUv3, without the need for special optimization or model parallelism, to handle 6400×6400 resolution images, which contain $6400 \times 6400 \times 3 \times 8$ bits (~1GB) of raw input data. Since the image is tokenized into 16×16 patches, the resulting input consists of 160K tokens.

4.2 Pixel-based end-to-end diffusion modeling

RIN [28, 7], a recent advancement in architectural design and modeling for denoising diffusion models [25], has demonstrated the ability to train directly on high-resolution images up to 1024×1024 . As mentioned earlier, RIN can be viewed as a specific instance of the basic FIT architecture with a single group of tokens and without self-attention in the local layers. Since RIN is optimized for the diffusion models, we directly compare FIT to RIN by incorporating additional groups. For the evaluation of diffusion model training, we utilize the mean square error (MSE) between predictions and targets as the performance metric for different architectural choices.

Table 3: Comparison of denoising diffusion training between a FIT (removing self-attention on local layers) and RIN [28] (equivalent to group=1). We see that by spiting images into sub-images and treat each sub-image as a group for cross-attention between data and corresponding latent tokens, the MSE is reduced while the training efficiency is improved.

512×512 resolution				1024	4×1024 resolu	tion
Groups	MSE (× $1e^{-3}$)	FLOPs (G)	Steps per sec.	$ MSE (\times 1e^{-3}) $	FLOPs (G)	Steps per sec.
1 (RIN)	2.79	344	$1.5(1.0\times)$	0.80	939	0.9 (1.0×)
4	2.74	324	$1.9(1.3 \times)$	0.77	858	$1.3(1.4\times)$
16	2.73	318	2.2 (1.5×)	0.75	838	$1.5(1.7\times)$
64	2.73	318	1.9 (1.3×)	0.76	833	$1.6(1.8 \times)$

The summarized results can be found in Table 3, and it is evident that by incorporating additional groups and transforming RIN into FIT, we observe a noticeable decrease in mean square error (MSE) and a significant improvement in training speed measured in steps per second (on TPUv3).

4.3 Pixel-based image autoregressive modeling

Modeling pixels directly as discrete tokens in an autoregressive manner [45, 6] presents challenges due to the long sequence length (e.g., 64x64 images result in 12,288 data tokens) and the need to capture both local and global dependencies. In our approach, we group pixels locally into 8×8 patches, resulting in 192 data tokens per group, and utilize 32 latent tokens per group. We use 512d for data token and 768d for latent token, with layer configuration of L(8)G(2)L(8)G(2)L(8)G(2)L(8). The summarized results in Table 4 demonstrate near state-of-the-art performance, considering the model's size.

Table 4: Comparison among different pixel-level autoregressive models on ImageNet-64×64.

Method	Params (M)	Bits per dim \downarrow
PixelCNN [45]	-	3.57
PixelSNAIL [10]	-	3.52
SPN [36]	-	3.52
Reformer [32]	-	3.65
Image transformer [37]	-	3.48
Sparse transformer [11]	152	3.44
Routing transformer [41]	>200	3.43
Combiner [40]	249	3.42
Perceiver AR [22]	770	3.40
FIT	153	3.42

4.4 Ablation study

Table 5 showcases the effectiveness of utilizing a larger number of latents. Interestingly, we observe that increasing the number of latents does not necessarily result in a significant increase in parameters or training time (steps per second), particularly when the local layers contribute more to the computation.

Table 6 investigates various layer interleaving patterns while maintaining a constant number of local and global layers (except for the case where only local layers are present, which corresponds to the

Table 5: Effects of number of latents. Increasing number of latents has positive effect on negative log-likelihood (nll) and bit per dim (bpd), while having minor effects on parameters and run time. Note the latent tokens are still much smaller than data tokens (percentage shown in the parentheses).

Object365 (Pix2Seq)			Image	enet-64	×64 (Autoregre	ssive)	
Num. latents	Nll	Params (M)	Steps per sec.	Num. latents	Bpd	Params (M)	Steps per sec.
16×4 (4%)	2.66	154	2.03	64×16 (8%)	3.46	144	1.2
16×16 (16%)	2.63	154	1.96	64×32 (17%)	3.45	145	1.0

original local and global layers) and we use the same hidden dimension for both types of layers. Notably, we observe that interleaving local and global layers is crucial for achieving optimal results, while maintaining roughly the same training efficiency (measured in steps per second on TPUv3).

Table 6: Comparison across various layer interleave patterns. We use the same hidden dimension for both local and global layers and keep the total number of local/global layers constant (except for the case labeled as L, which only consists of local layers). Interleaving the local and global layers yields improved performance with negligible impact on training cost (steps per second).

Task	Interleave pattern	Nll or Bpd \downarrow	Params (M)	Steps per sec.
	L	2.66	138	2.1
Object365	$L \rightarrow G \rightarrow L$	2.52	157	2.0
(Pix2Seq)	$L \rightarrow G \rightarrow L \rightarrow G \rightarrow L$	2.51	161	2.0
	$L \rightarrow G \rightarrow L \rightarrow G \rightarrow L \rightarrow G \rightarrow L$	2.50	173	1.9
	L	3.80	45	1.9
Imagenet-64×64	$L \rightarrow G \rightarrow L$	3.51	48	2.4
(Autoregressive)	$L \rightarrow G \rightarrow L \rightarrow G \rightarrow L$	3.50	49	2.4
	$L \rightarrow G \rightarrow L \rightarrow G \rightarrow L \rightarrow G \rightarrow L$	3.49	52	2.3

5 Conclusion

We introduced FIT, or FitTransformer. On one hand, FIT can be viewed as connecting local transformers ers that operate independently on different groups or segments of data tokens with global transformers that provide contextualized feedback. On the other hand, FIT can also be seen as enabling global transformers with learned tokenization through a set of latent tokens that selectively attend to data tokens, resulting in more adaptive computation. As a result, FIT has the capability to process raw input data of nearly 1GB in size during training, which, if proven effective, we believe opens up new opportunities and potential applications in the future. It is important to note that our empirical study is preliminary, and additional evaluation is necessary to ascertain the applicability of this architecture as a transformer surrogate for sequences of varying sizes, or how it should be further refined. Additionally, while we have primarily applied FIT to image understanding and generation, it is versatile and can also be adapted to other domains, such as video and text.

Acknowledgements

We specially thank Geoffrey Hinton, Ruoxi Wang, David Fleet, Mahesh Sathiamoorthy for helpful discussion and feedback on the draft.

References

- [1] Joshua Ainslie, Santiago Ontanon, Chris Alberti, Vaclav Cvicek, Zachary Fisher, Philip Pham, Anirudh Ravula, Sumit Sanghai, Qifan Wang, and Li Yang. Etc: Encoding long and structured inputs in transformers. *arXiv preprint arXiv:2004.08483*, 2020.
- [2] Iz Beltagy, Matthew E Peters, and Arman Cohan. Longformer: The long-document transformer. *arXiv* preprint arXiv:2004.05150, 2020.

- [3] Tom Brown, Benjamin Mann, Nick Ryder, Melanie Subbiah, Jared D Kaplan, Prafulla Dhariwal, Arvind Neelakantan, Pranav Shyam, Girish Sastry, Amanda Askell, et al. Language models are few-shot learners. Advances in neural information processing systems, 33:1877–1901, 2020.
- [4] Aydar Bulatov, Yury Kuratov, and Mikhail Burtsev. Recurrent memory transformer. *Advances in Neural Information Processing Systems*, 35:11079–11091, 2022.
- [5] Joao Carreira, Skanda Koppula, Daniel Zoran, Adria Recasens, Catalin Ionescu, Olivier Henaff, Evan Shelhamer, Relja Arandjelovic, Matt Botvinick, Oriol Vinyals, et al. Hierarchical perceiver. *arXiv preprint arXiv:2202.10890*, 2022.
- [6] Mark Chen, Alec Radford, Rewon Child, Jeffrey Wu, Heewoo Jun, David Luan, and Ilya Sutskever. Generative pretraining from pixels. In *International conference on machine learning*, pages 1691–1703. PMLR, 2020.
- [7] Ting Chen. On the importance of noise scheduling for diffusion models. *arXiv preprint arXiv:2301.10972*, 2023.
- [8] Ting Chen, Saurabh Saxena, Lala Li, David J Fleet, and Geoffrey Hinton. Pix2seq: A language modeling framework for object detection. arXiv preprint arXiv:2109.10852, 2021.
- [9] Ting Chen, Saurabh Saxena, Lala Li, Tsung-Yi Lin, David J Fleet, and Geoffrey E Hinton. A unified sequence interface for vision tasks. *Advances in Neural Information Processing Systems*, 35:31333–31346, 2022.
- [10] Xi Chen, Nikhil Mishra, Mostafa Rohaninejad, and Pieter Abbeel. Pixelsnail: An improved autoregressive generative model. In *International Conference on Machine Learning*, pages 864–872. PMLR, 2018.
- [11] Rewon Child, Scott Gray, Alec Radford, and Ilya Sutskever. Generating long sequences with sparse transformers. *arXiv preprint arXiv:1904.10509*, 2019.
- [12] Krzysztof Choromanski, Valerii Likhosherstov, David Dohan, Xingyou Song, Andreea Gane, Tamas Sarlos, Peter Hawkins, Jared Davis, Afroz Mohiuddin, Lukasz Kaiser, et al. Rethinking attention with performers. arXiv preprint arXiv:2009.14794, 2020.
- [13] Aakanksha Chowdhery, Sharan Narang, Jacob Devlin, Maarten Bosma, Gaurav Mishra, Adam Roberts, Paul Barham, Hyung Won Chung, Charles Sutton, Sebastian Gehrmann, et al. Palm: Scaling language modeling with pathways. arXiv preprint arXiv:2204.02311, 2022.
- [14] Zihang Dai, Zhilin Yang, Yiming Yang, Jaime Carbonell, Quoc V Le, and Ruslan Salakhutdinov. Transformer-xl: Attentive language models beyond a fixed-length context. *arXiv preprint arXiv:1901.02860*, 2019.
- [15] Zihang Dai, Guokun Lai, Yiming Yang, and Quoc Le. Funnel-transformer: Filtering out sequential redundancy for efficient language processing. *Advances in neural information processing systems*, 33: 4271–4282, 2020.
- [16] Tri Dao, Dan Fu, Stefano Ermon, Atri Rudra, and Christopher Ré. Flashattention: Fast and memoryefficient exact attention with io-awareness. *Advances in Neural Information Processing Systems*, 35: 16344–16359, 2022.
- [17] Alexey Dosovitskiy, Lucas Beyer, Alexander Kolesnikov, Dirk Weissenborn, Xiaohua Zhai, Thomas Unterthiner, Mostafa Dehghani, Matthias Minderer, Georg Heigold, Sylvain Gelly, et al. An image is worth 16x16 words: Transformers for image recognition at scale. arXiv preprint arXiv:2010.11929, 2020.
- [18] Ziteng Gao, Zhan Tong, Limin Wang, and Mike Zheng Shou. Sparseformer: Sparse visual recognition via limited latent tokens. *arXiv preprint arXiv:2304.03768*, 2023.
- [19] Qipeng Guo, Xipeng Qiu, Pengfei Liu, Yunfan Shao, Xiangyang Xue, and Zheng Zhang. Star-transformer. *arXiv preprint arXiv:1902.09113*, 2019.
- [20] Ankit Gupta and Jonathan Berant. Gmat: Global memory augmentation for transformers. *arXiv preprint arXiv:2006.03274*, 2020.
- [21] Kai Han, An Xiao, Enhua Wu, Jianyuan Guo, Chunjing Xu, and Yunhe Wang. Transformer in transformer. *Advances in Neural Information Processing Systems*, 34:15908–15919, 2021.

- [22] Curtis Hawthorne, Andrew Jaegle, Cătălina Cangea, Sebastian Borgeaud, Charlie Nash, Mateusz Malinowski, Sander Dieleman, Oriol Vinyals, Matthew Botvinick, Ian Simon, et al. General-purpose, long-context autoregressive modeling with perceiver ar. In *International Conference on Machine Learning*, pages 8535–8558. PMLR, 2022.
- [23] Geoffrey Hinton. How to represent part-whole hierarchies in a neural network. *Neural Computation*, pages 1–40, 2022.
- [24] Jonathan Ho, Nal Kalchbrenner, Dirk Weissenborn, and Tim Salimans. Axial attention in multidimensional transformers. *arXiv preprint arXiv:1912.12180*, 2019.
- [25] Jonathan Ho, Ajay Jain, and Pieter Abbeel. Denoising diffusion probabilistic models. *Advances in Neural Information Processing Systems*, 33:6840–6851, 2020.
- [26] Weizhe Hua, Zihang Dai, Hanxiao Liu, and Quoc Le. Transformer quality in linear time. In *International Conference on Machine Learning*, pages 9099–9117. PMLR, 2022.
- [27] DeLesley Hutchins, Imanol Schlag, Yuhuai Wu, Ethan Dyer, and Behnam Neyshabur. Block-recurrent transformers. *arXiv preprint arXiv:2203.07852*, 2022.
- [28] Allan Jabri, David Fleet, and Ting Chen. Scalable adaptive computation for iterative generation. *arXiv* preprint arXiv:2212.11972, 2022.
- [29] Andrew Jaegle, Sebastian Borgeaud, Jean-Baptiste Alayrac, Carl Doersch, Catalin Ionescu, David Ding, Skanda Koppula, Daniel Zoran, Andrew Brock, Evan Shelhamer, et al. Perceiver io: A general architecture for structured inputs & outputs. arXiv preprint arXiv:2107.14795, 2021.
- [30] Andrew Jaegle, Felix Gimeno, Andy Brock, Oriol Vinyals, Andrew Zisserman, and Joao Carreira. Perceiver: General perception with iterative attention. In *International conference on machine learning*, pages 4651–4664. PMLR, 2021.
- [31] Angelos Katharopoulos, Apoorv Vyas, Nikolaos Pappas, and François Fleuret. Transformers are rnns: Fast autoregressive transformers with linear attention. In *International Conference on Machine Learning*, pages 5156–5165. PMLR, 2020.
- [32] Nikita Kitaev, Łukasz Kaiser, and Anselm Levskaya. Reformer: The efficient transformer. *arXiv preprint arXiv:2001.04451*, 2020.
- [33] Juho Lee, Yoonho Lee, Jungtaek Kim, Adam Kosiorek, Seungjin Choi, and Yee Whye Teh. Set transformer: A framework for attention-based permutation-invariant neural networks. In *International conference on machine learning*, pages 3744–3753. PMLR, 2019.
- [34] Yanghao Li, Hanzi Mao, Ross Girshick, and Kaiming He. Exploring plain vision transformer backbones for object detection. In *Computer Vision–ECCV 2022: 17th European Conference, Tel Aviv, Israel, October* 23–27, 2022, Proceedings, Part IX, pages 280–296. Springer, 2022.
- [35] Ze Liu, Yutong Lin, Yue Cao, Han Hu, Yixuan Wei, Zheng Zhang, Stephen Lin, and Baining Guo. Swin transformer: Hierarchical vision transformer using shifted windows. In *Proceedings of the IEEE/CVF international conference on computer vision*, pages 10012–10022, 2021.
- [36] Jacob Menick and Nal Kalchbrenner. Generating high fidelity images with subscale pixel networks and multidimensional upscaling. *arXiv preprint arXiv:1812.01608*, 2018.
- [37] Niki Parmar, Ashish Vaswani, Jakob Uszkoreit, Lukasz Kaiser, Noam Shazeer, Alexander Ku, and Dustin Tran. Image transformer. In *International conference on machine learning*, pages 4055–4064. PMLR, 2018.
- [38] Alec Radford, Jeffrey Wu, Rewon Child, David Luan, Dario Amodei, and Ilya Sutskever. Language models are unsupervised multitask learners. 2019.
- [39] Jack W Rae, Anna Potapenko, Siddhant M Jayakumar, and Timothy P Lillicrap. Compressive transformers for long-range sequence modelling. arXiv preprint arXiv:1911.05507, 2019.
- [40] Hongyu Ren, Hanjun Dai, Zihang Dai, Mengjiao Yang, Jure Leskovec, Dale Schuurmans, and Bo Dai. Combiner: Full attention transformer with sparse computation cost. Advances in Neural Information Processing Systems, 34:22470–22482, 2021.
- [41] Aurko Roy, Mohammad Saffar, Ashish Vaswani, and David Grangier. Efficient content-based sparse attention with routing transformers. *Transactions of the Association for Computational Linguistics*, 9: 53–68, 2021.

- [42] Michael S Ryoo, AJ Piergiovanni, Anurag Arnab, Mostafa Dehghani, and Anelia Angelova. Tokenlearner: What can 8 learned tokens do for images and videos? arXiv preprint arXiv:2106.11297, 2021.
- [43] Shuai Shao, Zeming Li, Tianyuan Zhang, Chao Peng, Gang Yu, Xiangyu Zhang, Jing Li, and Jian Sun. Objects365: A large-scale, high-quality dataset for object detection. In *Proceedings of the IEEE/CVF international conference on computer vision*, pages 8430–8439, 2019.
- [44] Yi Tay, Mostafa Dehghani, Dara Bahri, and Donald Metzler. Efficient transformers: A survey. ACM Computing Surveys, 55(6):1–28, 2022.
- [45] Aäron Van Den Oord, Nal Kalchbrenner, and Koray Kavukcuoglu. Pixel recurrent neural networks. In International conference on machine learning, pages 1747–1756. PMLR, 2016.
- [46] Ashish Vaswani, Noam Shazeer, Niki Parmar, Jakob Uszkoreit, Llion Jones, Aidan N Gomez, Łukasz Kaiser, and Illia Polosukhin. Attention is all you need. *Advances in neural information processing systems*, 30, 2017.
- [47] Ashish Vaswani, Prajit Ramachandran, Aravind Srinivas, Niki Parmar, Blake Hechtman, and Jonathon Shlens. Scaling local self-attention for parameter efficient visual backbones. In *Proceedings of the IEEE/CVF Conference on Computer Vision and Pattern Recognition*, pages 12894–12904, 2021.
- [48] Sinong Wang, Belinda Z Li, Madian Khabsa, Han Fang, and Hao Ma. Linformer: Self-attention with linear complexity. arXiv preprint arXiv:2006.04768, 2020.
- [49] Lili Yu, Dániel Simig, Colin Flaherty, Armen Aghajanyan, Luke Zettlemoyer, and Mike Lewis. Megabyte: Predicting million-byte sequences with multiscale transformers. arXiv preprint arXiv:2305.07185, 2023.
- [50] Manzil Zaheer, Guru Guruganesh, Kumar Avinava Dubey, Joshua Ainslie, Chris Alberti, Santiago Ontanon, Philip Pham, Anirudh Ravula, Qifan Wang, Li Yang, et al. Big bird: Transformers for longer sequences. Advances in neural information processing systems, 33:17283–17297, 2020.
- [51] Zizhao Zhang, Han Zhang, Long Zhao, Ting Chen, Sercan Ö Arik, and Tomas Pfister. Nested hierarchical transformer: Towards accurate, data-efficient and interpretable visual understanding. In *Proceedings of the* AAAI Conference on Artificial Intelligence, volume 36, pages 3417–3425, 2022.
- [52] Long Zhao, Zizhao Zhang, Ting Chen, Dimitris Metaxas, and Han Zhang. Improved transformer for high-resolution gans. *Advances in Neural Information Processing Systems*, 34:18367–18380, 2021.

A Extra pseudo-code

```
Algorithm 3 Pseudo-code for utility functions used.
```

```
def local/global_transformers(x, mask=None, use_attn=true, use_ffn=true, layers=K):
  """x in (b, n, c) and multi-head attention is across n tokens.
for k in range(K):
    if use_attn:
      x += multihead_attention[k](q=x, k=x, v=x, attn_mask=mask)
    if use_ffn:
      x += ffn[k](x)
  return x
def x21/l2x_cross_attn(x, y):
    """x in (b, n, c), y in (b, m, d), attention is across n×m tokens."""
  x += multihead_attention(q=x, k=y, v=y)
  return x
def shift_latents(latents):
  """Shift latents (b, t, m, d) by 1 group to the right, and pad in the front.""" latents_leading, latents_last = latents[:, :-1], latents[:, -1:]
  latents = concat([zeros_like(latents_last), latents_leading], axis=1)
  return rearrange(latents, 'b t m d -> (b t) m d'), latents_last
def shift_back_latents(latents, latents_last):
  """Remove the padding group and restore the last group."""
latents = rearrange(latents, '(b t) m d -> b t m d')
  return concat([latents[:, 1:], latents_last], axis=1)
```

B Computational complexity analysis for attention layers in FIT

Here we delve into a more detailed complexity analysis of FIT's attention layers. We will exclude the cross attention between data and latent tokens, as its complexity is linear with respect to the sequence length. Consider a sequence of length L, which we divide into t groups. Each group contains n data tokens, resulting in L = tn. We assume a constant number of latent tokens per group. The attention complexity for each local transformer layer is $O(tn^2)$, while the attention complexity in a global transformer layer is $O(t^2)$. Therefore, the overall complexity of a single local layer and a single global layer, which are treated as an approximation to the full attention in a standard transformer layer, can be expressed as $c_1 tn^2 + c_2 t^2 = c_1 Ln + c_2 (L/n)^2$.

If we maintain a constant value for n, such as 1024, regardless L, the attention complexity remains $O(L^2)$. However, due to a reduced constant factor, the computational efficiency can still be orders of magnitude faster than the standard full attention.

Alternatively, we can allow n to vary as a function of L. In this case, the optimal choice is $n = (\frac{2c_2}{c_1}L)^{\frac{1}{3}}$. With this selection, the overall attention complexity becomes $O(n^{\frac{4}{3}})$, which represents a significant reduction compared to the $O(L^2)$ of standard full attention.

C FLOPs analysis based on GPT-3 Medium (350M) and GPT-3 (175B)

In Figure 4, we analyze the floating-point operations (FLOPs) of the GPT-3 Medium (350M), GPT-3 (175B) models, and FIT based on them. We maintain a group/window size of 2048 for all sequence lengths and use 64 latent tokens per group. The results remain consistent with the previous findings, indicating that the FIT model (with additional global layers, even double the parameter count) closely aligns with the GPT models using window attention only (in terms of FLOPs).

D Overlapped grouping

A concern that arises from using non-overlapping token grouping is the potential separation of adjacent and highly dependent tokens into different groups. To tackle this issue, one can utilize overlapped grouping. Take autoregressive modeling as an example, one can optionally include a few

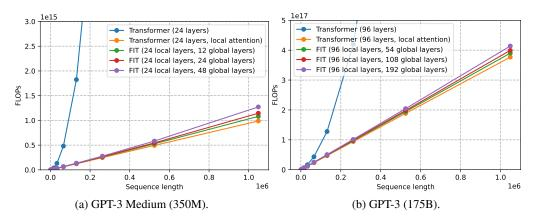


Figure 4: FLOPs scaling with sequence length, based on GPT-3 Medium (350M, 1024d, 24 layers) and GPT-3 (175B, 12288d, 96 layers). Similar to that of 13B model in Figure 3, FIT shares similar FLOPs as Transformers with *only* local window attention, despite having extra global transformer layers (with even more parameters than local layers).

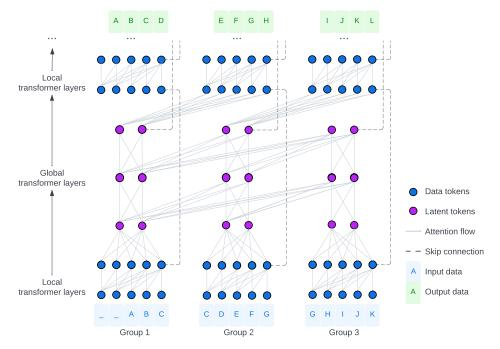


Figure 5: Illustration of the FIT-AR with overlapping between adjacent groups / segments. "C" and "G" in group 2 and 3 are "prefix tokens", whose next token predictions are discarded.

"prefix tokens" from the previous group, as shown in Figure 5. These "prefix tokens" are solely used for conditioning purposes, and the corresponding next-tokens generated by them will be disregarded.

E More discussions on closely related work

We highlight some differences of FIT w.r.t. the closely related architectures in the literature.

BigBird / ETC / Longformer [50, 1, 2]. These methods also leverage latent/memory tokens and incorporate both local attention among data tokens and global attention between memory and data tokens. However, instead of replacing a standard full attention layer with factorized attention layers in these methods, we separate the two types of attentions into distinct transformer layers that we interleave. This offers greater flexibility in specifying the computation distribution for each type and

minimizes additional operations such as tensor reshaping. Additionally, for cross attention between latent and data tokens, we limit it to within each group rather than performing it globally, which reduces the cost of cross attention and allows for using a relatively larger number of latents. Unlike these prior architectures, we adopt a simple grouping of tokens and utilize standard self-attention within each group, avoiding the less efficient sliding window local attention. Lastly, it is important to note that these prior architectures do not support autoregressive generation, which is a significant application in language modeling.

Perceiver (IO) / Perceiver AR [30, 29, 22]. Both Perceiver (IO) and Perceiver AR utilize latent tokens and cross attention to facilitate communication between latent and data tokens. However, they operate on a single group consisting of all data tokens without significant processing (e.g. self-attention) for the data tokens. We have observed the significance of local processing, and the absence of such processing can present challenges in effectively routing information through cross attention. Additionally, in Perceiver (IO) and Perceiver AR, the data tokens are either not updated during the forward network after initial formation or updated only once at the end of the forward network. In contrast, FIT utilizes an interleaved mechanism to iteratively update the data tokens throughout the forward pass. This iterative update allows for ongoing refinement of the data tokens from global context and enables richer information flow across longer range.

Hierarchical Perceiver (HiP) [5]. HiP is based on Perceiver IO and incorporates groups and multiple levels of latents, whereas FIT maintains simplicity by utilizing a single level of latents. Similar to Perceiver IO, HiP forgoes local processing (e.g., self-attention) for data tokens and only updates the data tokens once at the end of the forward pass, which faces similar potential drawbacks as in Perceiver IO. Additionally, like Perceiver IO, HiP does not support autoregressive modeling.

RIN [28]. As mentioned earlier, RIN can be considered a special case of basic FIT architecture. RIN operates with a single group and lacks local self-attention, which may limit its capacity as all communication between data tokens relies on a small set of latents. In contrast, FIT introduces multiple groups, enabling support for autoregressive modeling and reducing the computational cost of cross attention between latent and data tokens. These advancements in FIT make it a crucial improvement over RIN.

MEGABYTE [49] (concurrent work). Both approaches share some similar terminologies such as global and local transformers, but they diverge in several key aspects.

MEGABYTE utilizes a single global transformer model followed by a local transformer to directly predict the data output. In contrast, FIT incorporates interleaved local and global transformer layers in multiple architectural blocks, enabling modulation between local and global processing, which we have found to improve performance.

The global transformer layers in MEGABYTE operate directly on patch embedding tokens. Consequently, when MEGABYTE is used as an image encoder, it resembles ViT [17] followed by an extra local transformer. In contrast, the local transformer layers in FIT can also operate on patch embedding tokens, similar to the global transformer in MEGABYTE. Moreover, the global layers in FIT operate on a set of introduced latent tokens that can adaptively aggregate information from patch embedding tokens. This distinction allows FIT to handle even larger input data, such as 6400×6400 images, compared to MEGABYTE's 640×640 .

Despite these differences, the idea presented in MEGABYTE can potentially be integrated into FIT-AR by adding an additional local autoregressive transformer. This local transformer, similar to that in MEGABYTE, would be responsible for decoding the output data from each data token.