THE PHOTOGRAPHY METHOD: SOLVING PENTAGON EQUATION

VASSILY OLEGOVICH MANTUROV AND ZHEYAN WAN

ABSTRACT. In the present paper, we consider two applications of the pentagon equation. The first deals with actions of flips on edges of triangulations labelled by rational functions in some variables. The second can be formulated as a system of linear equations with variables corresponding to triangles of a triangulation. The general method says that if there is some general *data* (say, edge lengths or areas) associated with *states* (say, triangulations) and a general *data transformation rule* (say, how lengths or areas are changed under flips) then after returning to the initial state we recover the initial data.

Keywords: Braid groups, cluster algebras, photography method, pentagon equation

MSC 2020: 20F36, 13F60, 57K20, 57K31

1. INTRODUCTION

Many structures in mathematics are of extreme importance not because they just solve a problem or provide nice invariants (which may also be the case) but because they uncover close ties between various branches of mathematics. This allows one to construct a "universal translator" between different languages different mathematicians speak.

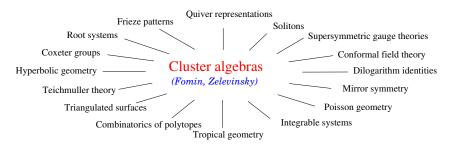


FIGURE 1. Cluster algebras' connections and applications [1], see also [2, 3, 4, 5, 6, 9, 21, 23].

Among such famous objects, we have cluster algebras (see Fig. 1). We also mention Coxeter groups and Associahedra (Stasheff polytopes). Among other branches of mathematics, the groups Γ are related at least to these three ones.

The groups Γ_n^k were first introduced in [16] and intensively studied in [15]. In [20], the groups Γ_n^k motivated the authors to look for representations and actions of the braid group. This leads to the *photography method*. By the photography method (in a broad sense) we mean two very general methods for solving equations and constructing invariants of objects.

For invariants, we consider objects (say, manifolds) represented by states (say, triangulations) modulo local moves (say, Pachner moves). With each state we associate some data (say, lengths, areas, angles, cocylces) and write down some equations so that the set of solutions (maybe with some structure on it) before applying a move is in bijection with the set of solutions (with the same structure) after the move. The equations are taken from some *natural data transmission rules* which are local, so that the invariance evidently follows from geometrical reasons.

For equations, we take some data (say, edge-lengths) as variables, and we define data transmission law in such a way that the composition of local moves corresponding to *flips between states* (say, Pachner moves) leads to the initial data. So, the *composition of data transmission operators* applied to any data is identical. For further generalisations of the photography method, see [8].

The Ptolemy transformation (1) satisfies the pentagon equation, i.e., the composition of five Ptolemy transformations shown in Fig. 3 is the identity. Namely, in order to show that *Ptolemy yields pentagon*, we need not calculate anything (see [7, 15, 16, 17]): we just say that if two quadrilaterals sharing three vertices are both inscribed then the whole pentagon is inscribed, and the **data** concerning any of its quadrilaterals can be restored from the data of the two quadrilaterals.

What do we mean by **data**? In geometry, those can be edge lengths, angles, dihedral angles, areas, volumes, etc. But probably other **data** can come from interesting number theory and hence yield new invariants of (at least) braids and 3-manifolds.

We expect that many representations of the groups Γ and other groups (known or still to be discovered) can be explained by using this method. Probably, many statements and relations in the cluster algebra theory also follow from this method.

The general idea of the photography method belongs to the first named author, as well as the **possible strategy what to do in further directions** (see the last section). Most of the calculations are due to the second named author.

The paper is structured as follows. In Sec. 2, we give a solution to the pentagon equation using the Ptolemy identity and photography method. In Sec. 3, we give another solution to the pentagon equation using the areas and photography method. In Sec. 4, we give further directions on photography method.

1.1. Acknowledgements. On the way towards the present state of the art, the first named author did a lot of research jointly with I.M. Nikonov; the paper and the book coauthored with Nikonov are just a tiny bit of it. The present paper could not be written without Nikonov's collaboration.

The authors are extremely grateful to L.H. Kauffman for sharing their joy in working on this project, and to I.G. Korepanov who indicated to the first author the idea which led to the understanding of how much can be done with this "photography method". The authors are also grateful to Joshua Abraham, Zichang Han, and Seongjeong Kim for helpful discussion and comments.

The study was supported by the grant of Russian Science Foundation (No. 22-19-20073 dated March 25, 2022 "Comprehensive study of the possibility of using self-locking structures to increase the rigidity of materials and structures").

2. Two faces of the pentagon equation and solutions to them

The goal of the present section and the next section is to give two forms of the pentagon equation (as an action on lengths and as a matrix-form action on areas)

and give a solution to them. Let

(1)
$$f(a,b,c,d,x) = \frac{ac+bd}{x}$$

This is the well known Ptolemy formula for the other diagonal of the circumscribed quadrilateral with edge-lengths a, b, c, d and one diagonal of length x.

Now, we follow the discussion in [1]. Consider the hyperbolic plane $\mathbb{H}^2 = \{z \in \mathbb{C} | Im(z) > 0\}$ with metric $ds^2 = \frac{dx^2 + dy^2}{y^2}$ and curvature -1. In this model, geodesics are half-lines and half-circles perpendicular to the real axis. The map $f(z) = \frac{z-i}{z+i}$ transforms the upper half-plane model to the Poincaré unit disk model.

Let $A, B \in \partial \mathbb{H}^2$ be two points at the boundary of the hyperbolic plane. The hyperbolic distance between them is infinite, but the infinity is concentrated around $\partial \mathbb{H}^2$ and can be dealt with by using *horocycles* as follows (in the upper half-plane model of \mathbb{H}^2 , a horocycle centered at ∞ is a horizontal line, horocycles centered at other points are circles tangent to ∂H^2). Choose horocycles h_A and h_B centered at A and B (see Fig. 2 for the pictures in the upper half-plane and unit disk models). Let l_{AB} be the signed distance between the horocycles h_A and h_B (l_{AB} is zero if the horocycles are tangent and negative if the horocycles intersect each other). Denote $\lambda_{AB} = e^{l_{AB}/2}$, the *lambda length* of AB.

Given an *ideal* quadrilateral ABCD in \mathbb{H}^2 (a quadrilateral with all vertices at $\partial \mathbb{H}^2$) and a choice of horocycles around each of the vertices, one can prove that the lambda lengths for ABCD satisfy Ptolemy identity [22]:

(2)
$$\lambda_{AB} \cdot \lambda_{CD} + \lambda_{BC} \cdot \lambda_{DA} = \lambda_{AC} \cdot \lambda_{BD}.$$

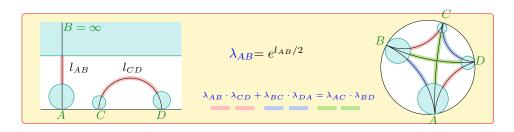


FIGURE 2. Lambda-lengths: removing infinity by horocycles

It is easy to show that given a, b, c > 0, one can construct (in a unique way up to isometry) an ideal hyperbolic triangle with a choice of horocycles at its vertices such that $a = \lambda_{BC}$, $b = \lambda_{AC}$, and $c = \lambda_{AB}$. Also, triangles can be attached to each other along the edges with the same lambda lengths. Therefore, given a triangulated polygon with positive numbers assigned to its edges and diagonals in the triangulation, one can construct an ideal hyperbolic polygon with horocycles assigned to its vertices such that for every edge and diagonal the assigned number will coincide with the corresponding lambda length. In particular, arbitrary positive numbers satisfying Ptolemy identity are realisable as the lambda lengths of the edges and diagonals of an ideal hyperbolic quadrilateral.

Consider two ideal hyperbolic triangles with lambda lengths of the edges a, b, xand c, d, x and glue them together along the edge x to get an ideal hyperbolic quadrilateral with lambda lengths of the edges a, b, c, d so that the edge of lambda length b is adjacent to the edge of lambda length c. By (2), $f(a, b, c, d, x) = \frac{ac+bd}{x}$ is the lambda length of the other diagonal of the quadrilateral.

Given a pentagon with vertices A_1, A_2, A_3, A_4, A_5 . Associate variables a, b, c, d, e to the edges A_1A_2, \dots, A_5A_1 . Associate variables x, y to the diagonals A_1A_3 and A_1A_4 .

Start doing the following flips. First, we leave the diagonal A_1A_3 untouched with label x; replace A_1A_4 with with A_3A_5 and put label z = f(x, c, d, e, y) on the new diagonal.

We get two diagonals with labels on them; these labels are x and some function on it. Perform this operation five times (each time to a different quadrilateral) until we get back to the diagonals A_1A_3 and A_1A_4 , see Fig. 3. At each step we get functions of a, b, c, d, e, x, y.

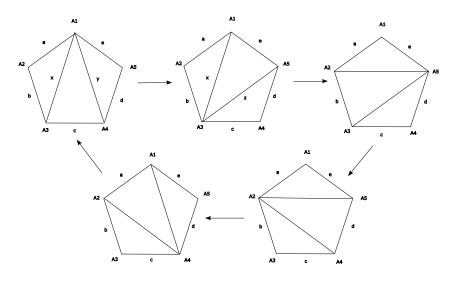


FIGURE 3. Flip the diagonals of a pentagon five times.

Lemma 2.1. The new labels will be x for A_1A_3 and y for A_1A_4 .

Proof. We just use the following obvious fact. If seven lengths are given arbitrarily, then one can construct an ideal hyperbolic pentagon with a choice of horocycles at its vertices such that the lambda lengths of the five edges and two diagonals are exactly the given seven lengths. This can be done by attaching three triangles to each other along the edges with the same lambda lengths. Then we apply the Ptolemy identity (2) five times (each time to a different quadrilateral) and complete the proof.

By the pentagon equation we mean that the composition of five transformation shown in Fig. 3 is the identical transformation. This equation can be written in various forms depending on what these operators act on.

From this, we can get solutions to the pentagon equation and actions of the braid group by using the function f. The function f gives an action of the pure braid group [17] on labelled triangulations where labels of edges remain rational

functions. The beauty of the above observation is that for the action of the braid group, we need not know what the formula really is, we only need to have Lemma 2.1.

The action of the pure braid group on labelled triangulations is an instance of the photography method. The data are the lengths and the data transmission rule is the Ptolemy identity. We start from the data and data transmission rule. They are natural because they correspond to some geometry. Finally we end up with an action of the pure braid group.

We can do other things with other data, say, with angles of hyperbolic triangles (the sum of angles is not π) or with triangles on the round sphere. For example, one can take angles of triangles and sets of axioms coming from Euclidean geometry (opposite angles of an inscribed quadrilateral sum to π) or Hyperbolic geometry (sums of opposite angles of an inscribed quadrilateral are equal) to write down the data transmission rules coming from flips.

3. Towards actions of the braid group inspired by Γ_n^4

In this section, we mention a way to get an action of the braid group inspired by the group Γ_n^4 which is related to a solution of the *pentagon equation*, which was communicated to the first named author by I.G. Korepanov. After several conversations, the authors realized that this solution can be interpreted as a partial case of the "photography method". First, we recall the definition of the group Γ_n^4 given in [16, 15].

Definition 3.1. The group Γ_n^4 is the group generated by

$$\{d_{(ijkl)} \mid \{i, j, k, l\} \subset \{1, \dots, n\}, |\{i, j, k, l\}| = 4\}$$

subject to the following relations:

- $\begin{array}{l} (1) \ d_{(ijkl)}^{2} = 1 \ for \ \{i, j, k, l\} \subset \{1, \dots, n\}, \\ (2) \ d_{(ijkl)}d_{(stuv)} = d_{(stuv)}d_{(ijkl)} \ for \ |\{i, j, k, l\} \cap \{s, t, u, v\}| < 3, \\ (3) \ d_{(ijkl)}d_{(ijlm)}d_{(jklm)}d_{(ijkm)}d_{(iklm)} = 1 \ for \ distinct \ i, j, k, l, m, \\ (4) \ d_{(ijkl)} = d_{(kjl)} = d_{(ilkj)} = d_{(ilkj)} = d_{(klij)} = d_{(jkli)} = d_{(lkji)} = d_{(lkji)} \ for \ distinct \ i, j, k, l, m, \end{array}$ distinct i, j, k, l.

Here $d_{(ijkl)}$ corresponds to the flip of diagonals in the quadrilateral *ijkl*. The third relation is the pentagon relation.

We will associate a 2×2 matrix to each generator of Γ_n^4 . Below we construct the matrix for $d_{(1234)}$, the matrices for other $d_{(ijkl)}$ are constructed similarly. The two diagonals divide a quadrilateral 1234 into 4 parts, the areas of the 4 parts are denoted by A, B, C, D, see Fig. 4.

Then the generator $d_{(1234)}$ flips the diagonal 13 to 24 of the quadrilateral 1234. It maps $\begin{pmatrix} A+C\\B+D \end{pmatrix}$ to $\begin{pmatrix} A+B\\C+D \end{pmatrix}$. We try to associate a matrix $\begin{pmatrix} a & b\\c & d \end{pmatrix}$ to d $d_{(1234)}$ such that

$$\begin{pmatrix} a & b \\ c & d \end{pmatrix} \begin{pmatrix} A+C \\ B+D \end{pmatrix} = \begin{pmatrix} A+B \\ C+D \end{pmatrix}.$$

Then

$$(1,1)\left(\begin{array}{c}A+C\\B+D\end{array}\right) = (1,1)\left(\begin{array}{c}A+B\\C+D\end{array}\right)$$

for all A, B, C, D implies that (a + c, b + d) = (1, 1).

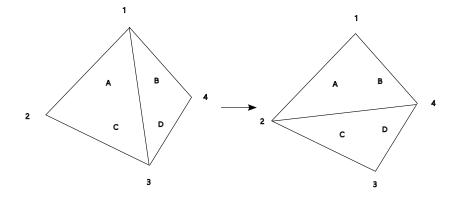


FIGURE 4. Flip the diagonals of a quadrilateral.

The inverse of the generator $d_{(1234)}$ flips the diagonal 24 to 13 of the quadrilateral 1234. The matrix associated to $d_{(1234)}^{-1}$ is

$$\left(\begin{array}{cc}a&b\\c&d\end{array}\right)^{-1} = \left(\begin{array}{cc}a&b\\1-a&1-b\end{array}\right)^{-1} = \left(\begin{array}{cc}\frac{1-b}{a-b}&\frac{-b}{a-b}\\\frac{a-1}{a-b}&\frac{a}{a-b}\end{array}\right) =: \left(\begin{array}{cc}a'&b'\\c'&d'\end{array}\right).$$

We find that (a' + c', b' + d') = (1, 1). Note that the matrices associated to $d_{(1234)}$ and $d_{(1234)}^{-1}$ are not equal in general.

Let ζ_i (i = 1, 2, 3, 4) be variables associated to the vertices of the quadrilateral, then we can construct the matrix of $d_{(1234)}$ explicitly as

(3)
$$\begin{pmatrix} \frac{\zeta_3-\zeta_2}{\zeta_4-\zeta_2} & \frac{\zeta_1-\zeta_2}{\zeta_4-\zeta_2}\\ \frac{\zeta_3-\zeta_4}{\zeta_2-\zeta_4} & \frac{\zeta_1-\zeta_4}{\zeta_2-\zeta_4} \end{pmatrix}.$$

Note that the sum of the elements in each column of this matrix is 1.

We verify that the matrices associated to the flips of diagonals satisfy the pentagon relation (see Fig. 3). Namely,

(4)
$$a_{1345}a_{1235}a_{2345}^{-1}a_{1245}^{-1}a_{1234}^{-1} = I_3$$

where a_{ijkl} is the 3 × 3 matrix associated to the flip of diagonals $d_{(ijkl)}$ in the quadrilateral ijkl which fixes a triangle in the pentagon 12345. Note that each triangulation of the pentagon consists of three triangles, each flip of the diagonals changes two of the three triangles and fixes the other one. The 3 × 3 matrix a_{ijkl} is obtained from the 2 × 2 matrix constructed for $d_{(ijkl)}$ by adding a diagonal entry 1 corresponding to the fixed triangle. By direct computation, we verify that

$$(5) \qquad \cdot \begin{pmatrix} 1 \\ \frac{\zeta_4 - \zeta_3}{\zeta_5 - \zeta_3} & \frac{\zeta_1 - \zeta_3}{\zeta_5 - \zeta_3} \\ \frac{\zeta_4 - \zeta_5}{\zeta_3 - \zeta_5} & \frac{\zeta_1 - \zeta_5}{\zeta_3 - \zeta_5} \\ 1 \end{pmatrix} \begin{pmatrix} \frac{\zeta_3 - \zeta_2}{\zeta_5 - \zeta_2} & \frac{\zeta_1 - \zeta_2}{\zeta_2 - \zeta_5} \\ \frac{\zeta_3 - \zeta_5}{\zeta_2 - \zeta_5} & \frac{\zeta_1 - \zeta_5}{\zeta_2 - \zeta_5} \\ 1 \end{pmatrix} \begin{pmatrix} 1 \\ \frac{\zeta_5 - \zeta_2}{\zeta_4 - \zeta_2} & \frac{\zeta_3 - \zeta_2}{\zeta_4 - \zeta_2} \\ \frac{\zeta_4 - \zeta_5}{\zeta_4 - \zeta_2} & \frac{\zeta_4 - \zeta_3}{\zeta_4 - \zeta_2} \end{pmatrix}.$$

Note that all generators of Γ_n^4 are involutions while these matrices are not. So, formally, this is not a representation of Γ_n^4 , though it does give rise to an action of the pure braid group on labelled triangulations (see [15]).

The Korepanov's solution is another instance of the photography method. The data are areas and the data transmission rule is (3). We start from the data and data transmission rule. They are natural because they correspond to some geometry. Finally we end up with an action of the pure braid group.

4. Towards an algorithm: How it works and what to do further

In this section we give a general strategy for how to solve various equations (like the pentagon) and give representations of various groups (like Γ) by using very mild data. We consider states of an object in question (e.g., triangulations of a manifold). We consider moves between states (say, Pachner moves, flips). We consider some data together with a data transformation law which should be natural and sufficient.

For data we can take, say, edge lengths (or λ -lengths), by a natural data transformation law we consider, say, the Ptolemy transformation. It is *natural* because it originates from some geometry, and the data is *sufficient* because the edge-lengths (λ -lengths) of *any* triangulation (state) uniquely define the data of any other state. See Sec. 2.

This leads to a formula (in our case, the Ptolemy formula) which can be treated as a function (the way of rewriting lengths). Geometric naturality guarantees that the function will satisfy certain equation (in our case, Ptolemy yields pentagon). Hence, Lemma 2.1 can be checked by a brute force algorithm [15]. After such a purely algebraic proof, one can completely forget about what the initial objects come from (lengths are natural numbers satisfying some mild conditions), and take abstract variables.

We also describe some possible caveats which may appear in constructing these solutions, representations, and invariants, and give possible ways to overcome it. Also, we indicate possible applications of this method in various branches of mathematics.

1. Space with data. Given a *homogeneous* space S with **data** which is invariant under the group of isometries. **Examples: Euclidean space, Lobachevsky** space, Spheres, other homogeneous spaces.

2. Nice family: for an integer k, on S we have a family of "nice k-objects" so that through each k points there exists a unique nice k-object. **Examples:** k = 3, Euclidean space, 2-dimensional sphere, hyperbolic space. **Caveats:** For \mathbb{R}^2 we need not only circles, but also lines, for the hyperbolic plane we also need horocycles and equidistants. Moreover (see further) sometimes we have to deal with coincident points; in this case we have to justify our methods.

3. A formula for data (existence). By putting together two k-tuples of points (two vertices of a (k-1)-simplex, we get a bypiramid where the whole data can be restored from the data for the two k-tuples. **Examples:** Two inscribed triangles give rise to an inscribed quadrilateral, where the second diagonal is expressed in terms of the first.

4. With or without family. Sometimes, the photography method works without any "nice family".

5. From formula to function. Functions are sometimes algebraic; variables can be abstract. The pentagon equation deals with sides of a pentagon on the Euclidean space, hence, with non-negative real numbers. However, the implication "Ptolemy yields Pentagon" for the function $x \to \frac{ac+bd}{x}$ can be proved by purely algebraic methods.

Hence, we can use it **not for numbers**, but rather, for **variables** or other **abstract objects**. This led to the action of pure braid groups [15, 16] on triangulations with edges marked by Laurent polynomials.

Similarly, the beautiful formula from section due to I.G. Korepanov [14] originates from **areas of quadrilaterals**¹, however for ζ_i one can take variables ζ from some field. Similar problems were studied in [10, 11, 12, 13].

In two words: one takes a fact known from geometry (maybe school geometry like the Ptolemy for an inscribed quadrilateral, obtains some **corollaries** from it which can be proved **elementarily from the geometrical point of view**, and then since the equations hold, they should have an algebraic proof!

6. Summary of caveats and ways to overcome them. One of the main difficulties the authors of [15] met in knot theory was an attempt to pass from braid invariants (there are lot of them coming from Γ_n^4) to knot invariants. The problem was division by zero: the solution to the equation xy = ac + bd in y is not unique once ac + bd = 0.

However, one can apply either: a brute force methods (as I.M. Nikonov did in [20], see also [18, 19]) when one deals with some rings, stabilisations, equivalence types or by using some methods like blowing up in algebraic geometry (there is more than one line passing through two coinciding points, but we can make points distinct by some blow-up). This is not realised yet.

7. Further directions. In Fig. 1 one can see the "Cluster algebra flower". Lots of leaves of it are already related to the groups Γ . In [20] one gets braids and manifolds.

Among further directions which may appear in further papers, we mention just two: In topology: passing from braids to knots, passing from 3-manifolds to 4-manifolds etc. In group theory: deeper understanding the structure of the group Γ themselves.

In this paper we work with the pentagon relation, hence, we do something with 3-manifolds. The reader can choose a subject according to his/her preferences and try to find the photography method there!

References

- [1] A. Felikson, Ptolemy Relation and Friends, arXiv:2302.06379.
- [2] V.V. Fock, L.O. Chekhov, A quantum Teichmüller space, Theor Math Phys 120:3 (1999) 1245–1259.
- [3] S. Fomin and A. Zelevinsky, Cluster algebras I: Foundations, J. Amer. Math. Soc. 15 (2002) 497–529.

¹This solution was communicated to the first named author by I.G. Korepanov, but the **method of obtaining it** was recognized by the first author by himself.

- [4] S. Fomin and A. Zelevinsky, Cluster algebras II: Finite type classification, Invent. Math. 154:1 (2003) 63–121.
- [5] I.M. Gelfand, M.M. Kapranov, A.V. Zelevinsky, Discriminants, resultants, and multidimensional determinants, Springer, 2008.
- [6] L.H. Kauffman, S. Lins, Temperley-Lieb Recoupling Theory and Invariants of 3-Manifolds, Princeton University Press, 1994.
- [7] S. Kim, V.O. Manturov, Artin's braids, braids for three space, and groups Γ_n^4 and G_n^k , J. Knot Theory Ramifications **28**:10 (2019) 1950063.
- [8] L. Kauffman, V. O. Manturov, I. M. Nikonov, S. Kim, Photography principle, data transmission, and invariants of manifolds, arXiv:2307.03437
- [9] A.N. Kirillov, N.Y. Reshetikhin, Representations of the algebra Uq(sl₂), q-orthogonal polynomials and invariants of links, in *Infinite dimensional Lie algebras and groups*, Adv. Ser. In Math. Phys. 7, World Scientific, Singapore (1988), 285–339.
- [10] I. G. Korepanov, S. Saito, Finite-dimensional analogues of the string $s \leftrightarrow t$ duality and the pentagon equation, *Theoret. and Math. Phys.* **120**:1 (1999), 862–869.
- [11] I.G. Korepanov, SL(2)-Solution of the Pentagon Equation and Invariants of Three-Dimensional Manifolds. *Theoret. and Math. Phys.* 138, 18–27 (2004).
- [12] I.G. Korepanov, N.M. Sadykov, Pentagon Relations in Direct Sums and Grassmann Algebras, SIGMA 9 (2013) 030.
- [13] I.G. Korepanov, Two-cocycles give a full nonlinear parameterization of the simplest 3–3 relation, Lett Math Phys 104 (2014) 1235–1261.
- [14] I.G. Korepanov, Private communication to V.O. Manturov, 2019.
- [15] V.O. Manturov, D. Fedoseev, S. Kim, I. Nikonov, Invariants And Pictures: Low-dimensional Topology And Combinatorial Group Theory, Series On Knots And Everything 66, World Scientific, 2020.
- [16] V.O. Manturov, D. Fedoseev, I. Nikonov, Manifolds of triangulations, braid groups of manifolds, and the groups Γ^k_n In:Garanzha, V.A., Kamenski, L., Si, H. (eds) Numerical Geometry, Grid Generation and Scientific Computing. Lecture Notes in Computational Science and Engineering, vol 143. Springer, Cham., 2021, 13–36.
- [17] V.O. Manturov, D. Fedoseev, S. Kim, I. Nikonov, On groups G_n^k and Γ_n^k : A study of manifolds, dynamics, and invariants, *Bull. Math. Sci.* **11**:2 (2021) 2150004.
- [18] V.O. Manturov, Realisability of G_n^3 , realisability projection, and kernel of the G_n^3 -braid presentation, arXiv:2210.13338.
- [19] V.O. Manturov, I. Nikonov, On an invariant of pure braids, arXiv:2303.04423.
- [20] V.O. Manturov, I. Nikonov, The groups Γ_n^4 , braids, and 3-manifolds, arXiv: 2305.06316.
- [21] S. Matveev, Algorithmic topology and classification of 3-manifolds, Springer-Verlag Berlin Heidelberg, 2007.
- [22] R. Penner, The decorated Teichmüller space of punctured surfaces, Comm. Math. Phys. 113, n.2 (1987), 299–339.
- [23] V. G. Turaev, O. Ya. Viro, State sum invariants of 3-manifolds and quantum 6j-symbols, Topology 31:4 (1992), 865–902.

Moscow Institute of Physics and Technology, Moscow 141700, Russia, Nosov Magnitogorsk State Technical University, Zhilyaev Laboratory of Mechanics of Gradient Nanomaterials, 38 Lenin Prospect, Magnitogorsk, 455000, Russian Federation, vomanturov@yandex.ru

Yanqi Lake Beijing Institute of Mathematical Sciences and Applications, Beijing 101408, China, wanzheyan@bimsa.cn