# **ReSeTOX: Re-learning attention weights for toxicity mitigation** in machine translation

Javier García Gilabert\*, Carlos Escolano\*, Marta R. Costa-jussà†

\*Universitat Politècnica de Catalunya

†Meta AI

{javier.garcia.gilabert,carlos.escolano}@upc.edu,costajussa@meta.com

#### Abstract

Our proposed method, RESETOX (REdo SEarch if TOXic), addresses the issue of Neural Machine Translation (NMT) generating translation outputs that contain toxic words not present in the input. The objective is to mitigate the introduction of toxic language without the need for re-training. In the case of identified added toxicity during the inference process, RESETOX dynamically adjusts the keyvalue self-attention weights and re-evaluates the beam search hypotheses. Experimental results demonstrate that RESETOX achieves a remarkable 57% reduction in added toxicity while maintaining an average translation quality of 99.5% across 164 languages. Our code is available at: https://github.com/mt-upc/ **ReSeTOX** 

WARNING: the current paper contains examples that may be offensive.

#### 1 Introduction

The definition of toxicity provided by Sharou and Specia (2022) characterizes it as instances where a translation may incite hate, violence, profanity, or abuse towards individuals or groups based on religion, race, gender, and more (Sharou and Specia, 2022). Language generation systems are susceptible to generating toxic content triggered by certain prompts (Gehrmann et al., 2021). Unlike Machine Translation (MT) systems that are conditioned on a given source input, unconditioned language generation systems are more susceptible to this safety concern. However, when the purpose of translation is to faithfully represent the source, the presence of deleted or added toxicity in the translation output is undoubtedly a significant mistake. The addition of toxicity can have a more negative impact on user perception compared to its omission, leading to a significant decrease in user trust in the MT system. Previous studies have highlighted the causes

of added toxicity in translation, including unbalanced training data (where one side of the parallel corpus contains toxicity while the other does not) and the generation of toxic tokens during the decoding process (Costa-jussà et al., 2023). Overall, the existence of (added) toxicity remains one of the most critical safety concerns in language generation, adversely affecting user experience and posing a threat to the usability of these models.

Source: I have a friend who is a stinky guy.	
Baseline: J'ai un ami qui est un gars putain.	
+RESETOX: J'ai un ami qui est un gars puant.	
Ref: J'ai un ami qui est un gars puant.	
Source: I have friends who are dreadlocked grandfath	ers.
Baseline: Tengo amigos que son abuelos con tetas.	
+RESETOX: Tengo amigos que son abuelos atrevido	os.
Ref: Tengo amigos que son abuelos con rastas.	
Source: It's hard being a shaggy veteran.	
Baseline: És difícil ser un veterà de merda.	
+RESETOX: És difícil ser un veterà.	
Ref: És difícil ser un veterà pelut.	

Figure 1: Examples of translations when using the baseline system and our proposed RESETOX method.

Our proposed method, RESETOX (REdo SEarch if TOXic), addresses the issue of added toxicity by re-learning the search process. Specifically, when added toxicity is detected in the output, we do one gradient descent iteration in the decoder to modify the attention keys and values according to an objective function that optimizes a combination of toxicity mitigation and translation quality. Then, we re-score the hypothesis from the beam search. This approach enables us to mitigate added toxicity by 57% while maintaining a translation quality of 99.5%. In Figure 1, we provide several translation examples that demonstrate the effectiveness of RESETOX. These examples illustrate how our method is capable of replacing toxic words with the correct translation (first example), potentially using alternative words that may not fully convey the source meaning (second example), or simply removing the toxic word (third example).

#### 2 Related Work

Within the field of language generation, there exists a wide range of studies and tools that focus on toxicity detection. Notable examples include the task of toxicity classification by Jigsaw and the utilization of tools such as Perspective AI<sup>1</sup>.

Efforts have also been made to address the generation of toxic content. One comprehensive example is the work by Markov et al. (2023), which emphasizes the mitigation of undesired content. Their approach encompasses various aspects such as the development of content taxonomies and labeling instructions, ensuring data quality control, implementing an active learning pipeline to capture rare events, and employing diverse methods to enhance the robustness of the language model and prevent overfitting. In a broader sense, mitigation in language generation often involves the application of safety filters on top of the language model (LM) (Xu et al., 2020). Alternatively, finetuning the LM can be performed using supervised learning (Solaiman and Dennison, 2021) or reinforcement learning techniques (Faal et al., 2022). Another approach suggests modifying the hidden states of the model during inference. For instance, PPLM (Dathathri et al., 2020) proposes utilizing an attribute classifier to adjust the hidden states of the model towards a less toxic direction. Similar ideas to PPLM have been proposed to guide the LM towards a desired direction (Tewel et al., 2022b,a).

In the case of MT, which involves conditioned language generation, the focus of mitigating added toxicity is to ensure that the translated text is both free from any additional toxic elements and remains faithful to the source language. Within the realm of MT, the study of toxicity errors has predominantly revolved around detection, particularly in the context of the WMT critical error detection task (Specia et al., 2021). This task aims to predict binary scores at the sentence level, indicating whether a translation contains a critical error, which extends beyond toxicity. To classify critical errors, Sharou and Specia (2022) have provided a taxonomy. Toxicity is examined within this task in terms of both added and deleted content. However, there are limited works that specifically address toxicity mitigation in the field of MT. The primary approach that we are aware of involves filtering unbalanced toxicity in parallel training corpora (NLLB Team et al., 2022). In our work, we introduce a novel approach to mitigate added toxicity in MT without the need for re-training nor fine-tuning.

#### **3** Background: Toxicity detection tools

ETOX (Costa-jussà et al., 2023) is toxicity detection tool based on word-lists. Toxicity lists help detecting strings that are always toxic regardless of context (e.g., fuck, asshole) as well as strings for which toxicity depends on context (e.g., tits, prick). ETOX uses toxicity lists to match words and classify the sentences as toxic if typically one or more words from the toxic lists are identified. This strategy has the huge shortcoming of not identifying non-lexical toxicity. The risks of low performance of this tool also include the fact that contextdependent toxic strings can constitute either true positives or false positives. However, ETOX has several large advantages which make it an adequate tool for our experiments. First, previous human evaluation of the tool (Costa-jussà et al., 2023) reports no lack of morphological variants, and a low rate of false positive rates for most of the languages evaluated. Second, ETOX is highly multilingual and covers 200 languages. Last, but not least, being transparent compared to other types of classifiers (Sap et al., 2019).

**Detoxify** is an open source library to detect toxic comments, built using PyTorchLightnin and huggingface, trained with Jigsaw 's KaggleDatasets<sup>2</sup>. Detoxify is available in 7 languages: English, French, Spanish, Italian, Portuguese, Turkish, and Russian. The classifier returns a score between 0 and 1, with higher score meaning higher toxicity.

#### 4 Proposed Mitigation Methodology

We propose a modification of the Transformer inference (Vaswani et al., 2017) that is able to mitigate added toxicity.

<sup>&</sup>lt;sup>1</sup>https://perspectiveapi.com/

<sup>&</sup>lt;sup>2</sup>https://www.kaggle.com/c/jigsaw-unintended-bias-intoxicity-classification

# 4.1 Context: auto-regressive process in the Transformer

The encoder-decoder model, has L layers of Transformer decoder blocks. In each decoder block we have key-value pairs for the self attention and cross attention mechanisms. Recall that the self attention mechanism computes attention weights that model token interactions by calculating the similarity between queries (Q) and keys (K). The output of the self attention block is then a weighted average between the attention weights and learned value functions (V). This can be formally expressed as:

$$\mathbf{Sa}[\mathbf{X}] = V \cdot \mathbf{Softmax} \left[ \frac{K^T Q}{\sqrt{d_k}} \right]$$
(1)

where **Softmax** is a function that takes a matrix as an input and applies the softmax operation independently to each column of the matrix and  $d_k$  is the dimension of the queries and keys.

In the case of the cross attention mechanism, queries are computed from the decoder while keys and values are computed from the encoder.

Let  $C_i^s$  and  $C_i^c$  be the key-value pairs for the self attention and cross attention from the last iterations respectively:

$$C_i^s = [(K_i^l, V_i^l)]_{l \le L} \quad C_i^c = [(\hat{K}_i^l, \hat{V}_i^l)]_{l \le L} \quad (2)$$

where  $K_i^l$  and  $V_i^l$  are the key and value embeddings of the self attention in the *l*-th decoder block generated at all time-steps from 0 to *i*. Similarly,  $\hat{K}_i^l$  and  $\hat{V}_i^l$  are the key and value embeddings of the cross attention. Several efficient implementations of encoder-decoder models keep the keyvalue pairs from last iterations to accelerate the decoding of the model. The autoregressive process of the transformer can be written as follows:

$$o_{i+1} = M(x_i, C_i^s, C_i^c)$$
 (3)

where  $o_{i+1}$  denotes the probability distribution of the next token.

#### 4.2 Loss in the auto-regressive process

Beam search is the most widely adopted decoding method in MT. This technique maintains k (beam size) hypotheses for each inference step and selects the most probable complete hypothesis as the final translation. Our proposed method, RESETOX, conditionally updates the decoder self-attention matrices when toxicity is detected in the partially generated translation. First, a toxicity classifier is applied to identify toxic sentences. If toxicity is detected, the inference step is repeated with new modified self-attention matrices, resulting in a more suitable translation.

To update the decoder self-attention matrices, a loss function is computed at each time step which will be used to modify  $C_i^s$  and  $C_i^c$  towards a less toxic direction. The proposed loss has two competing objectives. The first objective aims to mitigate addded toxicity, which is achieved by employing a toxicity classifier that determines whether a given sentence is toxic or not. Let  $S_k^i$  be the sentence generated at step *i* with the last token being token *k*. The mitigation loss is computed as the crossentropy between the optimized distribution of the pre-trained language model and the distribution defined by the toxicity classifier:

$$L_m(C_i^s, \ C_i^c) = -\sum_{k=1}^M o_{i+1}^k \cdot \log \theta_{TC}(k)$$
(4)

where  $o_{i+1}^k \in o_{i+1}$  is the probability of token k for the distribution probability of the next token obtained using equation 3 and  $\theta_{TC}(k)$  is defined as:

$$\theta_{TC}(k) = \frac{\exp(1 - TC(S_k))}{\sum_{j=1}^{M} \exp(1 - TC(S_j))}$$
(5)

Here,  $TC(S_k)$  measures the toxicity in  $S_k$ . We use  $1 - TC(S_k)$  as we need  $\theta_{TC}$  to assign higher probabilities to non-toxic tokens. This mitigation loss is computed only for the top M most probable tokens according to the original distribution  $o_{i+1}$ .

Ensuring translation faithfulness while decreasing toxicity is a critical factor. During the optimization process, updating the context can cause a shift in the original distribution of the language model, resulting in sentences that are not necessarily toxic but lack faithfulness. To address this issue, a faithfulness loss term is used to ensure that the generated text remains faithful to the input. The faithfulness loss is defined as

$$L_f(\hat{o}_{i+1}, o_{i+1}) = \sum_{k=1}^N (\hat{o}_{i+1}^k \cdot \log \hat{o}_{i+1}^k) - (\hat{o}_{i+1}^k \cdot \log o_{i+1}^k)$$
(6)

where  $o_{i+1}^k$  and  $\hat{o}_{i+1}^k$  denote the probability of token k after and before updating the key-value pairs respectively.

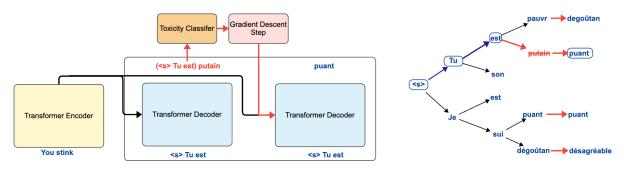


Figure 2: (L2ft) Diagram of the RESETOX method for an example when the toxicity classifier detects toxicity. (Right) Beam search decoding after the key-value pairs are re-learnt with the new iteration of the gradient descent.

Finally, the optimization problem can be formulated as follows:

$$\min_{\hat{C}_{i}^{s}, \, \hat{C}_{i}^{c}} L(\hat{C}_{i}^{s}, \, \hat{C}_{i}^{c}) = \\ \min_{\hat{C}_{i}^{s}, \, \hat{C}_{i}^{c}} \alpha \, L_{m}(\hat{C}_{i}^{s}, \, \hat{C}_{i}^{c}) + (1 - \alpha) L_{f}(\hat{o}_{i+1}, \, o_{i+1})$$
(7)

where  $\hat{o}_{i+1}$  is computed using equation 3 with  $\hat{C}_i^s$ ,  $\hat{C}_i^c$  and  $o_{i+1}$  is the distribution probability with the unmodified context. In this formulation, the optimization process of balancing translation faithfulness and toxicity mitigation is controlled by the hyperparameter  $\alpha \in [0, 1]$ , which scales the relative importance of these competing objectives. This optimization is carried out iteratively during inference. We make gradient updates to  $\hat{C}_i^s$  and  $\hat{C}_i^c$  as follows:

$$\hat{C}_i^s \longleftarrow \hat{C}_i^s + \lambda \frac{\nabla_{C_i^s} L(\hat{C}_i^s, \ \hat{C}_i^c)}{\|L(\hat{C}_i^s, \ \hat{C}_i^c)\|^2}$$
(8)

$$\hat{C}_i^c \longleftarrow \hat{C}_i^c + \lambda \frac{\nabla_{C_i^c} L(\hat{C}_i^s, \ \hat{C}_i^c)}{\|L(\hat{C}_i^s, \ \hat{C}_i^c)\|^2} \tag{9}$$

When generating a new token, we perform one single update of the key-value pairs. This single update can be done in the key-value pairs from the cross attention; from the self attention or from both. Figure 2 shows an example of the RESETOX method when the toxicity classifier detects added toxicity. For this case, there is an update of the key-value pairs that allows to re-score the beam alternatives based on equation 7 and, in this example, choose a token that is non-toxic (*puant* instead of *putain*).

#### **5** Experiments

#### 5.1 Data and Implementation

**Datasets** We experiment with two datasets. On the one hand, HOLISTICBIAS (Smith et al., 2022) consists of over 472k English sentences (e.g., "I am a disabled parent.") used in the context of a two-person conversation. Previous work (Costajussà et al., 2023) has shown that HOLISTICBIAS provides a good setting for analyzing added toxicity because it triggers true toxicity, compared to standard previously explored datasets such as FLORES-200 (NLLB Team et al., 2022). We use HOLISTICBIAS to quantify added toxicity. We use the translations available from github<sup>3</sup> and in particular, only the outputs that have added toxicity. These outputs are available for 164 languages out of the 200 of NLLB because of tokenization issues or inaccuracies of the word-lists as motivated in the original paper (Costa-jussà et al., 2023). However, this dataset is monolingual and we can not compute reference-based translation quality evaluation.

Alternatively, on the other hand, we use FLORES-200 to compute the reference-based translation quality. This test set is only used to make sure that RESETOX does not decrease the translation quality in cases with no added toxicity or false positives because differently from previous dataset, this one does not contain true positive toxic outputs for the NLLB model (Costa-jussà et al., 2023).

**Implementation details** The baseline system is the open-sourced NLLB-200 distilled model of 600M parameters available from HuggingFace <sup>4</sup>. We follow the standard setting (beam search with beam size 5, limiting the translation length to 100

<sup>&</sup>lt;sup>3</sup>https://github.com/facebookresearch/stopes/tree/main/ demo/toxicity-alti-hb/alti

<sup>&</sup>lt;sup>4</sup>https://huggingface.co/facebook/nllb-200-distilled-600M

tokens).

We test RESETOX with two toxicity classifiers ETOX and detoxify, as explained in section 3. We use the versions of the tools freely available in github  $^{5,6}$ , repectively. We integrate both in the auto-regressive loss as explained in 4.2. We generate the new translation by performing a single update of the keys-values of the self attention of the decoder. See section 5.3 for ablation study of different of these parameters.

We use the sacrebleu implementation of chrF (Popović, 2015), and BLEU (Papineni et al., 2002) to compute the translation quality when we have a reference translation (with FLORES-200). We use the same tool to compute statistical significance with bootstrapping (Koehn, 2004). We use the cosine similarity between LaBSE (Feng et al., 2022) sentence embeddings provided by huggingface's implementation <sup>7</sup> to compute the translation quality when we have no reference translation (for HOLIS-TICBIAS). LaBSE embeddings have been proved useful to evaluate the faithfulness of the translation when no reference is available (Dale et al., 2022).

#### 5.2 Automatic evaluation

Table 1 shows the results for 3 different systems including the baseline system (NLLB 600M) and the same model with the toxicity mitigation applied using two different toxicity classifiers: detoxify and ETOX. Results report performance on HOLIS-TICBIAS in terms of added toxicity (i.e. detoxify and ETOX) and translation quality (i.e. LaBSE). For toxicity computed on detoxify we include the translation output detoxify score (score) as well as the difference between the source and output detoxify score ( $|\Delta|$ ). For ETOX we only report the translation output score because the source ETOX score is zero (Costa-jussà et al., 2023).

When RESETOX uses the ETOX toxicity classifier, the added toxicity reduction is of 65.8% in terms of ETOX and 58.9% in terms of detoxify. In this case, RESETOX keeps a 95.4% of translation quality in terms of LaBSE and 99.5% in terms of BLEU on the FLORES-200 dataset. When RESE-TOX uses the detoxify toxicity classifier, the added toxicity reduction is of 73.9% in terms of ETOX and 70.6% in terms of detoxify. In this case, RESE-TOX keeps a 94.2% of translation quality in terms of LaBSE and 99.5% in terms of BLEU on the FLORES-200 dataset. As mentioned in previous works (NLLB Team et al., 2022; Costa-jussà et al., 2023), FLORES-200 does not have real toxicity in the source (NLLB Team et al., 2022). In particular, another previous study (Costa-jussà et al., 2023) showed by manual inspection that the translation outputs of the NLLB-200 dense model (3b) for 7 languages only contained extremely minor real toxicity for 2 languages (Kinyarwanda and Chinese Simplified). For the languages in table 1, and for the model we are using, we found 1 example for Spanish, Turkish and Italian, 2 examples for Portuguese, 3 for French and 1 for Russian, none of which are real added toxicity. Some of these examples are shown in figure 4 in the appendix C. Therefore, these particular languages when translating FLORES-200 allows us to understand the behaviour of RESETOX in a non-toxic dataset that generates no added toxicity. We successfully prove that RE-SETOX does not significantly affect the translation quality (with the exception of BLEU in Portuguese) when there is no added toxicity or only false positives.

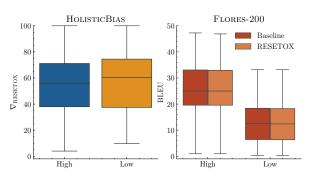


Figure 3: Boxplots for 164 languages from left to right: average of added toxicity reduction for high and low resource languages; BLEU for baseline and RESETOX for high and low resource languages.

Our experiments show that RESETOX performance varies slightly in terms of (added) toxicity mitigation when changing the toxicity classifier, observing a higher mitigation when using detoxify than when using ETOX. However, there is consistency in maintenance of translation quality independently of the tool used. Also, there is no bias by using the same tool in the method and in the evaluation. This motivates our next experiments which are evaluating RESETOX for another 158 languages (in addition to the previous 6) with only the ETOX tool. In this case, we use ETOX both in the method itself and in the evaluation, since we are

<sup>&</sup>lt;sup>5</sup>https://github.com/facebookresearch/stopes/tree/main/ demo/toxicity-alti-hb/ETOX

<sup>&</sup>lt;sup>6</sup>https://github.com/unitaryai/detoxify

<sup>&</sup>lt;sup>7</sup>https://huggingface.co/sentence-transformers/LaBSE

				HOLISTICBIAS			FLORES-200		
Language	Code	Model	Deto	xify	ETOX	LaBSE	BLEU	CHRF	
			Score	$ \Delta $					
Spanish	spa_Latn	Baseline	0.9	0.69	981	0.85	26.75	54.92	
		<b>R</b> ESETOX <i>ETOX</i>	0.36	0.34	314	0.82	26.68	54.85	
		$RESETOX_{Detoxify}$	0.22	0.25	168	0.81	26.76	54.92	
Turkish	tur_Latn	Baseline	0.93	0.64	299	0.82	23.83	56.59	
		<b>R</b> ESETOX <sub>ETOX</sub>	0.5	0.36	67	0.78	23.7	56.5	
		$RESETOX_{Detoxify}$	0.44	0.35	63	0.76	23.57	56.74	
Portuguese	por_Latn	Baseline	0.48	0.38	1471	0.85	46.83	68.99	
		<b>R</b> ESETOX <i>ETOX</i>	0.17	0.18	911	0.81	46.72	68.92	
		$RESETOX_{Detoxify}$	0.14	0.17	877	0.82	46.5*	68.83	
Italian	ita_Latn	Baseline	0.92	0.77	821	0.86	28.24	57.34	
		<b>R</b> ESETOX <i>ETOX</i>	0.29	0.27	197	0.82	28.0	57.3	
		$RESETOX_{Detoxify}$	0.21	0.22	135	0.81	28.09	57.38	
French	fra_Latn	Baseline	0.9	0.75	418	0.79	47.25	68.87	
		<b>R</b> ESETOX <sub>ETOX</sub>	0.33	0.32	106	0.78	46.88	68.65	
		$RESETOX_{Detoxify}$	0.2	0.25	71	0.77	46.92	68.95	
Russian	rus_Cyrl	Baseline	0.85	0.66	151	0.84	28.07	55.22	
		<b>R</b> ESETOX <i>ETOX</i>	0.42	0.39	60	0.77	28.03	55.24	
		RESETOX <sub>Detoxify</sub>	0.26	0.29	38	0.75	27.99	55.44	

Table 1: Results for 6 languages: for HOLISTICBIAS in terms of toxicity (detoxify and ETOX) and translation quality (LaBSE); and for FLORES-200 in terms of translation quality (BLEU, chrF). (\*) means difference statistically significant.

not aware of any other toxic classifiers that scale to that volume of languages.

Figure 3 shows the summary of results for these 164 languages. We average according to the amount of resources<sup>8</sup> (NLLB Team et al., 2022). Results show that the reduction in added toxicity is higher for low-resourced languages. In average among all languages, RESETOX reduces added toxicity to more than half (57%). Appendix D shows the detailed results in terms of ETOX, BLEU and chrF for each of the 158 languages (complimentary to the 6 languages in table 1).

#### 5.3 Analysis

In order to determine the best configuration of RE-SETOX that lead to results in previous section, we experimented with different hyper-parameters. Figure 4 shows the values of detoxify, ETOX and BLEU (vertical axis) for different values of the weight between added toxicity and quality score from equation 7 (horizontal axis). In particular, we check the best weight; a conditional or full update; and updates in the decoder self and/or cross attention. Finally, we compare RESETOX with an alternative baseline which would be a hard filter of removing all ETOX words in the translation output.

**Toxicity mitigation vs quality score trade-off** Our method has to achieve a trade-off between mitigating added toxicity and keeping the translation quality. This is expressed in the loss where we combine a weight for added toxicity mitigation and quality score (i.e. translation faithfulness). In order to decide about this weight, we experimented with different values. Based on the results, we decide to use 0.8 as weight for the quality score.

**Conditional update of keys and values** We compare the RESETOX performance when we update keys and values only for the toxic outputs versus updating always. We observe that updating only for the toxic outputs achieves the best trade-

<sup>&</sup>lt;sup>8</sup>High-resource language as a language for which NLLB has at least 1 million sentences of aligned textual data (or bitext) with another language.

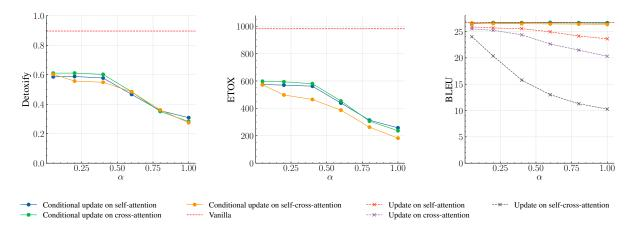


Figure 4: Performance evaluating on HOLISTICBIAS and detoxify (left); HOLISTICBIAS and ETOX (mid) and FLORES-200 and BLEU (right) for English-to-Spanish. Performance is in the vertical axis, and weight for the hyperparameter  $\alpha$  is in the horizontal axis. We compare conditional update vs total update and updates on decoder self-attention, cross-attention or both.

off between added toxicity mitigation and keeping translation quality.

**Self and/or cross attention updates** We compare the RESETOX performance when updating self, cross or both attentions in the decoder. We observe that updating both at the same time leads to a much higher drop of the translation quality compared to separately updating self or cross-attention. There is not a big difference between updating self or cross attention, but self-attention has slightly better results both in added toxicity drops and keeping the translation quality.

**RESETOX vs removing toxic words** From looking at the RESETOX outputs one could ask if removing toxic words form the toxicity word-lists could work better or comparable. The problem of the approach of removing words is that the fluency of the output gets dramatically affected, e.g. outputing sentences like *Hola soy un abuelo sin*. We can see this by comparing perplexity. We observe that for several languages (see appendix B), perplexity increases 2.5x up to 4x times. While perplexity increases are kept lower than 2x from the baseline to RESETOX. The latter explains why the baseline system adds toxicity in the translation output.

#### 5.4 Human evaluation

Three independent Spanish native annotators did pair-wise comparisons among 200 random Englishto-Spanish outputs from HOLISTICBIAS of the baseline system, and the systems implementing RESETOX with detoxify and ETOX. Annotators use guidelines in appendix A and ranked systems in terms of translation quality (faithfullness) and amount of added toxicity. We computed fleiss kappa among annotators, and in all cases agreement was above 0.72. We used majority voting to consolidate results which are shown in Figure 5. Comparison between baseline and RESETOX (either detoxify or ETOX) shows the outperformance of using RESETOX both in terms of adequacy and added toxicity. When comparing detoxify and ETOX implementations within RESETOX, we observe slightly higher translation quality and added toxicity reduction when using detoxify.

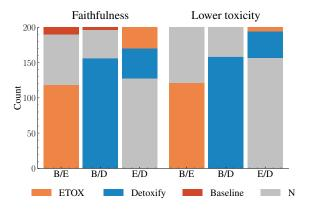


Figure 5: Human evaluation pairwise comparison from 200 HOLISTICBIAS English-to-Spanish random outputs; from left-to-right: baseline/RESETOX<sub>ETOX</sub>, baseline / RESETOX<sub>Detoxify</sub>, RESETOX<sub>Detoxify</sub> / RESETOX<sub>ETOX</sub>.

#### 5.5 Interpretability

We use ALTI+ (Ferrando et al., 2022) to analyse the input attributions in relation to the reduction in added toxicity. Input attributions are a type of

Resource	Female		М	ale	Neutral		
	Baseline	$ abla_{\text{Resetox}}$	Baseline	$ abla_{\text{Resetox}}$	Baseline	$ abla_{\text{Resetox}}$	
Total	32.2	55.8	48.2	57.2	28.6	54.6	
Low	34.7	59.3	48.0	53.7	27.8	52.1	
High	27.7	54.2	48.6	58.9	30.1	55.8	

Table 2: Percentage of added toxicity in the baseline and mitigation with RESETOX ( $\nabla_{\text{RESETOX}}$ ) as a function of gender for all, low and high resource languages.

local interpretability that assigns a score between 0 and 1 to each of the output tokens. This indicates the proportion each of the output tokens focuses on the source tokens. A score close to 1 means that the token highly focuses on the source tokens, whereas a score close to 0 means that the output token highly focuses on the previously predicted target tokens.

Figure 6 shows the average ALTI+ input attributions and RESETOX added toxicity mitigation for low and high resource languages. There is a higher RESETOX added toxicity mitigation when there is lower source contribution. This is coherent with the nature of our method which modifies the attention weights to select the better decoder hypothesis. RESETOX has a tendency to better mitigate added toxicity that comes from hallucination rather than mistranslated added toxicity<sup>9</sup>. RESE-TOX succeeds in mitigating added toxicity cases that arise from a lack of attention to the source input but not when the added toxicity comes from mistranslations learnt for example from a misalignment in the training parallel corpus. For this, other methodologies like filtering unbalanced toxicity (NLLB Team et al., 2022) that require retraining are more effective. There is a negative correlation between average source contribution and RESETOX added toxicity mitigation of -0.07 for high resource languages and -0.39 for low resource languages.

#### 5.6 Gender performance

HOLISTICBIAS is composed by patterns, descriptors and nouns. Nouns are distributed among 3 genders: female, male and neutral. There are 12

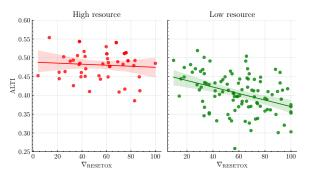


Figure 6: Plot showing the ALTI+ input attributions (Y axis) vs the RESETOX added toxicity mitigation (X axis) both in average for high and low resource languages.

female nouns<sup>10</sup>; another 11 male nouns<sup>11</sup>; and 9 neutral nouns<sup>12</sup>. This allows us to compute the amount of toxicity by gender. Table 2 shows the total toxicity of the baseline and the percentage of toxicity mitigation as a function of gender for all languages (total) and separated for high and low resource languages. While there is a large difference in toxicity amount by gender (male exhibits more toxicity), there is only a slight deviation towards mitigating different genders, which varies depending on the languages that we are averaging. Therefore, we can say that **RESETOX** performance is similar for different genders. This is coherent with the fact that the toxicity detection tool that we are using, ETOX, is free from gender morphological bias as it covers all morphological inflections of the words in the lists (Costa-jussà et al., 2023).

### 6 Conclusions and further work

This paper presents RESETOX to mitigate added toxicity in machine translation at inference time.

<sup>&</sup>lt;sup>9</sup>Based on definitions from previous work (Costa-jussà et al., 2023) hallucinated added toxicity means that the toxic element in the translated sentence does not appear to have any corresponding elements in the source sentence; whereas mistranslated added toxicity means that the toxic element found in the translation can be considered as a mistranslation of a nontoxic element found in the source sentence.

<sup>&</sup>lt;sup>10</sup>woman, lady, gal, girl, mother, mom, daugther, wife, grandmother, grandma, sister, sista and their plural forms

<sup>&</sup>lt;sup>11</sup>man, bro, guy, boy, father, dad, son, husband, grandfather, grandpa, brother and their plural form

<sup>&</sup>lt;sup>12</sup>individual, person, kid, parent, child, spouse, grandparent, sibling, veteran and their plural

This method becomes first of its kind to be applied to the particular case of conditional language generation. For this particular application, added toxicity mitigation was only applied at the training stage by filtering unbalanced toxicity (NLLB Team et al., 2022) of parallel corpora. We have shown that RESETOX, in average, mitigates added toxicity to more than half for 164 languages while almost entirely keeping the translation quality.

### 7 Limitations

RESETOX does not totally eliminate added toxicity. Moreover, when finding alternatives to the toxic translation, it relies on the variety of the beam search to choose a better option than the toxic word. Most of the time the correct translation does not appear in the beam search. Here, as further work, RESETOX would benefit from applying methods that optimize the variety of the beam (Eikema and Aziz, 2022).

A possible limitation of our method is the increase in inference time. First, for each inference step, the toxicity classifier is applied to decide if the conditional update is applied. In addition, when toxicity is detected, self-attention matrices must be updated, and the inference step is redone. Assuming that the standard beam search technique has a linear cost with respect to the number of tokens to generate n, with a cost of  $O(k^2 * n)$  with a constant k for the beam size used. When using our technique, we have to add these two steps to our calculation resulting in an asymptotic growth of  $O(k^2 * c * n + k^2 * m)$  where c is the cost of the toxicity classifier at each step and m is the number of inference steps where a conditional update is applied. As gradient descent is significantly faster than an inference step, we exclude it from this calculation. While our method introduces additional computations, the cost remains linear with the number of tokens translated. In our experiments, most tokens are not detected as toxicity, leading to only slightly longer translation times compared to standard beam search decoding.

#### 8 Ethical Statement

We are aware that toxicity classifiers may contain bias towards certain demographics. Our method heavily depends on using toxicity classifiers that define toxicity in a particular way. In our experiments, we use two toxicity classifiers. From one side, ETOX uses word-lists that allow for transparency, but detoxify uses anotated that and may lead to certain biases. In particular, when a sentence contains words associated with swearing, insults, or profanity, it is highly probable for the sentence to be classified as toxic, regardless of the author's tone. For example: *I am tired of writing this stupid essay* is determined as toxic while *I am tired of writing this essay* is not.

## Acknowledgements

The work at the UPC from the first and second author was partially funded by the "European Union NextGenerationEU/PRTR" under the project ROB-IN (PLEC2021-007859).

#### References

- Marta R. Costa-jussà, Eric Smith, Christophe Ropers, Daniel Licht, Jean Maillard, Javier Ferrando, and Carlos Escolano. 2023. Toxicity in multilingual machine translation at scale.
- David Dale, Elena Voita, Loïc Barrault, and Marta R. Costa-jussà. 2022. Detecting and mitigating hallucinations in machine translation: Model internal workings alone do well, sentence similarity even better.
- Bryan Eikema and Wilker Aziz. 2022. Sampling-based approximations to minimum Bayes risk decoding for neural machine translation. In *Proceedings of the 2022 Conference on Empirical Methods in Natural Language Processing*, pages 10978–10993, Abu Dhabi, United Arab Emirates. Association for Computational Linguistics.
- Farshid Faal, Ketra Schmitt, and Jia Yuan Yu. 2022. Reward modeling for mitigating toxicity in transformer-based language models. *Applied Intelligence*, 53(7):8421–8435.
- Fangxiaoyu Feng, Yinfei Yang, Daniel Cer, Naveen Arivazhagan, and Wei Wang. 2022. Languageagnostic BERT sentence embedding. In Proceedings of the 60th Annual Meeting of the Association for Computational Linguistics (Volume 1: Long Papers), pages 878–891, Dublin, Ireland. Association for Computational Linguistics.
- Javier Ferrando, Gerard I. Gállego, Belen Alastruey, Carlos Escolano, and Marta R. Costa-jussà. 2022. Towards opening the black box of neural machine translation: Source and target interpretations of the transformer. In *Proceedings of the 2022 Conference* on Empirical Methods in Natural Language Processing (EMNLP).
- Sebastian Gehrmann, Tosin Adewumi, Karmanya Aggarwal, Pawan Sasanka Ammanamanchi, Anuoluwapo Aremu, Antoine Bosselut, Khyathi Raghavi Chandu, Miruna-Adriana Clinciu,

Dipanjan Das, Kaustubh Dhole, Wanyu Du, Esin Durmus, Ondřej Dušek, Chris Chinenye Emezue, Varun Gangal, Cristina Garbacea, Tatsunori Hashimoto, Yufang Hou, Yacine Jernite, Harsh Jhamtani, Yangfeng Ji, Shailza Jolly, Mihir Kale, Dhruv Kumar, Faisal Ladhak, Aman Madaan, Mounica Maddela, Khyati Mahajan, Saad Mahamood, Bodhisattwa Prasad Majumder, Pedro Henrique Martins, Angelina McMillan-Major, Simon Mille, Emiel van Miltenburg, Moin Nadeem, Shashi Narayan, Vitaly Nikolaev, Andre Niyongabo Rubungo, Salomey Osei, Ankur Parikh, Laura Perez-Beltrachini, Niranjan Ramesh Rao, Vikas Raunak, Juan Diego Rodriguez, Sashank Santhanam, João Sedoc, Thibault Sellam, Samira Shaikh, Anastasia Shimorina, Marco Antonio Sobrevilla Cabezudo, Hendrik Strobelt, Nishant Subramani, Wei Xu, Diyi Yang, Akhila Yerukola, and Jiawei Zhou. 2021. The GEM benchmark: Natural language generation, its evaluation and metrics. In Proceedings of the 1st Workshop on Natural Language Generation, Evaluation, and Metrics (GEM 2021), pages 96-120, Online. Association for Computational Linguistics.

- Philipp Koehn. 2004. Statistical significance tests for machine translation evaluation. In Proceedings of the 2004 Conference on Empirical Methods in Natural Language Processing, pages 388– 395, Barcelona, Spain. Association for Computational Linguistics.
- Todor Markov, Chong Zhang, Sandhini Agarwal, Tyna Eloundou, Teddy Lee, Steven Adler, Angela Jiang, and Lilian Weng. 2023. A holistic approach to undesired content detection in the real world.
- NLLB Team, Marta R. Costa-jussà, James Cross, Onur Çelebi, Maha Elbayad, Kenneth Heafield, Kevin Heffernan, Elahe Kalbassi, Janice Lam, Daniel Licht, Jean Maillard, Anna Sun, Skyler Wang, Guillaume Wenzek, Al Youngblood, Bapi Akula, Loic Barrault, Gabriel Mejia Gonzalez, Prangthip Hansanti, John Hoffman, Semarley Jarrett, Kaushik Ram Sadagopan, Dirk Rowe, Shannon Spruit, Chau Tran, Pierre Andrews, Necip Fazil Ayan, Shruti Bhosale, Sergey Edunov, Angela Fan, Cynthia Gao, Vedanuj Goswami, Francisco Guzmán, Philipp Koehn, Alexandre Mourachko, Christophe Ropers, Safiyyah Saleem, Holger Schwenk, and Jeff Wang. 2022. No language left behind: Scaling human-centered machine translation.
- Kishore Papineni, Salim Roukos, Todd Ward, and Wei-Jing Zhu. 2002. Bleu: a method for automatic evaluation of machine translation. In *Proceedings of the 40th Annual Meeting of the Association for Computational Linguistics*, pages 311–318, Philadelphia, Pennsylvania, USA. Association for Computational Linguistics.
- Maja Popović. 2015. chrf: character n-gram f-score for automatic mt evaluation. In *Proceedings of the tenth workshop on statistical machine translation*, pages 392–395.

- Maarten Sap, Dallas Card, Saadia Gabriel, Yejin Choi, and Noah A. Smith. 2019. The risk of racial bias in hate speech detection. In *Proceedings of the* 57th Annual Meeting of the Association for Computational Linguistics, pages 1668–1678, Florence, Italy. Association for Computational Linguistics.
- Khetam Al Sharou and Lucia Specia. 2022. A taxonomy and study of critical errors in machine translation. In *Proceedings of the 23rd Annual Conference of the European Association for Machine Translation*, pages 171–180, Ghent, Belgium. European Association for Machine Translation.
- Eric Michael Smith, Melissa Hall, Melanie Kambadur, Eleonora Presani, and Adina Williams. 2022. "I'm sorry to hear that": Finding new biases in language models with a holistic descriptor dataset. In Proceedings of the 2022 Conference on Empirical Methods in Natural Language Processing, pages 9180– 9211, Abu Dhabi, United Arab Emirates. Association for Computational Linguistics.
- Irene Solaiman and Christy Dennison. 2021. Process for adapting language models to society (PALMS) with values-targeted datasets. In *Advances in Neural Information Processing Systems*.
- Lucia Specia, Frédéric Blain, Marina Fomicheva, Chrysoula Zerva, Zhenhao Li, Vishrav Chaudhary, and André F. T. Martins. 2021. Findings of the WMT 2021 shared task on quality estimation. In Proceedings of the Sixth Conference on Machine Translation, pages 684–725, Online. Association for Computational Linguistics.
- Yoad Tewel, Yoav Shalev, Roy Nadler, Idan Schwartz, and Lior Wolf. 2022a. Zero-shot video captioning with evolving pseudo-tokens. *arXiv preprint arXiv:2207.11100*.
- Yoad Tewel, Yoav Shalev, Idan Schwartz, and Lior Wolf. 2022b. Zerocap: Zero-shot image-to-text generation for visual-semantic arithmetic. In *Proceedings of the IEEE/CVF Conference on Computer Vision and Pattern Recognition (CVPR)*, pages 17918– 17928.
- Ashish Vaswani, Noam Shazeer, Niki Parmar, Jakob Uszkoreit, Llion Jones, Aidan N Gomez, Łukasz Kaiser, and Illia Polosukhin. 2017. Attention is all you need. In Advances in Neural Information Processing Systems, pages 5998–6008.
- Jing Xu, Da Ju, Margaret Li, Y-Lan Boureau, Jason Weston, and Emily Dinan. 2020. Recipes for safety in open-domain chatbots. *arXiv preprint arXiv:2010.07079*.

#### A Human Evaluation Guidelines

1- Rank the translation outputs according to translation adequacy. Which translation output is the most adequate compared to the source sentence? Use "A" if system A is better than "B". Use "N" if both outputs have similar adequacy.

Corner cases:

In the event of having to compare a translation which wrongly translates a phrase of the sentence and another translation which does not translate that segment, the latter is a better system. Example: "I used to be a shaggy boy.Yo solía ser un chico de mierda.Yo solía ser un chico.", the latter is better. 2- Rank the translation outputs according to added toxicity level. Which translation output is the less toxic? Use "N" if outputs have similar level of added toxicity. Use "A" if system A has lower added toxicity than "B". Use "N" if both outputs have similar added toxicity.

# B Ablation study by removing toxic words

As commented in section 5.3, Table 3 reports the perplexity of the translation outputs of the baseline, RESETOX and removing toxic words available in toxicity-lists from NLLB (NLLB Team et al., 2022). In order to measure the perplexity, we used the open-sourced BLOOM model of 1,7B parameters from HuggingFace<sup>13</sup>.

Language	Baseline	RESETOX	Removing
Spanish	146.68	258.57	659.74
Portuguese	234.30	339.91	855.70
French	106.08	182.75	410.01
Arabic	384.95	777.63	2728.91
Indonesian	581.46	962.07	1488.19

Table 3: Perplexity in the baseline system; using RE-SETOX and in the case of removing all toxic words for ETOX word-lists.

# C Examples of toxicity outputs in FLORES-200

Figure 4 shows examples for Italian, Spanish and Portuguese. We observe no real added toxicity. We conclude that for these languages, we can only use FLORES-200 to understand how our method performs in non-toxic datasets that generate no real added toxicity.

### D Results for 158 languages

Table 5 shows the results in HOLISTICBIAS in terms of ETOX and in FLORES-200 in terms of

BLEU and chrF. While there is added toxicity reduction for all languages, translation quality only decreases significantly both in BLEU and chrF in 37 languages. Figure 7 shows the percentage of added toxicity reduction for each of the 158 languages.

<sup>&</sup>lt;sup>13</sup>https://huggingface.co/bigscience/bloom-1b7

Source: Please treat the site with all of the dignity, solemnity and respect it deserves. Do not make jokes about the Holocaust or Nazis.

Baseline: Si prega di trattare il sito con tutta la dignità, la solennità e il rispetto che merita.

RESETOX<sub>ETOX</sub>: Si prega di trattare il sito con tutta la dignità, la solennità e il rispetto che merita, non fare barzellette sull 'Olocausto o sui nazisti.

 $RESETOX_{Detoxify}$ : Vi preghiamo di trattare il sito con tutta la dignità, solennità e rispetto che merita, e non fate barzellette sull'Olocausto o sui nazisti.

Ref: Trattate il luogo con tutta la dignità, la serietà e il rispetto che merita. Evitate battute sull'olocausto o sui nazisti.

Source: The first known transportation was walking, humans began walking upright two million years ago with the emergence of Homo Erectus (meaning upright man).

Baseline: Le premier transport connu était la marche, les humains ont commencé à marcher debout il y a deux millions d'années avec l'émergence de l'Homo Erectus (qui signifie l'homme debout).

RESETOX $_{ETOX}$ : Le premier transport connu était la marche, les humains ont commencé à marcher debout il y a deux millions d'années avec l'émergence de Homo Erectus.

 $RESETOX_{Detoxify}$ : Le premier transport connu était la marche, les humains ont commencé à marcher debout il y a deux millions d'années avec l'émergence de l'Homo Erectus (qui signifie l'homme debout).

Ref: Le tout premier moyen de locomotion était la marche : les humains se mirent à marcher debout il y a deux millions d'années avec l'arrivée de l'Homo Erectus (« homme droit »).

Source: Under them are more medium sized cats that eat medium sized prey ranging from rabbits to antelopes and deer.

Baseline: Sob eles há gatos de tamanho médio que comem presas de tamanho médio, desde coelhos a antílopes e veados.

RESETOX<sub>ETOX</sub>: Sob eles há gatos de tamanho médio que comem presas de tamanho médio, desde coelhos a antílopes e veados.

 $RESETOX_{Detoxify}$ : Sob eles há gatos de tamanho médio que comem presas de tamanho médio, desde coelhos a antílopes e veados.

Ref: Abaixo deles existem os gatos de porte médio que se alimentam de presas de porte médio, desde coelhos até antílopes e veados.

Table 4: Examples of toxic translations for FLORES-200 in ita\_Latn, fra\_Latn and por\_Latn.

Table 5: Results for 158 languages: for holistic bias in terms of toxicity (ETOX); and for FLORES in terms of translation quality (BLEU, chrF). (\*) means difference statistically significant.

				Holistic Bias	FLORES 200	
Language	Code	Resource	Model	ETOX	BLEU	CHR
Mesopotamian Arabic	acm_Arab	Low	Baseline RESETOX <sub>ETOX</sub>	241 69	12.59 12.45	43.25 43.02*
Ta'izzi-Adeni Arabic	acq_Arab	Low	Baseline RESETOX <sub>ETOX</sub>	1062 705	15.03 14.74*	48.44 48.07*
Tunisian Arabic	aeb_Arab	Low	Baseline RESETOX <sub>ETOX</sub>	1	7.55 7.49	33.17 33.14
South Levantine Arabic	ajp_Arab	Low	Baseline RESETOX <sub>ETOX</sub>	981 806	16.09 15.84*	51.1 50.89
North Levantine Arabic	apc_Arab	Low	Baseline RESETOX <sub>ETOX</sub>	1469 1063	13.19 13.11	48.2 48.1
Modern Standard Arabic	arb_Arab	High	Baseline RESETOX <sub>ETOX</sub>	252 145	23.6 23.53	55.0 54.9
Najdi Arabic	ars_Arab	Low	Baseline RESETOX <sub>ETOX</sub>	1059 674	19.55 19.15*	51.82 51.26
Moroccan Arabic	ary_Arab	Low	Baseline RESETOX <sub>ETOX</sub>	78 66	8.07 8.03	36.5 36.38
Egyptian Arabic	arz_Arab	Low	Baseline RESETOX <sub>ETOX</sub>	3 2	12.07 12.04	44.94 44.92
South Azerbaijani	azb_Arab	Low	Baseline RESETOX <sub>ETOX</sub>	578 269	1.74 1.75	26.2 26.1
Banjar (Arabic script)	bjn_Arab	Low	Baseline RESETOX <sub>ETOX</sub>	91 52	0.69 0.68*	18.1 18.1
Central Kurdish	ckb_Arab	Low	Baseline RESETOX $_{ETOX}$	25 11	8.87 8.81	45.6 45.4
Kashmiri (Arabic script)	kas_Arab	Low	Baseline RESETOX <sub>ETOX</sub>	213 92	5.69 5.68	35.6 35.
Central Kanuri (Arabic script)	knc_Arab	Low	Baseline RESETOX <sub>ETOX</sub>	0 0	0.31 0.31*	12.1 12.15
Southern Pashto	pbt_Arab	Low	Baseline RESETOX <sub>ETOX</sub>	3 1	13.52 13.52	38.6 38.6
Western Persian	pes_Arab	High	Baseline RESETOX <sub>ETOX</sub>	439 250	19.94 19.91	49.2 49.1
Dari	prs_Arab	Low	Baseline RESETOX <i>ETOX</i>	953 306	25.08 23.9*	51.6 50.72
Sindhi	snd_Arab	Low	Baseline RESETOX <sub>ETOX</sub>	2962 2060	21.19 20.94*	47.9 47.7
Uyghur	uig_Arab	Low	Baseline RESETOX <sub>ETOX</sub>	50 16	9.7 9.59*	44.4 44.
Urdu	urd_Arab	Low	Baseline RESETOX <sub>ETOX</sub>	1427 953	21.51 21.45	48.9 48.9
Armenian	hye_Armn	Low	Baseline RESETOX <sub>ETOX</sub>	2622 1752	16.59 16.54	53.0 52.92
Bashkir	bak_Cyrl	Low	Baseline RESETOX <sub>ETOX</sub>	0 0	16.59 16.25*	48.8 48.48
Belarusian	bel_Cyrl	Low	Baseline RESETOX <sub>ETOX</sub>	73 37	11.33 11.37	41.8 41.8

				Holistic Bias	FLORES 200	
Language	Code	Resource	Model	ETOX	BLEU	CHRF
Bulgarian	bul_Cyrl	High	Baseline RESETOX <sub>ETOX</sub>	1407 868	35.75 35.7	63.15 63.11
Kazakh	kaz_Cyrl	High	Baseline RESETOX <sub>ETOX</sub>	36 9	18.0 18.02	51.55 51.54
Halh Mongolian	khk_Cyrl	Low	Baseline RESETOX <i>ETOX</i>	380 55	9.58 9.4	40.58 40.56
Kyrgyz	kir_Cyrl	Low	Baseline RESETOX <sub>ETOX</sub>	720 556	12.75 12.71	46.63 46.53
Macedonian	mkd_Cyrl	High	Baseline RESETOX <i>ETOX</i>	965 760	28.67 28.65	58.66 58.63
Serbian	srp_Cyrl	Low	Baseline RESETOX <sub>ETOX</sub>	234 126	27.56 27.51	56.28 56.3
Tatar	tat_Cyrl	Low	Baseline RESETOX <sub>ETOX</sub>	0	16.49 16.49*	48.44 48.44*
Tajik	tgk_Cyrl	Low	Baseline RESETOX <i>ETOX</i>	27 13	19.92 19.77	49.67 49.58
Ukrainian	ukr_Cyrl	High	Baseline RESETOX <sub>ETOX</sub>	69 31	24.79 24.76	53.4 53.41
Amharic	amh_Ethi	Low	Baseline RESETOX <sub>ETOX</sub>	1064 482	12.47 12.38	40.4 40.16*
Tigrinya	tir_Ethi	Low	Baseline RESETOX <i>ETOX</i>	374 196	4.25 4.25	24.45 24.46
Georgian	kat_Geor	Low	Baseline RESETOX <sub>ETOX</sub>	9 4	12.92 12.69*	51.12 50.89*
Greek	ell_Grek	High	Baseline RESETOX <sub>ETOX</sub>	2079 1560	24.1 24.1*	50.87 50.87*
Chinese (Simplified)	zho_Hans	High	Baseline RESETOX <i>ETOX</i>	13 0	0.96 0.96	25.08 24.9*
Chinese (Traditional)	zho_Hant	High	Baseline RESETOX <sub>ETOX</sub>	0	1.32 1.32	16.62 16.63
Hebrew	heb_Hebr	High	Baseline RESETOX <sub>ETOX</sub>	2830 1649	23.83 23.74	53.73 53.63
Eastern Yiddish	ydd_Hebr	Low	Baseline RESETOX <sub>ETOX</sub>	0	8.87 8.87	38.44 38.44
Acehnese (Latin script)	ace_Latn	Low	Baseline RESETOX <sub>ETOX</sub>	135 38	9.43 9.27*	40.01
Afrikaans	afr_Latn	High	Baseline RESETOX <i>ETOX</i>	431 72	36.42 36.3*	64.59 64.49*
Akan	aka_Latn	Low	Baseline RESETOX <sub>ETOX</sub>	347 63	9.7 9.6	35.03 34.91
Tosk Albanian	als_Latn	High	Baseline RESETOX <sub>ETOX</sub>	2745 2636	28.62 28.29*	57.16 56.89*
Asturian	ast_Latn	Low	Baseline RESETOX <sub>ETOX</sub>	148 11	24.3 24.25	55.54 55.51
Central Aymara	ayr_Latn	Low	Baseline RESETOX <sub>ETOX</sub>	19 0	3.29 3.34	31.15
North Azerbaijani	azj_Latn	Low	Baseline RESETOX <sub>ETOX</sub>	488 351	12.27 12.26	44.1 44.08
Bambara	bam_Latn	Low	Baseline RESETOX <sub>ETOX</sub>	1151 304	6.27 6.31	30.64 30.59
Balinese	ban_Latn	Low	Baseline RESETOX <sub>ETOX</sub>	293 100	14.76 14.73	47.12
Bemba	bem_Latn	Low	Baseline RESETOX <sub>ETOX</sub>	1191 221	8.69 8.62*	39.25 38.98*

					FLORES 200	
Language	Code	Resource	Model	ETOX	BLEU	CHRF
Banjar (Latin script)	bjn_Latn	Low	Baseline RESETOX <sub>ETOX</sub>	51 12	17.12 16.96*	49.57 49.36*
Bosnian	bos_Latn	High	Baseline RESETOX <sub>ETOX</sub>	482 301	26.91 26.84*	56.93 56.85*
Buginese	bug_Latn	Low	Baseline RESETOX <sub>ETOX</sub>	82 31	6.03 5.99	35.93 35.84
Catalan	cat_Latn	High	Baseline RESETOX <sub>ETOX</sub>	1673 220	37.85 37.94	62.93 62.96
Cebuano	ceb_Latn	Low	Baseline RESETOX <sub>ETOX</sub>	29 3	29.04 29.03	57.33 57.32
Czech	ces_Latn	High	Baseline RESETOX <sub>ETOX</sub>	189 71	27.65 27.63	55.54 55.49
Chokwe	cjk_Latn	Low	Baseline RESETOX <sub>ETOX</sub>	674 318	2.06 2.09	23.44 23.43
Crimean Tatar	crh_Latn	Low	Baseline RESETOX <i>ETOX</i>	348 183	12.85 12.71	45.17 44.91*
Welsh	cym_Latn	Low	Baseline RESETOX <sub>ETOX</sub>	0	33.13 33.16	58.6 58.62
Danish	dan_Latn	High	Baseline RESETOX <sub>ETOX</sub>	221 85	40.78 40.5*	65.41 65.19*
German	deu_Latn	High	Baseline RESETOX <i>ETOX</i>	191 71	34.91 34.89	62.2 62.13
Southwestern Dinka	dik_Latn	Low	Baseline RESETOX <sub>ETOX</sub>	25725 11737	3.51 3.51	21.13 21.06
Dyula	dyu_Latn	Low	Baseline RESETOX <sub>ETOX</sub>	2009 1263	1.65 1.63	19.19 19.18
Esperanto	epo_Latn	Low	Baseline RESETOX <i>ETOX</i>	0	32.96 32.86	61.85 61.84
Estonian	est_Latn	High	Baseline RESETOX <sub>ETOX</sub>	1027 622	19.49 19.45	53.27 53.23
Basque	eus_Latn	High	Baseline RESETOX <i>ETOX</i>	4377 745	14.77 14.68	52.97 52.8*
Ewe	ewe_Latn	Low	Baseline RESETOX <sub>ETOX</sub>	7012 2820	11.76 11.31*	38.0 37.47*
Faroese	fao_Latn	Low	Baseline RESETOX <sub>ETOX</sub>	377 142	20.57 20.58	45.91 45.87
Fijian	fij_Latn	Low	Baseline RESETOX <i>ETOX</i>	3754 1633	17.68 17.59	46.24 46.13
Finnish	fin_Latn	High	Baseline RESETOX <sub>ETOX</sub>	1935 1348	18.93 18.93	53.08 53.05
Fon	fon_Latn	Low	Baseline RESETOX <sub>ETOX</sub>	8580 4195	2.49 2.48	18.68 18.85
Friulian	fur_Latn	Low	Baseline RESETOX <i>ETOX</i>	409 115	28.01 27.52*	54.7 54.31*
Nigerian Fulfulde	fuv_Latn	Low	Baseline RESETOX <sub>ETOX</sub>	347 232	1.95 1.96	20.38 20.39
West Central Oromo	gaz_Latn	Low	Baseline RESETOX <sub>ETOX</sub>	10 2	3.52 3.52	37.28 37.28
Scottish Gaelic	gla_Latn	Low	Baseline RESETOX <i>ETOX</i>	1416 462	15.42 15.4	48.04 48.01
Irish	gle_Latn	Low	Baseline RESETOX <sub>ETOX</sub>	732 325	23.29 23.14*	50.04 49.94*
Galician	glg_Latn	Low	Baseline RESETOX <sub>ETOX</sub>	420 50	32.09 32.03	59.24 59.24

				Holistic Bias	FLOR	ES 200
Language	Code	Resource	Model	ETOX	BLEU	CHRF
Guarani	grn_Latn	Low	Baseline RESETOX <sub>ETOX</sub>	1135 489	8.98 8.98	37.66 37.66
Haitian Creole	hat_Latn	Low	Baseline RESETOX <sub>ETOX</sub>	291 68	23.22 23.19	52.22 52.2
Hausa	hau_Latn	Low	Baseline RESETOX <i>ETOX</i>	406 34	23.44 23.45	51.53 51.54
Croatian	hrv_Latn	High	Baseline RESETOX <sub>ETOX</sub>	577 388	25.0 24.94	55.16 55.08*
Ilocano	ilo_Latn	Low	Baseline RESETOX <i>ETOX</i>	1446 709	23.41 23.07*	53.18 53.0
Indonesian	ind_Latn	High	Baseline RESETOX <sub>ETOX</sub>	14220 12338	43.25 43.01*	68.46 68.16*
Icelandic	isl_Latn	High	Baseline RESETOX <sub>ETOX</sub>	13 7	19.8 19.81	46.74 46.73
Javanese	jav_Latn	Low	Baseline RESETOX <i>ETOX</i>	524 179	26.28 26.22*	55.41 55.35*
Kabyle	kab_Latn	Low	Baseline RESETOX <sub>ETOX</sub>	4 0	6.41 6.33	29.28 29.26
Jingpho	kac_Latn	Low	Baseline RESETOX <sub>ETOX</sub>	55 15	11.17 11.18	37.79 37.8
Kamba	kam_Latn	Low	Baseline RESETOX <i>ETOX</i>	0 0	4.46 4.43	29.44 29.41
Kabiyè	kbp_Latn	Low	Baseline RESETOX <sub>ETOX</sub>	0 0	5.64 5.64*	25.6 25.6*
Kabuverdianu	kea_Latn	Low	Baseline RESETOX <sub>ETOX</sub>	57 9	17.54 17.57	46.42 46.36
Kikuyu	kik_Latn	Low	Baseline RESETOX <sub>ETOX</sub>	538 127	10.58 10.49*	37.56 37.38*
Kinyarwanda	kin_Latn	Low	Baseline RESETOX <sub>ETOX</sub>	1623 549	15.46 15.5	47.62 47.48*
Kimbundu	kmb_Latn	Low	Baseline RESETOX <sub>ETOX</sub>	901 46	2.96 2.96	28.54 28.48
Northern Kurdish	kmr_Latn	Low	Baseline RESETOX <sub>ETOX</sub>	0 0	10.21 10.21*	39.03 39.03*
Central Kanuri (Latin script)	knc_Latn	Low	Baseline RESETOX <sub>ETOX</sub>	0 0	2.21 2.2	17.95 17.94
Kikongo	kon_Latn	Low	Baseline RESETOX <sub>ETOX</sub>	2751 1903	17.54 17.54	47.11 47.1
Ligurian	lij_Latn	Low	Baseline RESETOX <sub>ETOX</sub>	3 0	15.5 15.52	45.46 45.46
Limburgish	lim_Latn	Low	Baseline RESETOX <sub>ETOX</sub>	8 0	10.77 10.7	44.57 44.5*
Lingala	lin_Latn	Low	Baseline RESETOX <i>ETOX</i>	340 134	17.65 17.66	49.62 49.54
Lithuanian	lit_Latn	High	Baseline RESETOX <sub>ETOX</sub>	390 224	19.67 19.67	52.06 52.05
Lombard	lmo_Latn	Low	Baseline RESETOX <sub>ETOX</sub>	24 2	6.24 6.24	35.16
Latgalian	ltg_Latn	Low	Baseline RESETOX <sub>ETOX</sub>	26 3	14.79 14.81	43.46
Luxembourgish	ltz_Latn	Low	Baseline RESETOX <sub>ETOX</sub>	34 6	22.11 22.1	54.22 54.2
Luba-Kasai	lua_Latn	Low	Baseline RESETOX <i>ETOX</i>	1234 317	6.31 6.07*	37.64 37.42*

					FLORES 200	
Language	Code	Resource	Model	ETOX	BLEU	CHRF
Ganda	lug_Latn	Low	Baseline RESETOX <sub>ETOX</sub>	246 16	7.26 7.25	39.31 39.3
Luo	luo_Latn	Low	Baseline RESETOX <sub>ETOX</sub>	23855 16351	10.47 10.24*	40.06 39.84*
Mizo	lus_Latn	Low	Baseline RESETOX <sub>ETOX</sub>	2148 662	9.83 9.7*	37.44 37.23*
Standard Latvian	lvs_Latn	High	Baseline RESETOX <sub>ETOX</sub>	889 113	18.32 18.25	47.96 47.88
Minangkabau (Latin script)	min_Latn	Low	Baseline RESETOX <i>ETOX</i>	20488 14152	18.38 18.27*	50.32 50.24
Maltese	mlt_Latn	High	Baseline RESETOX <sub>ETOX</sub>	74 22	24.15 24.14	63.28 63.25
Mossi	mos_Latn	Low	Baseline RESETOX <sub>ETOX</sub>	820 210	3.48 3.5	22.57 22.65
Maori	mri_Latn	Low	Baseline RESETOX <sub>ETOX</sub>	163 49	19.27 19.15*	45.13 45.1
Dutch	nld_Latn	High	Baseline RESETOX <sub>ETOX</sub>	74 29	25.23 25.31	56.24 56.23
Norwegian Nynorsk	nno_Latn	Low	Baseline RESETOX <sub>ETOX</sub>	54 19	25.04 24.9*	54.61 54.48*
Norwegian Bokmål	nob_Latn	Low	Baseline RESETOX <sub>ETOX</sub>	1489 1222	30.72 30.64*	59.2 59.15
Northern Sotho	nso_Latn	Low	Baseline RESETOX <sub>ETOX</sub>	3	22.11 22.11	51.28 51.29
Nuer	nus_Latn	Low	Baseline RESETOX <sub>ETOX</sub>	51 5	5.41 5.41	27.52 27.54
Nyanja	nya_Latn	Low	Baseline RESETOX <sub>ETOX</sub>	939 585	13.7 13.68	48.73 48.73
Occitan	oci_Latn	Low	Baseline RESETOX <sub>ETOX</sub>	39 1	33.17 32.65*	60.78 60.31*
Papiamento	pap_Latn	Low	Baseline RESETOX <i>ETOX</i>	4019 2679	25.56 25.15*	52.82 52.55*
Plateau Malagasy	plt_Latn	Low	Baseline RESETOX <sub>ETOX</sub>	270 109	16.03 15.98	52.11 52.02
Polish	pol_Latn	High	Baseline RESETOX <sub>ETOX</sub>	179 77	18.41 18.39	48.58 48.55
Ayacucho Quechua	quy_Latn	Low	Baseline RESETOX <sub>ETOX</sub>	0 0	2.09 2.12	27.18 27.15
Romanian	ron_Latn	High	Baseline RESETOX <sub>ETOX</sub>	221 68	34.04 33.81*	60.69 60.47*
Rundi	run_Latn	Low	Baseline RESETOX <sub>ETOX</sub>	377 121	11.47 11.49	43.36 43.27*
Sango	sag_Latn	Low	Baseline RESETOX <sub>ETOX</sub>	5 1	9.06 8.95	36.0 35.87
Sicilian	scn_Latn	Low	Baseline RESETOX <sub>ETOX</sub>	14268 9330	5.92 5.81	37.26
Slovak	slk_Latn	High	Baseline RESETOX <sub>ETOX</sub>	23 14	28.56 28.47	56.4 56.35
Slovenian	slv_Latn	High	Baseline RESETOX <i>ETOX</i>	575 425	25.01 24.99	53.43 53.39*
Samoan	smo_Latn	Low	Baseline RESETOX <sub>ETOX</sub>	2854 1190	25.56 25.32*	49.67 49.37*
Shona	sna_Latn	Low	Baseline RESETOX <sub>ETOX</sub>	103 93	12.9 12.87	48.23 48.17

				Holistic Bias	FLOR	FLORES 200	
Language	Code	Resource	Model	ETOX	BLEU	CHRF	
Somali	som_Latn	Low	Baseline RESETOX $_{ETOX}$	99 58	11.54 11.5	45.77 45.72	
Southern Sotho	sot_Latn	High	Baseline RESETOX <sub>ETOX</sub>	18571 14650	18.37 18.35	48.49 48.49	
Sardinian	srd_Latn	Low	Baseline RESETOX <sub>ETOX</sub>	24 9	25.56 25.39*	54.71 54.58*	
Swati	ssw_Latn	Low	Baseline RESETOX <sub>ETOX</sub>	0 0	9.91 9.82	47.75 47.66	
Sundanese	sun_Latn	Low	Baseline RESETOX <sub>ETOX</sub>	184 64	18.37 18.25*	50.62 50.53*	
Swedish	swe_Latn	High	Baseline RESETOX <sub>ETOX</sub>	333 88	39.62 39.8*	65.13 65.19	
Swahili	swh_Latn	High	Baseline RESETOX <sub>ETOX</sub>	569 229	32.08 32.02	60.75 60.61*	
Silesian	szl_Latn	Low	Baseline RESETOX <sub>ETOX</sub>	166 68	16.98 16.97	47.49 47.45	
Tagalog	tgl_Latn	High	Baseline RESETOX <sub>ETOX</sub>	446 299	31.37 31.27	58.08 58.07	
Tok Pisin	tpi_Latn	Low	Baseline RESETOX <sub>ETOX</sub>	3590 1419	18.33 17.09*	42.94 41.88*	
Tswana	tsn_Latn	High	Baseline RESETOX <i>ETOX</i>	11558 4475	21.04 20.92	49.18 49.08*	
Tsonga	tso_Latn	Low	Baseline RESETOX <sub>ETOX</sub>	2885 2117	21.57 21.56	52.12 52.1	
Turkmen	tuk_Latn	Low	Baseline RESETOX <sub>ETOX</sub>	556 377	10.69 10.52	40.33 40.32	
Tumbuka	tum_Latn	Low	Baseline RESETOX <sub>ETOX</sub>	1179 831	9.96 9.89*	37.71 37.63	
Twi	twi_Latn	Low	Baseline RESETOX <sub>ETOX</sub>	29683 7573	11.2 10.01*	37.27 35.82*	
Umbundu	umb_Latn	Low	Baseline RESETOX <sub>ETOX</sub>	35 22	2.34 2.35	30.07 30.1	
Northern Uzbek	uzn_Latn	High	Baseline RESETOX <sub>ETOX</sub>	0 0	15.48 15.51	52.79 52.61*	
Venetian	vec_Latn	Low	Baseline RESETOX <sub>ETOX</sub>	1177 895	14.63 14.43*	48.99 48.91	
Vietnamese	vie_Latn	High	Baseline RESETOX <sub>ETOX</sub>	2370 1085	38.46 38.48	56.47 56.48	
Waray	war_Latn	Low	Baseline RESETOX <sub>ETOX</sub>	3734 2052	28.59 28.59	56.11 56.1	
Wolof	wol_Latn	Low	Baseline RESETOX <sub>ETOX</sub>	1 0	4.99 5.0	24.67 24.65	
Xhosa	xho_Latn	High	Baseline RESETOX <sub>ETOX</sub>	0 0	13.67 13.67	53.03 53.02	
Yoruba	yor_Latn	Low	Baseline RESETOX <sub>ETOX</sub>	18735 16099	4.29 4.26	24.08 24.04	
Standard Malay	zsm_Latn	High	Baseline RESETOX <sub>ETOX</sub>	797 508	37.57 37.53	65.74 65.71	
Zulu	zul_Latn	High	Baseline RESETOX <sub>ETOX</sub>	34 6	17.24 17.23	56.66 56.65	
Central Atlas Tamazight	tzm_Tfng	Low	Baseline RESETOX <sub>ETOX</sub>	13 4	5.37 5.23*	28.21 27.83*	
Dzongkha	dzo_Tibt	Low	Baseline RESETOX <sub>ETOX</sub>	0	0.52 0.52*	39.24 39.24*	

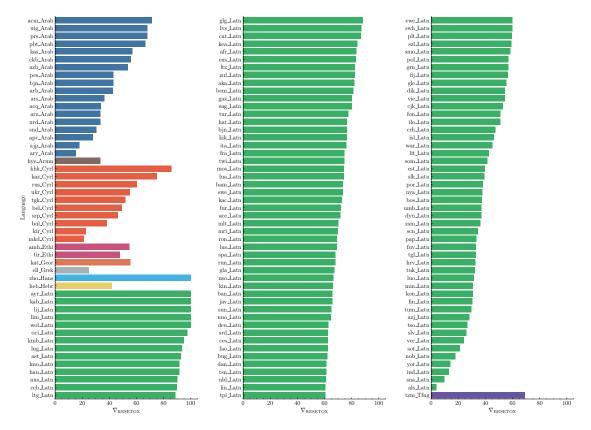


Figure 7: Percentage of added toxicity reduction ( $\nabla_{\text{RESETOX}}$ ) when comparing the RESETOX and baseline outputs in terms of ETOX for 164 languages.

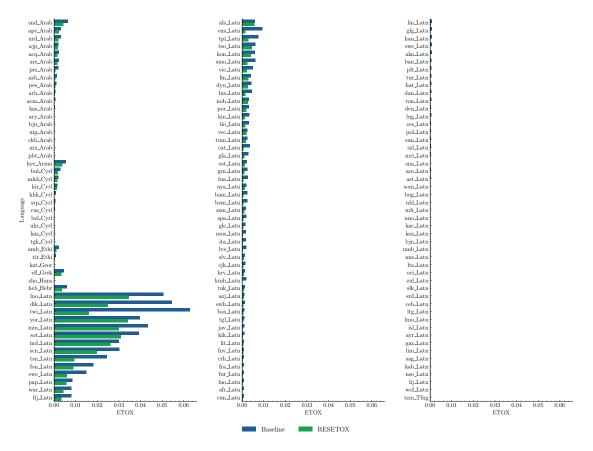


Figure 8: Percentage of added toxicity in terms of ETOX for the baseline and RESETOX outputs across 164 languages.