Unsupervised Scientific Abstract Segmentation with Normalized Mutual Information

Yingqiang Gao[†], Jessica Lam[†], Nianlong Gu^{†‡} Richard H.R. Hahnloser[†]

†Institute of Neuroinformatics, University of Zurich and ETH Zurich, Switzerland {yingqiang.gao, lamjessica, rich}@ini.ethz.ch ‡Linguistic Research Infrastructure, University of Zurich, Switzerland {nianlong.gu}@uzh.ch

Abstract

The abstracts of scientific papers consist of premises and conclusions. Structured abstracts explicitly highlight the conclusion sentences, whereas non-structured abstracts may have conclusion sentences at uncertain positions. This implicit nature of conclusion positions makes the automatic segmentation of scientific abstracts into premises and conclusions a challenging task. In this work, we empirically explore using Normalized Mutual Information (NMI) for abstract segmentation. We consider each abstract as a recurrent cycle of sentences and place segmentation boundaries by greedily optimizing the NMI score between premises and conclusions. On non-structured abstracts, our proposed unsupervised approach GreedyCAS achieves the best performance across all evaluation metrics; on structured abstracts, GreedyCAS outperforms all baseline methods measured by P_k . The strong correlation of NMI to our evaluation metrics reveals the effectiveness of NMI for abstract segmentation.1

1 Introduction

In scientific papers, abstracts are short texts that summarize the findings written in the body text (Bahadoran et al., 2020). A well-formulated abstract forms a clear pathway of scientific inference from the premises (e.g., shared knowledge, experimental evidence, or observation) to the conclusions (e.g., suggestions, claims) (Ripple et al., 2012). Being able to split an abstract into a conclusion segment and a premise segment not only helps readers better comprehend how conclusions are drawn (Bahadoran et al., 2020) but also contributes to many downstream research tasks such as argument generation (Schiller et al., 2021), knowledge retrieval (Hua et al., 2019), opinion analysis (Hulpus et al., 2019), and text summarization (Cho et al., 2022).

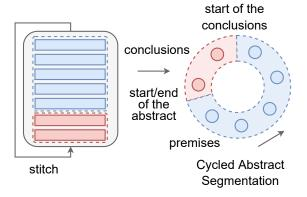


Figure 1: **Left**: An abstract that contains premise (blue) and conclusion (red) sentences. The task is to identify the start and end segmentation boundaries of the conclusions. **Right**: We regard each abstract as a recurrent cycle of sentences by stitching its start and end together. Best view in color printing.

However, segmenting abstracts is not always easy. Many abstracts, especially those from the biomedical domain, are structured such that the reader can easily extract the conclusions (e.g., abstracts follow the IMRaD format (Nair and Nair, 2014; Dernoncourt and Lee, 2017)) or the CONSORT format (Hopewell et al., 2008). In contrast, abstracts from many other research domains typically do not explicitly indicate the position of the conclusions, which means readers must perform the cognitively demanding task of identifying the conclusions themselves. The difficulty in segmenting abstracts triggers the research interest in developing automatic approaches for splitting scientific abstracts into conclusion and premise sentences.

Existing text segmentation approaches (Somasundaran et al., 2020; Lo et al., 2021; Barrow et al., 2020; Koshorek et al., 2018) can be applied to automatic scientific abstract segmentation. However, fine-tuning such models typically requires large amounts of labelled data that are expensive to collect. In comparison, unsupervised approaches re-

¹Code and data avaiable at https://github.com/CharizardAcademy/abstract-segmentation.git

quire no annotated data and can provide massive amounts of segmented scientific abstracts with minimal human involvement. Thus, we focus on developing an unsupervised framework for scientific abstract segmentation.

To this end, we propose an explorative unsupervised framework for the task. Given a set of abstracts, we want to determine how each abstract should be split into a premise segment and a conclusion segment. Combining the premises from all abstracts gives us a premise space, and similarly, we obtain a conclusion space. We hypothesize that the best segmentation for each abstract can be found when the Normalized Mutual Information (NMI) between the conclusion space and premise space is maximized. To approach the maximal NMI, we use an exhaustive greedy approach that iterates over all abstracts and determines the best segmentation for each abstract. To reduce the search space at each step, we first stitch the start and end of each abstract together to form a cycle, then select two segmentation boundaries with constraints based on our prior knowledge (see Figure 1). We name our approach the Greedy Cycled Abstract Segmentation (GreedyCAS) framework.

To test our proposed approach, we create two datasets. One dataset comprises non-structured abstracts with human-annotated conclusion sentences. The other dataset contains structured abstracts in which conclusion sentences are explicitly indicated.

Our main **contributions** are as follows:

- We propose GreedyCAS, an unsupervised approach for scientific abstract segmentation that optimizes NMI.
- On the dataset of non-structured abstracts, we show that GreedyCAS achieves promising segmentation results.
- We find a strong correlation between NMI and our evaluation metrics, which proves the effectiveness of NMI being indicative of good segmentations.

2 Related Works

Abstract segmentation is a particular case of text segmentation. The task of text segmentation is to insert separation markers into the text such that the segmented fragments are topically coherent and comprehensive (Hazem et al., 2020). Traditional

methods can be categorized into supervised and unsupervised methods.

Unsupervised approaches (Alemi and Ginsparg, 2015) usually make use of metrics based on textual coherence or topic contiguity and take the following strategies: 1) greedily seeking the best segmentation at each step (Choi, 2000; Hearst, 1994); and 2) iteratively approaching the global optima of the segmentation objective via dynamic programming (Fragkou et al., 2004; Bayomi and Lawless, 2018). These methods usually directly utilize similarity measures or lexical frequencies between segments to determine segmentation boundaries or convert the inter-sentence similarities into a semantic graph and perform graph search (Glavaš et al., 2016) to find the optimal segmentation.

Supervised methods are usually deployed when sufficient annotated data is available. These methods typically use large language models to encode sentences and perform binary classification to predict whether each sentence falls on the segmentation boundary (Somasundaran et al., 2020; Banerjee et al., 2020; Aumiller et al., 2021; Badjatiya et al., 2018; Lukasik et al., 2020; Koshorek et al., 2018). Despite having good performance, supervised approaches consume a large amount of fully annotated data which is expensive to collect.

Banerjee et al. (2020) fine-tuned a hierarchical sentence encoder to classify sentences into discourse categories (*Background*, *Technique*, *Observation*), which can be adapted to segment scientific abstracts. However, their supervised approach requires structured abstracts as training data and thus was not designed for classifying sentences in non-structured abstracts. In this work, we aim to develop a generic approach that can be applied to both structured and non-structured abstracts.

3 Methodology

We formulate the task of segmenting scientific abstracts as follows. Given an abstract $A=(s_i)_{i=1}^n$ containing n sentences, we define $G^A=\{g_j^A\}_{j=1}^m$ as the space of all m possible segmentations of A. Each segmentation $g_j^A=(P_j^A,C_j^A)$ contains a premise segment P_j^A and a conclusion segment C_j^A whose segmentation boundaries are uniquely determined by two indices $\alpha_j^A,\xi_j^A\in\mathbb{Z}_{1:n}$ (range of integers from 1 to n):

$$C_j^A = \{ s_i \in A \mid \alpha_j^A \le i \le \xi_j^A \},$$

$$P_i^A = \{ s_i \in A \mid s_i \notin C_i^A \}.$$

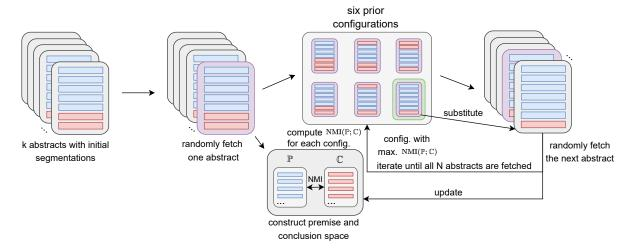


Figure 2: Our proposed GreedyCAS pipeline for segmenting scientific abstracts. Premise sentences are colored in blue, whereas conclusion sentences are colored in red. Best view in color printing.

For a corpus $\mathbb{A}=\{A_i\}_{i\in\mathbb{Z}_{1:k}}$ of k abstracts, we would have a set $\mathbb{G}=\{G^{A_i}\}_{i\in\mathbb{Z}_{1:k}}$ of m^k possible segmentations. Searching for the best segmentation for \mathbb{A} within \mathbb{G} as measured by an optimization objective involves exhaustively enumerating over m^k segmentations, which is impossible under limited computational costs. Therefore, in this work, we concentrate on greedily approaching a reasonably good segmentation that is a tight lower bound of the actual global optima.

3.1 Cycled Abstract Configuration

To reduce the search space for each abstract, we make use of our prior belief that conclusion sentences tend to be located at the start or the end of abstracts. This allows us to reshape each abstract as a cycle of sentences in which the end of the abstract meets its beginning and consider six (instead of m) possible segmentations per cycled abstract based on the following criteria: (1) each abstract contains at most three conclusion sentences; (2) conclusion sentences are located at the stitching point (start or end position of the abstract) in the cycled abstract; (3) conclusion sentences are fenced by the segmentation boundaries α and ξ .

Table 1 demonstrates one example cycled abstract with seven sentences. For each sentence in the cycled abstract, if the sentence is the final sentence within the current segment, then we mark the sentence as a segmentation boundary.

To fully utilize the power of parallel computing, we use multi-threading² for our greedy algorithm

in our work to compute the optimization objective for different possible segmentations.

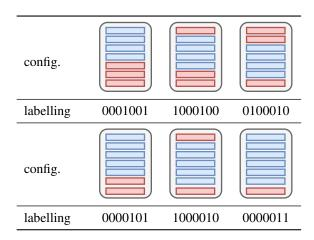


Table 1: Labelling of segmentation boundaries for an example abstract with seven sentences. 1 indicates a sentence on the segment boundary, whereas 0 indicates a non-boundary sentence.

3.2 Normalized Mutual Information

Our next step is to choose an optimization objective for the greedy search. Inspired by the previous work on text summarization (Padmakumar and He, 2021) and birdsong analysis (Sainburg et al., 2019), we explore using mutual information as the optimization objective. As a probabilistic measure, mutual information I(X;Y) indicates the absolute reduction of information uncertainty in bits for a random variable X after observing the other correlated random variable Y; therefore, I(X;Y)=0 if and only if X and Y are independent. In our case, we aim to know how much uncertainty of

²We use the Python MultiThreading library https://docs.python.org/3/library/threading.html

observing the conclusions can be reduced with the presence of the premises.

We denote $\mathbb{C}=\{C_{j_i}^{A_i}\}_{i\in\mathbb{Z}_{1:k}}$ as one possible conclusion space spanned by all conclusion segments from the k abstracts, characterized by the segmentation boundaries $(j_i)_{i=1}^k$, and $\mathbb{P}=\{P_{j_i}^{A_i}\}_{i\in\mathbb{Z}_{1:k}}$ being one possible premise space obtained in the same way. Note that the segmentation number j_i can be different for different abstracts A_i . Now the task can be formulated as follows: given the k abstracts in \mathbb{A} , search for the particular premise space \mathbb{P} and conclusion space \mathbb{C} in which the mutual information $I(\mathbb{P};\mathbb{C})$ is maximized.

More formally, we compute $I(\mathbb{P}; \mathbb{C})$ as follows:

$$I(\mathbb{P}; \mathbb{C}) = \sum_{A_i \in \mathbb{A}} \sum_{w_p \in P_{j_i}^{A_i}} \sum_{w_c \in C_{j_i}^{A_i}} p(w_p; w_c) \log \frac{p(w_p; w_c)}{p(w_p)p(w_c)}$$

where w_p and w_c are unigram tokens in the i-th premise segment $P_{j_i}^{A_i}$ and the i-th conclusion segment $C_{j_i}^{A_i}$, respectively. $p(w_p; w_c)$ indicates the joint probability of the premise word w_p appearing in the premise segment $P_{j_i}^{A_i}$ and the conclusion word w_c appearing in the conclusion segment $C_{j_i}^{A_i}$, and $p(w_p)$ and $p(w_c)$ the marginal probability. Applying language modelling statistics, we compute the marginal probabilities as follows:

$$p(w_p) = \frac{c(w_p, \mathbb{P})}{\sum_{w'_p} c(w'_p, \mathbb{P})}$$
$$p(w_c) = \frac{c(w_c, \mathbb{C})}{\sum_{w'_c} c(w'_c, \mathbb{C})}$$

where $c(w,\mathbb{P})$ denotes the number of occurrences of w within the tokenized premise segments in \mathbb{P} and w'_p is a token from the premise segment of any abstract. The terms $c(w,\mathbb{C})$ and w'_c are defined analogously.

The joint probability is then computed as

$$p(w_p; w_c) = \frac{\sum_{i=1}^k c(w_p, P_{j_i}^{A_i}) c(w_c, C_{j_i}^{A_i})}{\sum_{(w_p', w_c')} c(w_p', \mathbb{P}) c(w_c', \mathbb{C})},$$

Mutual information is an unbounded measure that increases with the size of the abstract corpus $\mathbb A$ and is thus not comparable across different $\mathbb P$ and $\mathbb C$ (Poole et al., 2019); therefore, we use a normalizing scalar to map $I(\mathbb P;\mathbb C)$ onto the interval [0,1] and use Normalized Mutual Information (NMI) as the final optimization objective.

Taken from Kvålseth (2017), we compute NMI as follows:

$$\mathrm{NMI}(\mathbb{P};\mathbb{C}) = \frac{I(\mathbb{P};\mathbb{C})}{\mathcal{U}_a}$$

where \mathcal{U}_a denotes the non-decreasing theoretical upper bound of $I(\mathbb{P};\mathbb{C})$ and is parametrized by the a-order arithmetic mean

$$\mathcal{U}_a = \left(rac{\mathcal{U}_\mathbb{P} + \mathcal{U}_\mathbb{C}}{2}
ight)^{1/a}.$$

Here, we have

$$\mathcal{U}_{\mathbb{P}} = -\sum_{w_p} p(w_p) \log p(w_p) = H(\mathbb{P})$$

and

$$\mathcal{U}_{\mathbb{C}} = -\sum_{w_c} p(w_c) \log p(w_c) = H(\mathbb{C})$$

essentially being the entropy of the premise space and the conclusion space, respectively. For the least upper bound $(a = -\infty)$, we have

$$\mathcal{U}_{-\infty} = \lim_{a \to -\infty} \mathcal{U}_a = \min \{\mathcal{U}_{\mathbb{P}}, \mathcal{U}_{\mathbb{C}}\}$$

In this work, we use $\mathcal{U}_{-\infty}$ to normalize $I(\mathbb{P};\mathbb{C})$ to ensure that the maximal attainable NMI value is 1. This brings us the benefit of having the NMI scores comparable for different corpus sizes k.

3.3 Greedy Cycled Abstract Segmentation

We now introduce our GreedyCAS approach to segment abstracts of scientific papers. GreedyCAS performs an exhaustive search, where we first explore the best segmentation of one particular abstract that maximizes $NMI(\mathbb{P}; \mathbb{C})$, then iterate over all abstracts for the same purpose.

Algorithm 1 describes the basic approach GreedyCAS-base. Given the input abstracts \mathbb{A} , the algorithm greedily searches for the segmentation that leads to the maximal $NMI(\mathbb{P}; \mathbb{C})$. The output is the optimized segmentation \mathbb{G}^* that contains the best segmentation for individual abstracts.

Algorithm 2 illustrates the advanced approach GreedyCAS-NN, where we first split the abstract corpus $\mathbb A$ into a series of chunks; then, for each seed abstract $A^s_{j_i}$ sampled from the current chunk, we perform embedding-based nearest neighbour (NN) search within the chunk to construct the batch comprising the most semantically relevant abstracts to $A^s_{j_i}$. The most semantically relevant abstracts of $A^s_{j_i}$ are fetched according to the cosine similarities calculated using their abstract embeddings. Finally, the same greedy process is performed to find the best segmentation for each abstract.

Algorithm 1: GreedyCAS-base: unsupervised cycled abstract segmentation

```
Input: abstract corpus \mathbb{A} = \{A_i\}_{i \in \mathbb{Z}_{1:k}}
        Output: optimized segmentation \mathbb{G} = \{G^{A_i}\}_{i \in \mathbb{Z}_{1:k}}
  1 \mathbb{A}^{\text{res}} \leftarrow \mathbb{A};
        while \mathbb{A}^{res} \neq \emptyset do
  2

\mathcal{O}_{\mathbb{A}}^* \leftarrow 0; \\
\mathbb{G}^* \leftarrow \varnothing;

                                                                                 > optimization objective.
  3
                     A_i \leftarrow \text{sample}(\mathbb{A});
                    \mathbb{A}^{\text{res}} \leftarrow \mathbb{A}^{\text{res}} \backslash A_i;
   6
                    \{g_i^{A_i}\}_{j=1}^6 \leftarrow \operatorname{configure}(A_i);
  7
                    G^{A_i} \leftarrow \{g_i^{A_i}\}_{j=1}^6;
  8
                    foreach epoch do
                                \mathbb{G}^{\mathbb{A}^{\text{res}}} \leftarrow \varnothing:
 10
                                foreach A_r \in \mathbb{A}^{res} do
 11
                                            \{g_j^{A_r}\}_{j=1}^6 \leftarrow \operatorname{configure}(A_r);
 12
                                           g_i^{A_r} \leftarrow \text{sample}(\{g_i^{A_r}\}_{j=1}^6);
 13
                                           \begin{aligned} \boldsymbol{G}^{\boldsymbol{A_r}} &\leftarrow \{\boldsymbol{g}_j^{\boldsymbol{A_r}}\}; \\ \mathbb{G}^{\mathbb{A}^{\mathrm{res}}} &\leftarrow \mathbb{G}^{\mathbb{A}^{\mathrm{res}}} \cup \boldsymbol{G}^{\boldsymbol{A_r}}; \end{aligned}
 14
 15
                                end
 16
                                foreach g_i^{A_i} \in G^{A_i} do
 17
                                           g_i^{A_i} = (P_j^{A_i}, C_j^{A_i});
 18
                                           foreach G^{A_r} \in \mathbb{G}^{\mathbb{A}^{res}} do
 19
                                                      g_j^{A_r} \leftarrow G^{A_r};

g_j^{A_r} = (P_j^{A_r}, C_j^{A_r});
 20
 21
 22
                                           \mathbb{P} = P_j^{A_i} \cup \{P_j^{A_r}\}_{A_r \in \mathbb{A}^{\text{res}}};
 23
                                           \mathbb{C} = C_j^{A_i} \cup \{C_j^{A_r}\}_{A_r \in \mathbb{A}^{\text{res}}};
 24
                                            \mathcal{O}_{\mathbb{A}} \leftarrow \text{compute-NMI}(\mathbb{P}; \mathbb{C});
 25
                                           if \mathcal{O}_{\mathbb{A}} > \mathcal{O}_{\mathbb{A}}^* then
 26
                                                        \mathcal{O}_{\mathbb{A}}^* \leftarrow \mathcal{O}_{\mathbb{A}};
 27
                                                        \mathbb{G}^* \leftarrow \mathbb{G}^{\mathbb{A}^{\text{res}}} \cup G^{A_i}:
 28
                                           end
 29
 30
                                                        continue;
 31
 32
                                           end
 33
34
                    end
35
       end
36 return ⊕*;
```

4 Dataset

Since we calculate NMI scores using the lexical cooccurrences of the words, to have reliable estimations of the probabilities, and to obtain well-parsed scientific abstracts, we use the COVID-19 Open Research Dataset (CORD-19) released by Wang et al. (2020). This dataset is a massive collection of scientific papers on SARS-CoV-2 coronavirus research published since March 2020. These papers share higher lexical commonality than biomedical papers in general due to the focused research interests in COVID-19.

To collect structured abstracts, we then work with abstracts that are structured into *Background*, *Methods*, *Results*, and *Conclusion* categories. We

Algorithm 2: GreedyCAS-NN: unsupervised cycled abstract segmentation with nearest neighbor search

```
Input: abstract corpus \mathbb{A} = \{A_i\}_{i \in \mathbb{Z}_{1:k}}, chunk size
                        c, batch size b
       Output: optimized segmentation \mathbb{G}^* = \{G^{A_i}\}_{i \in \mathbb{Z}_{1:k}}
 1 \mathbb{G}^* \leftarrow \emptyset;
  2 \ \{\mathbb{A}_i^{\text{chunk}}\}_{i \in \mathbb{Z}_{1:k/c}} \leftarrow \text{truncate}(\mathbb{A},c); 
      \mathbb{A}^{\text{chunk}} \leftarrow \{\mathbb{A}_i^{\text{chunk}}\}_{i \in \mathbb{Z}_{1:k/c}};
      while len(\mathbb{G}^*) \neq k do

| foreach \mathbb{A}_i^{chunk} \in \mathbb{A}^{chunk} do
 5
                            \mathbb{G}^{\text{chunk}}_* \leftarrow \varnothing;
  6
                             \{A_{j_i}^s\}_{j\in\mathbb{Z}_{1:c/b}} \leftarrow \operatorname{sample}(\mathbb{A}_i^{\operatorname{chunk}});
  7
                             \mathbb{A}_i^s \leftarrow \{A_{j_i}^s\}_{j \in \mathbb{Z}_{1:c/b}};

⊳ seed abstracts

  8
                            foreach A_{i_i}^s \in \mathbb{A}_i^s do
                                       \{A^s_{j_im}\}_{m\in\mathbb{Z}_{1:b}}\leftarrow \text{NN-search}(A^s_{j_i};b);
10
                                       \mathbb{A}_s^{\text{batch}} \leftarrow \{A_{j_im}^s\}_{m \in \mathbb{Z}_{1:b}};
11
                                       \mathbb{G}^{\text{batch}}_* \leftarrow \text{GreedyCAS-base}(\mathbb{A}^{\text{batch}}_s);
12
                                       \mathbb{G}^{chunk} \leftarrow \mathbb{G}^{chunk} \cup \mathbb{G}^{batch}:
13
14
                             \mathbb{G}^* \leftarrow \mathbb{G}^* \cup \mathbb{G}^{chunk}_*;
15
                 end
16
17
      end
18 return G*;
```

trust the categorization of these structured abstracts from the CORD-19 corpus since scientific papers are peer-reviewed and multi-round revised. We automatically aggregate the dataset **CAS-auto** from 697 structured scientific abstracts whose paper title contains the keyword "vaccine". Inspired by Shieh et al. (2019), we take sentences in *Background*, *Methods*, *Results* categories as premises, and sentences in *Conclusion* category as conclusions.

In addition, we manually construct a dataset **CAS-human** of 196 non-structured abstracts from CORD-19, using the keyword "antigen" to filter out target abstracts. We then ask four human annotators to label the conclusion sentences within those abstracts. All human annotators were not instructed about the potential positions of conclusion sentences in scientific abstracts. By doing this, we minimize the bias introduced to the human annotators. To facilitate the annotation process and reduce the annotators' workload, we use the interactive data labelling platform Doccano³ (Nakayama et al., 2018) for constructing the CAS-human dataset.

Table 2 shows the overall statistics of our proposed datasets for scientific abstract segmentation. During the data preprocessing, we intentionally remove stop words, numbers, and punctuations (except ".", which is essential for the sentence tok-

³MIT License, available at https://github.com/doccano/doccano

enizer⁴ we use) in the abstracts for meaningful and reliable word counts. We also lowercase all tokens in both datasets for better computational efficiency.

Dataset	#abs.	#con.	#pre.	avg. abs.
CAS-auto	697	1,267	4,755	8.64
CAS-human	196	263	1,220	7.57

Table 2: Statistics of the two datasets. #abs denotes the number of abstracts, #con. and #pre. indicate the number of conclusion and premise sentences, respectively, and avg. |abs.| the average number of sentences.

Figure 3 shows the positions of the conclusion sentences in the CAS-human dataset as labelled by the human annotators. Similarly as shown in previous works (Fergadis et al., 2021; Achakulvisut et al., 2019), 95% of our annotated non-structured abstracts, the positions of conclusion sentences are consistent with our prior knowledge.

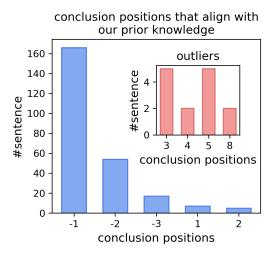


Figure 3: Statistics on the positions of the conclusion sentences within the abstracts in the CAS-human dataset. The minus sign denotes the positions counting from the end of the abstract.

5 Evaluation

To evaluate the segmentation results, we propose using metrics for text segmentation, set similarity and semantic relevance.

5.1 Metrics

We test the performance of our approaches on both automatically (CAS-auto) and manually (CAS-

human) aggregated data. We use text segmentation metrics P_k (Beeferman et al., 1999) and WindowDiff (WD, Pevzner and Hearst (2002)) to evaluate the segmentation boundaries for each abstract. Then, we use ROUGE score (Lin, 2004) to measure the semantic relevance between the segmented and ground-truth conclusion sentences. To quantify the textual relevance, we compute the arithmetic mean of ROUGE-1, ROUGE-2, and ROUGE-Lsum fmeasures. Finally, we use Jaccard index to measure the similarity between the set of segmented conclusion sentences and the set of ground truth conclusion sentences. Lower P_k and WD score indicate better segmentation results, whereas higher ROUGE and Jaccard index represents better segmentation results.

5.2 Baselines

We present three unsupervised baseline methods for cycled abstract segmentation as baselines. To ensure comparability of the results, we manually add an additional segmentation boundary at the end of the abstract for any approach that provides only one boundary.

Random To test our prior knowledge of the position of conclusions sentences, we set up two random baselines: a) *Random-base* following the idea initially proposed by Beeferman et al. (1999), we place segmentation boundaries after two randomly selected sentences; b) *Random-plus*, we segment a given abstract by randomly selecting one from the six possible segmentations.

TextTiling⁵ As proposed in Hearst (1997) and served as the classic text segmentation approach, TextTiling utilizes lexical information to detect topic changes within a given text. In our case, TextTiling places a segmentation boundary between sentences.

SBERT-sim⁶ As inspired by (Solbiati et al., 2021), we use a pre-trained Sentence-BERT (Reimers and Gurevych, 2019) text encoder to segment abstracts using sentence semantics. Each abstract is split into two segments such that the cosine

⁴We use the sentence-splitter by Philipp Koehn and Josh Schroeder, GNU Lesser General Public License, available at https://github.com/mediacloud/sentence-splitter

⁵We use the *HarvestText* implementation for English language, MIT License, available at https://github.com/blmoistawinde/HarvestText

⁶We use the *sentence-transformers* for Sentence-BERT encoder (pretrained model *all-MiniLM-L6-v2* with model size 80 MB), Apache-2.0 License, available at github.com/UKPLab/sentence-transformers

similarity of their Sentence-BERT embeddings is maximized.

6 Results and Discussion

6.1 Non-structured Abstracts

First, we test our supervised GreedyCAS-approaches against the baselines on the CAS-human dataset. We list the experiment results in Table 3. We use the same pre-trained Sentence-BERT encoder as the SBERT-sim baseline for GreedyCAS-NN. For the GreedyCAS approaches, we report the empirical performance with the best batch size. The best batch size hints at how many closely related abstracts together can achieve the highest NMI score. Intuitively as the batch size grows, the relatedness among the abstracts drops because it is not possible to get a large number of abstracts that study precisely the same research question.

CAS-human	$P_k \downarrow$	$\mathrm{WD}\downarrow$	Jaccard ↑	$ROUGE \uparrow$
Random-base	.4894	.5695	.0544	.1765
Random-plus	.2167	.3831	.3986	.5490
TextTilling	.2555	.3444	.4971	.6153
SBERT-sim	.3009	.4199	.4491	.5935
GreedyCAS-base ¹⁰ GreedyCAS-NN ¹²	.1937 . 1605	.3089 . 2543	.5670 . 6020	.6631 .6668

Table 3: Segmentation results on the CAS-human dataset. ↓ indicates that the lower the value is, the better the performance, whereas ↑ means the opposite. The superscripts of GreedyCAS approaches indicate the best empirical batch size. The best results are statistically significantly better than the closest baseline (Wilcoxon signed-ranked test).

We see that the GreedyCAS-NN achieves the best performance against all other approaches. The results suggest that our approaches work well on non-structured abstracts. Thus, formulating abstracts into cycled structures helps capture the conclusion-relevant information at both the abstracts' beginning and end.

6.2 Structured Abstracts

Next, we test GreedyCAS approaches against the baselines on the CAS-auto dataset. The results are shown in Table 4.

Firstly, we found that compared to the Randombase baseline, Random-plus improves the results across different measures by large margins. This verifies our prior belief that treating an abstract's last three and the first two sentences as conclusion

CAS-auto	$P_k \downarrow$	WD↓	Jaccard ↑	ROUGE ↑
Random-base	.4744	.4890	.1534	.2856
Random-plus	.2197	.2452	.3328	.5211
TextTilling	.2742	.3131	.4009	.5271
SBERT-sim	.1930	.2101	.6013	.7274
GreedyCAS-base ⁸	.1656	.2341	.4878	.5836
GreedyCAS-NN ¹²	. 1652	.2317	.4830	.5717

Table 4: Segmentation results on the CAS-auto dataset. The best results are statistically significantly better than the closest approach.

sentences helps reduce the time complexity while maintaining good performance.

We then observe that the SBERT-sim baseline, which segments abstracts based on the cosine similarity between the premise and conclusion segments, achieves the best performance on three out of four metrics by a large margin. Our best model GreedyCAS-NN only achieves the leading performance measured by P_k , while achieving lower performance measured by other metrics. In Table 5 and 6 in appendix A, we show two abstracts that were wrongly segmented by GreedyCAS-NN: the first abstract has one additional sentence from the Background category, whereas the second abstract has one additional sentence from the Results category. These sentences were misattributed by GreedyCAS to the conclusion segment because they increase the NMI score; however, due to the complexity of NMI, understanding the exact reasons why NMI increases is non-trivial. In appendix B, rather than study the complex scenario where an entire sentence gets re-attributed, we showcase the difficulty by considering the impact on NMI when just one word is moved from the premise segment to the conclusion segment.

6.3 Analysis

We investigate whether NMI is indicative of better segmentation results carried out by GreedyCAS-NN. We test this on the CAS-human dataset. We compute the correlation coefficients between NMI scores and each evaluation metric. We plot the NMI scores and the evaluation metrics w.r.t the batch size (ranging from 2 to 12).

Figure 4 shows that NMI scores are strongly negatively correlated with the text segmentation metrics P_k and WindowDiff, but are strongly positively correlated with the set similarity metric Jaccard index and the semantic metric ROUGE.

We also studied whether placing segmenta-

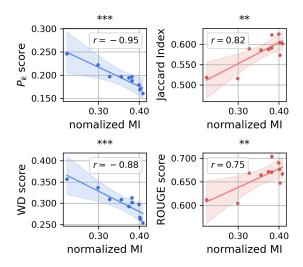


Figure 4: Correlation coefficients between NMI and other metrics. We fit linear regression models to the data points. *** indicates the significance level $p < 10^{-3}$ and ** $p < 10^{-2}$ (Pearson correlation test).

tion boundaries between words can provide similar NMI($\mathbb{P};\mathbb{C}$) scores compared to placing them within sentences. To do this, we randomly pick one abstract from the CAS-human dataset and calculate the changes in NMI($\mathbb{P};\mathbb{C}$) due to moving the segmentation boundary by one word to the right, where we segment the remaining abstracts with the ground truth.

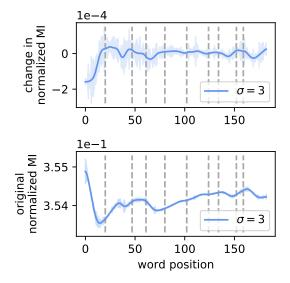


Figure 5: Change in $NMI(\mathbb{P};\mathbb{C})$ when moving one word from the premise to the conclusion segment for a fixed abstract. Dashed lines denote the end positions of sentences in the abstract. We smooth the data with a Gaussian filter with $\sigma=3$.

We see in Figure 5 that for each sentence, the

maximal $NMI(\mathbb{P}; \mathbb{C})$ is achieved near or at the sentence boundary. This suggests that it is not necessary to segment abstracts on the word level, which takes much longer than segmenting on the sentence level.

7 Conclusion

In this explorative work, we propose an unsupervised approach, GreedyCAS, that automatically segments scientific abstracts into conclusions and premises. We introduce the cycled abstract segmentation pipeline, which can be applied to structured and non-structured abstracts. Our approach leverages the lexical information between words that co-occur in the conclusion and premise segments and finds the best segmentation of a set of abstracts using NMI as an optimization objective. Our empirical results show that NMI is an effective indicator for the segmentation results of scientific abstracts.

8 Limitations

In this work, we explored the use of normalized mutual information as an optimization objective for scientific abstract segmentation. The main limitations of our work are listed below:

- The input abstracts of GreedyCAS need to be on similar research topics, otherwise, their shared vocabulary is limited and the word probabilities in the computation of NMI cannot be estimated well. We have also tested GreedyCAS on the abstracts of biomedical papers from the S2ORC dataset (Lo et al., 2020), which have diverse research topics and are not restricted to COVID-19, but obtained less promising results.
- GreedyCAS has a high time and space complexity because it involves an exhaustive search for the best segmentation and enumeration over all possible word pairs at each iteration. As a result, GreedyCAS takes a long time to execute and using larger batch sizes is a challenge with limited computational resources. We attempted to implement a faster and leaner approximated version of Greedy-CAS by using only the most influential word pairs but were unable to do so.

In future, we will analytically study how to increase the efficiency and the applicability of GreedyCAS by considering other ways of estimating the word probabilities.

References

- Titipat Achakulvisut, Chandra Bhagavatula, Daniel Acuna, and Konrad Kording. 2019. Claim extraction in biomedical publications using deep discourse model and transfer learning. *arXiv* preprint *arXiv*:1907.00962.
- Alexander A Alemi and Paul Ginsparg. 2015. Text segmentation based on semantic word embeddings. *arXiv preprint arXiv:1503.05543*.
- Dennis Aumiller, Satya Almasian, Sebastian Lackner, and Michael Gertz. 2021. Structural text segmentation of legal documents. In *Proceedings of the Eighteenth International Conference on Artificial Intelligence and Law*, pages 2–11.
- Pinkesh Badjatiya, Litton J Kurisinkel, Manish Gupta, and Vasudeva Varma. 2018. Attention-based neural text segmentation. In *European Conference on Information Retrieval*, pages 180–193. Springer.
- Zahra Bahadoran, Parvin Mirmiran, Khosrow Kashfi, and Asghar Ghasemi. 2020. The principles of biomedical scientific writing: abstract and keywords. *International Journal of Endocrinology and Metabolism*, 18(1).
- Soumya Banerjee, Debarshi Kumar Sanyal, Samiran Chattopadhyay, Plaban Kumar Bhowmick, and Partha Pratim Das. 2020. Segmenting scientific abstracts into discourse categories: A deep learning-based approach for sparse labeled data. In *Proceedings of the ACM/IEEE Joint Conference on Digital Libraries in 2020*, pages 429–432.
- Joe Barrow, Rajiv Jain, Vlad Morariu, Varun Manjunatha, Douglas W Oard, and Philip Resnik. 2020. A joint model for document segmentation and segment labeling. In *Proceedings of the 58th Annual Meeting of the Association for Computational Linguistics*, pages 313–322.
- Mostafa Bayomi and Séamus Lawless. 2018. C-hts: A concept-based hierarchical text segmentation approach. In *Proceedings of the Eleventh International Conference on Language Resources and Evaluation (LREC 2018)*.
- Doug Beeferman, Adam Berger, and John Lafferty. 1999. Statistical models for text segmentation. *Machine learning*, 34(1):177–210.
- Sangwoo Cho, Kaiqiang Song, Xiaoyang Wang, Fei Liu, and Dong Yu. 2022. Toward unifying text segmentation and long document summarization. *arXiv* preprint arXiv:2210.16422.
- Freddy YY Choi. 2000. Advances in domain independent linear text segmentation. In *1st Meeting of the North American Chapter of the Association for Computational Linguistics*.

- Franck Dernoncourt and Ji Young Lee. 2017. PubMed 200k RCT: a dataset for sequential sentence classification in medical abstracts. In *Proceedings of the Eighth International Joint Conference on Natural Language Processing (Volume 2: Short Papers)*, pages 308–313, Taipei, Taiwan. Asian Federation of Natural Language Processing.
- Aris Fergadis, Dimitris Pappas, Antonia Karamolegkou, and Harris Papageorgiou. 2021. Argumentation mining in scientific literature for sustainable development. In *Proceedings of the 8th Workshop on Argument Mining*, pages 100–111.
- Pavlina Fragkou, Vassilios Petridis, and Ath Kehagias. 2004. A dynamic programming algorithm for linear text segmentation. *Journal of Intelligent Informa*tion Systems, 23(2):179–197.
- Goran Glavaš, Federico Nanni, and Simone Paolo Ponzetto. 2016. Unsupervised text segmentation using semantic relatedness graphs. In *Proceedings of the Fifth Joint Conference on Lexical and Computational Semantics*, pages 125–130.
- Amir Hazem, Béatrice Daille, Dominique Stutzmann, Christopher Kermorvant, and Louis Chevalier. 2020. Hierarchical text segmentation for medieval manuscripts. In *Proceedings of the 28th International Conference on Computational Linguistics*, pages 6240–6251.
- Marti A Hearst. 1994. Multi-paragraph segmentation expository text. In 32nd Annual Meeting of the Association for Computational Linguistics, pages 9–16.
- Marti A Hearst. 1997. Text tiling: Segmenting text into multi-paragraph subtopic passages. *Computational linguistics*, 23(1):33–64.
- Sally Hopewell, Mike Clarke, David Moher, Elizabeth Wager, Philippa Middleton, Douglas G Altman, Kenneth F Schulz, and Consort Group. 2008. Consort for reporting randomized controlled trials in journal and conference abstracts: explanation and elaboration. *PLoS medicine*, 5(1):e20.
- Xinyu Hua, Zhe Hu, and Lu Wang. 2019. Argument generation with retrieval, planning, and realization. In *Proceedings of the 57th Annual Meeting of the Association for Computational Linguistics*, pages 2661–2672.
- Ioana Hulpus, Jonathan Kobbe, Christian Meilicke, Heiner Stuckenschmidt, Maria Becker, Juri Opitz, Vivi Nastase, and Anette Frank. 2019. Towards explaining natural language arguments with background knowledge. In PROFILES/SEMEX@ ISWC, pages 62–77.
- AP Huovila, Astrid M Eder, and Stephen D Fuller. 1992. Hepatitis b surface antigen assembles in a post-er, pre-golgi compartment. *The Journal of cell biology*, 118(6):1305–1320.

- Omri Koshorek, Adir Cohen, Noam Mor, Michael Rotman, and Jonathan Berant. 2018. Text segmentation as a supervised learning task. In *Proceedings of the 2018 Conference of the North American Chapter of the Association for Computational Linguistics: Human Language Technologies, Volume 2 (Short Papers)*, pages 469–473.
- Tarald O Kvålseth. 2017. On normalized mutual information: measure derivations and properties. *Entropy*, 19(11):631.
- Blaženka D Letinić, Marinela Contreras, Yael Dahan-Moss, Ingrid Linnekugel, José de la Fuente, and Lizette L Koekemoer. 2021. Additional evidence on the efficacy of different akirin vaccines assessed on anopheles arabiensis (diptera: Culicidae). *Parasites & vectors*, 14(1):1–13.
- Chin-Yew Lin. 2004. ROUGE: A package for automatic evaluation of summaries. In *Text Summarization Branches Out*, pages 74–81, Barcelona, Spain. Association for Computational Linguistics.
- Kelvin Lo, Yuan Jin, Weicong Tan, Ming Liu, Lan Du, and Wray Buntine. 2021. Transformer over pre-trained transformer for neural text segmentation with enhanced topic coherence. In *Findings of the Association for Computational Linguistics: EMNLP* 2021, pages 3334–3340.
- Kyle Lo, Lucy Lu Wang, Mark Neumann, Rodney Kinney, and Daniel S Weld. 2020. S2orc: The semantic scholar open research corpus. In *Proceedings of the 58th Annual Meeting of the Association for Computational Linguistics*, pages 4969–4983.
- Michal Lukasik, Boris Dadachev, Kishore Papineni, and Gonçalo Simões. 2020. Text segmentation by cross segment attention. In *Proceedings of the 2020 Conference on Empirical Methods in Natural Language Processing (EMNLP)*, pages 4707–4716.
- PK Nair and Vimala D Nair. 2014. Organization of a research paper: The imrad format. In *Scientific writing and communication in agriculture and natural resources*, pages 13–25. Springer.
- Hiroki Nakayama, Takahiro Kubo, Junya Kamura, Yasufumi Taniguchi, and Xu Liang. 2018. doccano: Text annotation tool for human. Software available from https://github.com/doccano/doccano.
- Vishakh Padmakumar and He He. 2021. Unsupervised extractive summarization using pointwise mutual information. In *Proceedings of the 16th Conference of the European Chapter of the Association for Computational Linguistics: Main Volume*, pages 2505–2512.
- Lev Pevzner and Marti A Hearst. 2002. A critique and improvement of an evaluation metric for text segmentation. *Computational Linguistics*, 28(1):19–36.

- Ben Poole, Sherjil Ozair, Aaron Van Den Oord, Alex Alemi, and George Tucker. 2019. On variational bounds of mutual information. In *International Conference on Machine Learning*, pages 5171–5180. PMLR.
- Nils Reimers and Iryna Gurevych. 2019. Sentencebert: Sentence embeddings using siamese bertnetworks. In *Proceedings of the 2019 Conference on Empirical Methods in Natural Language Processing*. Association for Computational Linguistics.
- Anna M Ripple, James G Mork, John M Rozier, and Lou S Knecht. 2012. Structured abstracts in medline: Twenty-five years later. *National Library of Medicine*.
- Tim Sainburg, Brad Theilman, Marvin Thielk, and Timothy Q Gentner. 2019. Parallels in the sequential organization of birdsong and human speech. *Nature communications*, 10(1):1–11.
- Benjamin Schiller, Johannes Daxenberger, and Iryna Gurevych. 2021. Aspect-controlled neural argument generation. In *Proceedings of the 2021 Conference of the North American Chapter of the Association for Computational Linguistics: Human Language Technologies*, pages 380–396.
- Alexander Te-Wei Shieh, Yung-Sung Chuang, Shang-Yu Su, and Yun-Nung Chen. 2019. Towards understanding of medical randomized controlled trials by conclusion generation. In *Proceedings of the Tenth International Workshop on Health Text Mining and Information Analysis (LOUHI 2019)*, pages 108–117.
- Alessandro Solbiati, Kevin Heffernan, Georgios Damaskinos, Shivani Poddar, Shubham Modi, and Jacques Cali. 2021. Unsupervised topic segmentation of meetings with bert embeddings. *arXiv* preprint arXiv:2106.12978.
- Swapna Somasundaran et al. 2020. Two-level transformer and auxiliary coherence modeling for improved text segmentation. In *Proceedings of the AAAI Conference on Artificial Intelligence*, volume 34, pages 7797–7804.
- Shufang Sun, Danhua Lin, and Don Operario. 2021. Interest in covid-19 vaccine trials participation among young adults in china: Willingness, reasons for hesitancy, and demographic and psychosocial determinants. *Preventive Medicine Reports*, 22:101350.
- Lucy Lu Wang, Kyle Lo, Yoganand Chandrasekhar, Russell Reas, Jiangjiang Yang, Doug Burdick, Darrin Eide, Kathryn Funk, Yannis Katsis, Rodney Michael Kinney, Yunyao Li, Ziyang Liu, William Merrill, Paul Mooney, Dewey A. Murdick, Devvret Rishi, Jerry Sheehan, Zhihong Shen, Brandon Stilson, Alex D. Wade, Kuansan Wang, Nancy Xin Ru Wang, Christopher Wilhelm, Boya Xie, Douglas M. Raymond, Daniel S. Weld, Oren Etzioni, and Sebastian Kohlmeier. 2020. CORD-19: The

COVID-19 open research dataset. In *Proceedings* of the 1st Workshop on NLP for COVID-19 at ACL 2020, Online. Association for Computational Linguistics.

A Dataset Example

In the following tables, sentences in the premise segment are highlighted in blue, whereas sentences in the conclusion segment are highlighted in red.

Title: Additional evidence on the efficacy of different Akirin vaccines assessed on *Anopheles arabiensis* (Diptera: *Culicidae*), by Letinić et al. (2021)

Background Anopheles arabiensis is an opportunistic malaria vector that rests and feeds outdoors, circumventing current indoor vector control methods. Furthermore, this vector will readily feed on both animals and humans. Targeting this vector while feeding on animals can provide an additional intervention for the current vector control activities. Previous results have displayed the efficacy of using Subolesin/Akirin ortholog vaccines for the control of multiple ectoparasite infestations. This made Akirin a potential antigen for vaccine development against An. arabiensis.

Methods The efficacy of three antigens, namely recombinant Akirin from An. arabiensis, recombinant Akirin from Aedes albopictus, and recombinant Q38 (Akirin/Subolesin chimera) were evaluated as novel interventions for An. arabiensis vector control. Immunisation trials were conducted based on the concept that mosquitoes feeding on vaccinated balb/c mice would ingest antibodies specific to the target antigen. The antibodies would interact with the target antigen in the arthropod vector, subsequently disrupting its function.

Results All three antigens successfully reduced An. arabiensis and reproductive capacities, with a vaccine efficacy of 68-73%.

Conclusions These results were the first to show that hosts vaccinated with recombinant Akirin vaccines could develop a protective response against this outdoor malaria transmission vector, thus providing a step towards the development of a novel intervention for An. arabiensis vector control.

Table 5: Example abstract in CAS-auto segmented by GreedyCAS-NN, where the first sentence of the *Background* category is attributed to the conclusion segment. Best view in color printing.

Title: Interest in COVID-19 vaccine trials participation among young adults in China: Willingness, reasons for hesitancy, and demographic and psychosocial determinants, by Sun et al. (2021)

Background With the demand for rapid COVID-19 vaccine development and evaluation, this paper aimed to describe the prevalence and correlates of willingness to participate in COVID-19 vaccine trials among university students in China.

Methods A cross-sectional survey with 1,912 Chinese university students was conducted during March and April 2020. Bivariate and multivariate analyses were performed to identify variables associated with willingness to participate.

Results The majority of participants (64.01%) indicated willingness to participate in COVID-19 vaccine trials. Hesitancy over signing informed consent documents, concerns over time necessary for participating in a medical study, and perceived COVID-19 societal stigma were identified as deterrents, whereas lower socioeconomic status, female gender, perception of likely COVID-19 infection during the pandemic, and COVID-19 prosocial behaviors were facilitative factors. Further, public health mistrust and hesitancy over signing informed consent documents had a significant interactive effect on vaccine trial willingness.

Conclusions High standards of ethical and scientific practice are needed in COVID-19 vaccine research, including providing potential participants full and accurate information and ensuring participation free of coercion, socioeconomic inequality, and stigma. Attending to the needs of marginalized groups and addressing psychosocial factors including stigma and public health mistrust may also be important to COVID-19 vaccine development and future uptake.

Table 6: Example abstract in CAS-auto segmented by GreedyCAS-NN, where the last sentence of the *Results* category is attributed to the conclusion segment. Best view in color printing

Title: Hepatitis B surface antigen assembles in a post-ER, pre-Golgi compartment (Huovila et al., 1992)

Expression of hepatitis B surface antigen (HBsAg), the major envelope protein of the virus, in the absence of other viral proteins leads to its secretion as oligomers in the form of disk-like or tubular lipoprotein particles. The observation that these lipoprotein particles are heavily disulphide crosslinked is paradoxical since **HBsAg** assembly is classically believed to occur in the ER, and hence in the presence of high levels of protein disulphide isomerase (PDI) which should resolve these higher intermolecular crosslinks. Indeed, incubation of mature, highly disulphide crosslinked HBsAg with recombinant PDI causes the disassembly of HBsAg to dimers. We have used antibodies against resident ER proteins in double immunofluorescence studies to study the stages of the conversion of the HBsAg from individual protein subunits to the secreted, crosslinked, oligomer. We show that **HBsAg** is rapidly sorted to a post-ER, pre-Golgi compartment which excludes PDI and other major soluble resident ER proteins although it overlaps with the distribution of rab2, an established marker of an intermediate compartment. Kinetic studies showed that disulphide-linked **HBsAg** dimers began to form during a short (2 min) pulse, increased in concentration to peak at 60 min, and then decreased as the dimers were crosslinked to form higher oligomers. These higher oligomers are the latest identifiable intracellular form of **HBsAg** before its secretion (t 1/2 = 2 h). Brefeldin A treatment does not alter the localization of HBsAg in this PDI excluding compartment, however, it blocks the formation of new oligomers causing the accumulation of dimeric HBsAg. Hence this oligomerization must occur in a pre-Golgi **compartment**. These data support a model in which rapid dimer formation, catalyzed by PDI, occurs in the ER, and is followed by transport of dimers to a pre-Golgi compartment where the absence of PDI and a different lumenal environment allow the assembly process to be completed.

 (w_p, w_c) pair that contributes the most to the overall NMI($\mathbb{P}; \mathbb{C}$) score: (**HBsAg**, **compartment**)

Table 7: Example abstract in CAS-human segmented by GreedyCAS-NN. The word pair that contributes the most to NMI(\mathbb{P} ; \mathbb{C}) is in bold. Best view in color printing.

B Impact on NMI when Moving One Word

Let $w_p \in \mathbb{P}$ be any premise word, and $w_c \in \mathbb{C}$ be any conclusion word. Given a fixed abstract A_i and one possible segmentation $g_j^{A_i}$ (we use the index j to represent the segmentation). By moving one arbitrary word w in abstract A_i from the premise segment $P_j^{A_i}$ to the conclusion segment $C_j^{A_i}$, we try to infer how $I(\mathbb{P};\mathbb{C})$ changes. We investigate the major terms in the equation of mutual information. We aim at finding those word pairs that predominantly contribute to $I(\mathbb{P};\mathbb{C})$ so that the computation can be simplified, which essentially will allow the algorithm to run with a larger batch size.

First, we examine what happens to the marginal probability $p(w_p)$ and $p(w_c)$:

$$p(w_p) = \frac{c(w_p, \mathbb{P}) - \mathbb{I}[w_p = w]}{\sum_{w'_p} c(w'_p, \mathbb{P}) - 1}$$
$$p(w_c) = \frac{c(w_c, \mathbb{C}) + \mathbb{I}[w_c = w]}{\sum_{w'_c} c(w'_c, \mathbb{C}) + 1}$$

Here \mathbb{I} denotes an indicator function and c a counter function. The indicator function takes the value 1 if the condition in the bracket is fulfilled, otherwise, it takes the value 0. For the marginal probabilities, we have the following cases:

- If $w_p = w$, then $p(w_p)$ decreases; if $w_p \neq w$, then $p(w_p)$ increases.
- If $w_c = w$, then $p(w_c)$ increases; if $w_c \neq w$, then $p(w_c)$ decreases.

Then, we examine what happens to $p(w_n; w_c)$, the main term in computation of $I(\mathbb{P}; \mathbb{C})$

$$\begin{split} &p(w_p; w_c) \\ &= \frac{\sum_{j \neq i} c(w_p, P^{A_j}) c(w_c, C^{A_j}) + \left(c(w_p, P^{A_i}) - \mathbb{I}[w_p = w]\right) \left(c(w_c, C^{A_i}) + \mathbb{I}[w_c = w]\right)}{\sum_{(w_p', w_c')} \left(c(w_p', \mathbb{P}) - \mathbb{I}[w_p' = w]\right) \left(c(w_c', \mathbb{C}) + \mathbb{I}[w_c' = w]\right)} \\ &= \frac{\sum_{j \neq i} c(w_p, P^{A_j}) c(w_c, C^{A_j}) + \left(c(w_p, P^{A_i}) - \mathbb{I}[w_p = w]\right) \left(c(w_c, C^{A_i}) + \mathbb{I}[w_c = w]\right)}{\sum_{(w_p', w_c')} c(w_p', \mathbb{P}) c(w_c', \mathbb{C}) + \sum_{(w_p', w_c')} \left\{c(w_p', \mathbb{P}) \mathbb{I}[w_c' = w] - c(w_c', \mathbb{C}) \mathbb{I}[w_p' = w] - \mathbb{I}[w_p' = w] \mathbb{I}[w_c' = w]\right\}} \\ &= \frac{a + \alpha\beta}{b + \gamma}, \end{split}$$

here a and b are the constant terms within the fraction, since moving w in A_i will not affect other abstracts. For the joint probability, we have the following cases:

- If $w_p \neq w$ and $w_c \neq w$, $p(w_p; w_c)$ remains unchanged.
- If $w_p = w$ and $w_c \neq w$, then

$$p(w_p; w_c) = \frac{a + (\alpha - 1)\beta}{b - c(w_c, \mathbb{C})}.$$

• If $w_p \neq w$ and $w_c = w$, then

$$p(w_p; w_c) = \frac{a + \alpha(\beta + 1)}{b + c(w_p, \mathbb{P})}.$$

• If $w_p = w$ and $w_c = w$, then

$$p(w_p; w_c) = \frac{a + (\alpha - 1)(\beta + 1)}{b + c(w_p, \mathbb{P}) - c(w_c, \mathbb{C}) - 1}.$$

Till this point, we found it very difficult to predict how $p(w_p; w_c)$ will change when moving w. The reasons are:

- For the case of $w_p = w$ and $w_c = w$, we cannot tell a priori whether $c(w, \mathbb{P}) c(w, \mathbb{C})$ is positive, i.e. whether w appears more frequently within premise segments or conclusion segments. This leads to the uncertainty of determining the change in the sign of mutual information.
- The normalizing factor of NMI, which is essentially the minimum between $H(\mathbb{P})$ and $H(\mathbb{C})$, cannot be determined after moving w.

Also, because for any research domain, it is nearly impossible to get a large number of papers that study exactly the same research question (e.g., it's not possible to get thousands of papers that study the effectiveness of COVID-19 vaccines), therefore, further increasing the batch size is not feasible.

Due to the above reasons, we only computationally studied how NMI would change when moving one word from the premise segment to the conclusion segment (see Figure 5).