Grover Speedup from Many Forms of the Zeno Effect

Jesse Berwald, Nick Chancellor, Raouf Dridi

Quantum Computing Inc. Leesburg, VA, USA June 1, 2023

Abstract

It has previously been established that adiabatic quantum computation, operating based on a continuous Zeno effect due to dynamical phases between eigenstates, is able to realise an optimal Grover-like quantum speedup. In other words is able to solve an unstructured search problem with the same \sqrt{N} scaling as Grover's original algorithm. A natural question is whether other manifestations of the Zeno effect can also support an optimal speedup in a physically realistic model (through direct analog application rather than indirectly by supporting a universal gateset). In this paper we show that they can support such a speedup, whether due to measurement, decoherence, or even decay of the excited state into a computationally useless state. Our results also suggest a wide variety of methods to realise speedup which do not rely on Zeno behaviour. We group these algorithms into three families to facilitate a structured understanding of how speedups can be obtained: one based on phase kicks, containing adiabatic computation and continuous-time quantum walks; one based on dephasing and measurement; and finally one based on destruction of the amplitude within the excited state, for which we are not aware of any previous results. These results suggest that there may be exciting opportunities for new paradigms of analog quantum computing based on these effects.

Contents

1	Introduction			
2	Mathematical Strategy 2.1 Model background 2.2 Invariant Strategy	4 5		
3	Phase Rotation Family of Algorithms 3.1 Applying our Strategy to Quantum Walk and Adiabatic	7 7		

4	Decoherence Family of Algorithms 11				
	4.1 Zeno Effect Induced by Projective Measurements	11			
	4.2 Zeno Effect Induced by Decoherence	12			
5	Destruction Family of Algorithms	17			
	5.1 Zeno Effect from Partially Destructive Measurements	17			
	5.2 Zeno Effect from Dissipation	18			
6	Numerical Methods 2				
7	Discussion				
8	8 Conclusion				
9	Acknowledgements				
\mathbf{A}	Unstructured Search Hamiltonian				
в	Single Avoided Crossing Model				
\mathbf{C}	Operating principles of Zeno and non-Zeno algorithms	31			
	C.1 Purity arguments for measurements and decoherence	31			
	C.2 Ground states preserved by Zeno effects	32			
D	Equation 38 in the density matrix formalism and an alternative				

1 Introduction

model for decoherence

It is well known that there are many manifestations of the Zeno effect, for example from measurement, from either dissipative or unitary coupling, or from random phase kicks [1, 2, 3]. Aside from the well-studied case of adiabatic quantum computation [2, 4] which arises effectively from a Zeno effect due to continuous phase kicks, it is less clear how useful these different manifestations will be for directly performing analog quantum computation.

33

Many manifestations of the Zeno effect are known to be able to realise universal gatesets (which are in turn able to realise an optimal advantage on unstructured search) in the setting of digital gate-model quantum computation [5, 6]. Our work instead focuses on using these effects in a direct analog way, akin to the role of dynamic phases within adiabatic quantum computation.

Beyond just being a theoretical construct, demonstrations have been made of the ability of Zeno effects to preserve subspaces, a continuous "partial measurement" on a transmon system [7] was shown to realise a Zeno effect experimentlaly. Beyond this, quantum Zeno dynamics, dynamics within a non-trivial subsystem isolated using the Zeno effect was demonstrated experimentally within an atomic system [8], with similar effects soon demonstrated for photons [9]. Relatedly, a kind of Zeno effect was demonstrated to be capable of reaching high success probability in an interaction free measurement protocol on transmon systems [10]. For a review of Zeno dynamics, see [11].

If one is to consider analog computing devices based on novel mechanisms, verifying that a mechanism has potential for a speedup is a key step to validate it as a useful tool for quantum computing. In this manuscript we focus on a speedup on unstructured search. The advantage of this setting, as opposed to general optimisation is that the scaling of the best known possible algorithm is known, so an advantage can be proven. This contrasts with combinatorial optimisation problems, where the best classical scaling is not known.

Zeno effects have been known to have various applications in quantum computing, for example in the aforementioned work [12]. Therein the authors demonstrate that interaction-free imaging can be extended to the few-atom level, enabling the realization of asymptotically on-demand interaction- and measurement-free quantum logic gates, which are robust against decoherence and detector inefficiency. Interaction-free Zeno gates were experimentally demonstrated in [13] building on methods proposed in [14]. Holonomic quantum gates are often proposed and implemented based on adiabatic effects to preserve a subspace [15, 16, 17]. Strong dissipation can also be used to maintain a system within a decoherence free subspace [6]. Furthermore [5] demonstrated that dissipation based Zeno gates can support universal quantum computation. More recently, [18] showed that engineered dissipative reservoirs can guide many-body quantum systems toward correlated steady states, facilitating scalable entangled many-body states and the exploration of nonequilibrium quantum phenomena. Zeno effects has also applications in error correction [19].

More broadly, even beyond Zeno effects, open quantum system effects can have a positive and useful effect on a system. For example improving aspects such as uniformity in quantum walks [20]. Beneficial effects from open-system interactions have also been directly used in technology, for example the reverse annealing feature as implemented in D-Wave systems only works because of finite temperature dissipation [21, 22]. For another example of the beneficial effect of open system dynamics in that setting see [23]. Consistent with these trends, our work suggests that there will be many optimal protocols which rely on open system effects but are not directly manifestations of Zeno dynamics.

While real optimisation problems of interest have structure which should not be ignored, performance on unstructured search can give an indication whether it is hypothetically possible to use quantum superposition to gain an advantage. In this work we focus on whether different computational mechanisms, corresponding to different versions of Zeno effects (both continuous and discrete) can provide a quantum advantage on unstructured search. We find that for direct analog quantum computation based on all mechanisms we examine, projective measurements, phase kicks, and a form of measurement inspired by dissipation which we call destructive measurement, not only is a quantum speedup possible, but all models can reach the theoretically optimal \sqrt{N} speedup, matching the scaling of the original algorithm by Grover [24, 25]. While the continuum limit of a phase kicks correspond to the adiabatic algorithm, which has already been shown to attain an optimal speedup on unstructured search [26], many of the others have not been explored. This observation highlights opportunities for novel methods of performing quantum optimisation.

We structure the presentation of our work as follows. In section 2 we review the mathematical background and summarise the strategy we will use for deriving our results. Details of unstructured search Hamiltonians and the "single avoided crossing" model which we use can be found in appendices A and B. In section 2.2 we lay out the key aspects of our strategy, the conversion of the single avoided crossing model to one which is gap invariant by scaling total runtime with the gap. The next three section discuss there individual families of algorithms. In section 3 we discuss a family of algorithms based on phase rotation, where many protocols are already known, but we add some more. Section 4 discusses a family of algorithms based on decoherence-like processes which is not well explored but does include search by measurement. Section 5 discusses a family of algorithms based on destruction of the excited state, something which to our knowledge has not yet been discussed in the literature. We synthesise these results into an overall picture of the three families in section 7.

2 Mathematical Strategy

2.1 Model background

We first define methods which are able to solve the unstructured search problem using a single process acting on the basis states in the basis defined by the two vectors $\{|\tilde{\omega}\rangle + |m\rangle, |\tilde{\omega}\rangle - |m\rangle\}^1$, where $|m\rangle$ is the marked state and $|\tilde{\omega}\rangle$ is a uniform superposition of all other classical basis states defined as

$$\left|\tilde{\omega}\right\rangle = \frac{1}{\sqrt{1 - \left|\langle\omega|m\rangle\right|^2}} \left(\left|\omega\right\rangle - \langle m|\omega\rangle\left|m\right\rangle\right),\tag{1}$$

where $|\omega\rangle$ is an equal positive superposition of all computational basis states.

The process used to solve the problem could for example be applying phases, making a projective measurement, applying decoherence, or allowing the first excited state to dissipate into a computationally useless state we call $|d\rangle$. A crucial step here is to argue over what timescales this process is physically achievable, as was done in [27] for measurements in this basis. Making arguments about the allowed timescales of these processes is a crucial step, if not done carefully it could lead to incorrect conclusions. For example, if we assume that dephasing or dissipation can be accomplished in constant time, independent of the size of the system, then this would lead to a system where unstructured search of any size can be accomplished in the same amount of time. Such a result can only come from an unrealistic description of a physical system: any physical quantum system can be efficiently simulated by a universal quantum computer,

¹Normalisation factors have been omitted for brevity in this formula

and it has been proven that such computers cannot exceed the \sqrt{N} scaling of Grover's algorithm [28], so such a system would have to be "unphysical" or it would contradict a known result. On the other hand, it is not a priori given that every quantum process should result in any speedup over the classical methods. A major contribution of the current work is to show that for the models we examine, physically realistic versions are able to achieve (but not exceed) \sqrt{N} scaling.

A single process within the $\{|\tilde{\omega}\rangle + |m\rangle, |\tilde{\omega}\rangle - |m\rangle\}$ basis does not describe a Zeno effect, as a Zeno effect implies prevention of movement from a given state. To build a Zeno effect based on discrete measurements, we must consider a continuously changing basis, which can be defined by the ground and first excited states of an unstructured search Hamiltonian. We then argue that a large but fixed (with respect to the problem size) number of processes occurring at such points will maintain the original \sqrt{N} scaling while faithfully describing a Zeno process. We then further argue the existence of a continuum limit which will also retain the scaling and describe a Zeno process.

This work builds on a model of unstructured search known as the single avoided crossing model. The model we use was formally introduced in [29], but the underlying concept has been implicit in many other works [26, 30, 31, 32]. This model is relevant to a wide variety of cases of unstructured search, including all computationally relevant qudit models, and for both transverse field (aka hypercube) and complete graph drivers, a full discussion of the relevant search Hamiltonians appears in appendix A.

The model from [29] is defined in terms of a two level system,

$$H_{\rm ac} = \frac{g_{\rm min}}{2} \left[f(\tau) Z - X \right],\tag{2}$$

where $Z = \begin{pmatrix} 1 & 0 \\ 0 & -1 \end{pmatrix}$, $X = \begin{pmatrix} 0 & 1 \\ 1 & 0 \end{pmatrix}$, $0 \le \tau \le 1$ is a dimensionless time parameter, such that $t = \tau t_{\text{scale}} g_{\min}^{-1}$ where t_{scale} defines an overall time scale and g_{\min} is the minimum gap. The function $f(\tau)$ is a control function which defines how the Hamiltonian changes with time with boundary conditions that $f(0) = \infty$ and $f(1) = -\infty$ The prefactor g_{\min} is the minimum spectral gap. This Hamiltonian is mapped such that $|\tilde{\omega}\rangle \to |1\rangle$ and $|m\rangle \to |0\rangle$. Within the single avoided crossing model, an optimal annealing schedule is defined as

$$f(\tau) = \cot(\pi\tau). \tag{3}$$

Derivations of this quantity, plus a full exact solution to the eigensystem of the single avoided crossing model appear in appendix B. A key quantity here is the energy gap between the ground and first excited state,

$$g(\tau) = g_{\min}\sqrt{f^2(\tau)} + 1.$$
 (4)

2.2 Invariant Strategy

The single avoided crossing model can generally be invoked for any operation which occurs on a timescale proportional to the inverse of the instantaneous gap $g^{-1}(\tau)$. These certainly include adiabatic and quantum walk protocols, but we will demonstrate that it also includes many other operations. Once time scaling with $g^{-1}(\tau)$ is established, then a family of operations which are invariant with the scaling of g_{\min} can be established, these can either consists of a series of discrete operations, or a continuum process. Since the purpose of this paper is optimal unstructured search using Zeno dynamics, we focus on the subset of discrete and continuous processes which map to Zeno effects (it is however worth noting that our work illuminates many non-Zeno protocols which will also yield an optimal speedup). The final step is to verify that a given protocol yields a success probability which is non-zero², which can be argued either analytically or numerically. The process for constructing a protocols which give an optimal speedup is as follows, operating the protocol with a total runtime $T \propto g_{\min}^{-1} \propto \sqrt{N}$:

- 1. Identify a process which occurs on a timescale defined by $g^{-1}(\tau)$
- 2. Develop a protocol consisting of a series of these processes where $H_{\rm ac}T$ is scale invariant with $g_{\rm min}$
 - In this paper we focus on protocols which exhibit Zeno effects, but there will also be many non "Zeno-like" protocols which exhibit an optimal speedup
- 3. Verify that the protocol has a non-zero probability of finding $|m\rangle$ starting from $|\tilde{\omega}\rangle$ within the single avoided crossing model.

We base our protocols on the known optimal adiabatic schedule given in equation 3 because it provides a method to guarantee either that the protocol slows down appropriately near the crossing in the case of continuous algorithms, or that operations concentrate appropriately around the crossing in the case of protocols based on discrete operations. For discrete protocols we take evenly spaced values of τ , an example of how these points are chosen is presented visually in figure 1.

While all examples here arise from a process occurring on a timescale proportional to $g^{-1}(\tau)$, it is an interesting hypothetical to consider what other scaling with $g(\tau)$ could mean. Any scaling which is slower than $g^{-1}(\tau)$ would correspond to a speedup better than the known optimal (Grover) speedup, and therefore could only come about from a process which is somehow unphysical. Scaling which is faster than $g^{-1}(\tau)$, but slower than $g^{-2}(\tau)$, would correspond to a non-optimal speedup, since a process which scales as $g^{-2}(\tau)$ would result in an overall algorithmic scaling of N, which is the best classical scaling. Finally $g^{-2}(\tau)$ or worse would correspond to no speedup over classical scaling.

We examine three processes and obtain three families of algorithms, the first family is algorithms where the driving mechanism is **phase rotation**. This includes the familiar and well understood algorithms of adiabatic quantum computing and continuous time quantum walks. While this family is well

 $^{^2}$ within the single avoided crossing model, which does not include the exponentially vanishing probability of randomly guessing the correct solution

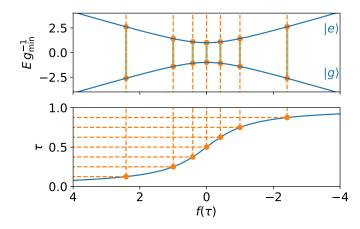


Figure 1: Illustration of how an optimal annealing schedule can be used to decide parameters to perform discrete operations (measurements for example). In this example seven evenly spaced values of τ (placed at 1/8 increments in a way which excludes 0 and 1) are given to an optimal schedule taking the form of equation 3. These values of $f(\tau)$ then determine the values, as the top figure shows this leads to concentration around the smallest gap (emphasised with faint green line).

understood with already proven speedups we introduce a few minor additions, multi-stage quantum walks and discrete operations we call "phase flipping".

The second family of algorithms we study is the family of algorithms where the driving mechanism is **dephasing**. Since projective measurment is a kind of dephasing, this includes the known result of [27] but is otherwise not well explored.

The third and final family we study is one based on **destruction** or dissipation of the excited state into a computationally useless state. As far as we are aware this is a class of algorithms which have not previously been explored in the literature. We use the term destruction rather than dissipation to refer to this family of algorithms, to avoid confusion with computation driven by dissipation from the excited state into the ground state, an important topic, but not one which we address in the present work because it cannot be considered a source of a Zeno effect.

3 Phase Rotation Family of Algorithms

3.1 Applying our Strategy to Quantum Walk and Adiabatic

While a quadratic speedup was already demonstrated for adiabatic quantum computation in [26], it is a useful demonstration of our theoretical methods to

re-derive this known result using the tools we have developed. This method will also illustrate that multi-stage quantum walks as discussed in [33] can achieve an optimal speedup.

To start with, we consider a continuous time quantum walk performed at an arbitrary point $f(\tau) = \gamma \forall \tau$. The state of the system as a function of time takes the form

$$|\psi(t)\rangle = \exp\left(\frac{-ig_{\min}t}{2}\left[\gamma Z - X\right]\right)|\psi(t=0)\rangle.$$
(5)

By definition the timescale of this evolution is the is the inverse gap between the ground and first excited state, which scales with g_{\min}^{-1} .

From here we can argue that the invariance property we have discussed in section 2.2, holds for $t = \tau g_{\min}^{-1} t_{\text{scale}}$ leaving a version of the evolution which is invariant with respect to g_{\min} and therefore N,

$$|\psi(\tau)\rangle = \exp\left(\frac{-i\tau t_{\text{scale}}}{2} \left[\gamma Z - X\right]\right) |\psi(t=0)\rangle.$$
(6)

It is further clear that except for very special values of γ , the final overlap with $|m\rangle$ is non-zero, therefore, except for carefully engineered values a quantum walk at exactly the avoided crossing or within a fixed finite multiple of g_{\min} of the avoided crossing will always attain an optimal quantum speedup.

It can further be observed that if a finite number of stages of quantum walks were performed [33] (each with runtimes $t_{\text{scale},j}$ and using the parameter $\gamma_j = f(\tau_j) = f(j/(m_{\text{stage}} + 1))$, \mathcal{T} is included to remind us of the time ordered nature of the product of non-commuting terms),

$$|\psi(t_{\text{scale}})\rangle = \mathcal{T} \prod_{j=1}^{m_{\text{stage}}} \exp\left(\frac{-it_{\text{scale},j}}{2} \left[\gamma_j Z - X\right]\right) |\psi(t=0)\rangle, \tag{7}$$

an optimal speedup would still occur, outside of a pathological set of cases of measure zero where the final probability of $|m\rangle$ is exactly zero. Since the subject of this paper is Zeno effects, we focus on subsets of quantum walks which have a Zeno limit. In other words, sequences where scaling up m_{stage} will approach a probability of 1 of being found in the $|m\rangle$ state at the end of the protocol (as both the number of states and the total sum of scaled runtimes becomes large). Even under these restricted circumstances may such protocols exist. An natural choice is to base the spacing of the quantum walks on the optimal annealing schedule as depicted in figure 1 by setting,

$$\gamma_j = \cot(\pi \tau_j) = \cot(\pi \frac{j}{m_{\text{stage}} + 1}),\tag{8}$$

$$t_{\text{scale},j} = \frac{t_{\text{scale}}}{m_{\text{stage}}}.$$
(9)

Probability of finding the marked state for different values of t_{scale} and m_{stage} are plotted in figure 2. These show that for a fixed runtime where $t_{\text{scale}} \leq \pi$

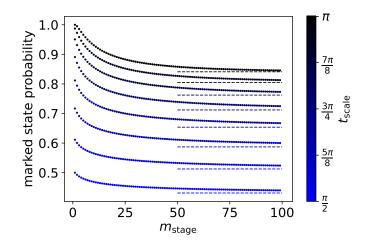


Figure 2: Probability of finding the ground state for a multi-stage quantum walk against m_{stage} . Points and dotted lines are colour (or greyscale) coded based on different values of t_{scale}). Dashed lines represent the adiabatic limit which each set of points is approaching, computed by setting $m_{\text{stage}} = 10,000$. The fact that the dashed lines begin at $m_{\text{stage}} = 50$ is an aesthetic choice and has no underlying mathematical significance.

and no noise, a quantum walk is superior to adiabatic in terms of absolute performance, consistent with the findings of [29]. We further see that the decrease is monotonic.

A feature of the way in which equations 8 and 9 are defined is that the total scaled runtime $\sum_{j}^{m_{\text{stage}}} t_{\text{scale},j} = t_{\text{scale}}$ does not depend on m_{stage} and therefore the runtime remains finite as $m_{\text{stage}} \to \infty$. In addition to the results shown in the plots, which by themselves demonstrate an optimal advantage by virtue of being non-zero, it is straightforward to argue that an optimal advantage will be maintained in this limit. This can be done by noting that as the number of stages approaches infinity, a fixed fraction of the time spent when applying such a protocol will be between γ_{range} and $-\gamma_{\text{range}}$. Specifically this fraction will be

$$\frac{1}{\pi} \left[\cot^{-1}(\gamma_{\text{range}}) - \cot^{-1}(-\gamma_{\text{range}}) \right] = \frac{2}{\pi} \arctan(\gamma_{\text{range}}).$$
(10)

Since within this range the eigenstates of the Hamiltonian, have an overlap with both $|\omega\rangle$ and $|m\rangle$ this implies that the probability to be found in $|m\rangle$ will be non-zero starting from $|\omega\rangle$ with the possible exception of special runtimes where perfect destructive interference could occur. This proves that with the possible exceptions of special cases, these protocols will give optimal Grover speedup as well. Near the adiabatic limit the system will approximately follow the instantaneous ground state. The success probability versus $t_{\rm scale}$ in the adiabatic limit, in other words, when $m_{\rm stage} \rightarrow \infty$ is shown in figure 3.

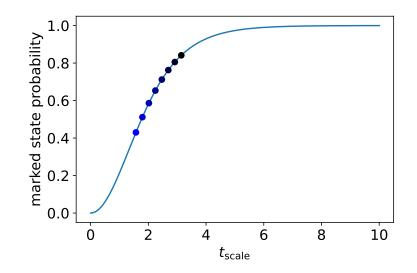


Figure 3: Marked state probability of an adiabatic protocol, which can be defined mathematically as the limit of a multi-stage quantum walk when $m_{\text{stage}} \rightarrow \infty$ versus t_{scale} . Approximated numerically by setting $m_{\text{stage}} = 10,000$. Points represent the times used in figure 2 color coded to match that plot.

The structure of the argument makes it clear that within this rescaled picture a wide variety of schedules will yield an optimal speedup. In fact, such a schedule need only have $f(\tau)$ finite for a finite fraction of τ values, and to avoid special cases where exact destructive interference could occur. This is a more general restatement of the result of [29]. The crucial ingredient for optimal speedup is for the schedule to scale in the correct way around the avoided crossing, as the problem grows other details are not particularly important.

Finally, to unify the discussion of the quantum-walk/adiabatic family of algorithms with the other two cases we study, we generate a single discrete operation which acts as a quantum walked timed to obtain the maximum difference from the initial state. This "phase flipping" operation can be thought of as playing the same analogous role which projective measurement plays to decoherence. Applying a quantum walk for a time proportional to $\phi/g(\tau)$ will always give the same relative phase (what we call the "rotation angle"), where $|e\rangle$ acquires a factor of $\exp(i\phi)$. This can be thought of as applying $\tilde{Z} = |g\rangle\langle g| + \exp(i\phi)|e\rangle\langle e|$.

We focus on phase fliping where $\phi = \pi$. A special case is where this operation is performed on state $|\tilde{\omega}\rangle$ at the point where f = 0. This will result in the state $|m\rangle$ with unit probability. While discrete operations of this nature seem somewhat artificial in the quantum-walk setting, the other two families we discuss will be defined starting from discrete measurement operations, so defining phase flipping, and more generally phase rotation as the primitive element of this family of algorithms is natural in the broader setting. As figure 4, shows, multiple phase rotations tend to illustrate a Zeno effect (as seen by the

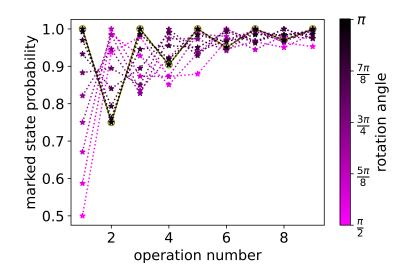


Figure 4: Marked state probability illustrating approach of Zeno limit by performing mulitple phase flipping operations (x-axis), each with a fixed rotation angle (colour coding) applied at points defined by an optimal adiabatic schedule. Dotted lines are a guide to the eye. Gold circles indicate exact phase inversion, which as the figure shows is equivalent to a rotation angle of π .

approach to unit marked state probability), but the dependence of the success probability on the number of phase rotation operations is far from monotonic. We also derive the Zeno effect mathematically in appendix C.

4 Decoherence Family of Algorithms

4.1 Zeno Effect Induced by Projective Measurements

Now that we have discussed the already well-understood case of continuous time quantum walk and adiabatic evolution, let us consider extending the previous work in [27]. As was discussed in that work, a projective measurement between the two lowest eigenstates of a search Hamiltonian can be performed in a time which is proportional to the instantaneous gap between the ground and first-excited state of that Hamiltonian. This was argued by considering a model of measurement involving a continuous variable which, when compiled to a gate-model quantum computer becomes the well-known phase estimation algorithm. We discuss the details of this model later in section 5.2 where we use it to derive a physically realistic description of dissipation.

Since we are examining repeated projective measurements, it is easiest to consider this case using the density operator formalism. The action of measuring within a basis is to remove the off-diagonal elements of the density matrix within that basis, defined by $|g\rangle$ and $|e\rangle$. For a density operator ρ the action of this process takes the form

$$\rho \to \Pi_g \rho \Pi_g + \Pi_e \rho \Pi_e = |g\rangle\langle g|\rho|g\rangle\langle g| + |e\rangle\langle e|\rho|e\rangle\langle e| = |g\rangle\langle g|\langle g|\rho|g\rangle + |e\rangle\langle e|\langle e|\rho|e\rangle.$$
(11)

As was observed in [27], if we measure exactly at the avoided crossing where $|g\rangle = \frac{1}{\sqrt{2}}(|\tilde{\omega}\rangle + |m\rangle)$ and $|e\rangle = \frac{1}{\sqrt{2}}(|\tilde{\omega}\rangle - |m\rangle)$, the result of a single measurement is $\frac{1}{2}(|g\rangle\langle g| + |e\rangle\langle e|) = \frac{1}{2}(|\tilde{\omega}\rangle\langle \tilde{\omega}| + |m\rangle\langle m|)$. Therefore a measurement in this basis will result in a 50% chance of finding the marked state.

It follows from the structure of the eigenstates that measuring anywhere near the avoided crossing will result in a non-zero probability of $|m\rangle$. Moreover, performing a projective measurement can only decrease the purity of a density matrix. As argued in appendix C the probability of being found in the marked state can be lower bounded in terms of the purity of the density matrix,

$$\langle m|\rho|m\rangle \ge \frac{1}{2} \left(1 - \sqrt{1 - 2\left(1 - \operatorname{Tr}\left[\rho^2\right]\right)}\right).$$
 (12)

Since a projective measurement can only decrease Tr $[\rho^2]$ it cannot decrease the lower bound of $\langle m | \rho | m \rangle$. Therefore, unlike in the case of dynamical evolution, there can be no exact cancellation from sequential measurements.

As long as at least one measurement is applied in the vicinity of the avoided crossing in a way which decreases the purity significantly, a sequence of measurements defines a valid algorithm which gives an quantum speedup. For the purpose of this paper the most interesting of these are measurements performed at sequentially decreasing values of $f(\tau)$ in a way which manifests as a (discrete) Zeno effect. Performing a large but not strictly infinite number of measurements yields a valid algorithm, however this will not have a well defined continuum limit, since the total runtime will approach infinity. To have a well defined continuum limit, we must define an operation which behaves like a projective measurement when performed for a time proportional to the gap, but is also meaningful for shorter times. We argue in the next section that decoherence in the diagonal basis of the Hamiltonian is one such operation.

An astute reader will notice that the arguments in the last paragraph do not strictly apply to a Zeno effect, since in this case the measurements do not significantly decrease the purity. We can however show numerically that a sequence of measurements can lead to a Zeno effect. Figure 5 illustrates that indeed if an increasing number of measurements are performed at points determined by the optimal adiabatic schedule the marked state probability tends to unity. Moreover, we argue analytically that a Zeno effect of this form can effectively maintain the ground state in appendix C.

4.2 Zeno Effect Induced by Decoherence

Decoherence can also lead to a Zeno effect, when subjected to pure decoherence (in the energy eigenbasis of a fixed Hamiltonian defined by $|g\rangle, |e\rangle$) the density

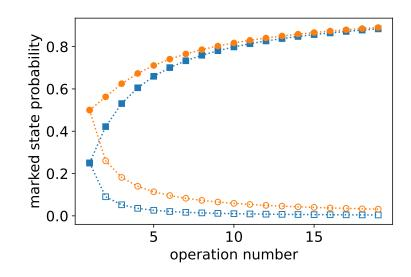


Figure 5: Marked state probability versus number of operations performed (with placement determined by the optimal adiabatic schedule) for a variety of operations. Filled circles correspond to projective measurements, while filled squares correspond to partially destructive measurements. Unfilled symbols correspond to the partial counterparts (decoherence and dissipation respectively) where the **total** rotation angles add to the fixed value for a single full operation.

matrix will take the form

$$\rho = \rho_{gg}|g\rangle\langle g| + \rho_{ee}|e\rangle\langle e| + \rho_{eg}u(t_{\text{scale}})|g\rangle\langle e| + \rho_{ge}u(t_{\text{scale}})|e\rangle\langle g|, \qquad (13)$$

where $u(\tau) \leq 1$ and this is the term where the decoherence is manifested. Since decoherence decreases Tr $[\rho^2]$, than by eq. 12, any protocol containing a single application of decoherence in the vicinity of the avoided crossing where $u(t_{\text{scale}})$ becomes significantly less than one will lead to an optimal algorithm.

This is getting ahead of ourselves a bit however, we first need to show that there is a way to apply decoherence in a way which depends only on rescaled time, in other words with a time scale proportional to g_{\min}^{-1} . Starting with applications at at fixed $f(\tau) = \gamma$, and then extending to multiple applications of decoherence. There will be multiple ways to show this, but we elect to build on results we already have for quantum walk. Consider a case where instead of just evolving with the Hamiltonian in equation 6, we instead flip a coin, if it is heads we apply

$$\exp\left(\frac{-it_{\text{scale}}}{2}\left[\gamma Z - X\right]\right),\tag{14}$$

but on tails we instead apply

$$\exp\left(\frac{it_{\text{scale}}}{2}\left[\gamma Z - X\right]\right). \tag{15}$$

Summing the density matrices resulting from these two classical choices yields decoherence of the form 13 with

$$u(t_{\text{scale}}, \gamma) = u(0) \cos\left(\sqrt{\gamma^2 + 1} t_{\text{scale}}\right).$$
(16)

Figure 6 shows the approach of the probabilistic process described here to the behaviour of a projective measurement. We define a t_{scale} which depends on τ ,

$$t_{\rm scale} = \frac{\phi}{\sqrt{\gamma^2 + 1}},\tag{17}$$

this dependence means that for any value of τ there is a fixed rotation angle ϕ , where $\sqrt{\gamma^2 + 1}$ is the rescaled energy gap between the ground and first excited state. In particular total dephasing, with $\phi = \pi/2$ is identical to projective measurement. For simplicity we initially focus on a constant $f(\tau) = \gamma$.

The simplest way (which as we show does not work) one could consider taking this model into a continuum limit is to consider applying decoherence of this form for an infinite number of vanishingly small periods of time, to do this we first expand the action of the decoherence over a short time period

$$u(\delta t) = u(0) - \frac{u(0)}{2} \left| \gamma^2 + 1 \right| (\delta t)^2 + O((\delta t)^4).$$
(18)

Focusing for the moment on a fixed value of $f(\tau) = \gamma$, taking the limit in this way leads to

$$u_{\text{fin}} = u(0) \lim_{m \to \infty} \left(1 - \frac{\gamma^2 + 1}{m^2} \right)^m = \lim_{m \to \infty} u(0) \exp\left(\frac{\gamma^2 + 1}{m}\right) = u(0).$$
(19)

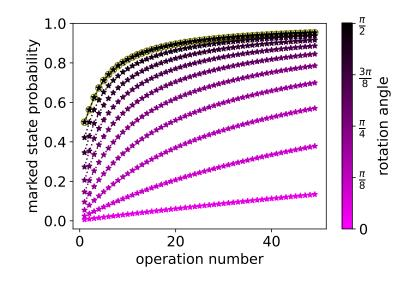


Figure 6: Marked state probability versus number of dephasing operations with different rotation angles per operation (encoded as colour/grayscale) as depicted on the bar). Circles (gold) are used to indicate the projective measurement case. The values of τ for which the operations are performed are chosen to match the optimal adiabatic schedule.

In other words in the continuum limit, the decoherence vanishes if defined in this way. The approach to this limit can be seen in figure 5 (illustrated by the hollow circles). The reason for the somewhat counter-intuitive behaviour of this limit is actually an unintended Zeno effect, if we consider the effect of reversing the time evolution within the single avoided crossing model, this is equivalent to applying an operation to switch the role of the ground and first excited state, and them applying another one at the end. If we consider a specific set of choices to reverse or not reverse the time evolution at each time step $r_j \in \{0, 1\}$, we have (building on eq. 7)

$$|\psi_r(t)\rangle = \tilde{X}^{\sum_j r_j} \mathcal{T} \prod_{j=1}^m \exp\left(\frac{-it_{\text{scale}}}{2m} \left[\gamma_j Z - X\right]\right) \tilde{X}^{r_j} |\psi(t=0)\rangle$$
(20)

$$= \tilde{X}^{\sum_{j} r_{j}} \mathcal{T} \prod_{j=1}^{m} \exp\left(\frac{-it_{\text{scale}}\sqrt{\gamma_{j}+1}}{m}\tilde{Z}\right) \tilde{X}^{r_{j}} |\psi(t=0)\rangle, \qquad (21)$$

where $\tilde{X} = |g\rangle\langle e| + |e\rangle\langle g|$ if we take \tilde{X} to an even power, including 0 we obtain an identity matrix, terms within the product serve to reverse the time evolution, while the leading $\tilde{X}^{\sum_j r_j}$ term restores the correct ground and excited state in the case of an odd number of reversals. If we consider a uniform 50% probability of a flip occurring at each time for the vast majority of choices of r, \tilde{X} operations will occur frequently, with long "runs" of zeros in r being exponentially rare. As

 $m \to \infty$, the dominant contribution will be cases where reversals are frequent. In this case a Zeno effect will occur, preventing relative phases from being acquired and therefore stopping all dynamics, leading to $|\psi(t)\rangle = |\psi(0)\rangle$, since the total density matrix can be defined as

$$\rho(t) = 2^{-m} \sum_{r} |\psi_r(t)\rangle\!\langle\psi_r(t)| \to |\psi(0)\rangle\!\langle\psi(0)|, \qquad (22)$$

this behaviour is illustrated numerically in figure 5. A remedy to this issue is to consider a model where the \tilde{X} operations become less probable within a given step in a way which is proportional to m^{-1} , for example if we define using a source of uniform randomness $h_j \in [0, 1]$

$$r_j = \begin{cases} 1 & h_j < \frac{q}{m} \\ 0 & \text{otherwise} \end{cases}.$$
(23)

In this case, as long as m > q, than on average q flips will occur, but this will not scale with m, so therefore we can set q large enough to achieve a good approximation of continuous decoherence, but not strictly send it to infinity as we have to do to m to achieve a continuum limit. The effective coupling rate (for a given $f(\tau) = \gamma$) for this decoherence is

$$\kappa \approx \frac{q}{t_{\text{scale}}} \left(1 - \cos\left(\sqrt{f^2(\tau) + 1} \frac{t_{\text{scale}}}{q}\right)\right) \approx t_{\text{scale}} \frac{f^2(\tau) + 1}{2q} = \left(\frac{g(\tau)}{g_{\min}}\right)^2 \kappa_0, \quad (24)$$

$$\kappa_0 = \frac{t_z}{2}.\tag{25}$$

Here we have effectively defined a Zeno time for our decoherence interaction [34], in our case the Zeno time for the deocoherence inducing interaction is

$$t_z = \frac{t_{\text{scale}}}{q}.$$
 (26)

The key aspect of this coupling for our purposes is that it is finite and independent of g_{\min} and therefore the system size N. Continuous decoherence in a two state system can be described by a Lindblad equation with a Lindblad operator of $\tilde{Z} = |g\rangle\langle g| - |e\rangle\langle e|$, therefore this system will approximately obey the equation

$$\frac{\partial}{\partial t}\rho = \kappa (\tilde{Z}\rho\tilde{Z} - \rho). \tag{27}$$

Where we note that the usual time evolution component of the Lindblad equation has vanished due to frequent reversal of the time evolution. From here the arguments that this decoherence can lead to an optimal algorithm follow directly from the fact that the purity of the density matrix is reduced by the evolution, and therefore, from eq. 12, overlap with state $|m\rangle$ is unavoidable.

As before this argument does not strictly apply to cases where a Zeno effect is manifested, since these systems will remain in an approximately pure state

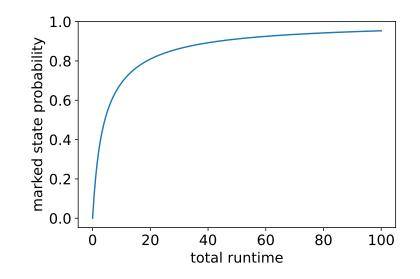


Figure 7: Probability of finding the marked state versus total scaled runtime for a Zeno effect due to continuous dissipation, modeled by equation 27.

throughout, we examine these cases numerically to show that indeed a Zeno effect can lead to finding the marked state with nearly 100% probability. Figure 7 shows that a continuous Zeno effect does indeed lead to success probability which approaches 100%. We also derive this behaviour analytically in appendix C and show an alternative model for decoherence in appendix D.

5 Destruction Family of Algorithms

5.1 Zeno Effect from Partially Destructive Measurements

Another kind of Zeno effect can be manifested due to dissipation, somewhat counter-intuitively a stronger dissipation can cause a Zeno effect which prevents the state which is coupled to dissipation from being occupied. As we did in the case of projective measurement and decoherence, we start with a model based on discrete measurements and then perform a continuum extension. To start with, we modify the model of measurement given in equation 11 to consider instead what we call a "partially destructive" measurement. When performing such a measurement, if the system is in $|g\rangle$ than it remains in $|g\rangle$, but if it is in state $|e\rangle$ it is sent into a "destroyed" state $|d\rangle$. The state $|d\rangle$ is considered computationally useless, if the system is in this state at the end of the computation, than the computation has failed and must be re-attempted. Perhaps unsurprisingly we will see that by taking advantage of the Zeno effect protocols can be developed in which the probability of being found in $|d\rangle$ can be made arbitrarily small. In

terms of density matrices, this operation takes the form

$$\rho \to |g\rangle\langle g|\rho|g\rangle\langle g| + |d\rangle\langle e|\rho|e\rangle\langle d| = |g\rangle\langle g|\langle g|\rho|g\rangle + |d\rangle\langle d|\langle e|\rho|e\rangle.$$
(28)

The fact that such an operation is possible in a time proportional to \sqrt{N} follows directly from the arguments for projective measurements, since this just has an additional step of throwing away the state if a measurement takes a particular outcome.

The algorithm given in [27] will also work for this kind of measurement. A partially destructive measurement of this type right at the avoided crossing would result in the $|d\rangle$ state 50% of the time, but would be found in the $|g\rangle$ state the other 50%, and of these cases a subsequent measurement would find $|m\rangle$ 50% of the time, for an overall success probability of 25% each time the algorithm is run, since this is still O(1) then such an algorithm would still yield an optimal speedup. Similar arguments apply for measurements anywhere close to the avoided crossing. However, since amplitude in the excited state is "lost" this case does not have the elegant argument about purity which could be made in the projective case. In particular, a pair of sequential measurements where $|\gamma|$ takes the same value, but has the opposite sign will result in the system being found completely in the $|d\rangle$ state since $|e\rangle$ with γ is exactly $|g\rangle$ with $-\gamma$ and vice-versa.

Zeno effects are however still possible, and indeed as the number of measurements are increased can approach 100% success as can be seen in figure 8 and argued in appendix C. As with the case of projective measurement, there is no way to directly take a continuum limit of the partially destructive measurements, we instead need to take a continuous process which behaves like a partially destructive measurement, which as we discuss in the next section is dissipation out of the $|e\rangle$ state.

5.2 Zeno Effect from Dissipation

As we did for decoherence, we must argue the existence of a physically realistic model which can dissipate some amplitude from $|e\rangle$ to $|d\rangle$ in a timeframe which scales as the amount of amplitude dissipated. To do this we build on the von Neumann model of measurement from [27], but consider a different final treatment of the continuous variable, one which probabilistically causes dissipation if the system is in the $|e\rangle$ state, but does nothing if the system is in the $|g\rangle$ state.

The model assumes coupling of the energy eigenbasis (defined by eigenvectors $|E_a\rangle$ and eigenvalues E_a) to a continuous variable through a p operator, the general form is

$$\sum_{a} \left[|E_a\rangle \langle E_a| \exp\left(-itE_ap\right) \right]$$
(29)

The action of this Hamiltonian evolution is to send $|E_a\rangle|x=0\rangle$ to $|E_a\rangle|x=tE_a\rangle$, wavepackets move distances apart corresponding to the energy differences multiplied by time. As was discussed in [27] this model can be compiled to a

universal quantum computer, and in fact corresponds to the well known phase estimation algorithm in that case. In light of this fact, it is clear that this model can be considered physically realistic.

Inserting our particular single avoided crossing model (and adding another qubit variable to the Hilbert space which will be used later in the algorithm) equation 29 becomes

$$U_{\text{meas}}(t_{\text{scale}},\tau) = \left[|g\rangle\langle g| \exp\left(itg_{\min}\sqrt{f^{2}(\tau)+1}p\right) + |e\rangle\langle e| \exp\left(-itg_{\min}\sqrt{f^{2}(\tau)+1}p\right) \right] \otimes \mathbb{1}_{2}$$

$$= \left[|g\rangle\langle g| \exp\left(it_{\text{scale}}\sqrt{f^{2}(\tau)+1}p\right) + |e\rangle\langle e| \exp\left(-it_{\text{scale}}\sqrt{f^{2}(\tau)+1}p\right) \right] \otimes \mathbb{1}_{2}.$$

$$(31)$$

As before, the scaling of the runtime as well as other quantities within the model removes all dependence on g_{\min} and therefore \sqrt{N} , this indicates that as long as we can devise a scheme to perform an action which behaves like decay on the continuous variable, we can construct a model which is able to show an optimal speedup. Evolving from the state $(\psi_g | g \rangle + \psi_e | e \rangle) \otimes |x = 0\rangle$ with this Hamiltonian yields

$$|\psi_{\text{meas}}\rangle = \psi_g|g\rangle \otimes \left|x = t_{\text{scale}}\sqrt{f^2(\tau) + 1}\right\rangle + \psi_e|e\rangle \otimes \left|x = -t_{\text{scale}}\sqrt{f^2(\tau) + 1}\right\rangle \tag{32}$$

Let us now consider an additional single qubit which starts in state $|0\rangle$ can be evolved with the following Hamiltonian which couples it to the continuous variable

$$H_{\rm rot} = \mathbb{1}_2 \otimes (\mathbb{1} \otimes X - x \otimes X) \tag{33}$$

where x is the position operator on the continuous variable and X is the Pauli X operator on the qubit. Applying evolution with this coupling to the state from equation 32 gives

$$U_{\rm rot}(t_{\rm rot})|\psi_{\rm meas}\rangle \otimes |0\rangle = \exp\left(-it_{\rm rot}H_{\rm rot}\right)|\psi_{\rm meas}\rangle \otimes |0\rangle =$$
(34)

$$\psi_g |g\rangle |x = x_{\text{mag}}\rangle |0\rangle +$$
 (35)

$$\psi_e |e\rangle \Big| x = -x_{\text{mag}} \Big\rangle \left[\cos\left(2t_{\text{rot}} x_{\text{mag}}\right) |0\rangle + \sin\left(2t_{\text{rot}} x_{\text{mag}}\right) |1\rangle \right]$$
(36)

where $x_{\text{mag}} = t_{\text{scale}} \sqrt{f^2(\tau) + 1}$. To perform dissipation, we can then measure the qubit and abort the computation (equivalent to going to a useless state $|d\rangle$) if we measure in the state $|1\rangle$ (and continuing the computation if $|0\rangle$ is measured). As desired, this only happens if the system started in state $|e\rangle$, and then only with probability $\sin^2(2t_{\text{rot}}x_{\text{mag}})$. The measurement operation is effectively a projection onto the zero state $\Pi_0 = \mathbb{1}_2 \otimes \mathbb{1} \otimes |0\rangle\langle 0|$, this operation is non-unitary, but does allow us to continue to use an un-normalised version of the state vector representation, with the understanding that the "missing" amplitude represents the probability to be in state $|d\rangle$. As a technical point, for this model to describe dissipation, it should not leave the system entangled with the continuous variable, so after measuring the qubit, we should apply the inverse of equation 31,

$$U_{\text{meas}}^{\dagger}(t_{\text{scale}},\tau) = |g\rangle\langle g|\exp\left(-it_{\text{scale}}\sqrt{f^{2}(\tau)+1}p\right) + |e\rangle\langle e|\exp\left(it_{\text{scale}}\sqrt{f^{2}(\tau)+1}p\right), \quad (37)$$

Application of dissipation to $|e\rangle$ at a fixed value of τ therefore takes the form

$$\begin{aligned} |\psi_{\text{dissap}}\rangle \otimes |x=0\rangle \otimes |0\rangle &= D(\tau, t_{\text{scale}}, t_{\text{rot}})|\psi\rangle \otimes |x=0\rangle \otimes |0\rangle = \\ U_{\text{meas}}^{\dagger}(t_{\text{scale}}, \tau)\Pi_0 U_{\text{rot}}(t_{\text{rot}}) U_{\text{meas}}(t_{\text{scale}}, \tau)|\psi\rangle \otimes |x=0\rangle \otimes |0\rangle, \end{aligned}$$
(38)

where we note that all variables except for the original system variable are returned to their original state for the next application of dissipation. The model we have shown here can also be straightforwardly adapted to describe decoherence giving an alternative to the model in section 4.2, we show this construction explicitly in appendix D.

We have now shown that discrete steps which perform dissipation from the $|e\rangle$ to a useless state $|d\rangle$ are physically realistic, numerical plots further show that these can give finite probability to be found in $|m\rangle$ and therefore yield an optimal speedup.

Equipped with this model, we can now perform multiple dissipative steps with a scaled rotation angle ϕ , following equation 17, and setting $t_{\rm rot} = \pi/2$. The results can be found in figure 8 and indeed show an approach to the behaviour of repeated partially destructive measurements. Before discussing the continuum limit it is worth discussing a subtlety of this model.

Naively, from the equations we have written previously, it would appear that this dissipation model could yield a speedup which is even faster than the \sqrt{N} Grover speedup. Namely, if we were able to take $t_{\rm rot} \propto N^{\frac{1}{4}}$ and $t_{\rm scale} \propto N^{\frac{1}{4}}$, we could obtain the same dynamics, but in a time which scales only as $N^{\frac{1}{4}}$. The reason that such an implementation is unphysical (it has to be since it gives a scaling which is not possible in real quantum systems) is somewhat subtle. If we scaled in this way x_{mag} scales as $N^{-\frac{1}{4}}$. In such a scenario, the width of the initial state of the continuous variable which we have assumed are "sufficiently narrow" to be approximated as classical particles, would have to also scale down at least as $N^{-\frac{1}{4}}$, such scaling is physically unrealistic, and without it, the final wavepackets would increasingly overlap as N scales, for a large N it would not be possible to reliably distinguish $|e\rangle$ from $|g\rangle$.

In the actual model we have considered, the final difference in the continuum variable values does not scale with N, so therefore the same "sufficiently narrow" width could work for all N values. Similar arguments follow for all aspects of the interaction between the additional qubit and the variable, since all of the scaling is confined between the interaction between the single avoided crossing system and the continuum variable.

We now consider what happens in the continuum limit. As with the dissipation case, we can see that as t_{scale} is decreased the probability of measuring in

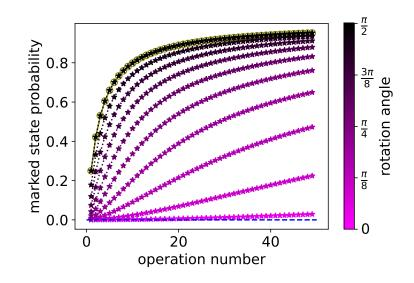


Figure 8: Marked state probability versus number of dissipation operations with different rotation angles per operation (encoded as colour/grayscale) as depected on the bar. Circles (gold) are used to indicate the partially destructive measurement case. The values of τ for which the operations are performed are chosen to match the optimal adiabatic schedule. The dashed line is a guide to the eye at zero marked state probability to show that the lowermost curve is indeed (slowly) increasing.

 $|d\rangle$ after applying $D(\tau, t_{\rm scale}/q, t_{\rm rot})$ will scale as $1 - \sin^2 (2t_{\rm rot} x_{\rm mag}) \propto t_{\rm scale}^2/q^2$. Therefore if we divide the evolution into q segments with $q \to \infty$, no dynamics will happen unless we also scale $t_{\rm scale} \propto q$. The reason for this is actually another Zeno effect, we are measuring the rotated qubit with increasing frequency, eventually stopping its dynamics. This behaviour is illustrated numerically in figure 5.

Fortunately, we can apply a similar technique as in the decoherence case to get a well-defined limit. Specifically, we note that we can perform the entire procedure in equation 38, but without the measurement $U_{\text{meas}}^{\dagger}U_{\text{rot}}U_{\text{meas}}$, this operation will lead to qubit rotation, and leave it entangled with the avoided crossing system, but return the continuous variable to its original state. This strategy can allow amplitude to build up in the $|1\rangle$ state but avoides the unintended Zeno effect. Dissipation in the continuous time limit can be represented as

$$\begin{aligned} |\psi(t)\rangle \otimes |x=0\rangle \otimes |0\rangle &= \\ \mathcal{T}\prod_{k=1}^{q} \Pi_{0}\mathcal{T}\prod_{j=1}^{m} U_{\text{meas}}^{\dagger}(\frac{t_{\text{scale}}}{mq}, \tau_{k,j}) U_{\text{rot}}(t_{\text{rot}}) U_{\text{meas}}(\frac{t_{\text{scale}}}{mq}, \tau_{k,j}) |\psi(0)\rangle \otimes |x=0\rangle \otimes |0\rangle \end{aligned}$$

$$(39)$$

where we can achieve continuum by taking³ $m \to \infty$, but avoid Zeno effects by making q large but not strictly infinite. Note that $[U_{\text{meas}}^{\dagger}, \Pi_0] = 0$ due to the fact that they act on disjoint subspaces, this formula is equivalent to interspersing D from equation 38 into a sequence of operations without measurements.

In the limit described above, infinite m and large but finite q, each stage measurement effectively describes a fraction of the probability to be in state $|e\rangle$ being moved to $|d\rangle$ (represented by aborting the computation in the event of a $|1\rangle$ measurement). For a single measurement the probability of this happening is $\sin^2(2t_{\rm rot}x_{\rm mag})$ according to equation 36. For large q this can be converted into a decay rate by dividing by time

$$\kappa \approx \frac{q}{t_{\rm scale}} \sin^2 \left(2t_{\rm rot} x_{\rm mag}\right) \approx 4 \frac{\left(f^2(\tau) + 1\right) t_{\rm rot}^2 t_{\rm scale}}{q} = \left(\frac{g(\tau)}{g_{\rm min}}\right)^2 \kappa_0, \qquad (40)$$

as before we can define κ_0 in terms of the Zeno time from equation 26,

$$\kappa_0 = 4t_{\rm rot}^2 t_z. \tag{41}$$

Since the action of sending $|e\rangle \rightarrow |d\rangle$ can be represented as a Lindblad master equation with a Lindblad operator of $L = |d\rangle\langle e|$, the overall differential equation in the continuum limit becomes

$$\frac{\partial}{\partial t}\rho = \kappa \left[|d\rangle\!\langle e|\rho|e\rangle\!\langle d| - \frac{1}{2} \left(|e\rangle\!\langle e|\rho + \rho|e\rangle\!\langle e| \right) \right]. \tag{42}$$

³An astute reader may notice that in the previous formula $t_{\rm rot}$ is not scaled by m and therefore strictly speaking the time grows with m, however we note that the time to complete $U_{\rm rot}$ is a factor of \sqrt{N} smaller than $U_{\rm meas}$, so if the large n where $N = d^n$ and large m limits are taken simultaneously than this factor will vanish.

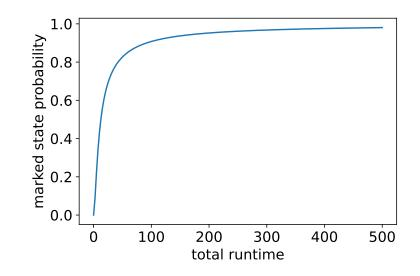


Figure 9: Probability of finding the marked state versus total scaled runtime for a Zeno effect due to continuous dissipation, modeled by equation 42.

As all dependence on N has been removed from this scaled differential equation, any evolution resulting in a finite overlap with $|m\rangle$ corresponds to an algorithm which yields an optimal speedup. This is illustrated in figure 9 and argued mathematically in appendix C.

It is worth remarking that the same steps could be followed, but where the measured qubit is reset to $|0\rangle$ and the computation continued rather than aborting upon measuring $|1\rangle$ this would correspond to a Zeno effect through weak measurement which would have identical action to the decoherence examined previously, this is demonstrated explicitly in appendix D.

6 Numerical Methods

All numerical calculations were performed using Python, making use of numpy [35] for simple matrix operations, and scipy[36] (in particular scipy.linalg.eigh) for the numerical matrix diagonalisation required for figure 10 (a symmetric subspace was used so the Hamiltonian matrix was of size 21x21 and therefore did not require sparse diagonalisation methods). For all single avoided crossing calculations, the exact expressions for eigenvectors and eigenvalues were used, and therefore numerical diagonalisation was not required. Matplotlib[37] was used extensively for plotting.

	phase rotation	decoherence	destruction
fd	phase flip	proj. meas.	part. dest. meas.
	$ ilde{Z} ho ilde{Z}$	$\Pi_e \rho \Pi_e + \Pi_g \rho \Pi_g$	$\Pi_g ho \Pi_g$
	ctqw	dephasing	dissipation
pd	$U(t) ho U^{\dagger}(t)$	$\frac{1}{2}U(t) ho U^{\dagger}(t)+$	$\cos^2(\frac{1}{2}g(\tau)t)\rho +$
		$\frac{1}{2}U(-t)\rho U^{\dagger}(-t)$	$\sin^2(\frac{1}{2}\bar{g(\tau)}t)\Pi_g\rho\Pi_g$
	adiabatic	dephasing	dissipation
cont	$\frac{\partial}{\partial t}\rho =$	$\frac{\partial}{\partial t}\rho =$	$\frac{\partial}{\partial t} ho =$
	$i\frac{g(\tau)}{2}\left[ho\tilde{Z}-\tilde{Z} ho ight]$	$\kappa(au)\left[ilde{Z} ho ilde{Z}- ho ight]$	$\kappa(\tau) \left[\Pi_{de} \rho \Pi_{ed} - \frac{1}{2} (\Pi_e \rho + \rho \Pi_e) \right]$

Table 1: Equations generating manifestations of different families of Zeno effects. In this work we have shown that all manifestations given here are capable of yielding an optimal Grover speedup on unstructured search. To fit the table within the page width we have used some shorthand $U(t) = \exp(-ig(\tau)/2\tilde{Z})$, $\Pi_{de} = |d\rangle\langle e|, \Pi_{ed} = \Pi_{de}^{\dagger} = |e\rangle\langle d|$. In the leftmost column fd is shorthand for "full discrete", pd for "partial discrete", and cont for "continuous time". We have also shortened "continuous time quantum walk" to ctqw. As a reminder of terms we have defined elsewhere in the paper $\tilde{Z} = |g\rangle\langle g| - |e\rangle\langle e|, \Pi_e = |e\rangle\langle e|, \Pi_g = |g\rangle\langle g|$. Note that the first two entries for the destruction family do not conserve probability, it is implied that the "missing" probability is the probability to be in the computationally useless state $|d\rangle$.

7 Discussion

We now step back for a moment to summarise what we have shown. In each of the three families of Zeno effects we have studied, we have found three manifestations of the effect which can all yield optimal speedup for unstructured search. These are summarized in table 1, including the underlying equations describing the dynamics we examine in this work. By virtue of the nature of the scaling arguments, this also implies that interpolations of the from given in [29] will be possible for the continuous versions of both the decoherence and destruction families of algorithms.

It is also worth remarking that, although not our focus, all nine combinations of families and manifestations will have algorithms with optimal scaling but which do not illustrate Zeno effects, examples which already exist in the literature are the search by measurement from [27] and a single instance of continuous-time quantum walk [31]. The interpolations from [29] can behave highly non-adiabatically (and therefore not exhibit a Zeno effect), but are still based on continuous time evolution like adiabatic quantum computing and therefore belong to the phase rotation family of algorithms. While we will not examine it further, by drawing parallels between the models, it is clear that similar interpolations will be possible for continuous decoherence and dissipation.

Given the breadth of algorithms we have chosen to study in this work, and in the interest of length, we have not examined the effect of finite size on our algorithm as was done in [29]. We expect these would have similarly rich structure to what was found in that work, and this is likely a fruitful area of future research.

Comparing figures 2, 6, and 8 in the discrete case and 3, 7, and 9 in the continuous case, we observer a pattern in the constant factors on the scaling for our very simplified model. We find that the phase rotation family has the most favourable constant factors, followed by decoherence, followed by destruction. However, two remarks should be made here, firstly it is not clear whether or not these factors would translate to structured (optimisation) problems. Secondly, even if they did, if it were easier to implement decoherece or destruction manifestations of a Zeno effect, then it could still be preferable to apply those algorithms in a real setting.

We have further not studied how the mechanisms interact with each other. While significant work has been put into understanding the effect of open-system effects in quantum annealing [38, 39, 40, 41], we are not aware of work which focuses on strong interactions which cause a Zeno effect. A fuller understanding of how the mechanism we study here interact are likely to be an interesting area for future research.

8 Conclusion

First and foremost we have demonstrated that within a physically realistic setting, quantum Zeno effects due to decoherence (or equivalently measurement) and decay into a computationally useless state, are able to support an optimal quantum speedup for unstructured search. This is an important step because it demonstrates that analog optimisers, in the spirit of quantum annealers, but using these effects to achieve a Zeno effect are well motivated. This is not a given since these processes are often considered undesirable and to detract from the quantum nature of a device. Discussing how such a device could actually be achieved is beyond the scope of this work, as our current focus is on what is theoretically achievable.

It is important to note that this extends beyond previous work which has shown that for example universal gate-model quantum computation can be based on Zeno-effect gates [5]. In these settings the effects would typically be limited to one or two qubit subspaces. What we have shown is that analog quantum computation where a many-body manifestations of the effects are present can also support a quantum advantage. Such specialized devices are likely to be easier to build in the near term, in analogy to the setting of quantum annealing.

We have furthermore catalogued a wide variety of potential algorithms which can realise an optimal speedup, some of which represent manifestations of Zeno effects and some of which do not. We have organized these in terms of category and mode of operation, whether they operate discretely or continuously, and if discrete whether they are based on full operations which maximally disturb the system (such as projective measurements) or not. This organised structure allows a high-level understanding of the relationship between these algorithms, in the same spirit of the interpolation between adiabatic computing and continuous time quantum walks in [29]. While we have not shown it explicitly in this work, it is worth noting that similar interpolations will be possible for the continuous manifestations of the other two families of algorithms as well.

The intention of this work is to build a foundation upon which new directions in analog quantum computing devices can be explored, equipped with the guarantee that a broad class of methods can directly support a speedup.

9 Acknowledgements

All authors were fully supported by Quantum Computing Inc. in completing this work. The authors thank Milan Begliarbekov and Yong Meng Sua for useful discussions and references.

Appendices

A Unstructured Search Hamiltonian

The original unstructured search algorithm by Grover was based on a series of sequential rotations, typically compiled to gate-model quantum computer [24, 25]. In this setting, an "oracle" operation applies a phase to an unknown (to the person implementing the algorithm) marked state. The scaling is then measured as the number of times the oracle is applied, because that is the only step which requires awareness of which state is marked.

An alternative paradigm is to define an oracle Hamiltonian, [30] which continuously applies a phase rotation to every state except for the marked state $|m\rangle$, this Hamiltonian takes the form:

$$H_{\text{mark}} = \mathbb{1} - |m\rangle\!\langle m| = \sum_{j \neq m} |j\rangle\!\langle j|, \qquad (43)$$

it is worth briefly noting that since exponentiating $\mathbb{1}$ applies an unmeasureable global phase, the action of this Hamiltonian is equivalent to evolution with $H_{\text{mark}} = -|m\rangle\langle m|$. The factor of $\mathbb{1}$ is included as a matter of convention.

To apply computation in this setting, an additional "driver" Hamiltonian that doesn't commute with H_{mark} must be added to induce non-trivial dynamics,

$$H(s) = (1-s)H_{\text{driver}} + sH_{\text{mark}}.$$
(44)

Two drivers are commonly used here, the most mathematically simple version is a fully connected graph driver

$$H_{\rm driver} = H_{\rm fc} = \mathbb{1} - |\omega\rangle\!\langle\omega|,$$
 (45)

where

$$|\omega\rangle = \frac{1}{\sqrt{N}} \sum_{i} |i\rangle, \tag{46}$$

an equal positive sum over all computational basis states. Such a driver allows direct transitions from any computational basis state to any other computational basis state. The advantage of this driver is that the Hamiltonian

$$H_{\text{full}}(s) = \mathbb{1} - (1 - s)|\omega\rangle\!\langle\omega| - s|m\rangle\!\langle m| \tag{47}$$

can be diagonalised by hand within a two-dimensional symmetric subspace spanned by $\{|\omega\rangle, |m\rangle\}$ and therefore facilitates calculations. Since $|\langle \omega |m\rangle| > 0$ in all finite cases, we work in a space defined by the orthogonal vectors spanned by $\{|\tilde{\omega}\rangle, |m\rangle\}$ by construction $\langle \tilde{\omega} |m\rangle = 0$. We also assume a starting state of $|\tilde{\omega}\rangle$, for most subsequent calculations. What this does is to effectively ignore the order N^{-1} effect of "randomly guessing" the marked state. These terms become increasingly irrelevant as N grows, and neglecting them makes the calculations significantly simpler.

A disadvantage of the fully connected driver Hamiltonian in equation 47 is that the driver describes a process which is extremely difficult to implement physically. Every computational basis state couples equally to every other computational basis state. Such a Hamiltonian is highly non-local in the underlying qubits (or qudits) used to implement an analog algorithm.

A driver which is often considered due to the relative ease of engineering it physically is the transverse field driver. This driver can be described entirely using local Pauli X operations $X = \begin{pmatrix} 0 & 1 \\ 1 & 0 \end{pmatrix}$,

$$H_{\rm driver} = H_{\rm tf} = -\sum_{i=1}^{n} X_i.$$

$$\tag{48}$$

The minus sign is included to guarantee that the ground state of the Hamiltonian is $|\omega\rangle$. Since this driver induces single bit flips, the graph which this Hamiltonian forms within the solution space is a hypercube of dimension n, with the computational basis states as the corners of the hypercube and the edges of the hypercube representing the single bit flip operations. For this reason, especially within the quantum walk community where the underlying graph plays a central role, this driver is sometimes referred to as a hypercube hopping term. It is worth remarking that unstructured search using this driver can be engineered at second order in perturbation theory using only two-body Ising interactions [42].

A further extension is to qudits, where each variable has dimension d. Assume a driver which has equal hopping between adjacent states $|i\rangle \leftrightarrow |i+1\rangle$. The graph formed by this driver within the solution space is again a hypercube, but includes interior points, not just corners. In the context of quantum walks, it has been shown that a Grover speedup is possible for hypercubes of dimension four and greater ($n \ge 4$ in our notation), with an optimal speedup for n > 4[31] and $d \ge 2$. This structure for quantum walk implies a description with a single avoided crossing model which will be discussed in the next section, so our result extends to qudits as well, except for the case of three or fewer qudits. Computing with a fixed number of qudits does not represent a valid way to perform scalable quantum computing [43], so these cases are not interesting in understanding computational advantage.

B Single Avoided Crossing Model

Although it is mathematically harder to show [31, 29], the relevant search dynamics when using a transverse field driver as given in Eq. 48, become increasingly well described as a two level system, with an avoided crossing having a gap proportional to $N^{-1/2} = 2^{-\frac{n}{2}}$, where the two-level system implies that $N = 2^n$. As discussed in the last section, this also extends to qudits for n > 4, with a gap proportional to $N^{-1/2} = d^{-\frac{n}{2}}$, where $N = d^n$ in this case. For this reason we are able to consider a model which captures multiple cases, the single avoided crossing model from [29], which was shown in that paper to be valid for a transverse field driver as the size becomes asymptotically large, and by virtue of the two-level nature of the fully connected graph driver Hamiltonian, is also a valid description of that Hamiltonian in the large size limit. A similar approach, but without an explicit model was also used in [32]. Additionally this structure is present in more general hypercubes which describe the solution space of qudit systems [31]. In the limit of large systems, this model can be expressed in the terms of the previously defined Pauli X operators and the Pauli $Z, Z = \begin{pmatrix} 1 & 0 \\ 0 & -1 \end{pmatrix}$. The approach to this limiting behaviour has been extensively studied in [29] The generally time dependent Hamiltonian in the single avoided crossing approximation takes the form

$$H_{\rm ac} = \frac{g_{\rm min}}{2} \left[f(\frac{t}{T}) Z - X \right],\tag{49}$$

where T is the total runtime and g_{\min} is the minumum energy gap between the ground and first excited state. The physical intuition behind this Hamiltonian, as explained in [29] is that one can effectively "scale to infinity" all behaviour except for directly at the avoided crossing. For this reason the boundaries are moved to $f(0) = \infty$ and $f(1) = -\infty$. An advantage of this model is that it applies equally well to the ground and first excited state of any model where the evolution becomes dominated by a single avoided crossing. This applies to both drivers we have discussed here, as well as much more widely to many other cases [32]. As an example of the approach to single avoided crossing behaviour, figure 10 shows the spectrum of the (qubit) hypercube Hamiltonian for n = 20, a size which already strongly shows the limiting behaviour. A minor disadvantage of the single avoided crossing model is that it loses information about constant factors away from the asymptotic limit (as were examined in detail in [29]). Since the purpose of our current work is to argue the existence of speedups, not to compare models, this is not a major drawback.

Since it only describes a two-state Hilbert space, the single avoided crossing model can be diagonalised by hand. The energy gap between the ground and

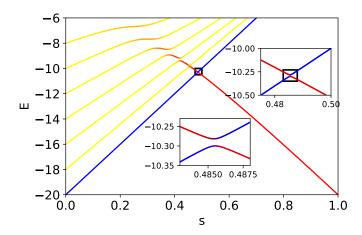


Figure 10: Approach to single avoided crossing behaviour for a hypercube search with n = 20. The y-axis depicits the energy of the eigenstates, while the x-axis depicts the parameter s for A Hamiltonian of the form $H = (1-s)H_{\rm tf} + ns|m\rangle\langle m|$. Here $H_{\rm tf}$ comes from equation 48. Insets are zooms of the same plot with the right box showing a zoom within the box depicted on the main figure and the lower inset showing a zoom on the right plot. Color indicates eigenstate probability to be measured in relevant states, with red indicating the marked state and blue indicating $|\tilde{\omega}\rangle$; yellow indicates any other state.

first excited state is

$$g(\tau) = g_{\min}\sqrt{f^2(\tau) + 1},\tag{50}$$

defining $\tau = \frac{t}{T}$ for mathematical convenience.

The ground and first excited states are

$$|g\rangle = \frac{1}{\mathcal{N}(\tau)} \left(|0\rangle + \left(\sqrt{f^2(\tau) + 1} + f(\tau) \right) |1\rangle \right), \tag{51}$$

$$|e\rangle = \frac{1}{\mathcal{N}(\tau)} \left(\left(\sqrt{f^2(\tau) + 1} + f(\tau) \right) |0\rangle - |1\rangle \right), \tag{52}$$

where $\mathcal{N}(\tau)$ is a normalisation factor,

$$\mathcal{N}(\tau) = \sqrt{\left(\sqrt{f^2(\tau) + 1} + f(\tau)\right)^2 + 1}.$$
 (53)

We apply the adiabatic condition and solve following the method of [26] (see also [29]). The differential equation for $f(\tau)$, where we have defined $\tau = \frac{t}{T}$ for mathematical convenience, becomes

$$\left|\frac{\partial f(\tau)}{\partial \tau}\right| \propto \frac{g^2(\tau)}{\left|\left\langle\frac{\partial H_{ac}}{\partial f}\right\rangle_{0,1}\right|} = \frac{g_{\min}}{4} \left(1 + f^2(\tau)\right),\tag{54}$$

where $g(\tau)$ is the energy gap between the ground and first excited state defined in equation 50. We have mapped the initial state $|\tilde{\omega}\rangle \rightarrow |1\rangle$ in this model and $|m\rangle \rightarrow |0\rangle$. Applying the boundary conditions and solving we obtain,

$$f(\tau) = \cot(\pi\tau). \tag{55}$$

Recasting in terms of τ we note an important property: The only dependence on g_{\min} is a global multiplicative factor, therefore if we consider the instantaneous action of the Hamiltonian at τ acting for a short time δt and setting the total runtime $T = t_{\text{scale}} g_{\min}^{-1}$

$$H_{\rm ac}\delta t = \delta \tau \frac{Tg_{\rm min}}{2} \left[f(\tau)Z - X \right] = \delta \tau t_{\rm scale} \left[f(\tau)Z - X \right]$$
(56)

this scaling removes all dependence of time evolution on the minimum gap. The physical meaning of this is that a longer runtime can perfectly compensate for slower dynamics, since the timescale of the dynamics (defined by the minimum gap) scales with $N^{-\frac{1}{2}}$, the runtime must scale as $N^{\frac{1}{2}} = \sqrt{N}$ to compensate, a scaling which corresponds to the optimal Grover speedup. This is a somewhat generalised version of the result from [26]. It is worth observing that in additional to the optimal adiabatic schedule, any schedule which is defined to be scale-invariant and results in a non-zero final overlap with $|m\rangle$ will also exhibit optimal \sqrt{N} scaling. These include continuous-time quantum walk $(f(\tau) = 0)$ and quantum walk/adiabatic interpolations as defined in [29]. Interestingly, this adiabatic schedule can be related to the Gauss-Bonnet theorem in the vicinity of the anti-crossing [44]. This suggests a differential geometry description of the different Zeno manifestations presented in this paper. We leave this for future work.

C Operating principles of Zeno and non-Zeno algorithms

C.1 Purity arguments for measurements and decoherence

In the case we are considering, in which the density matrices are two dimensional, the density matrix can always be written as

$$\rho = p_{\psi} |\psi\rangle\!\langle\psi| + p_m |m\rangle\!\langle m| \tag{57}$$

where $p_{\psi} + p_m = 1$, $p_{\psi} \ge 0$, $p_m \ge 0$ and $|\psi\rangle$ is a normalised quantum state vector such that $0 < |\langle \psi | m \rangle|$. Any pure state $|\psi\rangle\langle \psi|$ can be represented for example by setting $p_{\psi} = 1$, $p_m = 0$, and the maximally mixed state can be represented by setting $|\psi\rangle = |\tilde{m}\rangle$ and $p_m = p_{\psi} = 1/2$. To decompose a general density matrix into this form, we observe that a complete set of equations uniquely defining the decomposition take the form,

$$\langle m|\rho|m\rangle = p_m + p_\psi |\langle \psi|m\rangle|^2, \tag{58}$$

$$\langle \tilde{\omega} | \rho | m \rangle = p_{\psi} \langle \psi | m \rangle \langle \tilde{\omega} | \psi \rangle , \qquad (59)$$

$$\langle \tilde{\omega} | \rho | \tilde{\omega} \rangle = p_{\psi} | \langle \psi | \tilde{\omega} \rangle |^2, \tag{60}$$

$$\langle \psi | \psi \rangle = 1. \tag{61}$$

From these equations it follows that,

$$\operatorname{Tr}\left[\rho^{2}\right] = p_{\psi}^{2}\left(\left|\langle\psi|\tilde{\omega}\rangle\right|^{2} + \left|\langle\psi|m\rangle\right|^{2}\right) + p_{m}^{2} =$$
(62)

$$p_{\psi}^{2} + p_{m}^{2} = (1 - p_{m})^{2} + p_{m}^{2} = 2 p_{m}^{2} - 2p_{m} + 1.$$
(63)

Applying the quadratic formula then gives

$$p_m = \frac{1}{2} \left(1 \pm \sqrt{1 - 2 \left(1 - \text{Tr} \left[\rho^2 \right] \right)} \right).$$
 (64)

In the pure case in which Tr $[\rho^2] = 1$, Eqn (64) becomes $p_m = (1 \pm 1)/2$, so p_m is just 0 or 1. This makes intuitive sense: a pure state could be the state $|m\rangle$ (corresponding to the value of 1), or any other state (corresponding to the value of 0), but any non-trivial sum of the two will no longer be pure⁴. On the other extreme, a maximally mixed state, Tr $[\rho^2] = 1/2$, $p_m = 1/2$. For intermediate values, this formula gives a non-zero lower bound on the value of p_m , since the negative branch will yield a smaller p_m value for $1/2 \leq \text{Tr} [\rho^2] < 1$, it follows that $p_m \geq \frac{1}{2} \left(1 - \sqrt{1 - 2(1 - \text{Tr} [\rho^2])}\right)$. Finally this can be used to bound the total probability of measuring the marked state,

$$\langle m|\rho|m\rangle = p_m + p_{\psi} |\langle m|\psi\rangle|^2 \ge p_m \ge \frac{1}{2} \left(1 - \sqrt{1 - 2(1 - \text{Tr}[\rho^2])}\right). \quad (65)$$

⁴Recall that the probability to be measured in $|m\rangle$ is not simply p_m , but $p_m + p_{\psi} |\langle m | \psi \rangle|^2$ so p_m is necessarily zero for pure states with non-unity probability to be found in the state $|m\rangle$

C.2 Ground states preserved by Zeno effects

As discussed in the main text, the previous argument does not strictly apply to the setting of a Zeno effect since the Zeno effect describes repeated measurements which maintain a pure state. Since rotation of the underlying state space in an avoided crossing is different from the traditional setting of "freezing" time evolution, it is worth reviewing how to derive the fact that rapid removal of off-diagonal density matrix elements in the instantaneous energy eigenbasis can maintain the ground state.

To start with, we consider the overall effect of an avoided crossing if no dynamics are present within the instantaneous energy eigenbasis. Since the avoided crossing correspons to an effective swap of the role of the ground and first excited state, this operation (which corresponds to applying an identity in a fixed basis) will take the form (in terms of $\tilde{Y} = i|e\rangle\langle g| - i|g\rangle\langle e|$)

$$\lim_{q \to \infty} \mathcal{T} \prod_{j}^{q} \left(\mathbb{1}\sqrt{1 - \delta_{j}^{2}} - i\delta_{j}\tilde{Y} \right) = \lim_{q \to \infty} \mathcal{T} \prod_{j}^{q} \left(\mathbb{1} - i\delta_{j}\tilde{Y} \right)$$
(66)

Where δ_j is the instantaneous change in the eigenbasis, defined as

$$\delta_{j} = \left\langle e\left(\tau = \frac{j}{q}\right) \middle| g\left(\tau = \frac{j-1}{q}\right) \right\rangle$$

$$= \frac{1}{\mathcal{N}\left(\frac{j}{q}\right)\mathcal{N}\left(\frac{j-1}{q}\right)}$$
(67)

$$\left[\sqrt{f^2\left(\frac{j}{q}\right)+1}+f\left(\frac{j}{q}\right)-\left(\sqrt{f^2\left(\frac{j-1}{q}\right)+1}+f\left(\frac{j-1}{q}\right)\right)\right]$$
(68)

$$\approx \frac{1}{q\mathcal{N}^2\left(\frac{j}{q}\right)} \frac{\partial}{\partial x} \left(\sqrt{f^2(x) + 1} + f(x)\right) \Big|_{x = \frac{j}{q}}$$
(69)

$$= \frac{1}{q\mathcal{N}^2\left(\frac{j}{q}\right)} \frac{\partial f(x)}{\partial x} \bigg|_{x=\frac{j}{q}} \left(\frac{f\left(\frac{j}{q}\right)}{\sqrt{f^2\left(\frac{j}{q}\right)+1}} + 1\right), \qquad (70)$$

and the equality in equation 66 follows from the fact that $\delta_j \to 0$ in the limit, and therefore terms of order δ_j^2 can be neglected. The term \mathcal{N} is the normalisation factor from equation 53. For a single j value the action of this operation on an arbitrary (Hermitian so $\rho_{eg} = \rho_{ge}^{\star}$) density matrix is

$$\begin{pmatrix} \mathbb{1} - i\delta_{j}\tilde{Y} \end{pmatrix} \left(\rho_{gg} |g\rangle\langle g| + \rho_{ge} |g\rangle\langle e| + \rho_{ge}^{\star} |e\rangle\langle g| + \rho_{ee} |e\rangle\langle e| \right) \left(\mathbb{1} + i\delta_{j}\tilde{Y} \right) = (71) \left(\rho_{gg} - 2\delta_{j}\operatorname{Re}[\rho_{ge}] + \delta_{j}^{2}\rho_{ee} \right) |g\rangle\langle g| + \left(\rho_{ge}^{\star} + \delta_{j}(\rho_{gg} - \rho_{ee}) + \delta_{j}^{2}\rho_{ge} \right) |e\rangle\langle g| + \left(\rho_{ge} + \delta_{j}(\rho_{ee} - \rho_{gg}) + \delta_{j}^{2}\rho_{ge}^{\star} \right) |g\rangle\langle e| + \left(\rho_{ee} + 2\delta_{j}\operatorname{Re}[\rho_{ge}] + \delta_{j}^{2}\rho_{gg} \right) |e\rangle\langle e| = (72) \left(\rho_{gg} - 2\delta_{j}\operatorname{Re}[\rho_{ge}] \right) |g\rangle\langle g| + \left(\rho_{ge}^{\star} + \delta_{j}(\rho_{gg} - \rho_{ee}) \right) |e\rangle\langle g| + \left(\rho_{ge} + \delta_{j}(\rho_{ee} - \rho_{gg}) \right) |g\rangle\langle e| + \left(\rho_{ee} + 2\delta_{j}\operatorname{Re}[\rho_{ge}] \right) |e\rangle\langle e| + O(\delta_{j}^{2}).$$

From this formula, we can immediately see that if we start in the ground state $\rho_{gg} = 1$ and $\rho_{ee} = \rho_{ge} = 0$ and a phase is introduced to ρ_{ge} at each step, than the sign of $\operatorname{Re}[\rho_{ge}]$ will eventually flip causing, the flow of amplitude to reverse, flowing instead from the excited state to the ground state, this is the underlying mechanism behind both adiabatic operation and the multi-stage quantum walk manifestation of the Zeno effect. An extreme manifestation occurs when phase flipping occurs, in which case the flow of probability reverses direction in a single step, returning the lost probability to the ground state.

If we instead consider the operation in equation 71 with a measurement in the energy eigenbasis at each step (sending $\rho_{ge} \rightarrow 0$), we have

$$\left(\mathbb{1} - i\delta_{j}\tilde{Y}\right)\left(\rho_{gg}|g\rangle\langle g| + \rho_{ee}|e\rangle\langle e|\right)\left(\mathbb{1} + i\delta_{j}\tilde{Y}\right) =$$
(74)

$$\left(\rho_{gg} + \delta_j^2 \rho_{ee}\right) |g\rangle\langle g| + \delta_j(\rho_{gg} - \rho_{ee})|e\rangle\langle g|$$

$$\delta_j(\rho_{ee} - \rho_{gg})|g\rangle\!\langle e| + \left(\rho_{ee} + \delta_j^2 \rho_{gg}\right)|e\rangle\!\langle e| = \tag{75}$$

$$1 + \delta_j (\rho_{ee} - \rho_{gg}) |g\rangle \langle e| + \delta_j (\rho_{gg} - \rho_{ee}) |e\rangle \langle g| + O(\delta_j^2), \tag{76}$$

if we now start in the ground state $\rho_{gg} = 1$ and $\rho_{ee} = \rho_{ge} = 0$ and perform successive operations where $\rho_{ee} \rightarrow \rho_{ee} + \delta_j^2 \rho_{gg}$, we find that $\rho_{ee} = \sum_j \delta_j^2 \approx 0$. This illustrates the presence of a Zeno effect which maintains the instantaneous ground state since $\rho_{ee} + \rho_{gg} = 1$ by definition. We further note that removal of the excited state at each step does not fundamentally change this picture, it just adds an additional step where $|e\rangle \rightarrow |d\rangle$, and therefore similarly $\rho_{dd} = \sum_j \delta_j^2 \approx 0$. These arguments apply equally to rapid continuous dissipation or decoherence.

D Equation 38 in the density matrix formalism and an alternative model for decoherence

Conceptually it is clear that decoherence operations could be performed by replacing the projection operation in equation 38 with an operation which removes the phase coherence between the two states and resets the $|1\rangle$ state on the additional qubit back to $|0\rangle$ in the case of a 1 result of the measurement.

Mathematically, however, this requires conversion of equation 38 to the density matrix formalism, since we cannot represent a system subject to decoherence as an un-normalised state vector. The initial state can be represented as

$$\rho_{\text{start}} = \rho_{\text{sys}} \otimes (|x=0\rangle\langle x=0|) \otimes |0\rangle\langle 0| \tag{77}$$

where $\rho_{\rm sys}$ is the initial state of the avoided crossing system. By applying this equation to both sides, and including the destroyed state explicitly, equation 38 becomes

$$\rho_{\rm fin} = U_{\rm meas}^{\dagger}(t_{\rm scale},\tau)\Pi_{d1}U_{\rm rot}(t_{\rm rot})U_{\rm meas}\rho_{\rm start}U_{\rm meas}^{\dagger}U_{\rm rot}^{\dagger}(t_{\rm rot})\Pi_{d1}^{\dagger}U_{\rm meas}(t_{\rm scale},\tau),$$
(78)

where

$$\Pi_{d1} = \mathbb{1}_2 \otimes \mathbb{1} \otimes |d\rangle \langle 1| + \mathbb{1}_2 \otimes \mathbb{1} \otimes |0\rangle \langle 0| \tag{79}$$

is the mathematical operation which sends the system to the $|d\rangle$ state if the additional qubit is in the $|1\rangle$ state and leaves it unchanged otherwise. The remaining degrees of freedom are left for mathematical convenience, for our purposes any system where the last degree of freedom is in the $|d\rangle$ state is considered computationally useless⁵. Any operation is considered to act as the identity on the $|d\rangle$ state in other words $U \rightarrow U \oplus \mathbb{1}_1$ for all of the unitary operations within equation 78 where the one-dimensional identity acts on the destroyed state which has been added to the Hilbert space.

We note that, aside from the amplitude sent to the $|d\rangle$ state, ρ_{fin} from equation 78 has the same structure as equation 77, in other words the continuous variable and the additional qubit have been reset to the same value.

If we now consider the case without the $|d\rangle$ state, we can also represent decoherence (time dependence dropped to fit on a single line)

$$\rho_{\rm fin} = U_{\rm meas}^{\dagger} \left(\Pi_0 + X_{\rm add} \Pi_1\right) U_{\rm rot} U_{\rm meas} \rho_{\rm start} U_{\rm meas}^{\dagger} U_{\rm rot}^{\dagger} \left(\Pi_0 + \Pi_1 X_{\rm add}\right) U_{\rm meas}.$$
(80)

In this equation we have defined $X_{\text{add}} = \mathbb{1}_2 \otimes \mathbb{1} \otimes X$ and as usual $\Pi_0 = \mathbb{1}_2 \otimes \mathbb{1} \otimes |0\rangle\langle 0|$, $\Pi_1 = \mathbb{1}_2 \otimes \mathbb{1} \otimes |1\rangle\langle 1|$. In this case, ρ_{fin} , takes the form of equation 77, and the effect of the operation is to reduce the off-diagonal elements of ρ_{sys} .

References

- B. Misra and E. C. G. Sudarshan. The zeno's paradox in quantum theory. Journal of Mathematical Physics, 18(4):756–763, 1977.
- [2] P. Facchi and S. Pascazio. Quantum zeno subspaces. *Phys. Rev. Lett.*, 89:080401, Aug 2002.
- [3] Wayne M Itano. Perspectives on the quantum zeno paradox. Journal of Physics: Conference Series, 196(1):012018, nov 2009.

⁵To avoid this construction one can instead construct a superoperator which acts on ρ and separately projects each possible state of the system into a global $|d\rangle\langle d|$ state, but we have elected to maintain these extra degrees of freedom to simplify the expression.

- [4] Tameem Albash and Daniel A. Lidar. Adiabatic quantum computation. *Rev. Mod. Phys.*, 90:015002, Jan 2018.
- [5] Y. P. Huang and M. G. Moore. Interaction- and measurement-free quantum zeno gates for universal computation with single-atom and single-photon qubits. *Phys. Rev. A*, 77:062332, Jun 2008.
- [6] Almut Beige, Daniel Braun, Ben Tregenna, and Peter L. Knight. Quantum computing using dissipation to remain in a decoherence-free subspace. *Phys. Rev. Lett.*, 85:1762–1765, Aug 2000.
- [7] M. Hatridge, S. Shankar, M. Mirrahimi, F. Schackert, K. Geerlings, T. Brecht, K. M. Sliwa, B. Abdo, L. Frunzio, S. M. Girvin, R. J. Schoelkopf, and M. H. Devoret. Quantum back-action of an individual variable-strength measurement. *Science*, 339(6116):178–181, 2013.
- [8] Adrien Signoles, Adrien Facon, Dorian Grosso, Igor Dotsenko, Serge Haroche, Jean-Michel Raimond, Michel Brune, and Sébastien Gleyzes. Confined quantum zeno dynamics of a watched atomic arrow. *Nature Physics*, 10(10):715–719, Oct 2014.
- [9] L. Bretheau, P. Campagne-Ibarcq, E. Flurin, F. Mallet, and B. Huard. Quantum dynamics of an electromagnetic mode that cannot contain N photons. *Science*, 348(6236):776–779, 2015.
- [10] Shruti Dogra, John J. McCord, and Gheorghe Sorin Paraoanu. Coherent interaction-free detection of microwave pulses with a superconducting circuit. *Nature Communications*, 13(1):7528, Dec 2022.
- [11] P. Facchi and S. Pascazio. Quantum zeno dynamics: mathematical and physical aspects. J. Phys. A: Math. Theor., 41:493001, 2008.
- [12] Y. P. Huang and M. G. Moore. Interaction- and measurement-free quantum zeno gates for universal computation with single-atom and single-photon qubits. *Phys. Rev. A*, 77:062332, Jun 2008.
- [13] E. Blumenthal, C. Mor, A. A. Diringer, L. S. Martin, P. Lewalle, D. Burgarth, K. B. Whaley, and S. Hacohen-Gourgy. Demonstration of universal control between non-interacting qubits using the quantum zeno effect. *npj Quantum Information*, 8(1):88, Jul 2022.
- [14] Daniel Klaus Burgarth, Paolo Facchi, Vittorio Giovannetti, Hiromichi Nakazato, Saverio Pascazio, and Kazuya Yuasa. Exponential rise of dynamical complexity in quantum computing through projections. *Nature Communications*, 5(1):5173, Oct 2014.
- [15] Paolo Zanardi and Mario Rasetti. Holonomic quantum computation. *Physics Letters A*, 264(2):94–99, Dec 1999.

- [16] Nicholas Chancellor and Stephan Haas. Scalable universal holonomic quantum computation realized with an adiabatic quantum data bus and potential implementation using superconducting flux qubits. *Phys. Rev. A*, 87:042321, Apr 2013.
- [17] Jiang Zhang, Thi Ha Kyaw, Stefan Filipp, Leong-Chuan Kwek, Erik Sjöqvist, and Dianmin Tong. Geometric and holonomic quantum computation, 2021. arXiv:2110.03602.
- [18] X. Mi et al. Stable quantum-correlated many body states via engineered dissipation, 2023. arXiv:2304.13878.
- [19] Gerardo A. Paz-Silva, A. T. Rezakhani, Jason M. Dominy, and D. A. Lidar. Zeno effect for quantum computation and control. *Phys. Rev. Lett.*, 108:080501, Feb 2012.
- [20] Viv Kendon. Decoherence in quantum walks a review. Mathematical Structures in Computer Science, 17(6):1169–1220, 2007.
- [21] Nicholas Chancellor. Modernizing quantum annealing using local searches. New Journal of Physics, 19(2):023024, 2017.
- [22] Nicholas Chancellor and Viv Kendon. Experimental test of search range in quantum annealing. *Phys. Rev. A*, 104:012604, Jul 2021.
- [23] N. G. Dickson et al. Thermally assisted quantum annealing of a 16-qubit problem. *Nature Communications*, 4(1):1903, 2013.
- [24] Lov K. Grover. A fast quantum mechanical algorithm for database search. In Proceedings of the Twenty-Eighth Annual ACM Symposium on Theory of Computing, STOC '96, pages 212–219, New York, NY, USA, 1996. Association for Computing Machinery.
- [25] Lov K. Grover. Quantum mechanics helps in searching for a needle in a haystack. *Phys. Rev. Lett.*, 79:325–328, Jul 1997.
- [26] Jérémie Roland and Nicolas J. Cerf. Quantum search by local adiabatic evolution. *Physical Review A*, 65:042308, Mar 2002.
- [27] Andrew M. Childs, Enrico Deotto, Edward Farhi, Jeffrey Goldstone, Sam Gutmann, and Andrew J. Landahl. Quantum search by measurement. *Phys. Rev. A*, 66:032314, Sep 2002.
- [28] Charles H. Bennett, Ethan Bernstein, Gilles Brassard, and Umesh Vazirani. Strengths and weaknesses of quantum computing. SIAM Journal on Computing, 26(5):1510–1523, 1997.
- [29] James G. Morley, Nicholas Chancellor, Sougato Bose, and Viv Kendon. Quantum search with hybrid adiabatic–quantum-walk algorithms and realistic noise. *Phys. Rev. A*, 99:022339, Feb 2019.

- [30] Edward Farhi and Sam Gutmann. Analog analogue of a digital quantum computation. *Phys. Rev. A*, 57:2403–2406, Apr 1998.
- [31] Andrew M. Childs and Jeffrey Goldstone. Spatial search by quantum walk. *Phys. Rev. A*, 70:022314, Aug 2004.
- [32] Shantanav Chakraborty, Leonardo Novo, Andris Ambainis, and Yasser Omar. Spatial search by quantum walk is optimal for almost all graphs. *Phys. Rev. Lett.*, 116:100501, Mar 2016.
- [33] Adam Callison, Max Festenstein, Jie Chen, Laurentiu Nita, Viv Kendon, and Nicholas Chancellor. Energetic perspective on rapid quenches in quantum annealing. *PRX Quantum*, 2:010338, Mar 2021.
- [34] Heinz-Peter Breuer and Francesco Petruccione. The Theory of Open Quantum Systems. Oxford University Press, 01 2007.
- [35] Numpy 1.11.1, 2016. http://www.numpy.org/, accessed August 10th, 2016.
- [36] Pauli Virtanen et al. SciPy 1.0: Fundamental Algorithms for Scientific Computing in Python. Nature Methods, 17:261–272, 2020.
- [37] John D Hunter. Matplotlib: A 2D graphics environment. Computing in science & engineering, 9(3):90, 2007.
- [38] Patrik Thunström, Johan Åberg, and Erik Sjöqvist. Adiabatic approximation for weakly open systems. *Phys. Rev. A*, 72:022328, Aug 2005.
- [39] Tameem Albash, Sergio Boixo, Daniel A Lidar, and Paolo Zanardi. Quantum adiabatic markovian master equations. New Journal of Physics, 14(12):123016, dec 2012.
- [40] M. S. Sarandy and D. A. Lidar. Adiabatic approximation in open quantum systems. *Phys. Rev. A*, 71:012331, Jan 2005.
- [41] Lorenzo Campos Venuti, Tameem Albash, Daniel A. Lidar, and Paolo Zanardi. Adiabaticity in open quantum systems. *Phys. Rev. A*, 93:032118, Mar 2016.
- [42] A. Ben Dodds, Viv Kendon, Charles S. Adams, and Nicholas Chancellor. Practical designs for permutation-symmetric problem hamiltonians on hypercubes. *Phys. Rev. A*, 100:032320, Sep 2019.
- [43] Robin Blume-Kohout, Carlton M. Caves, and Ivan H. Deutsch. Climbing mount scalable: Physical resource requirements for a scalable quantum computer. *Foundations of Physics*, 32(11):1641–1670, Nov 2002.
- [44] Raouf Dridi, Hedayat Alghassi, and Sridhar Tayur. Homological description of the quantum adiabatic evolution with a view toward quantum computations, 2019. arXiv:1811.00675.