Model-Contrastive Federated Domain Adaptation

Chang'an Yi (yi.changan@fosu.edu.cn), Haotian Chen, Yonghui Xu, Yifan Zhang

Abstract—Federated domain adaptation (FDA) aims to collaboratively transfer knowledge from source clients (domains) to the related but different target client, without communicating the local data of any client. Moreover, the source clients have different data distributions, leading to extremely challenging in knowledge transfer. Despite the recent progress in FDA, we empirically find that existing methods can not leverage models of heterogeneous domains and thus they fail to achieve excellent performance. In this paper, we propose a model-based method named FDAC, aiming to address Federated Domain Adaptation based on Contrastive learning and Vision Transformer (ViT). In particular, contrastive learning can leverage the unlabeled data to train excellent models and the ViT architecture performs better than convolutional neural networks (CNNs) in extracting adaptable features. To the best of our knowledge, FDAC is the first attempt to learn transferable representations by manipulating the latent architecture of ViT under the federated setting. Furthermore, FDAC can increase the target data diversity by compensating from each source model with insufficient knowledge of samples and features, based on domain augmentation and semantic matching. Extensive experiments on several real datasets demonstrate that FDAC outperforms all the comparative methods in most conditions. Moreover, FDCA can also improve communication efficiency which is another key factor in the federated setting.

Index Terms—Federated learning, Domain adaptation, Contrastive learning, Vision Transformer.

I. INTRODUCTION

EDERATED learning (FL) [1], [2] enables different Η clients (e.g., companies and mobile devices) to jointly train a machine learning model since the data is usually dispersed among different clients in practice. Furthermore, no client is allowed to share its local data with any other client or the centralized server. However, a model trained with FL often fails to generalize to new clients (domains) due to the problem of domain shift [2]. For example, one client may contain pictures of mostly simulation environments, while another is mostly real environments. The phenomenon of domain shift has been thoroughly summarized in the survey of transfer learning [3], [4]. In practice, federated domain adaptation (FDA) has become the main branch of FL, aiming to transfer knowledge from the decentralized clients to a different but related client (multi-source-single-target) [5], [6], or from one client to decentralized clients (single-source-multi-target) [7]. FDA has gained wide attention in fields ranging from healthcare [8], [9], recommendation systems [10], Internet of Things [11] to robotics [12], due to the increasing data protection regulations and privacy concerns.

The federated setting has some additional challenges [5], in particular, the \mathcal{H} -divergence [13] can not be minimized due to privacy constraints. As a result, existing domain adaptation techniques [14]–[17] can not be applied in FDA. Some works [5], [6], [18] attempt to adapt knowledge without accessing the

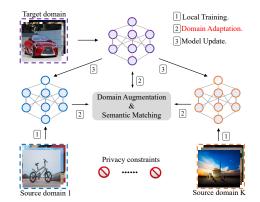


Fig. 1. Illustration of our proposed FDAC method for federated domain adaptation. Domain augmentation and semantic matching are the key components to contrastively leverage different models at domain-level and category-level, respectively. Both the performance and communication efficiency are considered in this method.

source data, however, they fail to achieve high performance. Due to the heterogeneity of local data distribution across source domains, how to leverage the data-privacy source models and unlabeled target data becomes a main challenge. At least two problems should be considered in order to handle this challenge in FDA. Firstly, how to extract transferable features to adapt knowledge across heterogeneous domains? Secondly, how to align the conditional distributions by learning from the source models without accessing their local data?

Vision Transformer (ViT) can extract more adaptable and robust features compared to traditional deep neural networks (DNNs) such as convolutional neural networks (CNNs) [19]– [21]. However, ViT-based methods face several challenges [22]. For example, they heavily rely on large-scale training data. Thus, it is more difficult to bridge the large domain gap in a federated setting, due to the diversity of heterogeneous data. To solve this problem, domain augmentation is necessary to consider the complementarity among domains [23]. According to [24], manipulating the hidden layers of DNNs can obtain better feature representations. Consequently, utilizing the latent architecture of ViT may augment data at domain-level and generate transferable features to bridge the domain discrepancy in FDA.

In recent years, contrastive learning has become a popular discriminative method based on embedding the augmented data and it has shown promising results on downstream tasks such as classification [25], [26], [26]. Since a prototype can represent a group of semantically similar samples [27], the prototypes of each source domain can be generated based on the source models without accessing the local data [18]. Then, the conditional distributions can be aligned by matching the semantic information of the source and target domains based on contrastive learning. Although several approaches [26], [28]–[31] have been proposed to learn transferable representations

across domains based on contrastive learning or prototypes, these settings are relatively simpler than the setting under ViT and FL, since ViT is more data data-hungry than CNNs and the communication efficiency should be considered in the federated setting.

In this paper, we propose a model-aware contrastive approach (FDAC) to address Federated Domain Adaptation based on Contrastive learning and Vision Transformer. In particular, FDAC considers the multi-source-single-target FDA setting [6], [32], which is more popular than the single-source-multi-target scenario [7]. The general idea of FDAC is illustrated in Fig. 1, where domain augmentation and semantic matching are two key components to adapt knowledge from different models. In summary, the main contributions of FDAC are presented as follows:

- We utilize the hidden architecture of ViT to further explore the feature transferability among heterogeneous domains. To the best of our knowledge, this method is the first attempt to investigate transferable representations by manipulating the latent architecture of ViT under the federated setting.
- 2) We propose a novel framework integrating domain augmentation and semantic matching to adapt knowledge from all the source models. Moreover, this framework can increase data diversity, align class-conditional distributions across domains and avoid catastrophic forgetting.
- 3) We have performed extensive experiments on several real datasets to demonstrate the effectiveness of our proposed method FDAC. The comparative results indicate that FDAC consistently outperforms the state-of-the-art FDA approaches in most conditions. Moreover, FDAC can better improve communication efficiency which is also a key factor in FL.

The rest of this paper is organized as follows. Section II provides an overview of the related work. Section III describes the proposed FDAC framework in detail. Experimental results are reported and discussed in Section IV. Conclusions are presented in Section V.

II. RELATED WORK

In this section, we review important research related to this work, including: (1) federated domain adaptation; (2) contrastive learning; and (3) Vision Transformer.

A. Federated Domain Adaptation

[11] is the first work to propose the concept of federated learning (FL), which aims to bring collaborative machine learning opportunities for large-scale distributed clients with data privacy and performance guarantees. Then, many works attempt to extend the implementation mechanism [33] or discuss it in real applications such as fairness [], robustness [] and FDA [32]. The development of federated learning systems is believed to be an exciting research direction which needs the effort from system, data privacy and machine learning communities [34]. In order to encourage the clients from actively and sustainably participating in the collaborative learning process, the research of ensuring fairness in FL is attracting a lot of interest []. Since FL systems are vulnerable to both model and data poisoning attacks, [] provides a broad overview of existing attacks and defenses on FL. Based on the distribution characteristics of the data, federated learning can be classified into vertically federated learning, horizontally federated learning and federated transfer learning [2].

FADA [32] extends unsupervised adversarial knowledge transfer to the constraints of federated learning, however, the communication cost of FADA is huge which will cause privacy leakage. KD3A [6] is robust to communication rounds based on knowledge distillation and vote-based pseudo labels. Similar to KD3A [6], pseudo labeling is also used in SHOT [18] which only needs well-trained source models. Adversarial training is often used in centralized learning to mitigate bias, since the heterogeneous data may yield unfair and biased models. [35] considers adversarial training in the federated setting, and it can output a debiased and accurate model. Different from these FDA scenarios that can be categorized as multisource-single-target, [7] handles the single-source-multi-target scenario. The key challenge of FDA is to adapt knowledge from heterogeneous models, while obeying regulations and policies to protect privacy.

B. Contrastive Learning

Contrastive learning has become the most popular style of self-supervised learning in fields such as computer vision and natural language processing, since it can avoid the cost of annotating large-scale datasets [36]. Different from generative methods, contrastive learning is a discriminative approach that aims to embed the augmented versions of the positive samples close to each other while trying to push away embeddings from negative samples. In this way, generative and contrastive approaches can be integrated to utilize the unlabeled samples to learn the underlying representations [31], [37].

[38] applies a hard pair mining strategy to enhance contrastive fine-tuning since the hard pairs are more informative and challenging. Several works attempt to apply existing selfsupervision techniques to ViT. [39] investigates the effects of training self-supervised ViT and finds that instability is a major issue. [40] finds that self-supervised pretraining in a standard ViT model achieves similar or better performance compared to the best CNNs specifically designed for the same setting. Different from the above methods, [41] can utilize the architectural advantages of ViT and learn patchlevel representation. Since the instance invariance assumption can be easily generalized to domain adaptation tasks, [29] finds that contrastive learning is intrinsically a suitable candidate for domain adaptation, where both transferability and discriminability are guaranteed. However, as far as we are concerned, very few works attempt to address FDA by simultaneously considering all the domains based on contrastive learning.

C. Vision Transformer

Self-attention mechanism is base component in Vision Transformer (ViT). ViT has fewer parameters and the training

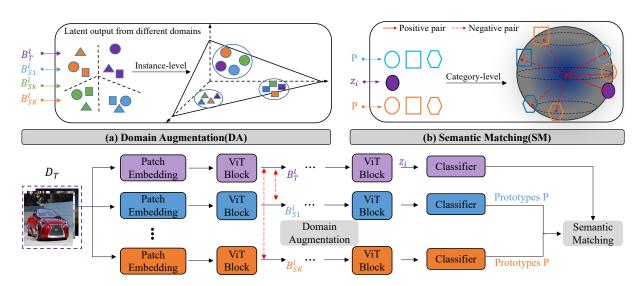


Fig. 2. The general framework of our proposed method FDAC. This method adapts knowledge from heterogeneous models based on contrastive learning and ViT. Firstly, it manipulates the latent architecture of ViT and the augmented data originates from all the source models based on target samples. Secondly, it matches the semantic information across domains based on the prototypes of each source model and the pseudo labels of target samples.

process converges more quickly compared to CNNs. Both of these advantages are important in the federated setting [1]. A ViT model directly applies a pure Transformer to image patches to classify full samples [19], [42]. The self-attention mechanism of ViT connects every patch token with the classification and the potential of ViT has inspired many new approaches. [43] is a fine-grained visual classification framework to investigate the potential of ViT, where the discriminative ability of classification tokens is also guaranteed based on contrastive loss. [44] introduces a quantification indicator to visualize and interpret the patch-level interactions in ViT. Different from pure ViT-based approaches, [45] proposes a cross-attention mechanism to integrate CNNs and Transformers to build a robust backbone, indicating that ViT and CNNs can complement each other through global connection and local connection. Since ViT has exhibited strong capability in learning robust representations, [21] systematically examines the role of self-attention and verifies it as a contributor to the improved robustness of ViT. ViT also works well in the field of segmentation. For example, [] investigated the feasibility of using transformer-based deep architectures for medical image segmentation tasks and it also introduces an extra control mechanism in the self-attention module to extend the existing architectures.

Although ViT has been successfully applied in tasks such as video processing and computer vision, the configurable architecture of ViT has not yet been fully explored, which might bring fine-grained model adaptation, especially in FDA where the source data can not be accessed directly.

The works most related to our proposed FDAC framework are transferable contrastive learning approaches proposed in [29], [31]. However, these works differ from FDAC in two aspects. Firstly, there backbones are both CNNs while the backbone of FDAC is ViT. Furthermore, FDAC manipulates the latent architecture of its backbone to align the data distributions in a fine-grained manner. Secondly, different from [29], the augmented data of FDAC is the original data of each source domain. Different from [31], each local source domain model of FDAC is trained only on its own data.

III. THE PROPOSED FDAC FRAMEWORK

A. Notations and Problem Statement

We use $\{\mathcal{D}_{S_k}\}_{k=1}^K$ and \mathcal{D}_T to denote the K decentralized source domains and target domain, respectively. \mathcal{D}_{S_k} contains N_k labeled samples, i.e., $\mathcal{D}_{S_k} = \{(x_i^k, y_i^k)\}_{i=1}^{N_k} (1 \le k \le K)$. \mathcal{D}_T has N_T unlabeled samples, i.e., $\mathcal{D}_T = \{(x_i^T)\}_{i=1}^{N_T}$. Under our FDAC setting, the marginal data distributions of any source and target domains are different (i.e., $P_{S_k}(x) \neq P_T(x)$, $P_{S_k}(x) \neq P_{S_j}(x)$) while their conditional distributions are the same (i.e., $P_{S_k}(y|x) = P_T(y|x)$) $(1 \le k, j \le K)$. Each source domain can train a local model based on its own data and the model parameters can be communicated among domains.

The goal of FDA is to learn a classifier for D_T under the privacy restrictions. To achieve that goal, there exists the following challenges:

- It is challenging to increase the diversity of the target data without accessing the local data of each source domain.
- Since each category information can not be described in detail, it is challenging to align the conditional data distributions across different domains.

B. Overall Framework

To achieve these challenges, we propose the FDAC method. The framework of FDAC is displayed in Fig 2, which aims to transfer knowledge from the different source models to the target model while the communication efficiency is also guaranteed. The implementation of FDAC is based on domain augmentation and semantic matching, corresponding to domain-level and category-level contrastive learning, respectively. Different from traditional transferable features learning [29], [31], we utilize the configurable architecture of ViT to perform contrastive learning based on domain augmentation, since the latent manipulation of DNNs can improve feature

representations [24]. Moreover, this kind of domain augmentation can increase the data diversity of the target domain by complementing from each source domain. On the other hand, in order to exploit the class similarities to make knowledge transfer from source data to similar target categories, we extract domain-invariant features based on semantic matching. Since no source data is available to train the target model, we first generate prototypes for the source domains and then learn discriminative information based on those prototypes. Thus, these two components are also able to avoid catastrophic forgetting when knowledge is leveraged to adapt from different sources to the target domain.

C. Model-Contrastive Domain Augmentation

The statistical learning theory [46] suggests that the model capacity and the diversity of the training data can characterize the generalization of a machine learning model. Inspired by [23], increasing the data diversity of multiply domains can enhance the generalization of representations. Due to the heterogeneity of local data in the federated setting, transferable feature representations are critical to enabling source models to make similar predictions based on semantically identical data. Motivated by this idea, we expand the diversity of target samples by augmenting data at domain-level. We observe that the target domain contains distinct knowledge but lacks domain knowledge of other source domains. Our insight is to conduct domain augmentation on domain-level to increase the diversity of target data based on all the source domains. Moreover, the target domain is compensated with missing knowledge of classes and features from each source domain.

The Backbone of ViT. The backbone of ViT is, in essence, one kind of DNNs. Thus, the extracted features of the first blocks are relatively transferable, compared to the output features of the later blocks which are relatively discriminative. ViT can be used beyond a feature extractor since each block is independent and the output feature of any block can be fetched. Usually, an input sample of the ViT backbone is first divided into 196 patches with the fixed size 16 * 16 [47]. The encoding layer converts the input patches into patch tokens, and then the positional embeddings are added to them. The input to the Transformer is the encoded patch tokens plus a classification token, denoted by B^0 . The Transformer encoder consists of L layers of Multi-head Self-Attention (MSA) and Multi-layer Perceptron (MLP) blocks. Then, the output of the *l*-th $(1 \le l \le L)$ layer can be written as:

$$\hat{B}^{l} = \mathrm{MSA}\left(\mathrm{LN}\left(B^{l-1}\right)\right) + B^{l-1},\tag{1}$$

$$B^{l} = \mathrm{MLP}\left(\mathrm{LN}\left(\hat{B}^{l}\right)\right) + \hat{B}^{l},\tag{2}$$

where $LN(\cdot)$ represents the layer normalization operator.

Domain Augmentation. Inspired by the configurable architecture of ViT, we design a transferable contrastive learning module in FDAC, based on domain-level data augmentation. The detail of this module is further illustrated in Fig. 2.a in detail. Given any target sample x_i , we can easily get the output of each domain, i.e., $\tilde{\mathrm{B}}_{i(k)}^{l}$ for the k-th source domain and $B_{i(T)}^{l}$ for the target domain of the *l*-th layer, respectively. Our goal is to minimize the data discrepancy between $B_{i(T)}^l$ and $\tilde{B}_{i(k)}^l$ from the same sample relative to that discrepancy from different samples. Assuming that the features are ℓ_2 -normalized, the domain-augmented contrastive loss is computed by:

$$\mathcal{L}_{DA} = -\frac{1}{N_T} \sum_{i=1}^{N_T} \sum_{k=1}^{K} \log \frac{e^{\left(\mathbf{B}_{i(T)}^l \cdot \mathbf{\tilde{B}}_{i(k)}^l/\tau\right)}}{\sum_{\mathbf{B}_k^l \sim A_i} e^{\left(\mathbf{B}_i^l \cdot \mathbf{T} \mathbf{B}_k^l/\tau\right)}}, \quad (3)$$

where τ is a temperature hyper-parameter and A_i denotes the negative pairs representing that the input target sample is not x_i . Since the feature extraction of sample x_i is based on each source model, computing the output of the given block also follows the privacy-preserving policy of the federated setting.

As indicated in Fig 2.a, our contrastive learning based on latent feature space is different from traditional contrastive learning in domain adaptation, since our contrastive mechanism can leverage knowledge from different sources and the augmented samples are originated from the source domains instead of the original target samples. According to Eq. (3), the transferable representations are learned based on all the domains.

Algorithm 1 FDAC Algorithm

Require: Source domains $\{\mathcal{D}_{S_k}\}_{k=1}^K$ $(1 \leq k \leq K)$. Target domain \mathcal{D}_T .

Ensure: Target model \mathcal{M}_T .

- 1: while not converged do
- 2: // Stage 1: Locally training for each source domain.
- 3: Train \mathcal{M}_{S_k} with classification loss by Eq. (4).
- // Stage 2: Adaptation on the target domain. 4:
- 5: # Domain Augmentation:
- Compute the loss \mathcal{L}_{DA} according to Eq. (3). 6:
- # Get prototypes from source domains: 7:
- $\mathbf{P} \leftarrow$ Prototype Generation. 8:
- # Semantic Matching: 9:
- Compute the loss \mathcal{L}_{SM} according to Eq. (6). 10:
- Train \mathcal{M}_T with Eq. (7). 11:
- 12: // Stage 3: Model Aggregation:

13:
$$\mathcal{M}_T \leftarrow \left(\sum_{k=1}^K \mathcal{M}_{S_k}, \mathcal{M}_T\right)$$

 $\mathcal{M}_T \leftarrow \left(\sum_{k=1} \mathcal{M}_{S_k}, \mathcal{M}_T \right)$ Return \mathcal{M}_T . 14:

15: end while

D. Model-Contrastive Semantic Matching

In federated learning, the source data is kept locally and the target data is unlabeled. Thus, it is extremely necessary for the target model to learn from all the locally-trained source models. In FDAC, we propose the category-level contrastive learning module as illustrated in Fig. 2.b. This module can align the data distributions through two steps. Firstly, it generates prototypes for each category of all the source domains. Secondly, it utilizes contrastive learning to minimize the distances of target samples to the source prototypes with the same classes relative to those with different categories. Moreover, pseudo labels are used in the second step since the target samples are unlabeled.

Prototype Generation. By exploring the supervised semantic information of multiple heterogeneous domains, we seek to generate domain-invariant prototypes for each category in each source domain. Inspired by [48], the direction of a prototype should be representative of the features belonging to the corresponding category. Assume that each model \mathcal{M} consists of a feature extractor \mathcal{F} which is actually the backbone of ViT, and a classifier \mathcal{C} . We perform ℓ_2 -normalization on \mathcal{F} and then use it as the input of \mathcal{C} which consists of weight vectors $\mathbf{P} = [\mathbf{p}_1, \mathbf{p}_2, \cdots, \mathbf{p}_C]$, where C represents the number of categories. \mathcal{C} takes $\frac{|\mathcal{F}(x)|}{||\mathcal{F}(x)||_2}$ as input and it outputs the probability $\mathcal{C}(x) = \sigma \left(\frac{\mathbf{P}\mathcal{F}(x)}{||\mathcal{F}(x)||_2}\right)$, where σ is the softmax function. In sum, the prototype generation of source domain k $(1 \leq k \leq K)$ is defined as:

$$\mathcal{L}_{S_k}\left(\mathcal{M}_{S_k}; \mathcal{D}_{S_k}\right) = - \mathop{\mathbb{E}}_{(x,y)\sim\mathcal{D}_{S_k}} \sum q \log \mathcal{M}(x), \quad (4)$$

where q is the one-hot encoding of the label. Then, we can use **P** to provide semantic guidance for the target model.

Cross-domain Semantic Matching. The true labels of the target domain are unavailable, thus, we first use pseudo labeling presented in [6] to produce high-quality pseudo labels \tilde{y}_T . We also use the generated pseudo labels to reduce the feature distribution gap by:

$$\mathcal{L}_T(\mathcal{M}_T; \mathcal{D}_T) = - \mathop{\mathbb{E}}_{(x, \tilde{y}_T) \sim \mathcal{D}_T} \sum q \log \mathcal{M}(x), \qquad (5)$$

where \mathcal{M}_T represents the model of \mathcal{D}_T and q is the one-hot encoding of \tilde{y}_T . For a target sample x, we use an additional two-layer MLP \mathcal{G} to obtain ℓ_2 -normalized contrastive features $z_i = \frac{\mathcal{G}(x)}{||\mathcal{G}(x)||_2}$, since a nonlinear projection can improve the performance of contrastive learning. Then, we use the supervised contrastive loss for adaptation. For a given target sample x, we take the prototypes with the same category as positive pairs A_p and those with different classes as negative pairs A_n , according to the pseudo label of x. The cross-domain semantic matching loss \mathcal{L}_{SM} is defined as:

$$\mathcal{L}_{SM} = -\frac{1}{N_T} \sum_{i=1}^{N_T} \frac{1}{|A_p|} \sum_{\mathbf{p}_j \sim A_p} \log \frac{e^{\left(z_i^\top \mathbf{p}_j\right)}}{\sum_{\mathbf{p}_k \sim A_n} e^{\left(z_i^\top \mathbf{p}_k\right)}}.$$
 (6)

Both Eq. (3) and Eq. (6) indicate that they can also avoid catastrophic forgetting when knowledge is contrastively transferred from multiply source models to the target model. In sum, the optimization problem for our FDAC approach is defined as:

$$\min_{\mathcal{M}_T} \quad \lambda_1 \mathcal{L}_{DA} + \lambda_2 \mathcal{L}_{SM} + \mathcal{L}_T, \tag{7}$$

where λ_1 and λ_2 are hyper-parameters. We summarize the detailed training procedure of FDAC in Alg. 1, where the final model of the target domain is gained based on aggregation [11].

E. Theoretical Analysis of FDAC

This subsection performs theoretical analysis of the proposed FDAC method and demonstrates that its loss functions

TABLE I EXPERIMENTAL RESULTS ON OFFICEHOME (MEAN ACCURACY \pm STANDARD DEVIATION) (%)

Method	Art	Clipart	Product	RealWorld	Average
ResNet50	65.9±0.1	49.7±0.1	76.5±0.8	79.1±0.3	67.8±0.3
R50-Ours	73.0±0.5	60.2±0.3	83.6±0.2	84.4±0.7	75.3±0.4
SourceOnly	73.7±0.2	56.7±0.7	80.5±0.4	82.4±0.1	73.3±0.4
PL	77.6±0.4	60.4±0.5	84.8±0.4	85.4±0.4	77.1±0.4
SHOT	78.2±0.4	62.3±0.3	87.2±0.4	86.0±0.1	78.4±0.3
FADA	76.7±0.6	60.5±0.5	81.2±0.6	83.4±0.4	75.4±0.5
CPGA	75.2±0.2	61.5±0.4	82.8±0.3	83.1±0.4	75.7±0.3
TransDA	76.4±0.3	56.5±0.4	84.4±0.6	86.4±0.4	75.9±0.2
DECISION	77.8±0.3	62.9±0.4	87.3±0.1	85.0±0.2	78.3±0.3
FADE	76.9±0.3	61.2±0.3	85.3±0.4	84.6±0.2	77.0±0.3
KD3A	79.2±0.6	62.3±0.7	87.5±0.1	87.3±0.6	79.1±0.5
Ours	80.2±0.1	65.3±0.5	89.2±0.1	88.6±0.1	80.8±0.2

have regularization effectiveness and optimization effectiveness based on the theory of contrastive learning [38], [49].

For the domain augmentation loss \mathcal{L}_{DA} proposed in Eq. (3), we can get:

$$\mathcal{L}_{DA} \propto \mathcal{H}\left(Z|\mathcal{M}_{\mathcal{T}}\left(x\right)\right) - \mathcal{H}\left(Z\right),\tag{8}$$

where Z is the embedding features from both source and target domains. Eq. (3) shows that \mathcal{L}_{DA} significantly improves feature representations. Minimizing \mathcal{L}_{DA} is equivalent to simultaneously minimize $\mathcal{H}(Z|\mathcal{M}_{\mathcal{T}}(x))$ and maximize $\mathcal{H}(Z)$. Minimizing $\mathcal{H}(Z|\mathcal{M}_{\mathcal{T}}(x))$ encourages the model $\mathcal{M}_{\mathcal{T}}$ to generate low entropy clusters in the feature space for each given x based on all domains. On the other side, maximizing $\mathcal{H}(Z)$ tends to learn a high-entropy feature space in order to increase the diversity for stronger generalization [50].

For the semantic matching loss \mathcal{L}_{SM} proposed in Eq. (6), we can get the infimum taken over classifiers:

$$\mathcal{L}_{SM} \propto \mathcal{H}\left(Y|Z\right) - \mathcal{H}\left(Y\right) = -\mathcal{I}\left(Z;Y\right)$$

= inf $\mathcal{H}\left(Y;\mathcal{M}\left(x\right)|Z\right) - \mathcal{H}\left(Y\right)$, (9)

where \mathcal{I} represents mutual information and $\mathcal{H}(Y)$ is a constant which can be ignored. Thus, minimizing \mathcal{L}_{SM} with class prototypes will minimize the infimum of conditional crossentropy $\mathcal{H}(Y; \mathcal{M}(x) | Z)$ (i.e., mutual information maximization) provides an additional semantic guidance compared to pseudo labeling loss \mathcal{L}_T with only cross-entropy. To sum up, FDAC can

IV. EXPERIMENTAL EVALUATION

In this section, we conduct extensive experiments to evaluate the performance of FDAC based on several publicly available datasets: DomainNet [51], OfficeHome [52], OfficeCaltech [53], PACS [54] and Cancer Dataset. Since the training of ViT heavily needs a lot of data, we do not select the dataset Digit-Five [32] which is relatively small. Furthermore, we also carry out experiments to demonstrate the advantage of our ViT-based augmentation compared to other ViT-based augmentation methods [20], [55].

A. Datasets

DomainNet. DomainNet is the largest domain adaptation dataset containing about 0.6 million common images of 345 classes in 6 domains. The domains include clipart: collection

TABLE II EXPERIMENTAL RESULTS ON OFFICECALTECH (MEAN ACCURACY \pm STANDARD DEVIATION) (%)

Method	A	С	D	W	Average
ResNet50	96.0±0.1	89.9±0.3	98.0±0.1	96.9±0.4	95.2±0.3
R50-Ours	96.3±0.1	95.1±0.2	98.8±0.1	99.3±0.2	97.4±0.1
SourceOnly	96.0±0.2	94.1±0.3	98.7±0.0	97.3±0.7	96.5±0.3
PL	96.0±0.5	94.7±0.5	99.4±0.5	98.8±0.5	97.2±0.5
SHOT	96.0±0.1	96.4±0.2	99.5±0.5	99.4±0.3	97.8±0.3
FADA	96.5±0.3	94.8±0.6	99.9±0.3	99.0±0.3	97.5±0.4
CPGA	96.4±0.1	92.1±0.5	99.3±0.6	98.9±0.7	96.7±0.5
TransDA	96.4±0.1	97.4±0.3	100.0±0.0	98.8±0.2	98.2±0.2
DECISION	96.3±0.1	96.9±0.3	99.5±0.1	99.8±0.2	98.1±0.5
FADE	96.5±0.1	95.9±0.9	99.8±0.1	99.6±0.3	98.2±0.4
KD3A	96.5±0.2	95.3±0.6	97.8±1.3	99.1±0.3	97.2±0.6
Ours	96.9±0.1	97.0±0.4	100.0 ± 0.0	100.0 ± 0.0	98.5±0.1

TABLE III Experimental results on PCAS (Mean accuracy \pm standard deviation) (%)

Method	Р	С	А	S	Average
Resnet50	97.4±0.1	63.2±1.0	82.2±0.9	68.6±0.3	77.9±0.6
R50-Ours	98.5±0.2	91.1±0.2	93.9±0.4	86.1±0.6	92.4±0.4
SourceOnly	99.2±0.1	71.9±1.8	88.5±1.4	66.6±2.5	81.5±1.4
PL	99.3±0.1	71.2±0.5	88.6±0.4	68.0±0.1	81.8±0.3
SHOT	99.5±0.1	86.8±0.6	93.3±0.5	80.3±0.7	90.2±0.6
FADA	99.0±0.1	82.8±0.5	91.2±0.5	81.2±0.7	90.2±0.5
CPGA	98.8±0.2	81.8±0.4	89.5±0.3	75.9±0.6	86.5±0.4
TransDA	99.6±0.2	84.4±0.9	94.0±0.1	78.1±0.2	89.0±0.4
DECISION	99.6±0.2	86.4±0.3	94.9±0.6	73.6±0.1	88.6±0.4
FADE	99.5±0.1	82.0±0.2	92.8±0.8	84.9±0.1	89.8±0.2
KD3A	99.5±0.0	82.9±1.0	93.0±0.2	80.8±0.1	89.0±0.3
Ours	99.8±0.0	90.1±0.3	95.9±0.1	87.8±0.4	93.4±0.2

of clipart images; real: photos and real world images; sketch: sketches of specific objects; infograph: infographic images with specific objects; painting artistic depictions of objects in the form of paintings and quickdraw: drawings of the worldwide players of game "Quick Draw!".

OfficeHome. OfficeHome is a benchmark dataset for domain adaptation and it consists of 15,500 images of 65 classes from four domains: Artistic (Ar), Clip Art (Cl), Product (Pr), and Real-world (Rw) images. This is a benchmark dataset for domain adaptation, with an average of around 70 images per class and a maximum of 99 images in a class. The images can be found typically in Home and Office settings.

OfficeCaltech. Caltech-10 consists of pictures of objects belonging to 10 classes, plus one background clutter class. Each image is labeled with a single object. Each class contains roughly 40 to 800 images, while most classes have about 50 images, totaling around 9000 images. The size of the images are not fixed, with typical edge lengths of 200-300 pixels.

PACS. PACS is another popular benchmark for MSDA, which is composed of four domains (Art, Cartoon, Photo and Sketch). Each domain includes samples from 7 different categories, including a total of 9, 991 samples.

Breast Cancer. Breast Cancer dataset includes 201 samples of one category and 85 samples of another category. The samples are described by 9 attributes, some of which are nominal and some are linear.

B. Comparison Baselines

We compare FDAC with eleven state-of-the-art or representative approaches in terms of prediction accuracy. *ResNet50* represents that the backbone is ResNet50, which is a popular deep architecture in CNNs. *ResNet50* works in the source only manner. The only difference between *R50-Ours* and our proposed method FDAC is that the backbone of *R50-Ours* ResNet50. In *R50-Ours*, we select the last layer for domain augmentation. Thus, both *ResNet50* and *R50-Ours* are CNNs-based, while the backbone of the left comparative methods are ViT-based. *Source Only* is frequently used as a baseline to examine the advantage of domain adaptation methods. *PL* is a pseudo-labeling approach in the source only manner, where the target domain trains a model with pseudo labels from the output of source classifiers. We use *PL* to further prove the strong performance of ViT in feature extraction. For the above four methods, we change them into the federated setting.

SHOT [18] only needs a well-trained source model and it aims to generate target data representations that can be aligned with the source data representations. DECISION [56] can automatically combine the source models with suitable weights where the source data is not available during knowledge transfer. TransDA [57] is based on Transformer and the corresponding attention module is injected into the convolutional networks. FADA [5] designs a dynamic attention mechanism to leverage feature disentanglement to promote knowledge transfer. KD3A [6] performs decentralized domain adaptation based on knowledge distillation and pseudo labeling, while it is also robust to negative transfer and privacy leakage attacks. CPGA [58] first generates prototypes and pseudo labels, and then aligns the pseudo-labeled target data to the corresponding source avatar prototypes. FADE [35] attempts to study federated adversarial learning to achieve goals such as privacy-protecting and autonomy.

C. Implementation Details

We implemented FDAC and the baseline methods using PyTorch [59]. We use the ViT-small with 16 × 16 patch size, pre-trained on ImageNet, as the ViT backbone. In each epoch, FedAvg [11] is used to aggregate models after rtimes of training. In our experiments, r = 1. For model optimization, we set the Stochastic Gradient Descent (SGD) with a momentum of 0.9. The initial learning rate $\eta = 10^{-3}$, which decays inversely with epochs. The batch size is 64, 128, or 256, depending on the actual number of samples in the current domain. About the parameters in Eq. (7), we set $\lambda_1 = 1, \lambda_2 = 1$ for OfficeHome and OfficeCaltech, and $\lambda_1 = 0.2, \lambda_2 = 0.5$ for DomainNet, respectively.

D. Experimental Results

In FDA, there are multiple source domains and only one target domain. Thus, for each dataset, at one training time, only one sub-dataset is selected as the target domain while all the other sub-datasets are considered as the source domains. Take Table I for example, the column *Art* represents that Art is the target domain while Clipart, Product, and RealWorld are the source domains.

Table I summarizes the results on OfficeHome. It is clear that FDAC outperforms the other methods in all sub-datasets. Notably, FDAC is much more effective on several sub-datasets _

 TABLE IV

 Experimental results on breast cancer histology images classification of different modes. (Mean accuracy \pm standard deviation) (%)

Method	A	В	С	D	E	Average
Resnet50	88.7±0.4	85.1±0.6	81.0±0.2	87.4±0.7	75.0±0.1	83.4±0.4
R50-Ours						
SourceOnly						
PL						
SHOT						
FADA						
CPGA						
TransDA						
DECISION						
FADE						
KD3A	97.5±0.0	95.8±0.0	95.2±0.4	95.0±0.1	87.9±3.4	94.3±0.8
Ours	98.1±0.0	96.4±0.1	92.9±0.5	95.3±0.9	94.6±1.0	95.5±0.5

TABLE V EXPERIMENTAL RESULTS ON DOMAINNET (MEAN ACCURACY \pm STANDARD DEVIATION) (%)

Method	Clipart	Infograph	Painting	Quickdraw	Real	Sketch	Average
Resnet101	58.7±0.1	20.7±0.1	47.8±0.2	10.0±0.1	63.0±0.1	46.7±0.2	41.2±0.1
R101-Ours	71.0±0.1	22.3±0.4	57.5±0.3	17.2±0.3	70.5±0.3	57.5±0.1	49.3±0.2
SourceOnly	60.5±0.1	20.4±0.5	54.2±0.1	10.4±0.1	65.8±0.1	50.5±0.1	43.6±0.1
PL	70.6±0.2	26.4±0.1	56.7±0.2	15.8±0.3	72.6±0.2	55.9±0.3	49.6±0.2
SHOT	62.6±0.2	22.4±0.5	55.2±0.2	12.8±0.2	62.8±0.4	52.5±0.2	44.7±0.3
FADA	60.7±0.1	22.0±0.3	53.2±0.2	9.4±0.1	62.5±0.3	50.0±0.2	43.0±0.2
CPGA	66.7±0.2	27.8±0.1	54.3±0.1	12.7±0.2	70.0±0.3	51.9±0.2	47.2±0.1
TransDA	64.9±0.1	22.7±0.2	54.1±0.2	11.8±0.2	60.8±0.2	49.6±0.1	44.0±0.1
DECISION	60.5±0.2	20.6±0.5	56.2±0.1	12.6±0.2	61.5±0.2	53.6±0.4	44.2±0.2
FADE	68.9±0.2	27.4±0.3	57.8±0.3	12.3±0.4	72.4±0.2	54.4±0.3	48.9±0.3
KD3A	71.3±0.2	28.5±0.2	60.7±0.2	15.8±0.2	73.4±0.1	58.7±0.1	51.7±0.1
Ours	74.0±0.2	30.0±0.1	62.4±0.1	19.0±0.1	75.3±0.5	62.0±0.2	53.8±0.2

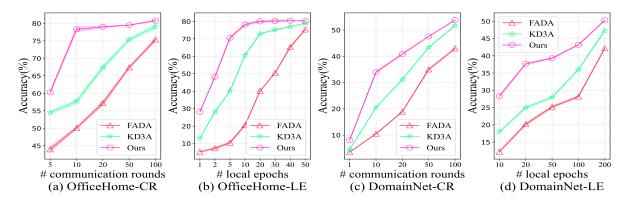


Fig. 3. Comparison results under different numbers of communication rounds (CR) and local epochs (LE).

TABLE VI ABLATION STUDY ON OFFICEHOME. DA AND SM INDICATE THAT THE MODULE OF domain augmentation AND semantic matching ARE DISABLED, RESPECTIVELY.

w/o	Art	Clipart	Product	RealWorld	Average
SourceOnly	77.6±0.4	60.4±0.5	84.8±0.4	85.4±0.4	77.1±0.4
DA	79.9±0.2	64.5±0.3	88.5±0.1	87.0±0.3	80.0±0.2
SM	79.0±0.3	64.1±0.6	87.9±0.1	86.9±0.2	79.5±0.2
Ours	80.2±0.1	65.3±0.5	89.2±0.1	88.6±0.1	80.8±0.2

such as Clipart and Product. The performance of FDAC is much better than *R50-Ours*, representing that ViT plays an important role in feature extraction.

The performance results on OfficeCaltech are summarized

in Table II. We note that FDAC also performs the best in most conditions. Compared to the results in Table I, the performances of all the methods are relatively higher and the reason might be that this dataset is simpler than OfficeHome.

Experimental results on the dataset DomainNet are presented in Table V. This dataset is extremely challenging for two reasons. Firstly, the domain discrepancy in each adaption direction is important. Secondly, Too many categories (i.e., 345) make learning discriminative features much more challenging. *R101-Ours* represents that the backbone is ResNet101, since this dataset is more complex than Office-Home and OfficeCaltech. The performance of *R101-Ours* is not bad and the reason might be that a complex CNNs can also be trained to extract adaptable features. FDAC outperforms

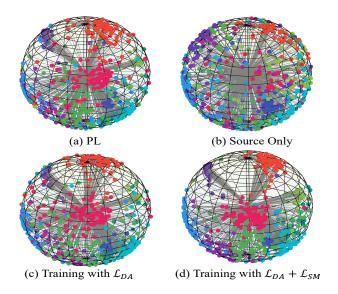


Fig. 4. Feature visualization. (a) PL represents the policy of pseudo labeling. (b) indicates the result based on the source only manner. (c) represents that only domain augmentation is used in FDAC. (D) represents FDAC. Best viewed in color.

all the comparative methods, indicating that domain-level augmentation and semantic matching can better enable domain adaptation in the federated setting.

E. Further Analysis

1) Communication Efficiency: Communication efficiency is an important indicator in the federated setting. To evaluate the communication efficiency, we train FDAC with different communication rounds r and report the average accuracy on dataset OfficeHome and DomainNet. KD3A and FADA are selected as comparative methods. We set r = 1, 2, 5, 10, and 20, representing that we synchronize models after r rounds of training. Fig.3.a-b shows the accuracy in each round during training. It is clear that the accuracy of all methods increases with the number of rounds, representing that FADA needs larger communication rounds for better performance. KD3A performs better than FADA, but it is still not so good as our method. For example, FDAC outperforms KD3A with more than 5% accuracy, especially in the lower communication rounds (i.e., r = 5). FDAC needs about half the number of communication rounds compared with KD3A. Moreover, FDAC is also robust to communication rounds and its accuracy only drops about 2% when r decreases from 100 to 10. In summary, our method is much more communication-efficient than the other methods.

We also analyze the convergence property in FDAC and the results are displayed in Fig. 3.c-d. When the number of local training epochs is small, all methods perform poorly due to less training data. FDAC leads to the best convergence rate among the comparative methods. Moreover, we find that the other methods can hardly improve the performance of FDA with the ViT backbone.

2) Feature visualization: To further investigate the feature distributions under our FDAC method, we randomly sample pixels on ViT-small based embedding from 10 categories on task Clipart, Product, RealWorld \rightarrow Art. We present the

TABLE VII PARAMETER SENSITIVITY OF λ_1 and λ_2 on OfficeHome

	Art	Clipart	Product	RealWorld
$\lambda_1 = 0.1$	79.2	64.4	88.0	87.7
$\lambda_1 = 0.5$	79.0	64.5	88.5	88.1
$\lambda_1 = 1.0$	80.2	65.3	89.2	88.6
$\lambda_1 = 1.5$	78.9	63.9	88.4	87.9
$\lambda_2 = 0.1$	79.0	63.4	87.7	87.8
$\lambda_2 = 0.5$	79.3	64.5	88.3	88.1
$\lambda_2 = 1.5$	79.6	64.6	88.5	88.3

visualization under DA and SM, which are discussed in Eq. (3) and Eq. (6), respectively. From Fig. 4 we can get the following conclusions: (1) the policies of pseudo labeling and source only are not as good as the domain-augmentation module in FDAC; (2) the module of semantic matching can further improve knowledge transfer; (3) Both feature transferability and discriminability can be guaranteed in FDAC.

3) Ablation study on Domain Augmentation and Semantic *Matching:* To further analyze our approach FDAC, we conduct ablation experiments to fully investigate the effectiveness of different items as well as the sensitivity of hyper-parameters in the objective function. The loss elements in Eq. (7) are jointly minimized to train the classifier. We disable one loss at each time and then record the result to evaluate its importance on OfficeHome. The results are displayed in Table VI. For all the sub-datasets, it is clear that each loss item is necessary to guarantee performance, indicating that both domain augmentation and semantic matching are important in FDAC.

Take OfficeHome for example, λ_1 and λ_2 are similar in sensitivity.

4) Domain Augmentation based on Latent Manipulation: Table VI indicates that the policy of domain augmentation can enhance domain adaptation in the federated setting, thus, it is interesting to investigate which block in ViT is the most important to the performance of FDAC. We choose one block at one time to examine and the result of upon OfficeHome is displayed in Fig. 5.a. It can be observed that the best block for domain augmentation varies from one task to another.

In order to further exploit the importance of different blocks in domain augmentation, we use another four strategies to select the block: *Transferability* means to select the previous blocks of ViT; *Discriminability* means to select the later layers of ViT; *Random* represents that the block is randomly selected; *All* represents that all blocks are selected. The result in Fig.5.b demonstrates that it is better to select *Discriminability* blocks for domain augmentation. The reason might be that aligning the later blocks is better to keep the transferability of features since those blocks are relatively more discriminative.

5) The Advantage of Domain Augmentation: The policy of domain augmentation in FDA is to extract transferable features, thus we investigate the advantage of this policy with two other representative techniques, i.e., Mixup [55] and SSRT [20]. Mixup combines two samples linearly. Formally, let x_i and x_j be two target samples, and $y = \mathcal{G}(x)$ be the model classifier predictions. We mix target samples with a designed weight λ sampled from a Beta distribution by a parameter β . The data is mixed at domain-level and the augmented data (\tilde{x}, \tilde{y}) can be computed by:

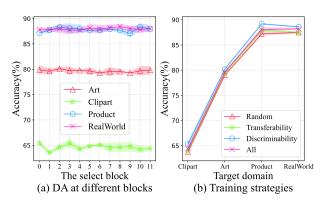


Fig. 5. Analysis of the hidden manipulation (Domain augmentation, DA) of ViT architecture.

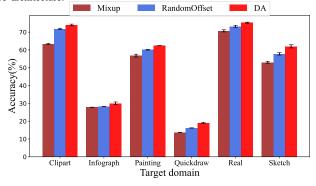


Fig. 6. The advantage of domain augmentation (DA) in FDAC.

$$\begin{cases} \lambda \sim Beta(\beta, \beta), \\ \widetilde{x} = \lambda x_i + (1 - \lambda) x_j, \\ \widetilde{y} = \lambda y_i + (1 - \lambda) y_j. \end{cases}$$
(10)

The corresponding optimal function is defined as:

$$\mathcal{L}_m = -\mathop{\mathbb{E}}_{\widetilde{x} \sim D_T} \widetilde{y} \log \mathcal{G}(\widetilde{x}).$$
(11)

SSRT [20] first adds random offsets to the latent token sequences of target sample, and then minimizes the discrepancy of the model's prediction between the original and augmented data by Kullback Leibler (KL) divergence [60]. Let b_x^l be the latent representation of original input x and b_{xr}^l be the augmented representation which adds an offset. The augmented data \tilde{b}_x^l can be obtained by:

$$\widetilde{b}_x^l = b_x^l + \alpha \left[b_x^l - b_{xr}^l \right]_{\times}, \qquad (12)$$

where α is a scalar parameter and $[\cdot]_{\times}$ means no gradient backpropagation. Let p_x and \tilde{p}_x be the model predictions corresponding to b_x^l and \tilde{b}_x^l , respectively. Then, the loss function can be defined as:

$$\mathcal{L}_r = \mathop{\mathbb{E}}_{\widetilde{x} \sim D_T} p_x \log\left(\frac{p_x}{\widetilde{p}_x}\right).$$
(13)

We use \mathcal{L}_m and \mathcal{L}_r to replace \mathcal{L}_{DA} in Eq. (7). For all tasks, α and β are set to be 1 and 0.2, respectively. Fig. 6 presents the results on the dataset DomainNet based on the ViT-base backbone. It is clear that the domain augmentation policy in FDAC is better than the two other data augmented policies, and the reason might be that the complementarity from source domains to the target domain is considered in FDAC.

V. CONCLUSIONS

In this paper, we propose a novel approach, namely FDAC, to address federated domain adaptation via contrastively transfer knowledge from different source models to the target model. Firstly, we manipulate the latent architecture of ViT to further extract transferable features among domains, where the data is contrastively augmented at domain-level thus the data diversity of the target domain is also enhanced. Secondly, we generate prototypes for each source domain and high-quality pseudo labels for the target domain to bridge the domain discrepancy based on contrastive learning. In this way, both feature transferability and discriminability can be guaranteed and the knowledge can be leveraged to adapt across models.

Extensive experiments on different real classification and segmentation tasks demonstrate the outstanding performance of FDAC in federated domain adaptation, and the communication efficiency is simultaneously guaranteed. Furthermore, the comparative results also indicate that our domain augmentation under ViT is better than existing ViT-based augmentation methods.

REFERENCES

- P. Kairouz, H. B. McMahan, B. Avent, A. Bellet, M. Bennis, A. N. Bhagoji, K. Bonawitz, Z. Charles, G. Cormode, R. Cummings *et al.*, "Advances and open problems in federated learning," *Foundations and Trends*® *in Machine Learning*, vol. 14, no. 1–2, pp. 1–210, 2021. 1, 3
- [2] Q. Yang, Y. Liu, T. Chen, and Y. Tong, "Federated machine learning: Concept and applications," ACM Transactions on Intelligent Systems and Technology (TIST), vol. 10, no. 2, pp. 1–19, 2019. 1, 2
- [3] S. J. Pan and Q. Yang, "A survey on transfer learning," *IEEE Transactions on Knowledge and Data Engineering*, vol. 22, no. 10, pp. 1345– 1359, 2009. 1
- [4] F. Zhuang, Z. Qi, K. Duan, D. Xi, Y. Zhu, H. Zhu, H. Xiong, and Q. He, "A comprehensive survey on transfer learning," *Proceedings of the IEEE*, vol. 109, no. 1, pp. 43–76, 2020.
- [5] X. Peng, Z. Huang, Y. Zhu, and K. Saenko, "Federated adversarial domain adaptation," arXiv preprint arXiv:1911.02054, 2019. 1, 6
- [6] H. Feng, Z. You, M. Chen, T. Zhang, M. Zhu, F. Wu, C. Wu, and W. Chen, "Kd3a: Unsupervised multi-source decentralized domain adaptation via knowledge distillation." in *ICML*, 2021, pp. 3274–3283. 1, 2, 5, 6
- [7] C.-H. Yao, B. Gong, H. Qi, Y. Cui, Y. Zhu, and M.-H. Yang, "Federated multi-target domain adaptation," in *Proceedings of the IEEE/CVF Winter Conference on Applications of Computer Vision*, 2022, pp. 1424–1433. 1, 2
- [8] Y. Chen, X. Qin, J. Wang, C. Yu, and W. Gao, "Fedhealth: A federated transfer learning framework for wearable healthcare," *IEEE Intelligent Systems*, vol. 35, no. 4, pp. 83–93, 2020. 1
- [9] A. S. Zhang and N. F. Li, "A two-stage federated transfer learning framework in medical images classification on limited data: A covid-19 case study," *arXiv preprint arXiv:2203.12803*, 2022. 1
- [10] S. Liu, S. Xu, W. Yu, Z. Fu, Y. Zhang, and A. Marian, "Fedct: Federated collaborative transfer for recommendation," in *Proceedings of the 44th international ACM SIGIR conference on research and development in information retrieval*, 2021, pp. 716–725. 1
- [11] B. McMahan, E. Moore, D. Ramage, S. Hampson, and B. A. y Arcas, "Communication-efficient learning of deep networks from decentralized data," in *Artificial intelligence and statistics*. PMLR, 2017, pp. 1273– 1282. 1, 2, 5, 6
- [12] X. Yu, J. P. Queralta, and T. Westerlund, "Towards lifelong federated learning in autonomous mobile robots with continuous sim-to-real transfer," arXiv preprint arXiv:2205.15496, 2022. 1
- [13] S. Ben-David, J. Blitzer, K. Crammer, A. Kulesza, F. Pereira, and J. W. Vaughan, "A theory of learning from different domains," *Machine Learning*, vol. 79, no. 1, pp. 151–175, 2010. 1
- [14] E. Tzeng, J. Hoffman, K. Saenko, and T. Darrell, "Adversarial discriminative domain adaptation," in *Proceedings of the IEEE conference on computer vision and pattern recognition*, 2017, pp. 7167–7176. 1

- [15] J.-Y. Zhu, T. Park, P. Isola, and A. A. Efros, "Unpaired image-to-image translation using cycle-consistent adversarial networks," in *Proceedings* of the IEEE international conference on computer vision, 2017, pp. 2223–2232. 1
- [16] H. Liu, M. Long, J. Wang, and M. Jordan, "Transferable adversarial training: A general approach to adapting deep classifiers," in *International Conference on Machine Learning*. PMLR, 2019, pp. 4013–4022.
- [17] K. Zhou, Z. Liu, Y. Qiao, T. Xiang, and C. C. Loy, "Domain generalization in vision: A survey," arXiv preprint arXiv:2103.02503, 2021.
- [18] J. Liang, D. Hu, and J. Feng, "Do we really need to access the source data? source hypothesis transfer for unsupervised domain adaptation," in *International Conference on Machine Learning*, 2020, pp. 6028–6039. 1, 2, 6
- [19] A. Dosovitskiy, L. Beyer, A. Kolesnikov, D. Weissenborn, X. Zhai, T. Unterthiner, M. Dehghani, M. Minderer, G. Heigold, S. Gelly *et al.*, "An image is worth 16x16 words: Transformers for image recognition at scale," *arXiv preprint arXiv:2010.11929*, 2020. 1, 3
- [20] T. Sun, C. Lu, T. Zhang, and H. Ling, "Safe self-refinement for transformer-based domain adaptation," in *Proceedings of the IEEE/CVF Conference on Computer Vision and Pattern Recognition*, 2022, pp. 7191–7200. 1, 5, 8, 9
- [21] D. Zhou, Z. Yu, E. Xie, C. Xiao, A. Anandkumar, J. Feng, and J. M. Alvarez, "Understanding the robustness in vision transformers," in *International Conference on Machine Learning*. PMLR, 2022, pp. 27 378–27 394. 1, 3
- [22] K. Han, Y. Wang, H. Chen, X. Chen, J. Guo, Z. Liu, Y. Tang, A. Xiao, C. Xu, Y. Xu, Z. h. Yang, Y. Zhang, and D. Tao, "A survey on vision transformer," *IEEE transactions on pattern analysis and machine intelligence*, 2022. 1
- [23] Y. Shu and M. Long, "Open domain generalization with domainaugmented meta-learning," in CVPR, 2021. 1, 4
- [24] V. Verma, A. Lamb, C. Beckham, A. Najafi, I. Mitliagkas, D. Lopez-Paz, and Y. Bengio, "Manifold mixup: Better representations by interpolating hidden states," in *International Conference on Machine Learning*. PMLR, 2019, pp. 6438–6447. 1, 4
- [25] T. Chen, S. Kornblith, M. Norouzi, and G. Hinton, "A simple framework for contrastive learning of visual representations," in *International conference on machine learning*. PMLR, 2020, pp. 1597–1607. 1
- [26] R. Wang, Z. Wu, Z. Weng, J. Chen, G.-J. Qi, and Y.-G. Jiang, "Crossdomain contrastive learning for unsupervised domain adaptation," *IEEE Transactions on Multimedia*, 2022. 1
- [27] J. Snell, K. Swersky, and R. Zemel, "Prototypical networks for few-shot learning," Advances in neural information processing systems, vol. 30, 2017. 1
- [28] A. Singh, "Clda: Contrastive learning for semi-supervised domain adaptation," Advances in Neural Information Processing Systems, vol. 34, 2021. 1
- [29] Y. Chen, Y. Pan, Y. Wang, T. Yao, X. Tian, and T. Mei, "Transferrable contrastive learning for visual domain adaptation," in *Proceedings of the* 29th ACM International Conference on Multimedia, 2021, pp. 3399– 3408. 1, 2, 3
- [30] K. Tanwisuth, X. Fan, H. Zheng, S. Zhang, H. Zhang, B. Chen, and M. Zhou, "A prototype-oriented framework for unsupervised domain adaptation," *Advances in Neural Information Processing Systems*, vol. 34, pp. 17194–17208, 2021.
- [31] Y. Wei, L. Yang, Y. Han, and Q. Hu, "Multi-source collaborative contrastive learning for decentralized domain adaptation," *IEEE Transactions on Circuits and Systems for Video Technology*, 2022. 1, 2, 3
- [32] X. Peng, Z. Huang, Y. Zhu, and K. Saenko, "Federated adversarial domain adaptation," *International Conference on Learning Representations*, 2020. 2, 5
- [33] X. Gong, A. Sharma, S. Karanam, Z. Wu, T. Chen, D. Doermann, and A. Innanje, "Preserving privacy in federated learning with ensemble cross-domain knowledge distillation," 2022. 2
- [34] Q. Li, Z. Wen, Z. Wu, S. Hu, N. Wang, Y. Li, X. Liu, and B. He, "A survey on federated learning systems: vision, hype and reality for data privacy and protection," *IEEE Transactions on Knowledge and Data Engineering*, 2021. 2
- [35] J. Hong, Z. Zhu, S. Yu, Z. Wang, H. H. Dodge, and J. Zhou, "Federated adversarial debiasing for fair and transferable representations," in *Proceedings of the 27th ACM SIGKDD Conference on Knowledge Discovery & Data Mining*, 2021, pp. 617–627. 2, 6
- [36] A. Jaiswal, A. Babu, M. Zadeh, and D. Banerjee, "A survey on contrastive self-supervised learning," arXiv preprint arXiv:2011.00362, 2021. 2

- [37] D. Chen, D. Wang, T. Darrell, and S. Ebrahimi, "Contrastive test-time adaptation," in *Proceedings of the IEEE/CVF Conference on Computer Vision and Pattern Recognition*, 2022, pp. 295–305. 2
- [38] Y. Zhang, B. Hooi, D. Hu, J. Liang, and J. Feng, "Unleashing the power of contrastive self-supervised visual models via contrast-regularized finetuning," *Advances in Neural Information Processing Systems*, vol. 34, pp. 29 848–29 860, 2021. 2, 5
- [39] X. Chen, S. Xie, and K. He, "An empirical study of training selfsupervised vision transformers," in *Proceedings of the IEEE/CVF International Conference on Computer Vision*, 2021, pp. 9640–9649. 2
- [40] M. Caron, H. Touvron, I. Misra, H. Jégou, J. Mairal, P. Bojanowski, and A. Joulin, "Emerging properties in self-supervised vision transformers," in *Proceedings of the IEEE/CVF International Conference on Computer Vision*, 2021, pp. 9650–9660. 2
- [41] S. Yun, H. Lee, J. Kim, and J. Shin, "Patch-level representation learning for self-supervised vision transformers," in *Proceedings of the IEEE/CVF Conference on Computer Vision and Pattern Recognition*, 2022, pp. 8354–8363. 2
- [42] A. Vaswani, N. Shazeer, N. Parmar, J. Uszkoreit, L. Jones, A. N. Gomez, Ł. Kaiser, and I. Polosukhin, "Attention is all you need," *Advances in neural information processing systems*, vol. 30, 2017. 3
- [43] J. He, J.-N. Chen, S. Liu, A. Kortylewski, C. Yang, Y. Bai, and C. Wang, "Transfg: A transformer architecture for fine-grained recognition," in *Proceedings of the AAAI Conference on Artificial Intelligence*, vol. 36, no. 1, 2022, pp. 852–860. 3
- [44] J. Ma, Y. Bai, B. Zhong, W. Zhang, T. Yao, and T. Mei, "Visualizing and understanding patch interactions in vision transformer," *arXiv preprint* arXiv:2203.05922, 2022. 3
- [45] H. Lin, X. Cheng, X. Wu, and D. Shen, "Cat: Cross attention in vision transformer," in 2022 IEEE International Conference on Multimedia and Expo (ICME). IEEE, 2022, pp. 1–6. 3
- [46] V. Vapnik, *The nature of statistical learning theory*. Springer science & business media, 1999. 4
- [47] Z. Zheng, X. Yue, K. Wang, and Y. You, "Prompt vision transformer for domain generalization," arXiv preprint arXiv:2208.08914, 2022. 4
- [48] K. Saito, D. Kim, S. Sclaroff, T. Darrell, and K. Saenko, "Semisupervised domain adaptation via minimax entropy," in *Proceedings of* the IEEE/CVF International Conference on Computer Vision, 2019, pp. 8050–8058. 5
- [49] M. Boudiaf, J. Rony, I. M. Ziko, E. Granger, M. Pedersoli, P. Piantanida, and I. B. Ayed, "A unifying mutual information view of metric learning: cross-entropy vs. pairwise losses," in *Computer Vision–ECCV 2020:* 16th European Conference, Glasgow, UK, August 23–28, 2020, Proceedings, Part VI. Springer, 2020, pp. 548–564. 5
- [50] C. Szegedy, V. Vanhoucke, S. Ioffe, J. Shlens, and Z. Wojna, "Rethinking the inception architecture for computer vision," in *Proceedings of the IEEE conference on computer vision and pattern recognition*, 2016, pp. 2818–2826. 5
- [51] X. Peng, Q. Bai, X. Xia, Z. Huang, K. Saenko, and B. Wang, "Moment matching for multi-source domain adaptation," in *Proceedings of the IEEE/CVF international conference on computer vision*, 2019, pp. 1406– 1415. 5
- [52] H. Venkateswara, J. Eusebio, S. Chakraborty, and S. Panchanathan, "Deep hashing network for unsupervised domain adaptation," in *Proceedings of the IEEE conference on computer vision and pattern recognition*, 2017, pp. 5018–5027. 5
- [53] L. Fei-Fei, R. Fergus, and P. Perona, "Learning generative visual models from few training examples: An incremental bayesian approach tested on 101 object categories," in 2004 conference on computer vision and pattern recognition workshop. IEEE, 2004, pp. 178–178. 5
- [54] D. Li, Y. Yang, Y.-Z. Song, and T. M. Hospedales, "Deeper, broader and artier domain generalization," in *Proceedings of the IEEE international* conference on computer vision, 2017, pp. 5542–5550. 5
- [55] H. Zhang, M. Cisse, Y. N. Dauphin, and D. Lopez-Paz, "mixup: Beyond empirical risk minimization," arXiv preprint arXiv:1710.09412, 2017. 5, 8
- [56] S. M. Ahmed, D. S. Raychaudhuri, S. Paul, S. Oymak, and A. K. Roy-Chowdhury, "Unsupervised multi-source domain adaptation without access to source data," in *Proceedings of the IEEE/CVF Conference* on Computer Vision and Pattern Recognition, 2021, pp. 10103–10112. 6
- [57] G. Yang, H. Tang, Z. Zhong, M. Ding, L. Shao, N. Sebe, and E. Ricci, "Transformer-based source-free domain adaptation," *arXiv* preprint arXiv:2105.14138, 2021. 6
- [58] Z. Qiu, Y. Zhang, H. Lin, S. Niu, Y. Liu, Q. Du, and M. Tan, "Sourcefree domain adaptation via avatar prototype generation and adaptation," *International Joint Conference on Artificial Intelligence*, 2021. 6

- [59] A. Paszke, S. Gross, S. Chintala, G. Chanan, E. Yang, Z. DeVito, Z. Lin, A. Desmaison, L. Antiga, and A. Lerer, "Automatic differentiation in pytorch," in *NeurIPS-Workshops*, 2017. 6
 [60] M. Sugiyama, S. Nakajima, H. Kashima, P. Von Buenau, and M. Kawan-
- [60] M. Sugiyama, S. Nakajima, H. Kashima, P. Von Buenau, and M. Kawanabe, "Direct importance estimation with model selection and its application to covariate shift adaptation," in *Advances in Neural Information Processing Systems*, vol. 7, 2007, pp. 1433–1440. 9