Human Choice Prediction in Language-based Persuasion Games: Simulation-based Off-Policy Evaluation

Eilam Shapira Reut Apel Moshe Tennenholtz Roi Reichart

Technion

Abstract

Recent advances in Large Language Models (LLMs) have spurred interest in designing LLM-based agents for tasks that involve interaction with human and artificial agents. This paper addresses a key aspect in the design of such agents: Predicting human decision in off-policy evaluation (OPE), focusing on language-based persuasion games, where the agent's goal is to influence its partner's decisions through verbal messages. Using a dedicated application, we collected a dataset of 87K decisions from humans playing a repeated decisionmaking game with artificial agents. Our approach involves training a model on human interactions with one agents subset to predict decisions when interacting with another. To enhance off-policy performance, we propose a simulation technique involving interactions across the entire agent space and simulated decision makers. Our learning strategy yields significant OPE gains, e.g., improving prediction accuracy in the top 15% challenging cases by 7.1%.¹

1 Introduction

In recent years, extensive efforts have been dedicated to developing artificial agents proficient in gaming scenarios (Oroojlooy and Hajinezhad, 2022). However, the predominant focus has been on zero-sum games, modeled as utility maximization problems (Silver et al., 2018, 2017; Schrittwieser et al., 2020). Despite significant advancements, this emphasis contrasts with the prevalent non-zero-sum nature of economic encounters. Non-cooperative, non-zero-sum games, particularly language-based persuasion games, hence pose a challenging yet crucial task in understanding human choice.

Economics underscores the importance of noncooperative games (Mas-Colell et al., 1995), with sender-receiver games playing a central role in information economics (Bergemann and Morris, 2019). However, existing game-theoretic studies often rely on stylized messaging, overlooking the subtleties of natural language communication between senders and receivers. For instance, in scenarios like a commerce website recommending a hotel to a customer, the customer's concern is the quality of the hotel, while the website is focused on the customer's choice. Despite divergent incentives, they are not in direct opposition, making maximization solutions inadequate (Fudenberg and Tirole, 1991). Unlike traditional economic games with formal signals (Aumann et al., 1995; Kamenica and Gentzkow, 2011), we focus on natural language communication, particularly in persuasion games where such communication is inherent.

Recent research (Apel et al., 2022; Meta et al., 2022; Raifer et al., 2022) has ventured into language-based games, showcasing notable success in playing them, with diplomacy, a multiperson zero-sum game, being a noteworthy example (Meta et al., 2022). Despite these strides, a crucial gap persists in our comprehension of human choice within non-cooperative language-based persuasion games.

Apel et al. (2022) introduced a unique noncooperative language-based persuasion game, featuring a multi-stage setup involving an *expert* (travel agent) and a *decision-maker* (*DM*), the customer. In each interaction, the expert selects a review from a hotel's scored textual reviews to convince the DM to choose the hotel. The DM's acceptance or rejection yields stochastic payoffs determined by the review score distribution, accessible only to the expert. Both players move to the next stage with a similar structure after observing payoffs, but with a different hotel. While

¹Our data and code will be released upon acceptance.

Apel et al. (2022) primarily focused on predicting DM actions, Raifer et al. (2022) adapted the framework, creating an artificial expert (AE) employing the Monte Carlo Tree Search (MCTS) algorithm (Coulom, 2006). The AE utilizes deep learning models, incorporating behavioral and linguistic features to anticipate the DM's actions, and predict the expert's future reward based on game status and a potential review. The AE aims to maximize the number of hotels accepted by the DM.

This paper focuses on Understanding Human Choice in Language-Based Persuasion Games. In order to assess the comprehensibility of human decisions, we consider the prediction of human behavior when faced with an unobserved opponent. Instead of determining optimal policies, we aim to predict human agents' choices when playing with a set of partners in a given game, based on their interactions with various other artificial agents in the same game. This is an off-policy evaluation (OPE) setup for experts (agents) interacting with human decision-makers (DMs) in a non-cooperative game.

In many situations, we need to predict the success of various policies from a set of options with limited data availability. For instance, consider a recommendation system for movies in a cinema. Different recommendation policies can be used to suggest movies to registered users based on available information about the current week's movie and the user's history of recommendations and feedback. Although the system may have a finite set of policies to consider, it can only experiment with a subset of them. For the others, it requires what's known as *off-policy evaluation*.

Our games will be like the persuasion games above, which are fundamental to economic theory ((Aumann et al., 1995; Kamenica and Gentzkow, 2011; Emek et al., 2014; Bahar et al., 2016). The current study extends the work of Apel et al. (2022) to the problem of OPE, i.e., relaxing the assumption that human DMs face the same experts at both train and test times. By using OPE, a strategy profile to be tested consists of an untried bot expert matched with an unseen human DM, and our aim is to predict the DM's decisions.

To realize this objective, we present a mobile application simulating a realistic language-based persuasion game environment. Through experiments involving human agents engaging with diverse artificial agents, we aim to establish predictive models that elucidate how humans respond to unfamiliar partners based on their interactions with known counterparts. Particularly, our dataset consists of 87k decisions from 245 DMs who played against 12 different automatic expert bots (each DM played against 6 bots). We consider this dataset as a contribution to the research community and will make it public, hoping that it will promote the research in our area.

Our algorithmic approach addresses data constraints in modeling human interactions by combining human-bot and simulated DM-bot interactions. Our DM simulation model assumes that DMs utilize a combination of strategies related to past game behavior of both players and the content of the chosen review, and that they improve over time regardless of the specific strategy of the sender. The game-agnostic improvement-overtime principle, enables data generation from interactions between simulated DMs and diverse bots. Our results indicate that training a human decision prediction model on this mix of human interaction and simulated data results in a more robust model, not tailored to specific bot idiosyncrasies in the training set, making it suitable for predictions involving new bots and human DMs. Our Ablation analysis highlights the importance of the various components of our simulation: learning-overtime, past behaviour and review content modeling.

2 Related Works

2.1 Persuasion in NLP

Persuasion has been extensively explored in NLP throughout the years. Tan et al. (2016) contributed a vital dataset from Reddit's ChangeMyView for online persuasion analysis. Hidey et al. (2017) explored argument classification in online persuasion, while Hidey and McKeown (2018) examined the impact of argument sequencing on persuasive success. Wang et al. (2019) investigated persuasive dialogue systems aimed at social good. Yang et al. (2019a) developed predictive models that assess the persuasiveness of requests on crowdfunding platforms. Chen and Yang (2021) offered a text repository for identifying persuasive strategies, broadening the understanding of effective persuasion. Hiraoka et al. (2014) applied reinforcement learning to cooperative persuasive dialogues. In the legal domain, Aletras et al. (2016); Bak and Oh (2018); Zhong et al. (2018); Yang et al. (2019b); Medvedeva et al. (2020) focused on predicting judicial decisions using NLP. Raifer et al. (2022) followed the setup of Apel et al. (2022), also adopted in the current paper, to create an automated agent for such games.

2.2 Simulation Data

Simulation ideas have been flowering in ML areas where human-human and human-machine interactions are modeled, e.g., in Reinforcement Learning (RL), due to the costly and laborious data collection for such setups (Tesauro, 1991). Notable applications include RL for robotics (Bousmalis et al., 2018; Vacaro et al., 2019), and autonomous cars (Yue et al., 2018). In NLP, simulating human interactions is widely used as part of building dialog systems (Jung et al., 2008; Ai and Weng, 2008; González et al., 2010; Shi et al., 2019; Zhang and Balog, 2020; Liu et al., 2023), and recently also in the training of LLM-based agents that simulate human behavior (Park et al., 2023; Hussain et al.; Chuang et al., 2023; Taubenfeld et al., 2024).

Our work contributes a novel use of integrating interaction-data with simulation-data. Doing this we step in the footpath of several works in diverse domains (e.g. NLP (Calderon et al., 2022), autonomous cars (Cao and Ramezani, 2022; Yue et al., 2018), and astro-particle physics (Saadallah et al., 2022)). One challenge of simulationbased learning is the potential mismatch between the simulation and the real world, which can lead to poor performance when the model is deployed in the target environment. We overcome this challenge by basing our simulation on a DM model whose core idea, that the DM learns to make the right decisions over time, is independent of any specific bot or game. We demonstrate the power of our simulation in an economic context, as captured by language-based non-cooperative games.

2.3 Action and decision prediction in ML and NLP

In the realm of ML and NLP, action prediction, particularly in human decision-making, has been studied across diverse scenarios (Plonsky et al., 2019; Rosenfeld and Kraus, 2018; Bourgin et al., 2019). For example, Plonsky et al. (2017) integrated psychological features with ML techniques, focusing on decision-making in games against nature, while Auletta et al. (2023) utilized supervised learning and explainable AI techniques for action prediction in collaborative tasks.

While these works have not involved language, other works try to predict human decisions in language-based situations. Ben-Porat et al. (2020) focused on predicting individuals' actions in one-shot games based on free-text responses and Oved et al. (2020) attempted to forecast the in-game actions of NBA players by leveraging insights from open-ended interviews. Apel et al. (2022) proposed a novel non-cooperative language-based persuasion game and focused on predicting decision-makers' actions. We adopt their setup but focus on predicting human behavior when confronted with an unobserved opponent, extending the applicability of predictive models to off-policy evaluation (OPE) in language-based non-cooperative games.

There is a recent surge in exploring the capacity of LLMs for decision making in economic setups (Horton, 2023; Chen et al., 2023; Shapira et al., 2024; Guo et al., 2024; Akata et al., 2023; Xi et al., 2023). However, most of this work does not address language-based communication. The exception is Shapira et al. (2024) which addresses a similar setup to ours but when prediction is on-policy: They aim to predict the decisions of new humans where the train and test strategies are identical.

3 Problem Definition

While the space of non-cooperative games is very large, our emphasis here is on language-based games, in which textual messages replace the stylized messages discussed in economic theory. Moreover, we wish to consider fundamental economic language-based games, and the the central sender-receiver setting of persuasion games, following the recent literature (Apel et al., 2022).

Language-Based Persuasion Game Based on Apel et al. (2022), we consider a problem involving a multi-stage game between two parties: The sender (referred to as *expert*) and the receiver (referred to as *decision-maker* or DM). The game consists of R rounds. In each round, the expert, which plays the role of a travel agent, attempts to promote a randomly selected hotel. The expert is presented with SR scored reviews that were written and scored by real users of Booking.com. The expert is then asked to send the DM one of the reviews to persuade her to select the hotel. Figure 7 (Appendix A) presents an example review.

A hotel is considered good if:

$$\hat{s} = \frac{1}{SR} \sum_{i=1}^{SR} s_i \ge TH \tag{1}$$

i.e. its average review score, \hat{s} , is not less than a predefined threshold, TH, and bad otherwise, where s_i is the hotel's *i'th* review score.

In the experimental study (see next section), following Apel et al. (2022), we take R = 10 and SR =7. We chose TH = 8.0 because, according to Booking.com, a hotel rated 8.0 or higher is considered a good hotel. The definition of what constitutes a good hotel is available only to the expert.

While the expert observes both the verbal and the numerical part of the reviews and hence knows the hotel's quality, the DM observes only the verbal part of the review sent to her. The DM's task is to decide whether to accept the expert's offer and go to the hotel or decline it and stay at home, based only on the review provided by the expert. The DM's payoff at each round depends on the quality of the hotel, with a positive payoff (of 1 point) received when a good hotel is selected or when a bad hotel is not selected, and a payoff of 0 incurred otherwise. At the end of each round, both players are notified of the DM's decision and his individual payoff. The goal of the DM is to gain at least TR out of the R = 10 possible points (see § 4)

Strategy Space To crystallize the input structure and the bots to be experimented with and tested during OPE, we determine the *Strategy Space*. This space encompasses all simple, deterministic decision-tree-based strategies that can be constructed using a pre-defined set of binary split conditions and a pre-defined set of actions. These conditions and actions are based on the respective reviewers' numerical scores assigned to the hotels, and the game's history, as detailed in Table 1. Employing decision trees of depth up to 2 (to keep the strategies simple to understand for a human player), we obtained a total of 1179 strategies.

Six of these strategies were selected for group $E_{\mathcal{A}}$, and six others for group $E_{\mathcal{B}}$, each of the groups is played with a different set of human DMs in order to implement an OPE setting. The strategies were selected so that they are simple, different from each other and the difference between $E_{\mathcal{A}}$ and $E_{\mathcal{B}}$ is large. One example of such a strategy is presented in Figure 1. A full list of the strategies in $E_{\mathcal{A}}$ and $E_{\mathcal{B}}$ is in Appendix B.

Our challenge: Given a dataset comprising of

interactions between human decision-makers and an ordered set of rule-based experts E_A , our objective is to predict the behavior of other human decision-makers when they engage in game-play with another ordered set of rule-based experts E_B .

4 The Human-Bot Interaction Dataset

In order to collect data, we developed a mobile phone game application that follows the above multi-stage language-based persuasion game setting. In our game, a human DM plays with a series of 6 rule-based experts (bots, either E_A or E_B), each game consisting of R = 10 rounds. The DM gets 1 point if she makes a good decision (selecting a good hotel or avoiding a bad one), and 0 points otherwise, and hence the maximal payoff is 10. To advance to the next level (play with the next bot), the DM must achieve a pre-defined target payoff. The target payoffs are in the 8-10 range, and are defined according to how challenging the bot is.² The goal of the human player is to get the target payoff of all six experts. We refer to reaching the target payoff as "defeating" the expert, although this is not a zero-sum game with adversarial experts.³

The hotels Utilizing hotel reviews sourced from Booking.com, we compiled a dataset comprising 1,068 hotels, each with SR = 7 scored reviews. We chose the hotels so that only about half of them are defined as good (i.e., $\hat{s} \ge TH = 8$). The median score of the hotels was also set to 8.01.

Interaction Data We ran our game in the Apple's App Store and Google Play for a few months (May 2022 - January 2023). The players who downloaded the app until November 2022 played with group E_A experts, while the players who played from December 2022 played with group E_B experts. We collected 87,204 decisions taken by 245 players who finished the game, i.e., defeated all six experts. Statistical details of the data are given in Table 2. We used reward schemes, including lottery participation and course credit, to incentivize players to beat all six experts in the

²Based on game design considerations, we did not order the bots according to their difficulty; The target payoffs were estimated by the authors after playing several times against each bot.

³The introduction of target payoffs is an ingredient we added to the mobile phone game, which did not appear in Apel et al. (2022); it was added to create player engagement with the game.

Split Condition Description	Condition formulation
Is the current hotel good?	$\hat{s}_t \ge 8$
Did the DM choose to go to the hotel in the previous round?	$d_{t-1} = 1$
Was the hotel in the previous round good?	$\hat{s}_{t-1} \ge 8$
Has the decision maker earned more points than the	
number of times he chose to go to the hotels?	$\sum_{i=1}^{t-1} (I_{\hat{s}_i \ge 8} = d_i) > \sum_{i=1}^{t-1} d_i$
Action Description	
Send the <i>r</i> review	$r \in \{\text{best, mean, worst}\}$

Table 1: The conditions and actions employed by the rule-based experts in round t. The hotel score in the *i*-th round is denoted with \hat{s}_i , while the binary decision made by the decision maker in the *i*-th round is denoted with d_i (with $d_i = 1$ for hotel selection).

game. More details about our app and the data collection process are in Appendix C.

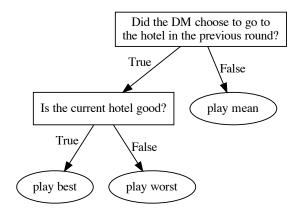


Figure 1: An example strategy from the $E_{\mathcal{B}}$ set.

5 Simulation-based OPE

The basic algorithmic idea we introduce is a simulation of the overall space of joint strategies, i.e., (bot, human) pairs behavior. We mix this simulation data with human-bot interaction data in service of bridging to previously unseen situations (i.e. performing OPE with unseen bots and DMs). Our DM simulation includes an exogenous model of learning behavior, capturing the principle that a learning agent gradually adapts to make better decisions over time, without specifying the exact learning process. This aspect of the DM model operates independently of any particular bot or game.

Particularly, to improve prediction accuracy in the OPE task, we generated a simulation dataset consisting of games played between simulated DMs and experts, so that the participating experts span the entire *Strategy Space*. This section describes the process we use to generate the simulation data and the way we integrate the interaction and the simulated data in the training process of a DM behavior prediction model.

The Simulation: an Overview In each instance of the bot-DM interaction simulation, we randomly select six expert strategies from the strategy space. For each simulated DM-bot interaction, we randomly sample 10 hotels, one for each of the R = 10 rounds. In each of the rounds, the expert uses its strategy to select a review from the review set of the hotel associated with that round.

The simulation involves the DM playing the 10 rounds game against the same expert until achieving a payoff of $SIM_PAY_TH = 9$ points, before moving on to play against the next expert.⁴ The simulated DM uses the textual content of the review and its estimated numerical score (see below) to make her decision.

Our simulation is based on two basic probability vectors: (a) The *nature vector*, a hyper-parameter vector denoted with (p_1, p_2, p_3) ; This vector provides the initial probabilities that the DM will select one of three basic strategies (see below); and (b) The *temperament vector*, comprised of four values $(p_0^t, p_1^t, p_2^t, p_3^t)$ and updated in each round t. While p_1^t, p_2^t, p_3^t correspond to the three values in the nature vector, p_0^t is the probability that the DM will play *oracle*, and take the right decision just because it has learned how to play the game from the multi-stage interaction with the bot.

The nature vector is based on three strategies: *Trustful, Language-based, and Random.* These strategies reflect the two basic components we attribute to a DM: considering past behavior and its outcome (*Trustful*) and learning from the information in the current hotel's review (*Language*-

⁴If the DM does not reach a payoff of 9 or 10 then it repeats the game after 10 new hotels are sampled to replace the original 10 hotels.

Group	Experts	#DMs	#decisions	median #decisions/DM	median #games/DM
А	$E_{\mathcal{A}}$	210	71,579	273	34.5
В	$E_{\mathcal{B}}$	35	15,625	367	55
Total	$E_{\mathcal{A}}$ or $E_{\mathcal{B}}$	245	87,204	280	37

Table 2: Dataset statistics.

based), alongside the inherent randomness in human behavior (Random).

DM Strategies Under the *Trustful* strategy, the DM chooses to go to the hotel if and only if in the last K rounds the DM's estimated review score matched the feedback about the hotel quality, where K is a stochastic parameter sampled for each DM individually. Notice that as opposed to the real human-bot interactions, in this strategy the DM does use the numerical score of the review. However, in order to emulate the reality where it is hard for humans to accurately estimate the review score from its text, the estimated numerical score is defined as $\hat{s} + x$, where \hat{s} is the actual score of the review and $x \sim Normal(0, \epsilon)$ is a noise variable. The hotel quality feedback is the average scores of the hotel's reviews (Equation 1).

According to the *Language-based* strategy, the DM uses an LLM to predict the review score. If the predicted score is 8 or higher, the DM chooses to go to the hotel. We computed review scores with Text-Bison (Anil et al., 2023), prompting it to score each review on a 1-100 scale such that a good hotel is one with a score of > 80, and then re-scaled the scores into the 1-10 range. Finally, under the Random strategy, the DM would make a random decision.⁵

The Temperament The temperament vector is initialized at the onset of each 10-round DM-bot interaction to be:

$$temperament_vector(t = 0) = (2)$$

($p_0^0 = 0, p_1^0 = p_1, p_2^0 = p_2, p_3^0 = p_3$)

where (p_1, p_2, p_3) , the nature vector, is a DMspecific hyper-parameter (see Appendix E). At each round t, the temperament vector is updated by multiplying $p_{1 \le i \le 3}^t$ by a factor of $1 - \gamma_i^t$, where:

$$\gamma_i^t \sim Uni(-\frac{\eta}{10},\eta) \tag{3}$$

and $\eta \in (0,1]$ is a hyper-parameter representing the DM's improvement rate.⁶ Accordingly, p_0^t is updated to be:

$$p_0^t = 1 - \sum_{1 \le i \le 3} p_i^t \tag{4}$$

to ensure that the temperament vector is a probability vector. In this way, the temperament vector after T > 0 rounds is defined by:

$$p_{1 \le i \le 3}^T = p_i \prod_{t=1}^T (1 - \gamma_i^t)$$
 and $p_0^T = 1 - \sum_{1 \le i \le 3} p_i^T$
(5)

Since $0 < E[1 - \gamma_i^t] < 1$, it holds that the probability making the right decision (p_0^T) , irrespective of the nature vector, tends towards 1 as the number of rounds approaches infinity. Hence, the DM will inevitably defeat any expert after a sufficient number of rounds.⁷

Gradient-based Training We leverage both simulation data and real human-bot interactions to train the decision prediction model. At the beginning of each training epoch, we train the model using S_r simulated DMs per each human DM, and subsequently train the model using the human-bot interaction data (S_r is a hyper-parameter).

6 **Experiments**

Feature Representation 6.1

We represent each DM-bot interaction round with features related to (1) the hotel review sent by the expert to the DM; and (2) the strategic situation in which the decision was made. To represent a review, we utilize a set of binary Engineered Features (EFs) originally proposed by Apel et al. (2022). These features describe the topics that the positive and negative parts of the review discuss (for example: Are the hotel's design mentioned in

⁵Note that simulating data based on both textual and behavioral contexts using an LLM is financially prohibitive, as it would require us a call to the LLM for every decision in the simulation, for a total of tens to hundreds thousands calls.

⁶We allow γ_i^t to get negative values since it is possible that at some rounds the DM performance degrades. ⁷In Eq. 5, it may be that $\sum_{1 \le i \le 3} p_i^T > 1$, in which case

we trim this sum to 1 before computing p_0^T .

the positive part of the review?) as well as structural and stylistic properties of the review (e.g., Is the positive part shorter than the negative part?).

To label the topics the review discusses, we use OpenAI's Davinci model. The model receives as a prompt the review and the feature definition, and is asked to indicate whether or not the feature appears in the review. Below we demonstrate that, as in Apel et al. (2022) who manually tagged their reviews with the EFs, the use of EFs yielded better results compared to deep learning based text embedding techniques such as BERT (Kenton and Toutanova, 2019) and GPT-4 (OpenAI et al., 2023).

To represent the strategic situation, we introduce additional binary features that capture the DM's previous decision and outcome, current payoff, and frequency of choosing to go to the hotel in past rounds of the same interaction. A full list of the features is provided in Appendix D.

6.2 Models and Baselines

This subsection provides a description of the models that we train for our study. For each model, except for the Majority Vote model, we train three versions: one using only human-bot interaction data, one using only simulation data, and one with both interaction and simulation data. This allows us to evaluate the impact of simulated data on the model's predictive performance. All the models are designed to predict the DM's decision in a specific round, given the previous rounds played in the same bot-DM interaction.

Majority Vote The *Majority Vote* baseline predicts the DM's decision based on the percentage of DMs who decided to go to the hotel in the interaction training set. Notably, this baseline method solely relies on the review and disregards the repeated nature of the game. Additionally, it is unsuitable for predicting the decisions of players who are the first to encounter a new review. In order to make sure that we consider only cases where DMs indeed read the review, we consider only cases where DMs spent at least 3 seconds before making their decision. ⁸. Machine Learning Models we employ three machine learning models to predict the DM's decisions. First, we utilize a Long Short-Term Memory (LSTM) model (Hochreiter and Schmidhuber, 1997), wherein the cell state is initialized before the DM's first game (10-round interaction with a bot) to a vector estimated during training, while the hidden state is propagated from game to game.⁹ By managing the cell state in this manner, we model the relationship between successive games of the DM against the same expert. Second, we train a Transformer model (Vaswani et al., 2017) that takes as input the representation of all rounds up to round t. Lastly, we implement the XGBoost Classifier (Chen and Guestrin, 2016), a strong non-neural, non-sequential model. Additional experimental details and the hyperparameter tuning procedures are in Appendix E.

Ablation Models Experiments with these models aim to shed light on the factors that contribute to the positive impact of the simulation. To this end, we consider several variants of the simulation process of § 5. First, we test the impact of the DM's learning rate parameter (η) on the prediction performance. Then, we examined the effect of the number of simulated agents on the performance of the models, reasoning that a truly effective simulation is one where more simulated data yields better results, at least up to some threshold. Finally, we consider the relative impact of each component of the simulation.

6.3 Research Questions

We consider the following research questions: **Q1:** Does incorporating simulation data during model training improve the accuracy of decision prediction in OPE scenarios? **Q2:** Does simulation improve different types of learning models? **Q3:** Does simulation improve prediction for different types of senders' strategies? **Q4:** What are the components of the simulation that lead to the improved results? and **Q5:** How does the representation of the language in the prediction model (EFs vs. plain LLMs) affect the prediction quality with and without simulation ?

7 Results

In this section we report the results of each model as the mean of the average accuracy per player

⁸Note that we could use this baseline because we use the same set of hotels at train, test (and also simulation) time. We justify this design choice by the large number of hotels in our dataset (1068, see Section 4), the resulting negligible probability of getting the same 10 hotel sequence in two different bot-DM interactions and the fact that in the actual world, the set of available hotels does not tend to change very quickly.

⁹This method for sharing information among games outperformed several alternatives we considered.

(DM) and Sender's strategy. We average over DMs rather than over decisions so that human DMs that played more games than others are not over-represented in the results.

The Impact of the Simulation (Q1 and Q2) Figure 2, as well as Table 5 in appendix F, present the accuracy of each model, when trained on the human interaction data only, and when simulation data is added to the training set (the +S models). Our analysis distinguishes hard from easy examples for each model, and also provides results over the entire test set.¹⁰

For the models trained on human-bot interactions only (i.e., without simulation data), LSTM shows the best performance, outperforming the transformer. Notice that not only is the average performance of the LSTM higher, but the confidence intervals of these models do not overlap. The non-neural models, XGB and Majority, are inferior, and hence in what follows we mostly focus on the results of the LSTM and the Transformer.

For all classifiers and for all hard example sets, combining human and simulated data demonstrates improved performance compared to training on human interaction data only, without harming the prediction on the easy example sets (e.g., compare both lines of Figure 2). Specifically, for LSTM the improvement on its own hard example set is 7.1%, from 53.7% to 60.8% accuracy. For the Transformer the corresponding improvement is 4.8%, from 56.5% to 61.3%.

We emphasize that training on the simulated data only yields disappointing performance. For example, on the entire test-set the accuracy of LSTM+S is 83.6% and of Transformer+S is 83.4%, and for the LSTM and Transformer models, trained on human-interaction data only, the corresponding numbers are 82.6% and 82.3%. At the same time, if we train the LSTM and the Transformer on simulated data only, their accuracy is 78.6% for LSTM and 78.7% for the Transformer. We hence do not consider simulation-only training any further in this paper.

The Impact of Different Sender Strategies (Q3) Figure 3 presents the accuracy of the models,

trained with and without simulation, for each of the sender's strategies for the set of hard examples of the LSTM model. Apparently, including the simulation data improves the performance of both LSTM and Transformer for each of the Sender strategies. The same results are observed when testing the models on the hard Transformer examples. This result increases our confidence in the simulation as it improves model performance when considering each and every one of the strategies we experiment with.

Ablation Analysis (Q4) Figure 4 presents model performance as a function of the number of training epochs, for various values of the S_r parameter, which defines the ratio between the number of simulated and human DMs in the training set.¹¹ It can be seen that adding more simulated data improves performance, up to a limit of $S_r =$ 4. However, the improvement with $S_r = 10$ is lower than with $S_r = 4$, so the impact of the simulation data is not unlimited. The regularization effect of the simulation is also observed. These results provide another indication for the quality of our simulation, as we would expect that more data from a high-quality simulation would increase its positive impact.

We next examine the relative importance of the various simulation components for the improved performance. We start by training the models with different values of η – the DM improvement rate parameter, which controls the DM learning from experience. Figure 5 demonstrates that when η = 0, the simulation data neither improves nor harms model performance, and serves only as a means of regularization. For positive values of η , the simulation improves performance similarly for both the LSTM and the Transformer. These results emphasize the critical importance of learning from experience for OPE, particularly that it is performed independently of the sender's strategy.

Table 3 quantifies the impact of the other simulation components on the eventual performance on the LSTM prediction model: Language-based, Truthful and Random (§5). In all cases, the value of the parameter η is equal to 0.01, the best value according to our hyper-parameter tuning. The table reveals that all three strategies have a substantial impact on the performance. For exam-

¹⁰We define a hard example for a deep learning model as one for which not all of its 15 variants, differing in their randomly initialized training weights, agree with each other. For the XGB and Majority vote models we consider examples with confidence levels of 40% to 60% as hard. Examples that are not classified as hard are considered easy.

¹¹The number of human interaction examples is fixed to the entire human interaction training set, so higher S_r values simply mean more simulated data.

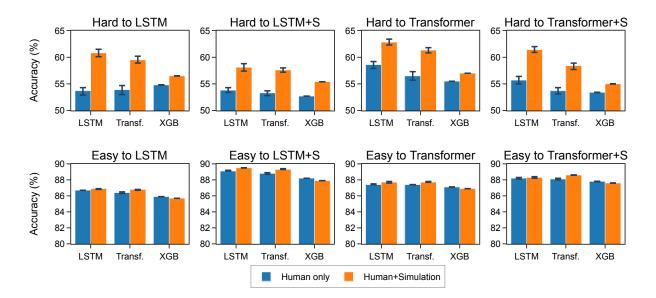


Figure 2: Performance of the models on different sets of hard (top) and easy (bottom) examples (see main text for their definition). Training on a combination of human-bot interaction and simulated data improves model performance on the hard sets without harming their performance on the easy sets.

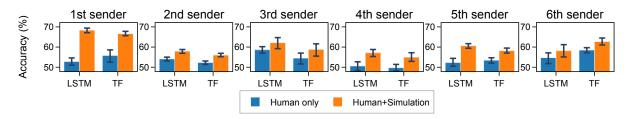


Figure 3: Model performance on the LSTM hard examples, for each of the sender (expert) strategies. Training on human and simulation data improves performance for all strategies.

With Random				
	With Trustful	Without Trustful		
With Langbased	100.0%	80.8%		
Without Langbased	50.3%	10.9%		

Without Random				
	With Trustful	Without Trustful		
With Langbased	89.2%	70.9%		
Without Langbased	71.5%	0%		

Table 3: The impact of each of the simulation components on the LSTM prediction performance. In all cases, the improvement rate is set to $\eta = 0.01$. Percentages are taken from the prediction accuracy of the complete simulation.

ple, if we include only one, the accuracy of the eventual prediction model is 70.9% for languagebased, 71.5% for trsutful, and only 10.9% for random (percentage taken from the prediction accuracy of the complete simulation). The patterns for the Transformer prediction model are very similar.

Language Representation Analysis (Q5) Figure 6 presents the LSTM performance for the three review representation schemes: BERT, GPT-4 and EF, and for various values of the simulation ratio parameter S_r .¹² Evidently, the performance with EF representation is superior. The pattern for the Transformer is similar.

8 Discussion and Limitations

We introduced the challenge of OPE in noncooperative, language-based persuasion games. We propose a simulation in which DMs make the correct decision with a progressively increasing probability, while considering the behavioral

¹²For BERT and GPT-4 we take the sentence embeddings and perform dimensionality reduction with PCA to 36 coordinates, to balance the vector size with the number of reviews (3000). 36 is also the number of the EFs.

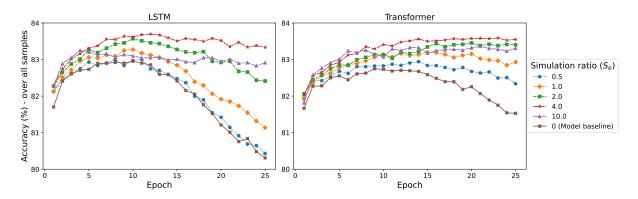


Figure 4: Model performance as a function of the number of epochs, for various values of S_r , the ratio between the number of simulated and human DMs in the training set (the number of human interaction examples is fixed to the entire human interaction training set).

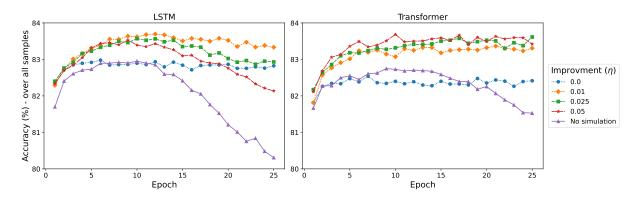


Figure 5: Model performance as a function of the number of epochs, for different values of η , the improvement rate parameter.

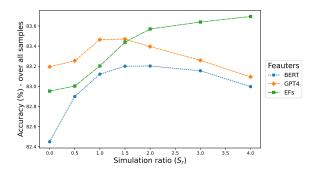


Figure 6: The impact of the review representation on the LSTM prediction model.

and language-based signals related to the decision. Training DM decision prediction models with a mixture of simulation data and human-bot interactions yielded substantial gains.

In service of addressing the challenge of OPE in language-based persuasion games, we made several restricting assumptions. While our strategy space is rigorously defined and allows us to crystallize the approach, considering more involved strategies (bots) is a natural extension in bridging this topic into practice. In addition, while we believe introducing our challenge and solution in the framework of language-based persuasion games, as discussed in recent literature, is a natural starting point, extending the study to other languagebased games may be a tempting future challenge.

Finally, we would ideally aim to demonstrate results for a wide range of strategy sets that would serve as E_A and E_B , and with a larger variety of parameters (e.g., for games with a larger number of rounds). However, since data collection from humans is costly and laborious, we restrict our experiments to a specific choice of E_A and E_B , potentially affecting the generality of our findings.

Predicting human behavior is a classical case of technology that can be abused for a range of malicious goals. This research should hence be used with caution, and we hope that the benefits will outweigh the potential harm.

Acknowledgements

R. Reichart has been partially supported by a VATAT grant on data science.

The work of M. Tennenholtz is funded by the European Research Council (ERC) under the European Union's Horizon 2020 research and innovation program (grant agreement n° 740435).

The work of E. Shapira is partially supported by a VATAT grant on data science and by the European Research Council (ERC) under the European Union's Horizon 2020 research and innovation program (grant agreement n° 740435).

References

- Hua Ai and Fuliang Weng. 2008. User simulation as testing for spoken dialog systems. In Proceedings of the 9th SIGdial Workshop on Discourse and Dialogue, pages 164–171.
- Elif Akata, Lion Schulz, Julian Coda-Forno, Seong Joon Oh, Matthias Bethge, and Eric Schulz. 2023. Playing repeated games with large language models. *arXiv preprint arXiv:2305.16867*.
- Nikolaos Aletras, Dimitrios Tsarapatsanis, Daniel Preoțiuc-Pietro, and Vasileios Lampos. 2016. Predicting judicial decisions of the European Court of Human Rights: a Natural Language Processing perspective. *PeerJ Computer Science*, 2:e93. Publisher: PeerJ Inc.
- Rohan Anil, Andrew M. Dai, Orhan Firat, Melvin Johnson, Dmitry Lepikhin, Alexandre Passos, Siamak Shakeri, Emanuel Taropa, Paige Bailey, Zhifeng Chen, Eric Chu, Jonathan H. Clark, Laurent El Shafey, Yanping Huang, Kathy Meier-Hellstern, Gaurav Mishra, Erica Moreira, Mark Omernick, Kevin Robinson, Sebastian Ruder, Yi Tay, Kefan Xiao, Yuanzhong Xu, Yujing Zhang, Gustavo Hernandez Abrego, Junwhan Ahn, Jacob Austin, Paul Barham, Jan Botha, James Bradbury, Siddhartha Brahma, Kevin Brooks, Michele Catasta, Yong Cheng, Colin Cherry, Christopher A. Choquette-Choo, Aakanksha Chowdhery, Clément Crepy, Shachi Dave, Mostafa Dehghani, Sunipa Dev, Jacob Devlin, Mark Díaz, Nan Du, Ethan Dyer, Vlad Feinberg, Fangxiaoyu Feng, Vlad Fienber, Markus Freitag, Xavier Garcia, Sebastian Gehrmann, Lu-

cas Gonzalez, Guy Gur-Ari, Steven Hand, Hadi Hashemi, Le Hou, Joshua Howland, Andrea Hu, Jeffrey Hui, Jeremy Hurwitz, Michael Isard, Abe Ittycheriah, Matthew Jagielski, Wenhao Jia, Kathleen Kenealy, Maxim Krikun, Sneha Kudugunta, Chang Lan, Katherine Lee, Benjamin Lee, Eric Li, Music Li, Wei Li, YaGuang Li, Jian Li, Hyeontaek Lim, Hanzhao Lin, Zhongtao Liu, Frederick Liu, Marcello Maggioni, Aroma Mahendru, Joshua Maynez, Vedant Misra, Maysam Moussalem, Zachary Nado, John Nham, Eric Ni, Andrew Nystrom, Alicia Parrish, Marie Pellat, Martin Polacek, Alex Polozov, Reiner Pope, Siyuan Qiao, Emily Reif, Bryan Richter, Parker Riley, Alex Castro Ros, Aurko Roy, Brennan Saeta, Rajkumar Samuel, Renee Shelby, Ambrose Slone, Daniel Smilkov, David R. So, Daniel Sohn, Simon Tokumine, Dasha Valter, Vijay Vasudevan, Kiran Vodrahalli, Xuezhi Wang, Pidong Wang, Zirui Wang, Tao Wang, John Wieting, Yuhuai Wu, Kelvin Xu, Yunhan Xu, Linting Xue, Pengcheng Yin, Jiahui Yu, Qiao Zhang, Steven Zheng, Ce Zheng, Weikang Zhou, Denny Zhou, Slav Petrov, and Yonghui Wu. 2023. PaLM 2 Technical Report. ArXiv:2305.10403 [cs].

- Reut Apel, Ido Erev, Roi Reichart, and Moshe Tennenholtz. 2022. Predicting decisions in language based persuasion games. *Journal of Artificial Intelligence Research*, 73:1025–1091.
- Fabrizia Auletta, Rachel W Kallen, Mario di Bernardo, and Michael J Richardson. 2023. Predicting and understanding human action decisions during skillful joint-action using supervised machine learning and explainable-ai. Scientific Reports, 13(1):4992.
- Robert John Aumann, Michael Bahir Maschler, and Richard E. Stearns. 1995. *Repeated games with incomplete information*. MIT Press.
- Gal Bahar, Rann Smorodinsky, and Moshe Tennenholtz. 2016. Economic recommendation systems: One page abstract. In *Proceedings of* the 2016 ACM Conference on Economics and Computation, pages 757–757.
- Jin Yeong Bak and Alice Oh. 2018. Conversational decision-making model for predicting the king's decision in the annals of the joseon dynasty. In *Proceedings of the 2018 Conference on Empir*-

ical Methods in Natural Language Processing, pages 956–961.

- Omer Ben-Porat, Sharon Hirsch, Lital Kuchi, Guy Elad, Roi Reichart, and Moshe Tennenholtz. 2020. Predicting strategic behavior from free text. *Journal of Artificial Intelligence Research*, 68:413–445.
- Dirk Bergemann and Stephen Morris. 2019. Information design: A unified perspective. *Journal of Economic Literature*, 57(1):44–95.
- David D Bourgin, Joshua C Peterson, Daniel Reichman, Stuart J Russell, and Thomas L Griffiths. 2019. Cognitive model priors for predicting human decisions. In *International conference on machine learning*, pages 5133–5141. PMLR.
- Konstantinos Bousmalis, Alex Irpan, Paul Wohlhart, Yunfei Bai, Matthew Kelcey, Mrinal Kalakrishnan, Laura Downs, Julian Ibarz, Peter Pastor, Kurt Konolige, et al. 2018. Using simulation and domain adaptation to improve efficiency of deep robotic grasping. In 2018 IEEE international conference on robotics and automation (ICRA), pages 4243–4250. IEEE.
- Nitay Calderon, Eyal Ben-David, Amir Feder, and Roi Reichart. 2022. Docogen: Domain counterfactual generation for low resource domain adaptation. In *Proceedings of the 60th Annual Meeting of the Association for Computational Linguistics (Volume 1: Long Papers)*, pages 7727–7746.
- Minh Cao and Ramin Ramezani. 2022. Data generation using simulation technology to improve perception mechanism of autonomous vehicles. *arXiv preprint arXiv:2207.00191*.
- Jiaao Chen and Diyi Yang. 2021. Weaklysupervised hierarchical models for predicting persuasive strategies in good-faith textual requests. *arXiv preprint arXiv:2101.06351*.
- Tianqi Chen and Carlos Guestrin. 2016. Xgboost: A scalable tree boosting system. In *Proceedings of the 22nd acm sigkdd international conference on knowledge discovery and data mining*, pages 785–794.
- Yiting Chen, Tracy Xiao Liu, You Shan, and Songfa Zhong. 2023. The emergence of

economic rationality of gpt. *arXiv preprint arXiv:2305.12763*.

- Yun-Shiuan Chuang, Agam Goyal, Nikunj Harlalka, Siddharth Suresh, Robert Hawkins, Sijia Yang, Dhavan Shah, Junjie Hu, and Timothy T Rogers. 2023. Simulating opinion dynamics with networks of llm-based agents. arXiv preprint arXiv:2311.09618.
- Rémi Coulom. 2006. Efficient selectivity and backup operators in monte-carlo tree search. In *International conference on computers and games*, pages 72–83. Springer.
- Yuval Emek, Michal Feldman, Iftah Gamzu, Renato PaesLeme, and Moshe Tennenholtz. 2014. Signaling schemes for revenue maximization. ACM Transactions on Economics and Computation (TEAC), 2(2):1–19.
- Drew Fudenberg and Jean Tirole. 1991. Game theory. *Cambridge, Massachusetts*, 393(12):80.
- Meritxell González, Silvia Quarteroni, Giuseppe Riccardi, and Sebastian Varges. 2010. Cooperative user models in statistical dialog simulators. In *Proceedings of the SIGDIAL 2010 Conference*, pages 217–220.
- Shangmin Guo, Haoran Bu, Haochuan Wang, Yi Ren, Dianbo Sui, Yuming Shang, and Siting Lu. 2024. Economics arena for large language models. arXiv preprint arXiv:2401.01735.
- Christopher Hidey and Kathleen McKeown. 2018. Persuasive influence detection: The role of argument sequencing. In *Proceedings of the AAAI Conference on Artificial Intelligence*, volume 32.
- Christopher Hidey, Elena Musi, Alyssa Hwang, Smaranda Muresan, and Kathy McKeown. 2017. Analyzing the Semantic Types of Claims and Premises in an Online Persuasive Forum. In *Proceedings of the 4th Workshop on Argument Mining*, pages 11–21, Copenhagen, Denmark. Association for Computational Linguistics.
- Takuya Hiraoka, Graham Neubig, Sakriani Sakti, Tomoki Toda, and Satoshi Nakamura. 2014.
 Reinforcement learning of cooperative persuasive dialogue policies using framing. In Proceedings of COLING 2014, the 25th Interna-

tional Conference on Computational Linguistics: Technical Papers, pages 1706–1717.

- Sepp Hochreiter and Jürgen Schmidhuber. 1997. Long short-term memory. *Neural computation*, 9(8):1735–1780.
- John J. Horton. 2023. Large language models as simulated economic agents: What can we learn from homo silicus? Technical report, National Bureau of Economic Research.
- Zak Hussain, Marcel Binz, Rui Mata, and Dirk U Wulff. A tutorial on open-source large language models for behavioral science.
- Sangkeun Jung, Cheongjae Lee, Kyungduk Kim, and Gary Geunbae Lee. 2008. An Integrated Dialog Simulation Technique for Evaluating Spoken Dialog Systems. In Coling 2008: Proceedings of the workshop on Speech Processing for Safety Critical Translation and Pervasive Applications, pages 9–16, Manchester, UK. Coling 2008 Organizing Committee.
- Emir Kamenica and Matthew Gentzkow. 2011. Bayesian persuasion. *American Economic Review*, 101:2590–2615.
- Jacob Devlin Ming-Wei Chang Kenton and Lee Kristina Toutanova. 2019. Bert: Pretraining of deep bidirectional transformers for language understanding. In *Proceedings of NAACL-HLT*, pages 4171–4186.
- Ruibo Liu, Ruixin Yang, Chenyan Jia, Ge Zhang, Denny Zhou, Andrew M Dai, Diyi Yang, and Soroush Vosoughi. 2023. Training socially aligned language models in simulated human society. *arXiv preprint arXiv:2305.16960*.
- Andreu Mas-Colell, Michael D. Whinston, and Jerry R. Green. 1995. *Microeconomic Theory*. Oxford University Press.
- Masha Medvedeva, Michel Vols, and Martijn Wieling. 2020. Using machine learning to predict decisions of the european court of human rights. *Artificial Intelligence and Law*, 28(2):237–266.
- Meta, Anton Bakhtin, Noam Brown, Emily Dinan, Gabriele Farina, Colin Flaherty, Daniel Fried, Andrew Goff, Jonathan Gray, Hengyuan Hu, Athul Paul Jacob, Mojtaba Komeili, Karthik

Konath, Minae Kwon, Adam Lerer, Mike Lewis, Alexander H. Miller, Sasha Mitts, Adithya Renduchintala, Stephen Roller, Dirk Rowe, Weiyan Shi, Joe Spisak, Alexander Wei, David Wu, Hugh Zhang, and Markus Zijlstra. 2022. Human-level play in the game of Diplomacy by combining language models with strategic reasoning. *Science*, 378(6624):1067– 1074. Publisher: American Association for the Advancement of Science.

OpenAI, Josh Achiam, Steven Adler, Sandhini Agarwal, Lama Ahmad, Ilge Akkaya, Florencia Leoni Aleman, Diogo Almeida, Janko Altenschmidt, Sam Altman, Shyamal Anadkat, Red Avila, Igor Babuschkin, Suchir Balaji, Valerie Balcom, Paul Baltescu, Haiming Bao, Mo Bavarian, Jeff Belgum, Irwan Bello, Jake Berdine, Gabriel Bernadett-Shapiro, Christopher Berner, Lenny Bogdonoff, Oleg Boiko, Madelaine Boyd, Anna-Luisa Brakman, Greg Brockman, Tim Brooks, Miles Brundage, Kevin Button, Trevor Cai, Rosie Campbell, Andrew Cann, Brittany Carey, Chelsea Carlson, Rory Carmichael, Brooke Chan, Che Chang, Fotis Chantzis, Derek Chen, Sully Chen, Ruby Chen, Jason Chen, Mark Chen, Ben Chess, Chester Cho, Casey Chu, Hyung Won Chung, Dave Cummings, Jeremiah Currier, Yunxing Dai, Cory Decareaux, Thomas Degry, Noah Deutsch, Damien Deville, Arka Dhar, David Dohan, Steve Dowling, Sheila Dunning, Adrien Ecoffet, Atty Eleti, Tyna Eloundou, David Farhi, Liam Fedus, Niko Felix, Simón Posada Fishman, Juston Forte, Isabella Fulford, Leo Gao, Elie Georges, Christian Gibson, Vik Goel, Tarun Gogineni, Gabriel Goh, Rapha Gontijo-Lopes, Jonathan Gordon, Morgan Grafstein, Scott Gray, Ryan Greene, Joshua Gross, Shixiang Shane Gu, Yufei Guo, Chris Hallacy, Jesse Han, Jeff Harris, Yuchen He, Mike Heaton, Johannes Heidecke, Chris Hesse, Alan Hickey, Wade Hickey, Peter Hoeschele, Brandon Houghton, Kenny Hsu, Shengli Hu, Xin Hu, Joost Huizinga, Shantanu Jain, Shawn Jain, Joanne Jang, Angela Jiang, Roger Jiang, Haozhun Jin, Denny Jin, Shino Jomoto, Billie Jonn, Heewoo Jun, Tomer Kaftan, Łukasz Kaiser, Ali Kamali, Ingmar Kanitscheider, Nitish Shirish Keskar, Tabarak Khan, Logan Kilpatrick, Jong Wook Kim, Christina Kim, Yongjik Kim, Hendrik Kirchner, Jamie Kiros,

Matt Knight, Daniel Kokotajlo, Łukasz Kondraciuk, Andrew Kondrich, Aris Konstantinidis, Kyle Kosic, Gretchen Krueger, Vishal Kuo, Michael Lampe, Ikai Lan, Teddy Lee, Jan Leike, Jade Leung, Daniel Levy, Chak Ming Li, Rachel Lim, Molly Lin, Stephanie Lin, Mateusz Litwin, Theresa Lopez, Ryan Lowe, Patricia Lue, Anna Makanju, Kim Malfacini, Sam Manning, Todor Markov, Yaniv Markovski, Bianca Martin, Katie Mayer, Andrew Mayne, Bob McGrew, Scott Mayer McKinney, Christine McLeavey, Paul McMillan, Jake McNeil, David Medina, Aalok Mehta, Jacob Menick, Luke Metz, Andrey Mishchenko, Pamela Mishkin, Vinnie Monaco, Evan Morikawa, Daniel Mossing, Tong Mu, Mira Murati, Oleg Murk, David Mély, Ashvin Nair, Reiichiro Nakano, Rajeev Nayak, Arvind Neelakantan, Richard Ngo, Hyeonwoo Noh, Long Ouyang, Cullen O'Keefe, Jakub Pachocki, Alex Paino, Joe Palermo, Ashley Pantuliano, Giambattista Parascandolo, Joel Parish, Emy Parparita, Alex Passos, Mikhail Pavlov, Andrew Peng, Adam Perelman, Filipe de Avila Belbute Peres, Michael Petrov, Henrique Ponde de Oliveira Pinto, Michael, Pokorny, Michelle Pokrass, Vitchyr Pong, Tolly Powell, Alethea Power, Boris Power, Elizabeth Proehl, Raul Puri, Alec Radford, Jack Rae, Aditya Ramesh, Cameron Raymond, Francis Real, Kendra Rimbach, Carl Ross, Bob Rotsted, Henri Roussez, Nick Ryder, Mario Saltarelli, Ted Sanders, Shibani Santurkar, Girish Sastry, Heather Schmidt, David Schnurr, John Schulman, Daniel Selsam, Kyla Sheppard, Toki Sherbakov, Jessica Shieh, Sarah Shoker, Pranav Shyam, Szymon Sidor, Eric Sigler, Maddie Simens, Jordan Sitkin, Katarina Slama, Ian Sohl, Benjamin Sokolowsky, Yang Song, Natalie Staudacher, Felipe Petroski Such, Natalie Summers, Ilya Sutskever, Jie Tang, Nikolas Tezak, Madeleine Thompson, Phil Tillet, Amin Tootoonchian, Elizabeth Tseng, Preston Tuggle, Nick Turley, Jerry Tworek, Juan Felipe Cerón Uribe, Andrea Vallone, Arun Vijayvergiya, Chelsea Voss, Carroll Wainwright, Justin Jay Wang, Alvin Wang, Ben Wang, Jonathan Ward, Jason Wei, C. J. Weinmann, Akila Welihinda, Peter Welinder, Jiavi Weng, Lilian Weng, Matt Wiethoff, Dave Willner, Clemens Winter, Samuel Wolrich, Hannah Wong, Lauren Workman, Sherwin Wu, Jeff Wu, Michael Wu, Kai Xiao, Tao Xu, Sarah Yoo, Kevin Yu, Qiming Yuan, Wojciech Zaremba, Rowan Zellers, Chong Zhang, Marvin Zhang, Shengjia Zhao, Tianhao Zheng, Juntang Zhuang, William Zhuk, and Barret Zoph. 2023. GPT-4 Technical Report. ArXiv:2303.08774 [cs].

- Afshin Oroojlooy and Davood Hajinezhad. 2022. A review of cooperative multi-agent deep reinforcement learning. *Applied Intelligence*, pages 1–46.
- Nadav Oved, Amir Feder, and Roi Reichart. 2020. Predicting in-game actions from interviews of nba players. *Computational Linguistics*, 46(3):667–712.
- Joon Sung Park, Joseph C. O'Brien, Carrie J. Cai, Meredith Ringel Morris, Percy Liang, and Michael S. Bernstein. 2023. Generative agents: Interactive simulacra of human behavior. In *The 36th Annual ACM Symposium on User Interface Software and Technology*, pages 1–22.
- Ori Plonsky, Reut Apel, Eyal Ert, Moshe Tennenholtz, David Bourgin, Joshua C Peterson, Daniel Reichman, Thomas L Griffiths, Stuart J Russell, Evan C Carter, et al. 2019. Predicting human decisions with behavioral theories and machine learning. *arXiv preprint arXiv:1904.06866*.
- Ori Plonsky, Ido Erev, Tamir Hazan, and Moshe Tennenholtz. 2017. Psychological forest: Predicting human behavior. In Proceedings of the Thirty-First AAAI Conference on Artificial Intelligence, February 4-9, 2017, San Francisco, California, USA, pages 656–662. AAAI Press.
- Maya Raifer, Guy Rotman, Reut Apel, Moshe Tennenholtz, and Roi Reichart. 2022. Designing an automatic agent for repeated language– based persuasion games. *Transactions of the Association for Computational Linguistics*, 10:307–324.
- Ariel Rosenfeld and Sarit Kraus. 2018. Predicting human decision-making: From prediction to action. *Synthesis lectures on artificial intelligence and machine learning*, 12(1):1–150.
- Amal Saadallah, Felix Finkeldey, Jens Buß, Katharina Morik, Petra Wiederkehr, and Wolfgang Rhode. 2022. Simulation and sensor data

fusion for machine learning application. Advanced Engineering Informatics, 52:101600.

- Julian Schrittwieser, Ioannis Antonoglou, Thomas Hubert, Karen Simonyan, Laurent Sifre, Simon Schmitt, Arthur Guez, Edward Lockhart, Demis Hassabis, Thore Graepel, Timothy P. Lillicrap, and David Silver. 2020. Mastering atari, go, chess and shogi by planning with a learned model. *Nat.*, 588(7839):604–609.
- Eilam Shapira, Omer Madmon, Roi Reichart, and Moshe Tennenholtz. 2024. Can Large Language Models Replace Economic Choice Prediction Labs? ArXiv:2401.17435 [cs].
- Weiyan Shi, Kun Qian, Xuewei Wang, and Zhou Yu. 2019. How to Build User Simulators to Train RL-based Dialog Systems. In Proceedings of the 2019 Conference on Empirical Methods in Natural Language Processing and the 9th International Joint Conference on Natural Language Processing (EMNLP-IJCNLP), pages 1990–2000, Hong Kong, China. Association for Computational Linguistics.
- David Silver, Thomas Hubert, Julian Schrittwieser, Ioannis Antonoglou, Matthew Lai, Arthur Guez, Marc Lanctot, Laurent Sifre, Dharshan Kumaran, Thore Graepel, et al. 2018. A general reinforcement learning algorithm that masters chess, shogi, and go through self-play. *Science*, 362(6419):1140–1144.
- David Silver, Julian Schrittwieser, Karen Simonyan, Ioannis Antonoglou, Aja Huang, Arthur Guez, Thomas Hubert, Lucas Baker, Matthew Lai, Adrian Bolton, Yutian Chen, Timothy P. Lillicrap, Fan Hui, Laurent Sifre, George van den Driessche, Thore Graepel, and Demis Hassabis. 2017. Mastering the game of go without human knowledge. *Nat.*, 550(7676):354– 359.
- Chenhao Tan, Vlad Niculae, Cristian Danescu-Niculescu-Mizil, and Lillian Lee. 2016. Winning arguments: Interaction dynamics and persuasion strategies in good-faith online discussions. In *Proceedings of the 25th international conference on world wide web*, pages 613–624.
- Amir Taubenfeld, Yaniv Dover, Reichart Roi, and Ariel Goldstein. 2024. Systematic biases in Ilm simulations of debates. *arXiv preprint arXiv:2402.04049*.

- Gerald Tesauro. 1991. Practical issues in temporal difference learning. Advances in neural information processing systems, 4.
- Juliano Vacaro, Guilherme Marques, Bruna Oliveira, Gabriel Paz, Thomas Paula, Wagston Staehler, and David Murphy. 2019. Sim-to-real in reinforcement learning for everyone. In 2019 Latin American Robotics Symposium (LARS), 2019 Brazilian Symposium on Robotics (SBR) and 2019 Workshop on Robotics in Education (WRE), pages 305–310. IEEE.
- Ashish Vaswani, Noam Shazeer, Niki Parmar, Jakob Uszkoreit, Llion Jones, Aidan N Gomez, Lukasz Kaiser, and Illia Polosukhin. 2017. Attention is all you need. In Proceedings of the 31st International Conference on Neural Information Processing Systems.
- Xuewei Wang, Weiyan Shi, Richard Kim, Yoojung Oh, Sijia Yang, Jingwen Zhang, and Zhou Yu. 2019. Persuasion for Good: Towards a Personalized Persuasive Dialogue System for Social Good. In Proceedings of the 57th Annual Meeting of the Association for Computational Linguistics, pages 5635–5649, Florence, Italy. Association for Computational Linguistics.
- Zhiheng Xi, Wenxiang Chen, Xin Guo, Wei He, Yiwen Ding, Boyang Hong, Ming Zhang, Junzhe Wang, Senjie Jin, Enyu Zhou, et al. 2023. The rise and potential of large language model based agents: A survey. arXiv preprint arXiv:2309.07864.
- Diyi Yang, Jiaao Chen, Zichao Yang, Dan Jurafsky, and Eduard Hovy. 2019a. Let's make your request more persuasive: Modeling persuasive strategies via semi-supervised neural nets on crowdfunding platforms. In *Proceedings of the* 2019 Conference of the North American Chapter of the Association for Computational Linguistics: Human Language Technologies, Volume 1 (Long and Short Papers), pages 3620– 3630.
- Ze Yang, Pengfei Wang, Lei Zhang, Linjun Shou, and Wenwen Xu. 2019b. A recurrent attention network for judgment prediction. In *International Conference on Artificial Neural Networks*, pages 253–266. Springer.

- Xiangyu Yue, Bichen Wu, Sanjit A Seshia, Kurt Keutzer, and Alberto L Sangiovanni-Vincentelli. 2018. A lidar point cloud generator: from a virtual world to autonomous driving. In Proceedings of the 2018 ACM on International Conference on Multimedia Retrieval, pages 458–464.
- Shuo Zhang and Krisztian Balog. 2020. Evaluating Conversational Recommender Systems via User Simulation. In Proceedings of the 26th ACM SIGKDD International Conference on Knowledge Discovery & Data Mining, pages 1512–1520, Virtual Event CA USA. ACM.
- Haoxi Zhong, Zhipeng Guo, Cunchao Tu, Chaojun Xiao, Zhiyuan Liu, and Maosong Sun. 2018. Legal judgment prediction via topological learning. In *Proceedings of the 2018 Conference on Empirical Methods in Natural Language Processing*, pages 3540–3549.

A Example Review

Figure 7 presents an example review from our dataset.

B Game Strategies

In this appendix, we present the expert strategies of groups E_A (in Figure 8) and E_B (in Figure 9) of our game. The formal mathematical notations of the tree node conditions are provided in Table 1 in the main paper.

C Data Collection

C.1 Instructions

The following text contains the instructions given to players in the app stores.

Are you the vacation planner at your house? Think you always know how to choose the best hotel? Start to plan your 10-days trip with our travel agents. Just remember - they don't always want the best for you, and might have their own strategy to make you book the hotel they try to promote!

Travel or Trouble is a strategy game in which you will try to outsmart our traveling agents and plan the perfect vacation for you. Each game consists of 10 rounds, in each round, one of our traveling agents will in-

Each gaine consists or for founds, in cash found, one of our favoring agoins will here to choose: either book the hotel or stay home.

Only true vacation masters can identify a good hotel based upon one review... are you up to the challenge??? As in life, each vacation can turn out to be a great success or a huge disappointment.

As in fire, each vacation can turn out to be a great success or a huge disappointment. Once you made your choice, you will see the results for the vacation in question: was it good or bad?

Based upon the hotel's average rating (to which only the expert is exposed, and is based on multiple reviews for each hotel), a lottery will determine the outcome of the vacation. Collect points either by choosing a hotel that turned good or by avoiding bad ones.

Remember - the travel agent is rewarded each time you choose a hotel, regardless of the outcome!

At each game, you will meet a different agent, with a different skill of persuasion. Try to discover each of our agents' strategies to persuade you, and take the right decision every round.

Advance through the world of traveling by earning achievements on your way to becoming the true vacation master.

C.2 Information about the human players

As discussed in §3 of the main paper, the app has been available on Google Play and Apple App Store for several months. To attract participants, we also published the app on social media. To increase participation and game completion (playing until defeating all six experts), in some publications we offered participation in a \$100 lottery for players who completed the game. In addition, we offered students in an academic course to play the game and complete it in exchange for 0.5 points in the course grade.

D The Input of the Models

All the models in our experiments utilize the same feature representation. Particularly, each DM-bot interaction round is represented using features relating to both the hotel review shared with the DM, and the strategic situation under which the decision was made. Table 4 illustrates the set of binary Engineered Features (EFs), a subset of the feature set originally proposed by Apel et al. (2022) under the name Hand Crafted Features (HCF),¹³ that are used to represent a review. In addition, the table also presents the features we use in order to represent the strategic context of the decision.

E Hyper-parameter Tuning

Model Architecture Selection To identify the most suitable model architecture, we partitioned the DM group that interacts with experts from E_A into two separate groups. Specifically, we randomly selected 80% of the DMs to serve as the training group and the remaining 20% as the validation group. During the training process, we exclusively utilized the interactions between the training group and the first four of the six agents from E_A as the training data. All the interactions of the validation group DMs, as well as the interactions between the training group DMs and the last two experts from E_A , were employed to assess the model's performance during validation.

To select the hyper-parameters for LSTM (the selected hyper-parameter is underlined) and LSTM+S (the selected hyper-parameter is colored), we performed a grid search on the following collection of parameters: hidden size \in [32, 64, 128], learning rate \in [1 e^{-4} , 4 e^{-4} , 1 e^{-3}], and number of layers \in [2, 4, 6] $S_r \in$ [0, 0.5, 1, 2, 4, 10].

To select the hyper-parameters for Transformer (the selected hyper-parameter is underlined) and Transformer+S (the selected hyper-parameter is colored), we performed a grid search on the following collection of parameters: hidden size \in [32, <u>64</u>, 128], learning rate \in [$1e^{-5}$, $4e^{-5}$, $1e^{-4}$, $1e^{-3}$], number of layers \in [2, 4], number of heads \in [2, 4], and $S_r \in$ [0, 0.5, 1, 2, 4, 10].

We select the run that achieves the best results while using $S_e = 0$ to be the no-simulation version of a given model.

In all of our experiments we used integer seed values $1 \leq seed \leq 15$ to reduce noise in architecture selection. We reported the average prediction obtained for the sample for the seeds values.

Simulation Parameters We adjust the hyperparameters of the simulation model after selecting the appropriate architecture parameters. We tested the (0, 0.005, 0.1, 0.02) values of the η DM improvement parameter, where 0 indicates no improvement over time. To avoid an infinite game, we set a cap of 100 games per expert. We tested all possible combinations of w_1 , w_2 , and w_3 taken from the set (0, 1) to determine the nature vector. To ensure the temperament vector remains normalized, we calculated its components as $(p_1, p_2, p_3) = \left(\frac{w_1}{\sum_{i=1}^3 w_i}, \frac{w_2}{\sum_{i=1}^3 w_i}, \frac{w_3}{\sum_{i=1}^3 w_i}\right)$. Finally, we assessed the effect of human score estimation noise by varying ϵ , the standard deviation of the normal distribution we used to generate noise, with the values (0.2, 0.3, 0.4).

Based on our experimental results, the best simulation hyper-parameters were found to be $\eta = 0.01$, $(p_1, p_2, p_3) = (\frac{1}{3}, \frac{1}{3}, \frac{1}{3})$, and $\epsilon = 0.3$. We employ these values in our subsequent analysis, as presented in the following section.

F Full results for all models, baselines, and hard-examples sets

Table 5 presents the accuracy percentage of each of the models, with and without data simulation. Since many examples are either very easy or hard to predict, we focused on the hard examples, as described in § 7.

¹³As we noted at § 6.1, the reason we called the features EFs, while in Apel's work they are called HCFs, is that Apel et al. (2022) tagged these features manually, while we labeled them using an LLM.

Features of the	review	
Category	Feature Description	
Positive Topics	Does the positive part of the reviews provide info. about t ?	$t \in \{$ Facilities, Price, Design, Location, Room, Staff, View, Transportation, Sanitary Facilities
Positive Part Properties	Is the positive part empty? Is there a positive summary sentence? Number of characters in range r ? Word from group $#g^a$ in review?	$r \in \{[0,99], [100,199], [200,\infty)\}$ $g \in [1,2,3]$
Negative Topics	Does the negative part of the reviews provide info. about t ?	$t \in \{$ Price, Staff, Sanitary Facilities, Room, Food, Location, Facilities, Air $\}$
Negative Part Properties	Is the negative part empty? Is there a negative summary sentence? Number of characters in range r ? Word from group number g^a in review?	$r \in \{[0,99], [100,199], [200,\infty)\}$ $g \in [1,2,3]$
Overall Review Properties	Is the ratio between the length of the positive part and the negative part ^b in the range r?	$r \in \{[0, 0.7], (0.7, 4), [4, \infty)\}$
Features of the	situation	
Category	Feature Description	
Strategies Features	Is the previous player action <i>a</i> ? Is the previous hotel quality <i>q</i> ? # of points DM's earned so far. # of rounds DM's played so far. Points <i>b</i> than rounds played?	$a \in \{\text{go, not go}\}$ $q \in \{\text{good, not good}\}$ $b \in \{\text{bigger, not bigger}\}$
Reaction time ^c	DM Reaction time in range <i>r</i> seconds?	$r \in \{[0, 0.5), [0.5, 1), [1, 2), \\ [2, 3), [3, 4), [4, 6.5), \\ [6.5, 12), [12, 20), [20, \infty)\}$

Table 4: The text-based and strategic features utilized in our work. All features are binary except for the two counting features (denoted with #).

^a As described by Apel et al. (2020).
^b In terms of the number of characters.
^c Note that the value of this group of features will be 0 for a simulated DM.

\ Hard to	LSTM	LSTM+S	Transformer	Transformer+S	XGB	XGB+S	Majority	All Samples
Accuracy of \								
LSTM	[52.9, 54.3]%	[53.4, 54.3]%	[57.9, 59.2]%	[55.0, 56.4]%	[60.5, 61.5]%	[63.0, 63.8]%	[66.8, 67.4]%	[82.5, 82.7]%
LSTM+S	[60.1, 61.5]%	[57.4, 58.8]%	[62.3, 63.4]%	[60.9, 62.0]%	[63.7, 64.9]%	[66.9, 67.6]%	[67.3, 68.2]%	[83.5, 83.7]%
Transformer	[53.0, 54.7]%	[52.8, 53.7]%	[55.7, 57.3]%	[53.1, 54.3]%	[58.5, 59.8]%	[62.0, 63.0]%	[66.0, 66.9]%	[82.1, 82.4]%
Transformer+S	[58.9, 60.2]%	[57.2, 58.0]%	[60.8, 61.8]%	[57.7, 58.9]%	[62.5, 63.9]%	[65.8, 66.5]%	[65.6, 66.7]%	[83.3, 83.5]%
XGB	54.8%	52.7%	55.5%	53.4%	54.5%	60.5%	66.1%	81.8%
XGB+S	56.5%	55.4%	57.0%	55.0%	55.4%	61.6%	66.0%	82.0%
Majority	56.1%	54.8%	56.4%	56.2%	55.7%	60.7%	50.5%	77.4%
# Samples	2350 (15.0%)	3743 (24.0%)	3273 (20.9%)	3177 (20.3%)	2703 (17.3%)	5187 (33.2%)	2709 (17.3%)	15625

Table 5: Performance of models (in rows), with and without simulation, for sets of examples that are challenging for different models (in columns). 95% confidence intervals are presented. The results demonstrate that training on simulated data improves the accuracy of the models for each subset of challenging examples.

Positive: The breakfast was good, however there were no hot meals (omelet or bacon or sausages) because of Covid. For the rest, it was rich enough and tasteful. The bread variety was high and the coffee was good enough. **Negative**: The room was not very clean, and there was not enough toilet paper and no free parking, although there is a cooperation with the parking nearby, we would like to get a kind of promotional price as customers of the hotel.



Figure 7: A sample review from our hotel review dataset.

