Automated Scientific Discovery: From Equation Discovery to Autonomous Discovery Systems

Stefan Kramer¹ Mattia Cerrato¹ Sašo Džeroski² Ross D. King^{3,4}

¹Johannes Gutenberg University ²Jožef Stefan Institute ³Chalmers University ⁴University of Cambridge Mainz, Germany Ljubljana, Slovenia Gothenburg, Sweden Cambridge, UK

{kramerst, cerrato}@uni-mainz.de Saso.Dzeroski@ijs.si rk663@cam.ac.uk

Abstract

The paper surveys automated scientific discovery, from equation discovery and symbolic regression to autonomous discovery systems and agents. It discusses the individual approaches from a "big picture" perspective and in context, but also discusses open issues and recent topics like the various roles of deep neural networks in this area, aiding in the discovery of human-interpretable knowledge. Further, we will present closed-loop scientific discovery systems, starting with the pioneering work on the Adam system up to current efforts in fields from material science to astronomy. Finally, we will elaborate on autonomy from a machine learning perspective, but also in analogy to the autonomy levels in autonomous driving. The maximal level, level five, is defined to require no human intervention at all in the production of scientific knowledge. Achieving this is one step towards solving the Nobel Turing Grand Challenge to develop AI Scientists: AI systems capable of making Nobel-quality scientific discoveries highly autonomously at a level comparable, and possibly superior, to the best human scientists by 2050.

1 Introduction and Scope

The automated discovery of scientific knowledge has always been on the agenda of artificial intelligence research, and prominently so since the end of the 1970s [Langley, 1977; Langley *et al.*, 1987]. Scientific knowledge takes many forms: In many cases, the scientific process begins with collecting and classifying objects, and creating taxonomies of classes of objects. The more a scientific discipline advances, the more it tends to strive to describe the phenomena quantitatively, for better explanation and prediction. By far the most commonly used representation for describing systems of interest is in the form of mathematical equations, in particular differential equations. Thus, the automated discovery of equations from data has been established as a family of methods within and partly outside artificial intelligence: it runs under the heading of *equation discovery* [Langley, 1977; Džeroski, & Todorovski, 1993] as well as *symbolic regression* [Koza, 1994].

The goal in many application domains of equation discovery and symbolic regression is to learn a *human-understandable model* of the *system dynamics* in the form of (mostly ordinary) differential equations.¹ The underlying data are most frequently temporal. One important aspect of scientific discovery is that the resulting models need to be in principle interpretable.² If a model cannot be communicated to a community of researchers, it hardly qualifies as scientific, as communication is an indispensable part of the scientific endeavor. Thus, the goal is *not optimization* (e.g., of properties in material science or drug development), but to develop *understanding*.

An important part of the literature on automated scientific discovery [Langley *et al.*, 1987; Li *et al.*, 2021] discusses the topic from a cognitive science point of view (what are or could be the reasoning processes leading to certain discoveries?) and thus also a historical reconstruction of the processes. This is relevant, because today's AIs for scientific discovery also have to start from the same principles to enable discoveries in completely new application domains. While this can be viewed on the symbolic level only, many of today's approaches also consider the subsymbolic level to aid the process: neural networks of various sorts can play a vital role in guiding the search, providing valuable information to the discovery agent, or turning low-level sensory information into high-level information that can be used for symbolic reasoning.

Finally, the question of *autonomy* of the discovery agents arises. While early systems assumed a table of input data is given by a human user, approaches with more autonomy on

¹ In some application domains, e.g., in parts of systems biology, the great number of entities resp. quantities (and thus also constants to be fitted) prevents the modeling by equations. Here, one has to resort to formalisms like Boolean networks [Pušnik *et al.*, 2022].

² Thus, we are aiming to discover the most prevalent form of knowledge in the natural and life sciences, systems of equations, and are, for the exposition of this paper, not interested in classification or regression models, models for structured prediction, or generative models applied in these fields.

Moon	Distance	Period	Term1	Term2	Term3	
vioon	(D)	(P)	(D/P)	(D ² /P)	(D ³ /P ²)	(+)
A	5.67	1.769	3.203	18.153	58.15	
В	8.67	3.571	2.427	21.036	51.06	X (+)
С	14.00	7.155	1.957	27.395	53.61	K
D	24.67	16.689	1.478	36.459	53.89	4.771 X
			(a)			Q
$F \rightarrow$	$ \begin{array}{cccccccccccccccccccccccccccccccccccc$			$E \to E + V [p] \mid V [1-p]$ $V \to x [q] \mid y [1-q],$		3.714 w
$T \rightarrow$	const[:0:2]	$5:70] \mid V$	(E)			
	(b)			(c)		(d)

Fig. 1: (a) BACON [Langley, 1977; Langley et al., 1987] (b) Example of context-free grammar guiding the search for equations in the Lagrange system [Todorovski & Džeroski, 1997] (c) A probabilistic context-free grammar as used in ProGED [Brence et al., 2021] (d) Symbolic regression [Schmidt & Lipson, 2009]

the side of the discovery agent are becoming more common. The approach became prominent with the development of the first robot scientist world-wide, *Adam* [King *et al.*, 2009], that automated cycles of hypothesis generation and testing in the field of functional genomics. Meanwhile, the third generation of robot scientists is being developed. The degrees of autonomy of a discovery agent may range from completely passive, i.e., *supervised learning*, via *active learning* [Cohn *et al.*, 1996] to *reinforcement learning* [Sutton & Barto, 2018].

The remainder of the paper is organized as follows: In Section 2, we will review equation discovery and symbolic regression from the beginnings to the current state of the art, with a list of open problems. In Section 3, we discuss the representations used in current scientific discovery and, in particular, how neural networks can be employed to aid the discovery process. The topic of Section 4 is closed-loop scientific discovery, with recent progress in the field. Section 5 discusses different levels of autonomy with an outlook on possible future directions, before we conclude in Section 6.

2 From BACON to Modern Equation Discovery and Symbolic Regression

The first system for the discovery of equations based on data was BACON by Pat Langley [Langley, 1977]. The first version of BACON was developed into a series of following systems, BACON.2 to BACON.5, with increasingly complex functionality [Langley *et al.*, 1987]. The basic philosophy behind the book by Langley *et al.* was that *scientific discovery*, even in its most intricate ways, is essentially *problem solving*. This even applies to the search for new problems, new representations, and new measurement devices. In the case of the BACON systems, the idea was applied to the discovery of equations.

BACON.1 to BACON.5 were implemented on the basis of PRISM, a system for the representation and inference of production rules. The BACON systems relied on the observation of the correlation of *pairs of variables*, when everything else is being held constant (ceteris paribus). This is a strong assumption, as it will in many cases not be possible to control all other variables in an experiment. Also, interestingly, BA-CON has a flavor of active learning, since users are requested to record data, if they are not available yet. One interesting feature of BACON is the construction of new terms, e.g., ratios or products of existing terms, by production rules. In this way, it takes advantage of the structure of the search space, which is rarely ever attempted in current systems. Noise handling is achieved by some tolerance parameter, which establishes that a value of a variable (constructed or initially given) is constant, even though it varies within a certain range. BACON.2 to BACON.5 included advanced features for symmetries, common divisors, and conservation laws, amongst others. Fig. 1 (a) shows the derivation of Kepler's third law $D^{3}P^{2} = k$ by a sequence of newly constructed terms, until a - more or less - constant value is found.

The next generation of equation discovery systems was not restricted to keeping all but a pair of variables fixed, but was able to handle observational data. In addition, it was able to learn models of dynamical systems in the form of ordinary differential equations (ODEs). Lagrange [Džeroski, & Todorovski, 1993] computes all derivatives up to a pre-defined order, then generates products of up to a maximum of variables, before it calculates a simple linear regression to generate a candidate equation. More recently, this approach has been taken up in the SINDY system [Brunton et al. 2016], which applies sparse (instead of simple) linear regression. The successor of Lagrange, named Lagrange [Todorovski & Džeroski, 1997], was a milestone in equation discovery, as it introduced the use of domain knowledge in addition to data: It was the first system to use a context-free grammar (CFG) to guide the search for systems of equations. Grammars are a way for domain experts to use prior knowledge and let prior knowledge guide the search for equations. In this way, Lagramge was able to solve problems that the predecessor Lagrange was not able to solve, for instance, the problem of two poles on a cart. An example CFG for Lagramge is shown in Figure 1(b). Lagramge GSAT [Ganzert et al., 2010] improves Lagramge by a bundle of modifications: First, it uses a search procedure similar to GSAT (random restart hillclimbing) to randomize search. Further, it employs a one-step look-ahead and a momentum to make the search less erratic. Washio & Motoda [1997] further improved the methods by also taking into account units and scale types as constraints. Dimensional units are also considered for use in ProGED [Brence et al., 2021;2023], which is based on the idea of using probabilistic CFGs to represent the search space and sample from it. An example is given in Fig. 1(c), where both the rules and the probabilities associated with the rules (p and q) are shown. These probabilities can be fixed, but can also be learned from corpora of equations [Chaushevska et al., 2022]. Sampling candidate equations from probabilistic CFGs enables easy parallelization: Batches of sampled equations can be distributed to nodes and evaluated in an embarrassingly parallel way.

Symbolic regression, a development parallel to the development of equation discovery, was originally based on genetic programming (GP): The term was introduced by Koza [1994]. Typical systems of symbolic regression work on an operator tree or DAG representation of equations (see Fig. 1 (d)). These trees are modified by a set of possible operations, such as cross-over between subtrees of two trees (equations), mutations, substitutions of variables by constants, or, vice versa, substitutions of constants by variables. Schmidt & Lipson [2009] used symbolic regression to discover natural laws from measured data. Symbolic regression approaches were used early on to discover ODEs [Petrovski and Džeroski 1994] and used ideas from grammar-based genetic programming to consider domain specific knowledge, paving the way for systems that use both data and domain knowledge in equation discovery, such as Lagramge, Lagramge2.0 [Todorovski and Dzeroski 2006], IPM [Bridewell et al. 2008] and Prob-MoT [Cerepnalkoski et al. 2012]. The last three use processbased formalism to represent models and domain knowledge.

The Bayesian machine scientist [Guimerà et al., 2020] establishes the plausibility of models using explicit approximations to the exact marginal posterior over models and establishes its prior expectations about models by learning from a large empirical set of mathematical expressions. The space of equations is explored via Markov Chain Monte Carlo (MCMC), with specific moves for mathematical expression sampling.

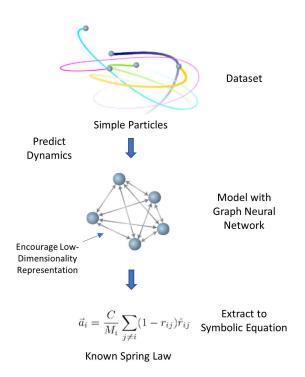


Fig 2: Workflow of [Cranmer et al., 2020]: GNNs as an intermediate representation to support or enable the learning process

Deep Symbolic Regression (DSR) [Petersen *et al.*, 2021] addresses the problem of GP approaches with finding solutions for larger problems. It employs a recurrent neural network to build an equation tree step by step. As the objective function (of fitting a low-error equation) is not differentiable, a reinforcement learning approach is proposed. More specifically, DSR employs a risk-seeking policy gradient, which maximizes the best-case performance, not the average-case performance.

Feynman 2.0 [Udrescu *et al.*, 2020] is a recent symbolic regression approach that aims to improve its predecessor (i) by structuring the search space by building the equation in meaningful increments and (ii) making it more noise-tolerant. The first goal is achieved by graph modularity, i.e. constructing the equations by so-called *graph modules*. It should be noted that, in doing so, it is one of the few approaches that takes advantage of the structure of the search space (instead of just brute-force search, sampling or "blind" randomized traversal). The second goal is achieved by employing an MDL-inspired evaluation function instead of the RMSE. This function is called MEDL in Feynman 2.0. Using MEDL, effective pruning can be developed, because the complexity of the equation can be balanced against its error.

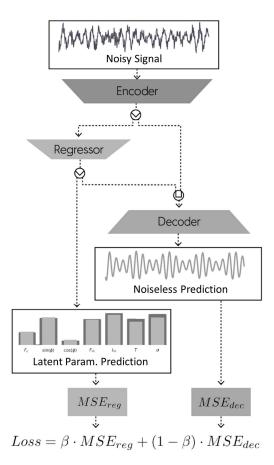


Fig 3: Neural network architecture of model that extracts known and unknown physical parameters from oscillating time series [Garcon et al., 2022]

In many cases, equation discovery and symbolic regression are able to discover relatively complex equations of low error (or zero error, if they rediscover known equations) after some extensive and randomized search through the space of equations. These astounding results raise the question why it is possible to find "the needle in the haystack" after hour-long search with many irrelevant intermediate states. Researchers then frequently recur to the "unreasonable effectiveness of mathematics", which "we neither understand nor deserve" [Wigner, 2012]. One partial, rational explanation may be that the language of mathematics was partly developed for the description of natural phenomena. However, clearly, this is not a given: there may well be natural phenomena with too complex models (that would explain them) to be found or simple fitting models with no clear relation to current theory.

In equation discovery and symbolic regression, a few open problems can be identified:

• It remains hard to exploit structure in the space of equations to guide the search to promising parts of the search space. Opportunities for pruning would also be helpful.

- At least in the case of differential equations, fitting the model is the most expensive part. Ways of stopping the fitting process if it turns out to be unpromising would save a lot of computation time.
- Equations are "brittle": Properties of differential equations can change dramatically with only little syntactic modifications. Minor changes can lead to no solutions, one solution, or many solutions.
- Overfitting avoidance and regularization: The syntactic complexity of an equation does not necessarily correspond to the complexity of the function in the feature space. Meaningful ways to approximate or bound complexity would be helpful.
- Relating discovered equations to existing theory or making the equations consistent with it remains a big challenge. Quite related, it is not clear whether or how "understanding of the physical meaning" of variables can be achieved.

3 Representation and Tricks

The standard representation of data for scientific discovery is tabular data (see, e.g., also the tables in the book by Langley *et al.* [Langley *et al.*, 1987] and Figure 1(a)). However, recent years have seen a surge of papers that use neural networks as an intermediate representation, to aid in the discovery of models.

One notable example is the work of Miles Cranmer and Shirley Ho [Cranmer et al., 2020], who proposed Graph Neural Networks (GNNs) as an intermediate representation. GNNs were used to learn about the interaction of objects, in terms of, for example, forces that act upon each other. Classical examples include *n*-body problems or, more specifically, orbital mechanics, the motion of planets and other bigger objects in our solar system. The nodes in the graph represent the objects, which are annotated by feature vectors representing the properties of the objects. The edges in the graph represent the interaction of the objects and are annotated by the properties of those, partially depending on the properties of the objects. As an example, one may consider the masses of planets as properties of the nodes, and the distance and the gravity between the objects as the properties of the edges. When learning GNNs, typically, so-called node models φ^{v} are updated depending on the edge models φ^{e} of neighboring edges and, alternatingly, the edge models φ^{e} are updated based on the node models φ^n of the nodes the edges are connecting. Update steps are frequently framed as message passing, and pooling functions aggregate the input from multiple edges that are connected to one node. GNNs usually can be trained end-to-end, but are not guaranteed to converge.

In the application domain that was given as an example, orbital mechanics, the input to the system are (x, y, z) coordinates of the Sun, all planets, and all moons with a mass above

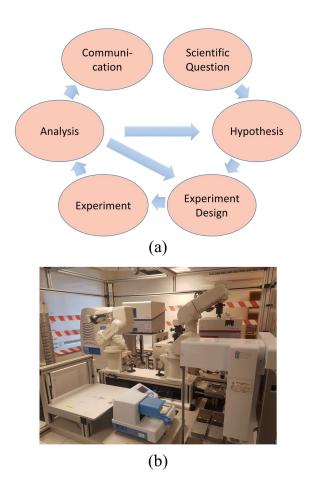


Fig. 4: (a) six steps of the scientific process (b) robot scientist Adam

1018 kg. Data from 1980 to 2013 were used with time intervals of 30 minutes each, with the first 30 years for training and the last 3 years for validation.

Garcon et al. [Garcon et al., 2022] proposed a method to predict known physical parameters and discover new ones from oscillating time series. The method is trained on a large set of synthetic time series. The latent parameters used to generate the monochromatic sine waves are the carrier frequency, F_{c} and phase φ (which is mapped for technical reasons to two separate parameters, $sin(\phi)$ and $cos(\phi)$), in addition to the coherence time τ . The AM and FM sine waves are generated by adding a modulation function to the carrier. The modulation function's latent parameters are the modulation frequency F_m and amplitude I_m . Noise is linearly added to the pure signals by sampling the Gaussian distribution. AM/FM-signals with minimum I_m reduce to decaying monochromatic sine waves and reach 100% modulation with maximum I_m . These latent parameter ranges are wide enough such that they would encompass many foreseeable real-world signals. Figure 3 shows the neural network architecture that is used to predict the latent parameters, with an autoencoder-type subnetwork to support the prediction. The method can be used to discover new parameters (not just predict known ones) and reconstruct equations producing input time series.

The situation is clearly more complex, when the observations are given as videos instead of tabular data. Chen et al. [Chen et al., 2022] presented a solution based on what they call neural state variables. Neural state variables are essentially latent variables. The current state-of-the-approach to computing latent variables would be to define an autoencoder with a bottleneck layer of the right dimension. The dimension should be large enough to still allow faithful reconstruction by the decoder, but small enough for the latent variables to be non-redundant. The goal of the proposed method is to have the number dimensions (i.e., the number of neural state variables) as close as possible to the degrees of freedom of the observations in the videos. In technical terms, the number of dimensions should be close to the so-called *intrinsic dimen*sion ID, which is the minimum number of independent variables needed to fully describe the state of a dynamical system. Various methods from manifold learning, for instance, the one by [Levina & Bickel, 2004], are known to calculate an estimate of the intrinsic dimension efficiently. It would be tempting to calculate the intrinsic dimension by one of these methods for the videos and then use it as the bottleneck size of an autoencoder to come up with the latent variables. However, practically, information becomes blurry at much larger sizes of the bottleneck than ID already. Therefore, Chen et al. take a two-step approach, and define two autoencoders, one regular and one mapping the latent variables of the first to further ID latent variables. These are the neural state variables that can be used for down-stream analysis. The approach has not yet been made explainable for scientific discovery.

Generally speaking, neural networks are used in this domain for

- *making* the data *sparse* in the sense of removing small to negligible interactions [Cranmer *et al.*, 2020],
- a change of representation (e.g., from coordinates to distances depending on some variables [Cranmer et al., 2020]),
- *data augmentation* (to sample arbitrarily large data from the neural network and also smoothen the data in that way [Cranmer *et al.*, 2020; Li et al., 2021]),
- the *prediction of important parameters* to be used in equations directly [Garcon et al., 2022], and
- *extracting latent variables* from low-level input representations (e.g., *neural state variables* from *videos* [Chen et al., 2022]).

4 Closed-Loop Scientific Discovery

One possible, if simplistic, formalization of the scientific process may be expressed as the repetition of six separate steps (Figure 4 (a)): • Formulating a scientific question. That is, describing in formal or informal terms the phenomenon of interest for which our current understanding is unsatisfactory or incomplete;

• Formulating an hypothesis, possibly based on previous work which is deemed relevant or related;

• Design experiment(s) which would be able to support, or disprove, the hypothesis at hand;

• Performing the experiment, which may require specialized tools or the development of new ones;

• Analyzing the experimental result, which may lead to revising the hypothesis or the experimental design if the analysis reveals some flaw;

• Communication of the results.

Discipline	Name	Link	Country
Drug	Eve	https://www.chalmers.se/en/de-	Sweden
Discovery		part-	
		ments/bio/news/Pages/Chalmers-	
		Robot-Scientist-ready-for-drug-	
		discovery.aspx	
Drug	Recursion	https://www.recursion.com/	US
Discovery			
Drug	Lilly Life	https://investor.lilly.com/news-	US
Discovery	Sciences	releases/news-release-details/eli-	
	Studio lab	lilly-and-company-collaboration-	
		strateos-inc-launch-remote	
Chemistry	roboRXN at	https://research.ibm.com/sci-	Switzerland
	IBM	ence/ibm-roborxn	
Chemistry	AI-Chemist	https://academic.oup.com/nsr/ar-	China
		ticle/9/10/nwac190/6694008	
Materials/	Argonne	https://www.anl.gov/autono-	US
Biology	Autono-	mous-discovery/developing-a-	
	mous	selfdriving-laboratory-prototype	
	Discovery		
Materials	Robot	https://www.liverpool.ac.uk/le-	UK
	Chemist	verhulme-research-cen-	
		tre/news/articles/feature-will-we-	
		ever-have-a-robo-chemist/	
Materials	Acceleration	https://acceleration.utoronto.ca/	Canada
	Consortium		
Biopro-	KIWI-lab	https://kiwi-biolab.de	Germany
cessing			
Astronomy	Automated	https://www.ucolick.org/pub-	US
	Planet	lic/telescopes/apf.html	
	Finder		
	(APF)		

Table 1: Ten prominent examples of efforts for closed-loop scientific discovery from seven different countries and across six different disciplines

Arguably the cutting edge of applying AI to science is the integration and automation of these steps for the closed-loop automation of scientific research (aka 'Robot Scientists', 'Self-driving Labs', Autonomous Discovery). Such systems automatically originate hypotheses to explain observations (abduction/induction), devise experiments to test these hypotheses (deduction), physically run the experiments using laboratory robotics, interpret the results to change the probability of hypotheses, and then repeat the cycle. [King *et al.*, 2004; King *et al.*, 2009; Coutant *et al.*, 2019; Williams *et al.*, 2015]. As the experiments are conceived and executed automatically by computer, it is possible to completely capture and digitally curate all aspects of the scientific process, making science more reproducible [King *et al.*, 2009]. Such systems are also more resilient to pandemics: an AI based chemistry robotic system at the University of Liverpool made UK national news in the UK working alone through the pandemic [Burger *et al.* 2021].

While techniques such as BACON or symbolic regression (Section 2) are able to aid scientists in analyzing experimental results, they are not straightforwardly employable for automation of other steps of the scientific process. In machine learning terms, one limitation of these techniques is that these methods rely on the availability of training data provided by human scientists. Nonetheless, techniques such as active learning [Cohn *et al.*, 1996] and reinforcement learning [Sutton & Barto, 2018] may be employed to design algorithmic scientists (often called robot scientists), which are able to perform experiments in the lab, autonomously extract data, and formulate their own theories.

Developing autonomous systems for scientific discovery is enormously challenging on multiple dimensions. Hypothesis formation needs to be supported by a variety of AI and ML methods, from knowledge representation to active learning and reinforcement learning. The creation of a whole new theory, with theoretical terms and new measurement devices, is at least one level of complexity harder and has not been addressed yet at all. In the space of hypothesis formation, the first contribution describing a largely autonomous system which discovered new knowledge is due to Ross D. King and his group [King et al., 2009], who developed the Adam robot scientist (see Figure 4(b)). Adam identified 6 genes encoding orphan enzymes in yeast (Saccharomyces cerevisiae), i.e. enzymes which catalyze reactions occurring in yeast for which the encoding genes were not known at the time. The system was provided with a freezer, liquid handlers, plate readers, robot arms and further actuators, enabling yeast cultivation experiments lasting as long as 5 days. Yeast growth was measured via optical sensors. On the software side, Adam was provided with an extensive Prolog knowledge base describing known facts about yeast metabolism. Hypotheses were formed by abduction, enabled by a combination of bioinformatic software and databases, after which an experiment planning module was responsible for selecting metabolites to be inserted in the yeast's growth medium.

Another successful example of laboratory automation is Eve. Originally developed for high-throughput drug-screening [Sparkes *et al.*, 2010], the system was then instrumental in discovering that several existing drugs could be repurposed to prevent tropical diseases [Williams *et al.*, 2015]. Most prominently, it found that an anti-cancer compound (TNP-470) could be employed against the parasite Plasmodium vivax, whose bite is the most frequent cause of recurring malaria. The system is able to hypothesize and test quantitative structure-activity relationships (QSARs) via a combination of active learning and Gaussian process regression (GPR). GPR is employed to learn a QSAR *f* mapping the characteristics of compounds to a response variable indicating the strength of the biological activity; then, the obtained function *f* is employed as a noisy oracle to select *K* compounds out of a pool of possible candidates. Exploration and exploitation is balanced. This two-step process may be repeated until enough candidates are obtained.

Level	Summary	Narrative	Example
0	No	Traditional human science before	-
	automation	the advent of computers.	
1	Machine	The use of computers to automate	Most current ap-
	assistance	an aspect of science, e.g. analys-	plications of ML.
		ing data.	
2	Partial An important aspect of		AlphaFold 2
	Automation	covery cycle is fully automated.	Realtime weather
			forecasting
3	Conditional Closed-loop automation. The full		See Table 1.
	Automation	cycle of discovery is automated	
		in a restricted domain.	
4	High Closed-loop automation. Multi-		No existing
	Automation	ple scientific domains. Limited	system.
		ability to set its own goals.	
5	Full All aspects of science are auto-		No existing
	Automation	mated and no human intervention	system.
		is required.	

Table 2: Six levels of autonomy in scientific discovery analogously to autonomy levels in autonomous driving

Such systems are increasingly being applied to multiple scientific domains (ranging from quantum mechanics to astronomy, from chemistry to medicine), see Table 1. Most of these systems are designed to automate the optimization of some form of product, e.g. a drug to treat cancer, material for a battery, or a better protein. They are also only able to execute a restricted form of experiment that can be easily automated using laboratory automation. Such constraints on the system simplifies the engineering. The advantage of saving time/money in using such closed-loop automation has been repeatedly demonstrated (e.g., [Williams *et al.*, 2015]), and therefore has already become standard in some industries.

5 Autonomy

With self-driving cars there are is an agreed classification system with six levels of autonomy – ranging from fully manual to fully automated systems. A similar scheme for evaluating autonomy was proposed for AI in science [Kitano, 2021], since this too involves a transfer of responsibility from humans to machines (Table 2). This classification aims to be clear, measurable, achievable, relevant, time-bound, and robust, both in the sense that assigning a level will be easy, and that the classification will prove robust over time and not require us to constantly keep changing it. Participants at the 1st Workshop on the Nobel Turing Challenge, organized by the Alan Turing Institute in 2020, estimated that widespread uptake of Level Two and Level Three systems would happen within 5 years - which is happening. They considered that Level Four systems could become widespread in the next 10 to 15 years, and Level Five in the next 20-30 years.

In games such as chess and go there is a continuum of ability from novices up to Grandmasters. We argue that this is also true in science, from the simple research that can be automated now, through what most human scientists can achieve, up to the ability of a Newton or Einstein. If one accepts this, then just as in chess, it is likely that advances in technology and our understanding of science will drive the development of ever-smarter AI systems for science. The Physics Nobel Frank Wilczek (10 years ago) said that in 100 years' time the best physicist will be a machine. In February 2020 a workshop was held in London to kick-off the Nobel Turing Grand Challenge to develop AI Scientists: AI systems capable of making Nobel-quality scientific discoveries highly autonomously at a level comparable, and possibly superior, to the best human scientists by 2050 [Kitano, 2021].

6 Conclusions

This paper is an attempt at giving a survey of research on automated scientific discovery, from discovering equations to autonomous discovery systems or agents. In doing so, it takes a broad perspective on the topic, which is necessary to understand the individual efforts in context. The article covers the beginnings of the fields to very recent approaches, understanding that we still have a long way of putting everything together to create human-level autonomous scientists. Human-level autonomous scientists should, ultimately, be able to produce whole new theories, along with theoretical terms and measurement devices, which can be communicated to humans and interpreted in the light of other, existing theories. At this point, autonomous discovery systems are focused primarily on "closing the loop" and lab automation, and not so much on generating human-interpretable knowledge, like (differential) equations. Vice versa, computational approaches to scientific discovery, e.g., for equation discovery and symbolic regression, do not have the "embodiment" in autonomous systems in their focus yet. Ultimately, these currently disparate efforts have to grow together. Finally, it should be noted that artificial intelligence has a role also in so far unexplored areas, like the design of experiments, where much of human ingenuity is currently still needed.

7. Acknowledgements

This work was supported by the Wallenberg AI, Autonomous Systems and Software Program (WASP), Berzelius-2021-86,

Data-Driven Life Science (DDLS) - SciLifeLab, and the UK Engineering and Physical Sciences Research Council (EPSRC) grant nos: EP/R022925/2 and EP/W004801/1.

References

- [Brence et al., 2021] Jure Brence, Ljupčo Todorovski, Sašo Džeroski: Probabilistic Grammars for Equation Discovery, Knowledge Based Systems, 224:107077, 2021.
- [Brence *et al.*, 2023] Jure Brence, Ljupčo Todorovski, Sašo Džeroski: Dimensionally consistent equation discovery through probabilistic attribute grammars. *Information Sciences*. 2023.
- [Bellinger et al., 2021] Colin Bellinger et al.: Active Measure Reinforcement Learning for Observation Cost Minimization, in: Proc. of the 34th Canadian Conference on Artificial Intelligence (Canadian AI 2021), 2021.
- [Bridewell *et al.* 2008] Will Bridewell, Pat Langley, Ljupčo Todorovski, Sašo Džeroski. Inductive process modeling. *Machine Learning*, 71: 1-32. 2008.
- [Brunton *et al.* 2016] Discovering governing equations from data by sparse identification of nonlinear dynamical systems, *PNAS*, 113: 3932-3937, 2016.
- [Burger *et al.* 2021] Benjamin Burger *et al.*: A mobile robotic chemist, *Nature* 583, 237–241, 2020.
- [Chaushevska *et al.*, 2022] Marija Chaushevska, Ljupco Todorovski, Jure Brence, Sašo Džeroski. Learning the probabilities in probabilistic context-free grammars for arithmetical expressions from equation corpora, in: *Proc. Slovenian Conference on Artificial Intelligence*, 2022.
- [Chen *et al.*, 2022] Boyuan Chen, Kuang Huang, Sunand Raghupathi, Ishaan Chandratreya, Qiang Du & Hod Lipson: Automated discovery of fundamental variables hidden in experimental data, *Nature Computational Science*, 2:433–442, 2022.
- [Cherepnalkoski et al., 2012] Darko Čerepnalkoski, Katerina Taškova, Ljupčo Todorovski, Nataša Atanasova, Sašo Džeroski, 2012. The influence of parameter fitting methods on model structure selection in automated modeling of aquatic ecosystems. *Ecological Modelling*, 45:136-165
- [Cohn et al., 1996] D. A. Cohn, Z. Ghahramani, M. I. Jordan: Active Learning with Statistical Models, *Journal of Artificial Intelligence Research*, 4, 129-145, 1996.
- [Coulant et al., 2019] Anthony Coutant et al. (2019) Closed-Loop Cycles of Experiment Design, Execution, and Learning Accelerate Systems Biology Model Development in Yeast, Proceedings of the National Academy of Sciences, 116(36):18142-18147.
- [Cranmer et al., 2020] Miles D. Cranmer, Alvaro Sanchez-Gonzalez, Peter W. Battaglia, Rui Xu, Kyle Cranmer, David N. Spergel, Shirley Ho: Discovering Symbolic Models from Deep Learning with Inductive Biases, Advances in Neural Information Processing Systems 33, 2020.

- [De Raedt & Kramer, 2001] Luc De Raedt, Stefan Kramer: The Levelwise Version Space Algorithm and its Application to Molecular Fragment Finding, in: Proc. of the 17th International Joint Conference on Artificial Intelligence (IJCAI 2001), 853-862, 2001.
- [Du et al., 2022] Yuanqi Du, Tianfan Fu, Jimeng Sun, Shengchao Liu: MolGenSurvey: A Systematic Survey in Machine Learning Models for Molecule Design, arXiv preprint, CoRR abs/2203.14500, 2022.
- [Džeroski & Petrovski, 1994] Sašo Džeroski, Igor Petrovski: Discovering dynamics with genetic programming, in: *Proc. Seventh European Conference on Machine Learning*, pages 347-350. Springer, 1994.
- [Džeroski & Todorovski, 1993] Sašo Džeroski, Ljupčo Todorovski: Discovering dynamics, in: Proc. of the Tenth International Conference on Machine Learning, pages 97-103. Morgan Kaufmann, 1993.
- [Ellis et al., 2021] Kevin Ellis, Catherine Wong, Maxwell I. Nye, Mathias Sablé-Meyer, Lucas Morales, Luke B. Hewitt, Luc Cary, Armando Solar-Lezama, Joshua B. Tenenbaum: DreamCoder: bootstrapping inductive program synthesis with wake-sleep library learning, in: Proc. of the 42nd ACM SIGPLAN International Conference on Programming Language Design and Implementation (PLDI 2021), 835-850, 2021.
- [Ganzert et al., 2010] Steven Ganzert, Josef Guttmann, Daniel Steinmann, Stefan Kramer: Equation Discovery for Model Identification in Respiratory Mechanics of the Mechanically Ventilated Human Lung, in: Proc. of the 13th International Conference on Discovery Science (DS 2010), Springer. 296-310.
- [Garcon *et al.*, 2022] Antoine Garcon, Julian Vexler, Dmitry Budker, Stefan Kramer: Deep neural networks to recover unknown physical parameters from oscillating time series, *PLoS ONE*, 17(5): e0268439, 2022.
- [Guimerà et al., 2020] Roger Guimerà, Ignasi Reichardt, Antoni Aguilar-Mogas, Francesco A. Massucci, Manuel Miranda, Jordi Pallarès, Marta Sales-Pardo: A Bayesian machine scientist to aid in the solution of challenging scientific problems, *Science Advances*, 6:eaav6971, 2020.
- [Jumper *et al.*, 2021] John Jumper *et al.*: Highly accurate protein structure prediction with AlphaFold, *Nature*, 596: 583-589, 2021.
- [King et al. 2004]: Ross D. King, Kenneth E. Whelan, Ffion M. Jones, Philip G.K. Reiser, Christopher H. Bryant, Stephen H. Muggleton, Douglas B. Kell, Stephen G. Oliver. Functional genomic hypothesis generation and experimentation by a robot scientist, *Nature* 427, 2004.
- [King et al., 2009] Ross D. King, Jem Rowland, Stephen G. Oliver, Michael Young, Wayne Aubrey, Emma Byrne, Maria Liakata, Magdalena Markham, Pinar Pir, Larisa N. Soldatova, Andrew Sparkes, Kenneth E. Whelan, Amanda Clare (2009) The Automation of Science, Science, 324:5923, 85-89.

- [Kitano, 2021] Hiroaki Kitano: Nobel Turing Challenge: creating the engine for scientific discovery, *npj Systems Biology and Applications*. 7(29), 2021.
- [Köppel et al., 2022] Marius Köppel, Alexander Segner, Martin Wagener, Lukas Pensel, Andreas Karwath, Christian Schmitt & Stefan Kramer: Learning to rank Higgs boson candidates, *Scientific Reports*, 12, 13094, 2022.
- [Koza, 2004] John R. Koza: Genetic programming as a means for programming computers by natural selection, *Stati*stics and Computing, 4:87-112, 1994.
- [Langley, 1977] Pat Langley: BACON: A Production System That Discovers Empirical Laws, in: *Proc. of the 5th International Joint Conference on Artificial Intelligence (IJCAI 1977)*, 344, 1977.
- [Langley et al., 1987] Patrick W. Langley, Herbert A. Simon, Gary Bradshaw, Jan M. Zytkow (1987) Scientific Discovery: Computational Explorations of the Creative Process, MIT Press.
- [Langley, 2021] Pat Langley: Agents of Exploration and Discovery, AI Magazine, 42:4, 72–82, 2022.
- [Lemos et al., 2022] Pablo Lemos, Niall Jeffrey, Miles D. Cranmer, Shirley Ho, Peter W. Battaglia: Rediscovering orbital mechanics with machine learning, arXiv preprint, CoRR abs/2202.02306, 2022.
- [Levina & Bickel, 2004] Elizaveta Levina, Peter J. Bickel: Maximum Likelihood Estimation of Intrinsic Dimension, Advances in Neural Information Processing Systems 17, pp. 777–784, 2004.
- [Li et al., 2021] Zelong Li, Jianchao Ji, Yongfeng Zhang: From Kepler to Newton: Explainable AI for Science, ar-Xiv preprint, <u>https://doi.org/10.48550/arXiv.2111.12210</u>, 2021.
- [Petersen et al., 2021] Brenden K. Petersen, Mikel Landajuela Larma, T. Nathan Mundhenk, Claudio P. Santiago, Soo K. Kim, Joanne T. Kim: Deep Symbolic Regression: Recovering Mathematical Expressions from Data Via Risk-Seeking Policy Gradients, in: Proc. of the 9th International Conference on Learning Representations (ICLR 2021), 2021.
- [Pušnik et al., 2022] Žiga Pušnik, Miha Mraz, Nikolaj Zimic, Miha Moškon: Review and assessment of Boolean approaches for inference of gene regulatory networks, *Heliyon*, 8(8): e10222, 2022.
- [Schmidt & Lipson, 2009] Michael Schmidt, Hod Lipson (2009) Distilling Free-Form Natural Laws from Experimental Data, *Science*, 324:5923, 81-85.
- [Sparkes et al. 2010] Andrew Sparkes, Wayne Aubrey, Emma Byrne, Amanda Clare, Muhammed N. Khan, Maria Liakata, Magdalena Markham, Jem Rowland, Larisa N. Soldatova, Kenneth E Whelan, Michael Young, Ross D. King: Towards Robot Scientists for autonomous scientific discovery, Automated Experimentation, 2:1, 2021.

- [Sutton & Barto, 2018] Richard Sutton, Andrew Barto: Reinforcement Learning: An Introduction, MIT Press, 2018.
- [Todorovski & Džeroski, 1997] Ljupčo Todorovski, Sašo Džeroski: Declarative bias in equation discovery, in: Proc. of the Fourteenth International Conference on Machine Learning, pages 376-384. Morgan Kaufmann, 1997.
- [Todorovski & Džeroski, 2006] Ljupčo Todorovski, Sašo Džeroski: Integrating knowledge-driven and data-driven approaches to modeling. *Ecological Modelling*, 194:3-13, 2006.
- [Udrescu et al., 2020] Silviu-Marian Udrescu, Andrew Tan, Jiahai Feng, Orisvaldo Neto, Tailin Wu, Max Tegmark: AI Feynman 2.0: Pareto-optimal symbolic regression exploiting graph modularity, Advances in Neural Information Processing Systems 33, 2020.
- [Washio & Motoda, 1997] Takashi Washio and Hiroshi Motoda: Discovering Admissible Models of Complex Systems Based on Scale-Types and Identity Constraints, in: *Proc. of the Fifteenth International Joint Conference on Artificial Intelligence (IJCAI 1997)*, 810-819, 1997.
- [Wigner, 2012] Eugene Paul Wigner: *Philosophical Reflections and Syntheses*, 549, Springer Science & Business Media, 2012.
- [Williams et al., 2015] Kevin Williams, Elizabeth Bilsland, Andrew Sparkes, Wayne Aubrey, Michael Young, Larisa N. Soldatova, Kurt De Grave, Jan Ramon, Michaela de Clare, Worachart Sirawaraporn, Stephen G. Oliver, Ross D. King: Cheaper faster drug development validated by the repositioning of drugs against neglected tropical diseases, *Journal of the Royal Society Interface*, 12(104):20141289, 2015.