# Experimental data about the evacuation of preschool children from nursery schools - Part I: Pre-movement behaviour

Hana Najmanová<sup>a,b</sup>, Enrico Ronchi<sup>c</sup>

<sup>a</sup>Czech Technical University in Prague, Faculty of Civil Engineering, Thakurova 7, 166 29 Prague, Czechia <sup>b</sup>Czech Technical University in Prague, University Centre for Energy Efficient Buildings, Třinecká 1024, 273 43 Buštěhrad, Czechia

<sup>c</sup>Lund University, Department of Fire Safety Engineering, John Ericssons väg 1, 22363, Lund, Sweden

# Abstract

This article presents experimental data sets and information about the pre-movement behaviour and specific evacuation conditions observed in 15 evacuation drills in 10 nursery schools in the Czech Republic involving 970 children (3—7 years of age) and 87 staff members. Based on the analysis of video recordings, over 1800 data points describing pre-movement times, the interpretation of warning signals, the reactions and activities of staff members and children, levels of physical assistance provided to the children, and exiting strategies were gathered, interpreted, and compared to key literature findings. Our observations showed that pre-movement times measured during the drills ranged from 3 to 59 s, depending on experimental conditions, and physical help was provided to 25% of the participating children. The pre-movement behaviour of the participants was strongly influenced by the instructions provided to children as well as the daily routines, rules, and educational practices employed in the nursery schools. In addition, the principles of the affiliation model and role-rule model were identified as applicable to preschool children. To enable engineering applications (e.g., in evacuation modeling studies), findings are presented together with a set of nine behavioural statements regarding the pre-movement behaviour of preschool children.

*Keywords:* Fire safety, Evacuation, Preschool children, Human behaviour, Pre-movement, Experimental drill

### Highlights .

- New experimental data sets on pre-movement behaviour of children (3–7 years of age).
- 15 evacuation drills involving 970 children and 87 staff in 10 nursery schools.
- Data include pre-movement times and behaviour, assistance required, exiting strategies.
- Nine new behavioural statements for engineering applications are presented.

<sup>\*</sup>Corresponding author. Tel. +420224357151, email: hana.najmanova@cvut.cz

*Email addresses:* hana.najmanova@cvut.cz (Hana Najmanová), enrico.ronchi@brand.lth.se (Enrico Ronchi) This is a preprint version of the article accepted to Fire Safety Journal with DOI 10.1016/j.firesaf.2023.103798

#### 1. Introduction

In evacuation design, the needs of population groups who may not be able to perform self-rescue activities must be carefully evaluated. Commonly referred to as "vulnerable" or "at risk" populations, such individuals may have various levels of self-rescue capability and may be dependent on the assistance provided by others [1, 2, 3]. Young children fall into this category, because their abilities for assessing emergency situations and self-rescue are limited when compared to adults [4]. During the early childhood period, children grow and progress at a rapid pace in all areas of development, including physical, motor, cognitive, social, and emotional [5]. As they age, children progressively acquire the ability to think, speak, learn, and reason. Attainments in cognition, emotions, and behaviours progress rapidly throughout the preschool years, and children, gaining new skills and experiences, grow in both intellectual and emotional ways. However, preschool children do not fully understand concrete logic and may be unable to manipulate information, which leads to limited thinking in very concrete terms [4, 6, 7, 8]. In general, the levels of cognitive development in preschool children differ from those of adults and older children [4]. Although a large corpus of research has been devoted to investigating the issue of fire evacuation for various occupancy, environmental, and emergency conditions (for example, [9, 10, 11, 12, 13]), little research to date has investigated the evacuation behavioural and movement characteristics of children under six years of age [14, 15, 16, 17, 18, 19, 20, 21, 22, 23, 24, 25, 26, 27]. In recent years, this matter has attracted much attention from researchers in both fire safety science and pedestrian and evacuation dynamics [28, 29, 30, 31, 32, 33, 34, 35]; nevertheless, the evacuation database in this field remains limited [36].

This article reports on a study that explored the evacuation process of children three–seven years of age accommodated in early childhood educational centres (referred to hereafter as "nursery schools"). The study focused on obtaining new experimental data sets and providing information regarding 15 evacuation drills (970 children and 87 staff members in ten participating nursery schools in the Czech Republic). Due to the large scope of research and the substantial amount of data collected, the findings of this study are presented in two separate publications that follow the general engineering timeline of fire evacuation from buildings [37, 38]: the pre-movement phase (this paper) and movement phase (there is a paper part II associated with this work) of the evacuation process. This paper delves into the results regarding the premovement evacuation behaviour of children and staff members involved. The variables of interest include pre-movement times, interpretations of the warning signals, reactions and activities of staff members and children, levels of physical assistance provided to the children, and exiting strategies. For a look into the experimental findings describing children's movement characteristics and the movement behaviour arising from this study, the interested reader is referred to the associated paper part II.

Even though only a few research studies have surveyed the issue of pre-movement behaviour of preschool children [39], key findings regarding the behavioural aspects of preschool children during the pre-movement evacuation phase can be summarized as follows:

 Preschool children do not react independently to warning signals and pre-movement times are strongly influenced by the individual decisions and reactions of responsible staff members [15, 18, 21, 22, 40, 26, 28, 31].

- The actions of staff members during pre-movement phase are dependent on the age of children [26, 28]. Therefore, longer pre-movement times can be assumed for classes with younger children than for classes with older children [28, 29].
- 3. The evacuation behaviour of both children and staff members reflects the daily routines and rules in the different educational centres; children tend to follow a sequence of memorized daily activities (e.g., changing shoes, getting dressed, standing in front of the door waiting for the signal from staff members to go [14, 18, 26, 28]).
- Preschool children tend to use familiar exits; however, the final exit choice is usually made by staff members [18, 26, 31].

This study presents new experimental data sets, which enable appropriate future engineering applications (notably, evacuation modeling). A detailed background on the research methods and a comprehensive interpretation of the results is presented here together with a set of nine behavioural statements on the pre-movement behaviour of preschool children. Following the general concept of behavioural statements [41, 42], the presented behavioural statements aim to be of use when the pre-movement evacuation processes of preschool children need to be understood, quantified, and directly incorporated into life safety analyses (e.g., in evacuation modeling studies). The behavioural statements may also be used during the process of selecting evacuation scenarios and as a background for conducting sensitivity analysis when the assessment parameters are varied and their impacts are evaluated. For a better understanding of the evacuation processes for preschool children, this study investigates novel aspects describing exiting strategies and the types of supervision responsible adults provide to children during the pre-movement phase of the evacuation processes. Overall, this paper aims to promote an awareness of the specificity of the pre-movement evacuation of preschool children to fire engineers and provides data sets suitable for inclusion in fire safety and evacuation analyses.

## 2. Research methods

The data presented in this study were collected during 15 evacuation drills carried out in 10 participating nursery schools in the Czech Republic (May and June 2019). To better analyze the behaviour of children in emergency scenarios, observing evacuation drills in nursery schools were selected as a suitable data collection method for our purposes [43, 44]. Observation in the children's own environment was preferred to artificial or virtual setups in order to provide an acceptable balance between (semi-)naturalistic conditions, experimental control, repeatability, and the emotional and mental comfort of the participating children. In addition, large variability in participating nursery schools and children (see Section 2.1 for details) was considered to address the diversity of the population studied and to provide a global understanding of the evacuation of preschool children.

### 2.1. Participants and ethical considerations

The 10 participating nursery schools varied in terms of their building design, capacity, experience with regular evacuation drills, and evacuation procedures. Hence, the boundary conditions of the evacuation drills differed considerably. An overview of the participating nursery schools is presented in Table 1. To ensure the privacy of the participating subjects, any information which could enable identification of participants is not presented, and the nursery schools are labeled with letters. As seen from Table 1, the overall capacity of the participating nursery schools varied from one class nursery schools to schools accommodating more than a hundred children; however, four class nursery schools were the most frequent type of schools in our study. Seven participating nursery schools (70%) had some experience with an evacuation drill during the past five years: four nursery schools performed evacuation drills on a regular basis (annually or bi-annually), three nursery schools had only little drill experience (one evacuation drill in the last five years period) that was not positive, resulting in the decision not to conduct regular evacuation drills. The participating nursery schools differed in types of employed warning signals used and their distribution in buildings. In Table 1, "voice command" (VC); "manual sound signal" such as whistles or banging on gongs or pots (MSS); and "alarm" including siren and smoke detector signals (A) are identified.

School	Evacuation drills				Occupancy			
label	Prior experience	Serial No. of drill	Evacuation type <sup>1)</sup>	Warning signal	Classes	Children	Staff	
А	Yes (annually)	1	Announced	MSS	4	74	5	
В	Yes (once in the last 5 years)	1	Unannounced	VC + MSS	11	207	21	
С	Yes (bi-annually)	1	Semi-announced	VC + MSS	4	75	5	
D	Ver (hi energiller)	1	Announced	VC + MSS	4	63	4	
D	Yes (bi-annually)	2	Semi-announced	VC + MSS	4	61	4	
Е	Yes (once in the last 5 years)	1	Unannounced	VC	6	100	9	
	1	Announced	VC	1	20	2		
F	No	2	Announced	VC	1	23	2	
C	Yes (once in the	1	Announced	VC + MSS	3	52	4	
G	last 5 years)	2	Semi-announced	VC + MSS	3	50	3	
<b>T</b> T	N -	1	Announced	А	4	61	4	
Н	No	2	Unannounced	VC + MSS	2	24	3	
I	No	1	Announced	А	1	12	3	
1		2	Semi-announced	А	1	12	3	
J	Yes (annually)	1	Announced	А	8	136	16	
Total			·		57	970	87	

<sup>1)</sup> See Section 2.2 for details

MSS = manual sound signal, VC = voice command, A = alarm

Table 1: Overview of the participating nursery schools.

Children in the participating nursery schools attended both homogeneous and heterogeneous types of classes. For further analysis, different age groups were identified: Junior (3–4 years), Senior (5– 6 years), Senior+ (6–7 years), and Mixed children (3–6 years). Due to ethical considerations, the ages of participating children were not registered individually; only an age range related to the whole class

Age group [years]	Label in this study	Number of classes	Number of children
3-4	Junior	17	265
5-6	Senior	15	295
6-7	Senior+	1	22
3-6	Mixed	24	389
	Total	57	970

provided by the director of the participating nursery school was reported to researchers. An age-related overview of the participating children is given in Table 2. To ensure the fundamental ethical principles for

Table 2: Age-related overview of the participating children.

research involving human subjects [45], special attention was paid to appropriate ethical considerations as well as to the protection and respect given to the research participants. The research project was approved by the Czech Technical University in Prague's ethical review board. Informed consent was signed by nursery school directors in the planning phase of the study. In this phase, communication was also established with parents of children. Due to the large number of children involved, parental permission was obtained as opt-out consent, i.e., in a passive approval. Based on the information provided on the forthcoming evacuation drills and video recordings, parents had the opportunity to withdraw the participation in the study by contacting the school director or the authorised nursery school staff member. Staff members signed consent to use the data before (in the case of announced and semi-announced evacuation drills) or immediately after the experiment if the evacuation drill was not announced.

### 2.2. Experimental setup and equipment

For each evacuation drill, a detailed experimental plan was compiled that included all relevant considerations for running the experiment (e.g., evacuation scenarios and procedures, population distributions, layouts of escape routes, and positioning and mounting of cameras). The study was entirely observational; the researchers did not intervene with the standard evacuation procedures for the nursery schools. The level of announcement and the amount of information provided to staff members and children was decided by the nursery school's director prior to the experiment. "The level of announcement" indicates to which extent the evacuation drills were announced to the participating staff members before it took place. The amount of information provided to children by parents and staff was not controlled; therefore, children could or could not be prepared for evacuation drills in advance. Only for unannounced drills parents were asked not to communicate the forthcoming events with their children. Three different levels of announcement of drills took place in this study:

- 1. Announced evacuation drills: Date and time of evacuation drills were available to all staff members prior to the drills.
- 2. Semi-announced evacuation drills: Evacuation drills were announced to all staff members beforehand; however, part of the information was not provided to them (e.g., date or/and time of the evacuation drill).
- 3. Unannounced evacuation drills: No information about the evacuation drills was provided to staff members prior to the drills.

Due to the diversity in information provided to participants, the impact of levels of preparedness of children and staff members could not be quantified in this study. All evacuation drills were recorded on video using outdoor digital cameras (resolution  $720 \times 480$ , frame rate 30 fps) temporarily installed in classrooms (only for announced and semi-announced evacuation drills) and on escape routes using different mounting equipment (e.g., suction cups, flexible tripods, multipurpose clamps; see Figure 1). For unannounced evacuation drills, cameras were installed only in the corridors and all preparatory actions in the building were carried out fast and discreetly to avoid any contact between researchers and uninformed staff members. When necessary, the presence of strangers in the corridors was excused by an explanation decided by the school director. After finishing an evacuation drill, the acquired video footage was transferred to an encrypted storage device, synchronized, cut, labelled, and stored. Data were extracted manually using Avidemux 2.7.3 software that enabled a frame-by-frame analysis. Data were then organised in anonymous spreadsheets.



Figure 1: Example of mounting solutions for measurement equipment using telescopic building props in combination with pipe clamps (**left**), suction cups (**middle**), and flexible tripods (**right**).

# 2.3. Limitations

Interpretation of the data presented should be performed with the following limitations in mind:

- 1. Naturalistic conditions: The observation of evacuation drills as a data collection method paints only a simplified picture of real emergency situations and thus cannot reflect the full complexity of such situations in real life. Hence, the selected scenarios and procedures do not capture the diversity of real evacuation events (including factors such as availability of escape routes and the spread of fire and smoke) and their potential impacts on human movement and behaviour.
- 2. Data collection and analysis methods: The presented data sets are affected by uncertainties related to experimental measurements and statistical assumptions. Inaccuracies appear to originate from data extraction methods; the accuracy of the presented values for pre-movement times were conservatively limited to seconds. Due to the variability of the experimental conditions in the evacuation drills, in this study the impact of individual variables (such as different warning signals, evacuation procedures, staff-to-child ratios) on the pre-movement time is not investigated. In addition, quantification of time required by the participants for the various activities and instructions is not included in the pre-movement time analyses.

3. **Representativeness of data sets**: Due to the limited number of observations in certain age groups (e.g., only one class of Senior+ children), the data sets might not be fully representative for these groups.

# 3. Results

The focus of investigation as reported in this paper was on evaluating the pre-movement times and evacuation behaviour of participants prior to exiting their initial place in the building (most often classrooms), not their movement through a building towards a place of safety outside. The latter behaviour and movement characteristics are articulated in the second paper related to this study. When cameras were installed in classrooms (i.e., for the announced and for some semi-announced evacuation drills), we also observed the decision-making and protection activities of staff members and children, the involvement of and instructions provided by staff members, and the way overall evacuation procedures were performed (e.g., the way children were organised).

### 3.1. Pre-movement times

Pre-movement times were measured in all participating nursery schools: 57 classes with 970 children and 87 staff members in total. Results are summarized in Table 3. Since the evacuation procedures during the drills were not controlled by the researchers and because the practices and fire documentation for participating nursery schools varied, the boundary conditions for the evacuation drills also differed considerably. Thus, Table 3 provides background information including details of information provided to staff members and children prior to the experimental evacuation drills, warning signals, and placement of cameras in classrooms. "Pre-movement time" was defined as the time between the delivery of a warning signal (i.e., without warning interval) and the time when the first child in the class left the classroom door moving towards to the exit of the building. This definition reflects the specific evacuation conditions in nursery schools and considers the end of the pre-movement time as the time when children, already prepared for the next phase of the evacuation, received a clear signal to leave the classroom (that is, the children were considered as ready to leave by the responsible staff members). Hence, the pre-movement of the first child in a class was considered as representative for the entire class. This method for premovement time analysis that neglects individual response times is consistent with previous research focused on evacuation of preschool children [21, 26]. To provide additional information on the time when classrooms were evacuated and to allow a comparison of the data sets presented with certain data from the literature, pre-movement times related to the last child in the class who left the classroom were also reported.

School and drill	Level of announcement provided to	nt: information	Warning signal	_	IN	Pre-movement time (mean/min/max/SI	0) [s] (data points)
Staff	Children	Signal	Method		First child	Last child	
A1	A: Date and approx. time	Motivated by a game beforehand <sup><math>1</math></sup> )	Gong	P in corridors	Yes	28 / 16 / 40 / 10 (4)	25 / 60 / 15 (4)
B1	U: approx. month	No info	Verbal, afterwards verbal and whistle	Broadcast, then P in corridors.	No	33 / 15 / 59 / 14 (11)	45 / 27 / 77 / 16 (11)
C1	SA: Date	No info <sup>1)</sup>	Pot banging	P in corridors	Yes	9 / 4 / 11 /3 (4)	20 / 12 / 25 / 5 (4)
D1	A: Date and approx. time	No info <sup>1)</sup>	Verbal and whistle	P in corridors	Yes	29 / 17 / 46 / 14 (4)	45 / 22 / 65 / 23 (4)
D2	SA: Date	No info <sup>1)</sup>	Verbal and whistle	P in corridors	Yes	26 / 10 / 41 / 13 (4)	42 / 26 / 56 / 13 (4)
E1	U: approx. month	No info	Verbal	Broadcast	No	38 / 25 / 54 / 10 (6)	49 / 37 / 62 / 11 (6)
F1	A: Date and time	No info	Verbal	P in classroom	Yes	19 / - / - / - (1)	29 / - / - / - (1)
F2	A: Date and time	No info	Verbal	P in classroom	Yes	5 / - / - / - (1)	26 / - / - / - (1)
G1	A: Date and approx. time	No info	Verbal and triangle	P in corridors	No <sup>2)</sup>	5 / 3 / 6 / 2 (3)	21 / 17 / 28 / 6 (3)
G2	SA: Date	No info	Verbal and triangle	P in corridors	No <sup>2)</sup>	9 / 7 / 13 / 3 (3)	20 / 16 / 24 / 4 (3)
H1	A: Date and approx. time	No info	Verbal and megaphone's siren	P in corridors	No	14 / 8 / 19 / 5 (4)	21 / 14 / 29 / 7 (4)
H2	U: No info	No info	Verbal and pot banging	P in corridors	No	28 / 10 / 45 / 25 (2)	41 / 27 / 55 / 20 / (2)
I1	A:Date and approx. time	No info	Smoke detection signal	P in corridors	Yes	13 / - / - / - (1)	19 / - / - / - (1)
I2	SA: Date	No info	Smoke detection signal	P in corridors	Yes	11 / - / - / - (1)	16 / - / - / - (1)
J1	A: Date and time	Date and time	Megaphone's siren	P in corridors	Yes	22 / 8 / 46 / 14 (8)	32 / 17 / 61 / 15 (8)
Total						23 / 3 / 59 / 15 (57)	35 / 12 / 77 / 16 (57)

A: announced, SA: semi-announced, U: unannounced

P: Personally by the responsible staff member; IN: Cameras placed inside the classrooms

<sup>1)</sup> Exceptions could occurred in particular classes in the nursery school based on different approach taken by staff members

<sup>2)</sup> Cameras not placed in classrooms, observations in classrooms enabled thanks to glass walls

### 3.1.1. Age of children

The pre-movement times measured in the study organized according to the different participating age groups (Junior, Senior, Senior+, and Mixed) are summarized in Table 4. Based on the results, no apparent correlation between pre-movement time and the age of children could be determined. This can be attributed to both the limited number of data points collected (each pre-movement time represents the pre-movement phase for an entire group of children in the classroom) and the variability of conditions in the evacuation drills that limited a deeper analysis of single variables that affected the pre-movement time.

	Pre-movement time				
Age group	(mean/min/max/SD) [s] (data points)				
	First child	Last child			
Junior	30 / 10 / 59 / 16 (17)	41 / 15 / 77 / 17 (17)			
Senior	20 / 4 / 54 / 15 (15)	32 / 12 / 62 / 17 (15)			
Senior+	34 / - / - / (1)	44 / - / - / - (1)			
Mixed	20 / 3 / 46 / 13 (24)	33 / 16 / 65 / 16 (24)			

Table 4: Pre-movement times in different age groups.

### 3.1.2. Level of announcement and participant preparedness

Different levels of information were provided to staff members and children prior the evacuation drills in the participating nursery schools, as noted above. Besides, the approach taken by staff members to prepare children for the drills could vary amongst classes even in the same nursery school. Thus, children exhibited different levels of preparedness for the evacuation drills based on the decisions of staff members in this regard. Pre-movement times observed in relation to different levels of announcement and preparedness of children are summarized in Table 5 and is shown using box plots in Figure 2. Longer pre-movement times were observed in the unannounced evacuation drills when the participants were not aware of the drills in advance. The significant difference between the medians of the pre-movement times observed in different evacuation types was confirmed using the Kruskal-Wallis Test (H=15.23, p= 0.001) and the Mood's Median Test (p= 0.004). The null hypothesis that the medians of the group population are equal was rejected at the 0.05 significance level. Furthermore, shorter pre-movement times appeared to occur in evacuation drills when children were prepared by staff members for the drills in advance. However, this finding was not statistically proven due to the limited number of data points in the observed groups..

#### 3.2. Interpretation of warning signal

During the announced and semi-announced evacuation drills, staff members reacted promptly and adequately, showing no difficulty interpreting the warning signals. In contrast, for unannounced evacuation drills, the warning signals were ignored several times by staff members because the broadcasts were difficult to hear or staff members did not know what the warning signals meant. This led to considerably longer pre-movement times (up to 35 s delay times).

Level of	Preparedness of children	Pre-movement time (mean/min/max/SD) [s] (data points)		
announcement		First child	Last child	
Announced	Children prepared	13 / 8 / 24 / 7 (8)	22 / 14 / 37 / 8 (8)	
	Children not prepared	22 / 3 / 46 / 14 (18)	36 / 17 / 65 / 16 (18)	
a : I	Children prepared	7 / 4 / 9 / 4 (2)	16 / 12 / 19 / 5 (2)	
Semi-announced	Children not prepared	17 / 7 / 41 / 11 (10)	29 / 16 / 56 / 13 (10)	
Unannounced	Children not prepared	34 / 10 / 59 / 13 (19)	46 / 27 / 77 / 15 (19)	

Table 5: Pre-movement times in relation to level of announcement and preparedness of children.

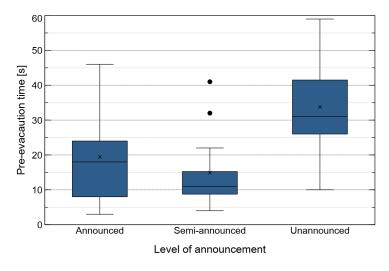


Figure 2: Box plots describing pre-movement times in relation to different levels of announcement for the experimental evacuation drills.

#### 3.3. Reaction and activities of the participants

After interpreting warning signals, it appears from analysis that staff members reacted quickly for the most part, beginning to instruct the children about where to go and how to behave. The most common activities and instructions given by staff members to children are summarized separately for the different age groups in Table 6.

Children's reactions and activities were analyzed for 39 classes. 90% of 649 observed children responded to instructions obtained from the staff members quickly and without any complications. Only 10% of children reacted slowly; ignored the instructions provided; required repetition of advice, or needed additional physical help such as to be pushed, taken by the hand, lifted from a table, or carried. It should be noted that such behaviour was observed only in Junior children (3.1% of all Junior children) and in younger children present in the Mixed classes (15.5% of all Mixed children). These children typically continued to play with toys, stayed in place, or struggled to pick up their toys. In a few cases, these children received physical help from older children in the same group. Moreover, several children were seen following usual activities from their daily routines, notably putting away their toys, exercise aids, or cushions away or even going back to the classroom to return things that had remained in their hands during the evacuation process.

Activities		Frequency [%] (data points)						
Activities	Total	Junior	Senior	Senior+	Mixed			
Go to the exit and open the door	55.0 (40)	50.0 (10)	12.5 (8)	N/A	27.3 (22)			
Take a roll call	45.6 (57)	41.2 (17)	73.3 (15)	0.0 (1)	33.3 (24)			
Explain the situation briefly	40.0 (40)	50.0 (10)	12.5 (8)	N/A	45.5 (22)			
Count children	32.6 (46)	44.4 (9)	16.7 (12)	0.0 (1)	37.5 (24)			
Take keys/mobile phone	27.6 (57)	23.5 (17)	26.7 (15)	0.0 (1)	25.0 (24)			
Turn off lights, close the door	7.8 (51)	7.1 (14)	8.3 (12)	0.0 (1)	8.3 (24)			

Instructions	Frequency [%] (data points)					
Instructions	Total	Junior	Senior	Senior+	Mixed	
Instruct children to be quick	57.5 (40)	50.0 (10)	37.5 (8)	N/A	68.2 (22)	
Instruct children to form pairs and hold each other's hands	38.6 (57)	58.8 (17)	46.7 (15)	100.0 (1)	16.7 (24)	
Instruct children which exit to use	30.0 (40)	50.0 (10)	12.5(8)	N/A	27.3 (22)	
Instruct children to make a formation	27.5 (40)	40.0 (10)	25.0 (8)	N/A	22.7 (22)	
Instruct children to wait at a specific place	12.5 (40)	0.0 (10)	12.5 (8)	N/A	18.2 (22)	
Instruct children to go slowly	10.0 (40)	0.0 (10)	37.5 (8)	N/A	4.5 (22)	
Instruct children be quiet/not to scream/cry	10.0 (40)	30.0 (10)	0.0 (8)	N/A	4.5 (22)	
Instruct children to leave toys	10.0 (40)	0.0 (10)	0.0 (8)	N/A	18.2 (22)	

Table 6: Overview of the instructions and activities performed by the staff members in different age groups during the evacuation drills.

# 3.4. Level of physical assistance provided to children

Physical support activities provided by the staff members to children were analyzed during the premovement phase for 40 classes. Additional observation of physical contact between the staff members and children was possible using recordings from cameras placed in the corridors when the door of the classroom was opened. To describe the differences in the type of help received, five categories were established, see Table 7. The category "No physical assistance" was the most frequent (75%) and includes all cases where no physical contact between a child and a staff member was noticed. The most common kind of physical contact was "Gentle pushing" on children's backs, shoulders, arms, or heads, which was observed in 18.7%. However, this contact was not always necessary to proceed the evacuation process, i.e., contact was also performed by staff members in the cases where children reacted and behaved orderly, and independently not requiring any assistance. This type of contact was mostly observed when a roll call of children was taken or during exiting through a classroom door. Physical contact necessary for performing a successful evacuation ("Physical contact needed", e.g., redirecting and pushing a child to the right exit, picking a child up from a table) was observed for 3.6% of children. A small percentage of the children was taken by the hand ("Hand holding", 2.3%) and only several children (0.3%) had to be carried during the pre-movement phase ("Carried)".

Physical assistance	Frequency	Frequency [%] (data points)						
provided	Total	Junior	Senior	Senior+	Mixed			
No physical assistance	75.0 (441)	73.7 (81)	89.2 (121)	81.8 (18)	67.7 (244)			
Gentle pushing	18.7 (181)	20.8 (55)	10.2 (30)	18.2 (4)	23.7 (92)			
Physical contact needed	3.6 (24)	2.1 (3)	0.0 (0)	N/A	5.7 (21)			
Hand holding	2.3 (15)	2.8 (4)	0.7 (1)	N/A	2.7 (10)			
Carried	0.3 (2)	0.7 (1)	0.0 (0)	N/A	0.3 (1)			

Table 7: Level of physical assistance provided to children in different age groups during the evacuation drills.

### 3.5. Exiting strategies

Based on the observations, three organizational strategies staff members took while preparing children for evacuation and when exiting the classroom were identified (see Figure 3 for a graphical interpretation):

- 1. Exiting as a group at once: All children were gathered in front of a closed exit from the classroom and formed a standing queue. Once the whole group was accounted, the door was opened and children started to leave the classroom.
- 2. Exiting gradually as a group: All children left the classroom together; however, they were not gathered and accounted in front of a classroom exit. When children arrived at the door as a moving queue, the door was already open and staff members supervised the process so that the children leave the room in an organized fashion.
- 3. Individual exiting: Supervised from a distance, children left the classroom individually and were instructed to wait at a specified place inside or outside the building.

In 58% of the evacuation drills, children left the classroom as a compact group; in 19% of the drills they left as a supervised group, gradually (without waiting until the group was complete); and in 23% of the drills, children were allowed to exit the classroom individually. The latter situations were observed most often for one class nursery schools or for nursery schools with a simple building layout and with a short evacuation route ending outdoors. Another aspect related to the exiting strategies was the position of a

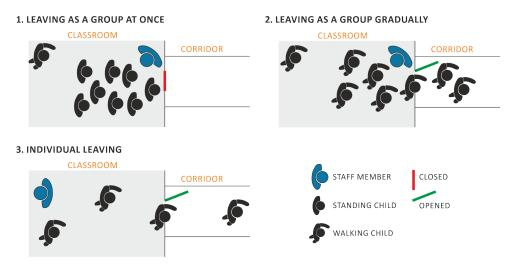


Figure 3: Exiting strategies observed during the evacuation drills.

staff member in the exiting group, i.e., if the first (or last) person leaving the classroom who led (followed

up) the group was a staff member or a child. Observations of all 57 participating classes showed that in 61.4% the first person leaving a classroom was a child and in 38.6% a staff member. By contrast, a child as the last person to leave a classroom was observed only in 21.1% of classes in this study, whereas a staff member exited last in the remaining 78.9% of classes. It can be assumed that the position of a staff member in an exiting group was to a large extent dependent on the number of staff members present in a class. Regarding this, different exiting strategies and their frequencies during evacuation drills are listed in Table 8 and illustrated in Figure 4. When the class was supervised by only one staff member,

Number of staff members	Frequency [%] (data points)	Symbolic description	Explanation	Frequency [%] (data points)
1	50.7 (22)	SM-C	Staff member left the classroom as the first person followed by children	27.3 (9)
1	59.7 (33)	C-SM	Staff member left the classroom as the last person following all children	63.6 (21)
		C-SM-C	Staff member left the classroom following several children before the remaining children	9.1 (3)
2	31.6 (18)	SM-C-SM	Staff members left the classroom as the first and last person closing the group of children from both sides	61.1 (11)
		C-2SM	Both staff members left the classrooms as two        last persons following all children	22.2 (4)
		C-SM-C-SM	The first staff member left the classroom following several children, the another staff member left the classroom as the last person	16.7 (3)
3	10.5 (6)	SM-C-2SM	Staff members left the classroom as the first person and as two last persons closing the group of children from both sides	33.3 (2)
		C-SM-C-2SM	The first staff member left the classroom following several children, other two staff members left the classroom as two last persons	66.7 (4)

C: children

Table 8: Position of a staff member in the leaving group in relation to the number of the staff members present in a class.

staff members had to decide whether to lead or to follow behind the children's flow. In the "SM-C" case (see Table 8 and Figure 4), the staff member could control a proper selection of escape routes and took the role of the leader. However, the children in the classroom and the tail end of the children's group remained unsupervised and the staff member began losing sight of all children, making it difficult to determine whether someone was missing. These disadvantages were eliminated in strategies where a staff member decided to leave the classroom last ("C-SM", see Table 8 and Figure 4). This strategy proved to be effective in classrooms with a direct exit to an outdoor space or where a single evacuation route was available. Nevertheless, observations showed that if children were leading a whole group, they could easily take the wrong direction and used undesirable evacuation routes. Consequently, an ideal

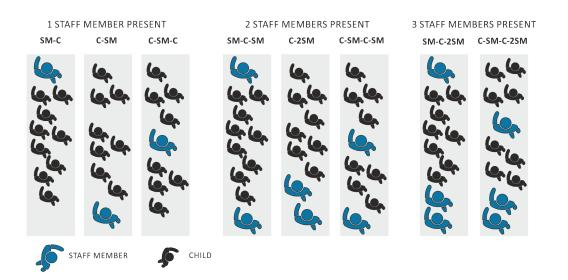


Figure 4: Various positions of staff members in the exiting group in relation to number of staff members present in a class.

strategy appears to be having enough staff members to both lead and follow behind the flow children. Remarkably, this option was not always observed during analysis of the evacuation drills. Furthermore, it was not unusual for the first staff member to leave the classroom somewhere in the middle of the group (e.g., "C-SM-C" in Table 8 and Figure 4). This situation was typically caused by a self-closing door that had to be held open by the staff member initially positioned at the head of the flow of children.

### 4. Discussion

In this section, the presented results and findings are discussed in the context of existing research focused on children's pre-movement behaviour. A new set of behavioural statements on the evacuation behaviour of preschool children in early childhood education centres is introduced and discussed.

#### 4.1. Comparison with previous research studies

Human behaviour and response activities during the pre-movement phase of an evacuation process are often quantified using the variable of pre-movement time. A comparison of the current data set describing pre-movement times with data available in the literature [26, 15, 22, 40, 28, 29] is summarized in Table 9 including the information regarding the level of announcement given to the participants and exiting strategies. In the introduction to this paper, several behavioural aspects related to preschool children's evacuation behaviour during the pre-movement phase were highlighted (see Section 1). A summary of the presented outcomes in relation to those findings is provided in Table 10 and discussed briefly below.

The hypothesis that preschool children react first to instructions given by adults and not to the warning signals as such was confirmed in most of the nursery schools and classes observed in this study. Children in two classes at only one nursery school started to evacuate individually following the voice message in the corridors provided by the director who instructed the children to leave the building. The children's reaction in that case may be explained as a result of daily practices at that specific nursery school since children at that school are used to moving through the building without supervision at any time. It appears from such observations that common school practices as well as educational programs and

Reference	Announcement	Exiting	Age	Pre-movement time (mean/min/max/SD) [s] (data points)		
	(number of drills)	strategy	[years]	First child	Last child	
Larusdottir et al. [26]	Partly announced (16)	N/A	3–6	N/A	114 / 10 / 545 / - (N/A) 54 / - / - / - (N/A) (excluding warning time)	
Khol- shchevnikov et al. [15]	N/A	N/A (indoor clothing)	3–7	N/A	8 / 4 / 18 / 3 (N/A) (indoor clothing) 23 / 8 / 48/ 12 (N/A) (with blankets) 196 / 126 / 270 / 47 (N/A) (winter clothing)	
Capote et al. [22, 40]	Announced to staff members (1)	Group at once	4-5 5-6	38 / - / - / - (1 class) 21 / - / - / - (1 class)	N/A	
Najmanová and Ronchi	Semi-announced (2)	Group at once	3-4	46 / 12 / 68 / 16 (6 classes)	N/A	
[28]			5–6	20 / 13 / 32 / 7 (4 classes)		
Hamilton et al. [29]	Announced (1) and unannounced (3)	N/A	5–6	$23^{1)}/5^{1)}/46^{1)}/-$ (24 classes)	N/A	
Current	Announced (8) Semi-announced (4) Unannounced (3)	_	3-7	19 (26 classes) 15 (12 classes) 34 (19 classes)	31 (26 classes) 27 (12 classes) 46 (19 classes)	
study	-	Group at once Group gradually Individually	3–7	31 (33 classes) 14 (11 classes) 11 (13 classes)	43 (33 classes) 24 (11 classes) 24 (13 classes)	
	In total (15)			22	34	

N/A information not available

 $^{1)}$  the value read from the graph

Table 9: Comparison of the observed pre-movement times with available literature data.

Finding [references]	The current study
Preschool children do not react to a warning signal independently	
[15, 18, 21, 22, 40, 26, 28, 31]	Confirmed with exceptions
Actions of staff members during pre-movement phase are dependent	Confirmed
on age of children [26, 28]	Connrmed
Longer pre-movement times can be assumed in classes with younger	Neither confirmed nor rebutted
children than in classes with older children [28, 29]	Neither commed nor rebutted
Evacuation behaviour reflects the daily routine and rules; preschool	
children tend to follow a sequence of memorized as part of daily	Confirmed
activities [14, 18, 26, 28]	
Preschool children tend to use familiar exits; the final exit choice is	Confirmed
performed by staff members [18, 26, 31]	

Table 10: Summary of behavioural aspects considering the evacuation behaviour of preschool children during the premovement phase presented in this study and in the literature.

overall approaches to children in early childhood education centres may considerably influence reactions and behaviour in emergency situations. The observations of evacuation behaviour during the pre-movement phase further revealed that the activities taken by staff members and their instructions given to the children varied with the age of children. In Junior classes and in Mixed classes where children between of three –four years of age were accommodated, staff members often instructed the children about which exit to use, explaining the situation to them and counting them before leaving the classroom. Moreover, younger children were often asked to be quiet or to stop playing and to follow given instructions having to be repeated many times. The assumption from the available literature that young children require more care and attention from staff members was fully confirmed in this study. Slow reaction to the instructions behaviour of staff members followed a concept known as the role-rule model [46]. According to this model, the behaviour of individuals during emergencies is guided by their "role in daily life" (i.e., a set of expectations) in which they expect themselves to be in the actual context, i.e., the coping strategies and engaged activities undertaken by staff members were determined by their social roles and the positions of the responsible adults.

Conversely, due to the variability of the experimental conditions in this study, the original hypothesis adopted from the literature that pre-movement time decreases as the age of children increases was neither confirmed nor ruled out. The current results did not display a clear correlation between pre-movement times and children's ages. Still, the observations revealed that the age of the children does substantially impact the pre-movement phase of the evacuation process.

Furthermore, the evacuation behaviour of both staff members and preschool children in our study reflected the daily routines in the specific nursery schools. What is more, children tended to respect well-known, learned rules under all circumstances (e.g., children insisted on finishing their snacks or drinking before leaving their classrooms). This behaviour was generally observed for children in different locations in their buildings carrying out various activities when the alarms went off. Besides following familiar rules of conduct, children also tended to use familiar exits. If the instructions "go to the door" or "go outside" were given by staff members, without specification of which exit from the classroom was meant, children automatically chose the main door or the door used in daily practice. Similarly, an exit route leading out of the building that children were familiar with was preferred by children who moved throughout the corridors without any supervision. Therefore, it may be concluded that the affiliation model (theory of affiliation) of escape behaviour proposed by Sime [47, 48] is also applicable to preschool children. Moreover, it should be assumed that the ability of preschool children to choose an appropriate exit route may be limited.

As a part of the analysis of the evacuation drills performed in this study, the levels of physical support given by staff members to children during the pre-movement phase was analyzed. At this point, the obtained results for all age groups were further compared with the findings available in the literature as reported by Larusdottir et al. [26], in which the level of assistance received by children three–six years of age was divided into three groups: "No physical assistance", "Some physical assistance" (which included all forms of physical help except carrying), and "Carried" (see Table 11). The results from our study were grouped into four categories (details in Section 3.4), where physical contact between staff members and children (excluding carrying) was seen at two levels: the physical assistance necessary to perform the evacuation process ("Physical contact needed and hand holding") and gentle contact, when staff members touched children who clearly did not require any assistance ("Gentle pushing"). This gentle physical contact was mostly observed when children were being counted or when they were exiting through the door of a classroom, and it likely can be more attributed to psychological effects such as emphasising the active and supportive presence of the adult as a provider of emotional security and authority [49, 50, 51]. Thus, to compare the results with the data from the literature [26], the category "Gentle pushing" can be to the large extent considered as a part of the group "No physical assistance". Overall, the compared findings are in good agreement and show similar trends.

Larusdottir et al. [26]		The current study	
Assistance	Frequency [%]	Assistance	Frequency [%]
No physical assistance	85.9	No physical assistance	75.0
C	12.3	Gentle pushing	18.7
Some physical assistance	12.3	Physical contact needed and	5.0
		hand holding	5.9
Carried	1.8	Carried	0.3

Table 11: Comparison of levels of assistance required by children during the pre-movement phase presented in this study and the literature.

### 4.2. Behavioural statements

In engineering applications, understanding and quantifying evacuation behaviour is a challenging and complicated task. For this purpose, the concept of "behavioural statements" has been proven to be a useful tool for presenting and using the currently available knowledge regarding human behaviour in fire from various research studies in egress modeling [41, 42]. Based on the literature review and this study's experimental results, a set of behavioural statements about the evacuation behaviour of preschool children in nursery schools were identified and presented (Table 12). This list of pre-movement behavioural statements is supplemented by general statements linked to the entire evacuation process. These behavioural statements highlight the key factors that should be addressed and considered in evacuation design. They aim to provide the context and theory that supports our understanding of the behaviour of preschool children to be implemented in given evacuation scenarios (a detailed guide on development of behavioural scenarios can be found in [1, 52]). For further details on the original conceptual model of behavioural statements and guidance for their implementation into behavioural models, the reader is also referred to [42]. In the following subsections, further interpretation of the behavioural statements and relevant data provided is proposed for fire safety engineers through the performance elements of pre-movement time, evacuation route usage, and behavioural itineraries. These elements can be explicitly or implicitly calibrated by the user in most evacuation models to represent the impact of behavioural statements [42].

#	behavioural statement		
Pre-movement phase of the evacuation process			
1	Preschool children mostly do not react to a warning signal independently; additional impulse and instructions given by responsible staff members are necessary to trigger the evacuation process. Note: This assumption may vary due to various educational practices employed in nursery schools.		
2	Reactions of children and staff members to alarms are affected by their actual locations in the building and activities currently performing at the time.		
3	Actions and instructions given by staff members vary according to the age of children under their care.		
4	The evacuation behaviour of both preschool children and staff members largely reflects their daily routines and rules. Preschool children tend to follow a sequence of memorized daily activities. Staff members appear to be influenced by the ordinary practices established within the nursery school (e.g., practices for organizing children when leaving a classroom).		
5	The level of assistance required by children is age dependent and highly influenced by the staff-to-child ratio per class.		
6	During the pre-movement phase, preschool children tend to use familiar exits; however, their final exit choice is usually determined by staff members.		
General statements			
7	The evacuation of preschool children in nursery schools can potentially be highly organized and is strongle dependent on the reactions, decisions, actions, and preparedness of responsible staff members.		
8	Familiarity with evacuation routes and evacuation procedures appears to play an important role in evacuation efficiency.		
9	Evacuation procedures, for both the pre-movement and movement phases, can be improved by regular training.		

Table 12: Overview of the behavioural statements for the pre-movement evacuation behaviour of preschool children in nursery schools.

#### 4.2.1. Pre-movement time

When estimating pre-movement times, all behavioural statements summarized in Table 12 (#1-9) can considerably affect (i.e., decrease or increase) the expected pre-movement times. Thus, their positive or negative effects should be individually reflected when a specific evacuation scenario is created. It is important to note that responsible engineering application of behavioural statements always requires a combination of relevant data sets and careful consideration of the boundary conditions related to the source of the data (such as data collection and analysis methods used to obtain the data itself). The experimental observations described here confirmed that the different levels of announcement and participants' preparedness for evacuation drills both had a non-negligible impact on the measured premovement times. In this context, the results obtained during the unannounced evacuation drills can be seen as the most close to real emergency situations, see Table 13. For simplicity, the results from this study on pre-movement times measured for the unannounced evacuation drills (summarized in Table 13) are related only to two age groups for children: "Junior under 4 years" and "Senior over 4 years" (the latter group includes the results for both Senior and Senior+ children; Mixed classes were excluded). As noted earlier in this paper, the reported pre-movement times are related to the moment when the responsible staff members considered the children ready to leave the classroom (that is, the first child exited the classroom). Therefore, the pre-movement times for the first children represent time delays for entire classes, and the pre-movement times for the last children provide additional information on the time when the classrooms were completely evacuated. The observations of the evacuation experiments also showed the practical importance of regular training of evacuation procedures in nursery schools (#9). Evacuation drills are generally recommended as a useful tool for improvement of occupant performance in emergency situations [53]. This study contributed to the claim that issues during evacuation drills (and real emergency situations) can be minimised through regular and effective training and that best practices about evacuation drills and fire safety education are needed in nursery schools.

	Pre-movement time		
	(mean/min/max/SD) [s] (data points)		
	Junior under 4 years	Senior over 4 years	
First child	35 / 10 / 59 / 15 (9 classes)	32 / 15 / 54 / 13 (8 classes)	
Last child	49 / 27 / 77 / 16 (9 classes)	45 / 27 / 62 / 14 (8 classes)	

Table 13: Pre-movement times measured in the unannounced experimental evacuation drills with children divided into the two age subgroups (Mixed classes excluded).

#### 4.2.2. Evacuation route usage

As the experimental observations showed, the choice of an evacuation route during the pre-movement phase of the drills was made by the responsible staff members. It can be assumed that the staff's decisionmaking processes in nursery schools are influenced by training (e.g., receiving regular fire protection education), knowledge of evacuation procedures, and good familiarity with the school's enclosure and available evacuation routes. On the other hand, situations may occur when children are not fully under the supervision of staff members or where children receive ambiguous or incomplete instructions from staff. Subsequently, children may choose an escape route (e.g., an exit from a classroom, a direction in a corridor) independently, without guidance from supervisory staff members. In such cases, it can be assumed that children prefer to use familiar exits and escape routes (see behavioural statement #6 in Table 12). Hence, additional delays in the evacuation process may emerge when the escaping children are found by staff members and redirected to another exit.

### 4.2.3. Behavioural itineraries

To represent evacuation behaviour more specifically, delays and activities which are not directly associated with movement to a place of safety can be assigned to evacuees in more advanced evacuation models [42]. Considering the specific conditions of evacuation in nursery schools accommodating preschool age children, several behavioural itineraries can be highlighted. During the pre-movement phase of the evacuation process, the interpretation of the warning signals is mostly the responsibility of staff members; children's reactions typically follow the explanations or instructions given by adults (#1 in Table 12). Thus, the performance of risk identification and risk assessment (i.e., searching for more information) can be expected to be performed by the staff members present. After the decision to escape a building is made, a sequence of activities performed by staff members may arise, including asking children to form pairs, to hold each other's hands, to form a compact group/line, to take a roll call or count children, to gather up belongings, or to open/unlock an exit door. The type of actions taken may vary according to the ages of the children, the activities being performed when an alarm sounds, the location of the

children in the building, or daily class/nursery school routines (see also #2, #3, and #4 in Table 12). Staff members may need to carry out additional tasks when children require special physical or verbal support in order to start the evacuation process. Based on the observations during the evacuation drills in this study, 25% of children received some kind of physical assistance in the pre-movement phase. The level of assistance provided to children was age dependent and highly influenced by the staff-to-child ratio (#5 in Table 12). All the above-mentioned factors can considerably affect the pre-movement times, and as such, they should be kept in mind when a detailed evaluation of evacuation behaviour is performed.

#### 5. Conclusions

This paper presented new experimental data sets and findings on the pre-movement behaviour of preschool children and specific evacuation conditions observed and analyzed during 15 evacuation drills conducted in 10 participating nursery schools in the Czech Republic. Based on the analysis of video recordings, over 1,800 data points describing the pre-movement evacuation behaviour of 970 children and 87 staff members were gathered, analyzed, and interpreted in close relation to the research methods employed. The main variables of interest were pre-movement times, interpretation of warning signals, reactions of and activities performed by staff members and children, levels of physical assistance provided to the children, and exiting strategies.

# Acknowledgments

The authors thank all participants involved in the evacuation drills for their efforts and cooperation, which made this research project possible. English language editorial guidance was provided by Dr. Stephanie Krueger.

# **CRediT** authorship contribution statement

Hana Najmanová: Conceptualization, Methodology, Formal analysis, Investigation, Resources, Data Curation, Writing - Original Draft; Enrico Ronchi: Supervision, Methodology, Writing - Review & Editing

# References

- E. D. Kuligowski, Human Behavior in Fire, in: M. J. Hurley, D. Gottuk, J. R. Hall, K. Harada, E. Kuligowski, M. Puchovsky, J. Torero, J. M. Watts, C. Wieczorek (Eds.), SFPE Handbook of Fire Protection Engineering, Springer, New York, NY, 2016, pp. 2070–2114. doi:10.1007/ 978-1-4939-2565-0\_58.
- [2] E. Kuligowski, R. Peacock, E. Wiess, B. Hoskins, Stair evacuation of older adults and people with mobility impairments, Fire Safety Journal 62 (2013) 230-237. doi:10.1016/j.firesaf.2013.09.
   027.

- [3] O. Bukvic, G. Carlsson, G. Gefenaite, B. Slaug, S. M. Schmidt, E. Ronchi, A review on the role of functional limitations on evacuation performance using the International Classification of Functioning, Disability and Health, Fire Technology 57 (2) (2021) 507–528. doi:10.1007/ s10694-020-01034-5.
- [4] D. G. Singer, T. A. Revenson, A Piaget Primer: How a Child Thinks, rev. ed Edition, Plume, New York, 1996.
- [5] L. E. Berk, Child development, 7th Edition, Pearson/Allyn and Bacon, Boston, 2006.
- [6] D. R. Shaffer, K. Kipp, Developmental Psychology: Childhood and Adolescence, 8th Edition, Wadsworth Cengage Learning, Belmont, CA, 2010.
- [7] W. Schneider, Memory Development from Early Childhood Through Emerging Adulthood, Springer International Publishing, Cham, 2015. doi:10.1007/978-3-319-09611-7.
- [8] R. S. Siegler, Children's Thinking, 3rd Edition, Prentice Hall, Upper Saddle River, N.J, 1998.
- [9] V. Predtechenskii, A. Milinskii, Planning for Foot Traffic Flow in Buildings, Amerind, 1978.
- [10] J. J. Fruin, Pedestrian Planning and Design, Metropolitan Association of Urban Designers and Environmental Planners, 1971.
- [11] J. L. Pauls, Review of stair-safety research with an emphasis on Canadian studies, Ergonomics 28 (7) (1985) 999–1010. doi:10.1080/00140138508963222.
- [12] G. Proulx, Evacuation time and movement in apartment buildings, Fire Safety Journal 24 (3) (1995)
  229-246. doi:10.1016/0379-7112(95)00023-M.
- [13] R. D. Peacock, B. L. Hoskins, E. D. Kuligowski, Overall and local movement speeds during fire drill evacuations in buildings up to 31 stories, Safety Science 50 (8) (2012) 1655–1664. doi:10.1016/j. ssci.2012.01.003.
- [14] Y. Murozaki, K. Ohnishi, A study of fire safety and evacuation planning for preschools and day care centers, Memoirs of the Faculty of Engineering Kobe University 32 (1985) 99–109.
- [15] V. Kholshevnikov, D. Samoshin, Pre-school and school children building evacuation, in: Proceedings of the 4th International Symposium on Human Behaviour in Fire, Robinson College, Cambridge, UK, 2009, pp. 243–254.
- [16] A. R. Larusdottir, A. S. Dederichs, Evacuation Dynamics of Children Walking Speeds, Flows Through Doors in Daycare Centers, in: R. D. Peacock, E. D. Kuligowski, J. D. Averill (Eds.), Pedestrian and Evacuation Dynamics, Springer US, Boston, MA, 2011, pp. 139–147. doi:10.1007/ 978-1-4419-9725-8\_13.
- [17] C. Lu, The Evacuation Training Problems of an Earthquake in China, in: R. D. Peacock, E. D. Kuligowski, J. D. Averill (Eds.), Pedestrian and Evacuation Dynamics, Springer US, Boston, MA, 2011, pp. 121–127. doi:10.1007/978-1-4419-9725-8\_11.

- [18] A. Larusdottir, A. Dederichs, A Step Towards Including Children's Evacuation Parameters and Behavior in Fire Safe Building Design, Fire Safety Science 10 (2011) 187–195. doi:10.3801/IAFSS. FSS.10-187.
- [19] M. Campanella, A. Larusdottir, W. Daamen, A. Dederichs, Empirical data analysis and modelling of the evacuation of children from three multi-storey day-care centres, in: Proceedings of Advanced Research Workshop "Evacuation and Human Behavior in Emergency Situations", Santander, 2011, pp. 223–226.
- [20] A. Larusdottir, A. Dederichs, Evacuation of Children: Movement on Stairs and on Horizontal Plane, Fire Technology 48 (1) (2012) 43–53. doi:10.1007/s10694-010-0177-6.
- [21] V. Kholshevnikov, D. Samoshin, A. Parfyonenko, I. Belosokhov, Study of children evacuation from pre-school education institutions, Fire and Materials 36 (5-6) (2012) 349-366. doi:10.1002/fam. 2152.
- [22] J. Capote, D. Alvear, O. Abreu, A. Cuesta, J. Hernand, Children evacuation: Empirical data and egress modelling, in: Proceedings of the 5th International Symposium Human Behaviour in Fire, Interscience Communications Ltd., Cambridge, UK, 2012, pp. 109–119.
- [23] A. Cuesta, O. Abreu, F. Ancona, D. Alvear, Exploring the current egress models capabilities for simulating evacuation of children through stairs, in: Proceedings of the 13th International Interflam Conference, Vol. 2, Royal Holloway College, Nr. Windsor, UK, 2013, pp. 1013–1022.
- [24] K. Takizawa, Y. Furukawa, Y. Hasemi, T. Sano, K. Fujii, M. Sato, T. Satoh, A study for evacuation behavior characteristic of nursery school children and evacuation planning (Part1): The survey of evacuation speed, in: Technical papers of annual meeting, Architectural Institute of Japan, 2013, pp. 347–350.
- [25] A. Taciuc, A. S. Dederichs, Determining Self-Preservation Capability in Pre-School Children, SpringerBriefs in Fire, Springer New York, New York, NY, 2014. doi:10.1007/978-1-4939-1080-9.
- [26] A. R. Larusdottir, Evacuation of Children: Focusing on daycare centers and elementary schools, BYG Rapport R-295, Technical University of Denmark, Department of Civil Engineering, 2014.
- [27] A. Cuesta, E. Ronchi, S. M. Gwynne, Collection and Use of Data from School Egress Trials, in: Proceedings of the 6th International Symposium on Human Behaviour in Fire, 2015, Interscience Communications Ltd., London, 2015, pp. 233–244.
- [28] H. Najmanová, E. Ronchi, An Experimental Data-Set on Pre-school Children Evacuation, Fire Technology 53 (4) (2017) 1509–1533. doi:10.1007/s10694-016-0643-x.
- [29] G. N. Hamilton, P. F. Lennon, J. O'Raw, Human behaviour during evacuation of primary schools: Investigations on pre-evacuation times, movement on stairways and movement on the horizontal plane, Fire Safety Journal 91 (2017) 937–946. doi:10.1016/j.firesaf.2017.04.016.

- [30] G. N. Hamilton, P. F. Lennon, J. O'Raw, Toward Fire Safe Schools: Analysis of Modelling Speed and Specific Flow of Children During Evacuation Drills, Fire Technology (Jul. 2019). doi:10.1007/ s10694-019-00893-x.
- [31] Z. M. Fang, L. X. Jiang, X. L. Li, W. Qi, L. Z. Chen, Experimental study on the movement characteristics of 5–6 years old Chinese children when egressing from a pre-school building, Safety Science 113 (2019) 264–275. doi:10.1016/j.ssci.2018.11.022.
- [32] H. Li, J. Zhang, L. Yang, W. Song, K. K. R. Yuen, A comparative study on the bottleneck flow between preschool children and adults under different movement motivations, Safety Science 121 (2020) 30-41. doi:10.1016/j.ssci.2019.09.002.
- [33] Y. Yao, W. Lu, Research on kindergarten children evacuation: Analysis of characteristics of the movement behaviours on stairway, International Journal of Disaster Risk Reduction 50 (2020) 101718. doi:10.1016/j.ijdrr.2020.101718.
- [34] Y. Yao, W. Lu, Children's evacuation behavioural data of drills and simulation of the horizontal plane in kindergarten, Safety Science 133 (Jan. 2021). doi:10.1016/j.ssci.2020.105037.
- [35] Q. Qi, R. She, H. Liu, J. Zhang, Y. Zhang, Social Force Model Calibration for Preschool Children Evacuations Based on Multiscenario Experiments, Journal of Advanced Transportation 2022 (2022) 1–8. doi:10.1155/2022/2934884.
- [36] S. M. V. Gwynne, K. E. Boyce, Engineering Data, in: M. J. Hurley, D. Gottuk, J. R. Hall, K. Harada, E. Kuligowski, M. Puchovsky, J. Torero, J. M. Watts, C. Wieczorek (Eds.), SFPE Handbook of Fire Protection Engineering, Springer New York, New York, NY, 2016, pp. 2429–2551. doi:10.1007/ 978-1-4939-2565-0\_64.
- [37] D. Purser, Behaviour and travel interactions in emergency situations and data for engineering design, in: E. R. Galea (Ed.), Proceedings of the 2nd International Conference on Pedestrian and Evacuation Dynamics, Greenwitch, UK, 2003, pp. 355–370.
- [38] C. Ng, W. Chow, A brief review on the time line concept in evacuation, International Journal on Architectural Science 7 (1) (2006) 1–13.
- [39] R. Lovreglio, E. Kuligowski, S. Gwynne, K. Boyce, A pre-evacuation database for use in egress simulations, Fire Safety Journal 105 (2019) 107–128. doi:10.1016/j.firesaf.2018.12.009.
- [40] J. Capote, D. Alvear, O. V. Abreu, A. Cuesta, Children Behaviour During Evacuation Processes in School Buildings, in: Proceedings of the International Congress "Fire Computer Modeling", Santander, Spain, 2012, pp. pp. 441 – 455.
- [41] S. M. V. Gwynne, L. M. Hulse, M. J. Kinsey, Guidance for the Model Developer on Representing Human Behavior in Egress Models, Fire Technology 52 (3) (2016) 775–800. doi:10.1007/ s10694-015-0501-2.

- [42] E. D. Kuligowski, S. M. V. Gwynne, M. J. Kinsey, L. Hulse, Guidance for the Model User on Representing Human Behavior in Egress Models, Fire Technology 53 (2) (2017) 649-672. doi: 10.1007/s10694-016-0586-2.
- [43] M. Haghani, M. Sarvi, Crowd behaviour and motion: Empirical methods, Transportation Research Part B: Methodological 107 (2018) 253–294. doi:10.1016/j.trb.2017.06.017.
- [44] M. Kinateder, E. Ronchi, D. Nilsson, M. Kobes, M. Müller, P. Pauli, A. Mühlberger, Virtual Reality for Fire Evacuation Research, in: 2014 Federated Conference on Computer Science and Information Systems, 2014, pp. 313–321. doi:10.15439/2014F94.
- [45] D. Nilsson, Exit choice in fire emergencies Influencing choice of exit with flashing lights, Ph.D. thesis, Brandteknik och riskhantering, LTH, Lunds Universiet, Box 118, 22100 Lund (2009).
- [46] D. Canter, J. Breaux, J. D. Sime, Domestic, Multiple Occupancy and Hospital Fires, in: D. Canter (Ed.), Fires and human behaviour, John Wiley & Sons, New York, 1980, pp. 117–136.
- [47] J. D. Sime, Affiliative behaviour during escape to building exits, Journal of Environmental Psychology 3 (1) (1983) 21–41. doi:10.1016/S0272-4944(83)80019-X.
- [48] J. D. Sime, Movement toward the Familiar: Person and Place Affiliation in a Fire Entrapment Setting, Environment and Behavior 17 (6) (1985) 697–724. doi:10.1177/0013916585176003.
- [49] R. C. Pianta, S. L. Nimetz, E. Bennett, Mother-child relationships, teacher-child relationships, and school outcomes in preschool and kindergarten, Early Childhood Research Quarterly 12 (3) (1997) 263-280. doi:10.1016/S0885-2006(97)90003-X.
- [50] M. D. S. Ainsworth, Attachments and other affectional bonds across the life cycle, in: Attachment across the life cycle, Tavistock/Routledge, New York, NY, US, 1991, pp. 33–51.
- [51] H. M. Y. Koomen, J. B. Hoeksma, Regulation of Emotional Security by Children after Entry to Special and Regular Kindergarten Classes, Psychological Reports 93 (3\_suppl) (2003) 1319–1334. doi:10.2466/pr0.2003.93.3f.1319.
- [52] D. Nilsson, R. Fahy, Selecting Scenarios for Deterministic Fire Safety Engineering Analysis: Life Safety for Occupants, in: M. J. Hurley, D. Gottuk, J. R. Hall, K. Harada, E. Kuligowski, M. Puchovsky, J. Torero, J. M. Watts, C. Wieczorek (Eds.), SFPE Handbook of Fire Protection Engineering, Springer, New York, NY, 2016, pp. 2047–2069. doi:10.1007/978-1-4939-2565-0\_57.
- [53] S. Gwynne, M. Amos, M. Kinateder, N. Bénichou, K. Boyce, C. Natalie van der Wal, E. Ronchi, The future of evacuation drills: Assessing and enhancing evacuee performance, Safety Science 129 (2020) 104767. doi:10.1016/j.ssci.2020.104767.