Unlocking the Power of Representations in Long-term Novelty-based Exploration

Alaa Saade^{*1} Steven Kapturowski^{*1} Daniele Calandriello^{*1} Charles Blundell¹ Pablo Sprechmann¹ Leopoldo Sarra² Oliver Groth¹ Michal Valko¹ Bilal Piot¹

Abstract

We introduce Robust Exploration via Clusteringbased Online Density Estimation (RECODE), a nonparametric method for novelty-based exploration that estimates visitation counts for clusters of states based on their similarity in a chosen embedding space. By adapting classical clustering to the nonstationary setting of Deep RL, RECODE can efficiently track state visitation counts over thousands of episodes. We further propose a novel generalization of the inverse dynamics loss, which leverages masked transformer architectures for multi-step prediction; which in conjunction with RECODE achieves a new state-of-the-art in a suite of challenging 3D-exploration tasks in DM-HARD-8. RECODE also sets new state-of-theart in hard exploration Atari games, and is the first agent to reach the end screen in Pitfall!

1. Introduction

Exploration mechanisms are a key component of reinforcement learning (RL, Sutton & Barto, 2018) agents, especially in sparse-reward tasks where long sequences of actions need to be executed before collecting a reward. The exploration problem has been studied theoretically (Kearns & Singh, 2002; Azar et al., 2017; Brafman & Tennenholtz, 2003; Auer et al., 2002; Agrawal & Goyal, 2012; Audibert et al., 2010; Jin et al., 2020) in the context of bandits (Lattimore & Szepesvári, 2020) and Markov Decision Processes (MDPs, Puterman, 1990; Jaksch et al., 2010). One simple yet theoretically-sound approach for efficient exploration in MDPs is to use a decreasing function of the visitation counts as an exploration bonus (Strehl & Littman, 2008; Azar et al., 2017). However, this approach becomes intractable for large or continuous state spaces, where the agent is unlikely to visit the exact same state multiple times, and some form of

Nean Capped HNS on DM-HARD-8 Mean Capped HNS on DM-HARD-8 MEME-RECODE-CASM VMPO-BYOL-Explore 0 2 4 6 8 Number of frames 1e9

Figure 1: A key result of RECODE is that it allows us to leverage more powerful state representations for long-term novelty estimation; enabling to achieve a new state-of-theart in the challenging 3D task suite DM-HARD-8.

meaningful generalization over states is necessary. Several approximations and proxies for visitation counts and densities have been proposed to make this form of exploration applicable to complex environments. Two partially successful approaches in deep RL are: the parametric approach, which uses neural networks to estimate visitation densities directly, and the non-parametric approach, which leverages a memory of visited states to guide exploration.

Parametric methods either explicitly estimate the visitation counts using density models (Bellemare et al., 2016; Ostrovski et al., 2017) or use proxies for visitation such as the prediction error of a dynamics model (Pathak et al., 2017; Guo et al., 2022), or from predicting features of the current observation, e.g., features given by a fixed randomly initialized neural network as in RND (Burda et al., 2019). While this family of methods provides strong baselines for exploration in many settings (Burda et al., 2018), they are prone to common problems of deep learning in continual learning scenarios, especially slow adaptation and catastrophic forgetting. Parametric models trained via gradient descent are unsuitable for rapid adaptation (e.g., within a single episode) because it requires updates to the state representation before the exploration bonus can catch up. Additionally, catastrophic forgetting makes parametric methods susceptible

^{*}Equal contribution ¹DeepMind ²Department of Physics, Friedrich-Alexander Universität Erlangen-Nürnberg, work done while interning at DeepMind. Correspondence to: <alaas@deepmind.com, skapturowski@deepmind.com, dcalandriello@deepmind.com>.

to the so-called 'detachment' problem in which the algorithm loses track of promising areas to explore (Ostrovski et al., 2017). Non-parametric methods rely on a memory to store encountered states (Savinov et al., 2018; Badia et al., 2020b). This facilitates responsiveness to the most recent experience as well as preserving memories without interference. However, due to computational constraints, it is necessary to limit the memory size which, in turn, requires a selection or aggregation mechanism for states.

To obtain the best of both worlds, Never Give Up (NGU, Badia et al., 2020b) combines a short-term novelty signal based on an episodic memory and a long-term novelty signal based on RND into a single intrinsic reward. However, the need to estimate two different novelty signals simultaneously adds complexity and requires careful tuning. Moreover, as pointed out by Pathak et al. (2017), the final efficacy of any exploration algorithm strongly depends on the chosen state representation. If the state encoding is susceptible to noise or uncontrollable features in the observations, it can lead to irrelevant novelty signals and prevent meaningful generalization over states. As NGU relies on RND for representation, it also inherits its encoding deficiencies in the presence of noisy observations which limits the applicability of the method in stochastic or complex environments.

In this paper, we tackle these issues by decomposing the exploration problem into two disentangled sub-problems. First, (i) Representation Learning with an embedding function that encodes a meaningful notion of state similarity while being robust to uncontrollable factors in the observations. Second, (ii) **Count Estimation** that is able to provide a long term visitation-based exploration bonus while retaining responsiveness to the most recent experience. Addressing (i), we extend the inverse dynamic model proposed by Pathak et al. (2017) by leveraging the power of masked sequence transformers (Devlin et al., 2018) to build an encoder which can produce rich representations over longer trajectories while suppressing the encoding of uncontrollable features. We refer to our representation as CASM, for Coupled Action-State Masking. In order to deliver on (ii) we introduce a novel, non-parametric method called Robust Exploration via Clustering-based Online Density Estimation (RECODE). In particular, RECODE estimates soft visitation counts in the embedding space by adapting density estimation and clustering techniques to an online RL setting. Our approach tracks histories of interactions spanning thousands of episodes, significantly increasing memory capacity over prior art in non-parametric exploration methods which typically only store the most recent history like the current episode. In the presence of noise, we show that it strictly improves over state-of-the-art exploration bonuses such as NGU or RND. RECODE matches or exceeds state-of-the-art exploration results on Atari and is the first agent to reach the end-screen in Pitfall!. Beyond 2D, our method also performs well in 3D

domains and in conjunction with CASM, sets new state-ofthe-art results in the challenging DM-HARD-8 suite (Fig. 1).

2. Background

We consider a discrete-time interaction (McCallum, 1995; Hutter, 2004; Hutter et al., 2009; Daswani et al., 2013) between an agent and its environment. At each time step $t \in$ \mathbb{N} the agent receives an observation $o_t \in \mathcal{O}$, that partially captures the underlying state $s \in S$ of the environment and generates an action $a_t \in \mathcal{A}$. We consider policies $\pi : \mathcal{O} \rightarrow$ $\Delta_{\mathcal{A}}$, that map an observation to a probability distribution over actions. Finally, an extrinsic reward function $r_e : S \times$ $\mathcal{A} \to \mathbb{R}$ maps an observation to a scalar feedback. This function can be combined with an intrinsic reward function r_i to encourage the exploratory behavior which might not be induced from r_e alone.

The observations provided to the agent at each time step t are used to build a representation of the state via an embedding function $f_{\theta} : \mathcal{O} \to \mathcal{E}$, associating o_t with a vector $e_t = f_{\theta}(o_t)$. Typically, the embedding space \mathcal{E} is the vector space \mathbb{R}^D where $D \in \mathbb{N}^*$ is the embedding size. Common approaches to learn f_{θ} include using an auto-encoding loss on the observation o_t (Burda et al., 2018), an inverse dynamics loss (Pathak et al., 2017), a multi-step prediction loss at the latent level (Guo et al., 2020; 2022), or other similar representation learning methods. In particular, Pathak et al. (2017) and Badia et al. (2020b) highlight the utility of the inverse-dynamics loss to filter out noisy or uncontrollable features, e.g., an on-screen death timer as in *Pitfall*!.

A popular and principled approach to exploration in discrete settings is to provide an intrinsic reward inversely proportional to the visitation count (Strehl & Littman, 2008; Azar et al., 2017). However, in large or continuous spaces the same state may be rarely encountered twice. Badia et al. (2020b) remedy this issue by introducing a slot-based memory M, which stores all past embeddings in the current episode, and replaces discrete counts with a sum of similarities between a queried embedding $e_t = f_{\theta}(o_t)$ and its k-nearest-neighbors Neigh_k(e_t) under the kernel \mathcal{K} :

$$r_t \propto \frac{1}{\sqrt{N(f_{\theta}(o_t))}} \approx \frac{1}{\sqrt{\sum_{m \in \text{Neigh}_k(e_t)} \mathcal{K}(e_t, m)}}.$$
 (1)

Since storing the full history of embeddings throughout training would require a prohibitive amount of space, this slot-based memory is typically relegated to short-term horizons only, and in NGU it is reset at the end of every episode. As a consequence, slot-based memory must be combined with a separate mechanism capable of estimating long-term novelty; resulting in additional method complexity and trade-offs. In the following, we present a simple and efficient slot-based memory which can effectively track novelty over thousands of episodes.

Algorithm 1 RECODE

- 1: Input: Embedding e, Memory $M = \{m_l\}_{l=1}^{|M|}$, atom visitation counts $\{c_l\}_{i=l}^{|M|}$, number of neighbors k, relative tolerance to decide if a candidate new atom is far κ , squared distance estimate d_{ema}^2 , d_{ema}^2 's decay rate τ , discount γ , insertion probability η , kernel function \mathcal{K} , intrinsic reward constant n_0 2: **Output:** Updated memory $M = \{m_l\}_{l=1}^{|M|}$, updated atom visitation counts
- $\{c_l\}_{i=l}^{|M|}, \text{ updated squared distance } d_{\text{ema}}^2, \text{ intrinsic reward } r \\ 3: \text{ Compute } N_{\mathcal{K}}(M, e) = \sum_{l=1}^{|M|} (1 + c_l) \mathcal{K}(m_l, e);$
- 4: Compute intrinsic reward $r = \left(\sqrt{N_{\mathcal{K}}(M, e)} + n_0\right)^{-1}$
- 5: Find nearest k atoms to the embedding e: Neigh_k(e) = $\{m_j\}_{j=1}^k$ 6: Update d_{ema} estimate: $d_{\text{ema}}^2 \leftarrow (1-\tau) d_{\text{ema}}^2 + \frac{\tau}{k} \sum_{m \in \text{Neigh}_k(e)} ||m-e||_2^2$
- 7: Discount all atom counts $c_l \leftarrow \gamma c_l \quad \forall l \in \{1, \cdots, |M|\}$
- 8: Find nearest atom $m_{\star} = \arg \min_{m \in M, m \neq m_i} \|m e\|_2$
- 9: Sample uniformly a real number in [0, 1]: $u \sim U[0, 1]$
- 10: if $||m_{\star} e||_2^2 > \kappa d_{\text{ema}}^2$ and $u < \eta$ then
- Sample atom to remove m_j with probability $P(j) \propto 1/c_j^2$ 11:
- 12: Find atom m_{\dagger} nearest to m_j : $m_{\dagger} = \arg \min_{m \in M, m \neq m_j} ||m - m_{\dagger}||_{m \neq m_j}$ $m_{i} \|_{2}$ 13: Redistribute the count of removed atom: $c_{\dagger} \leftarrow c_{i} + c_{\dagger}$
- 14: Insert e at index j with count 1: $m_j \leftarrow e, c_j \leftarrow 1$
- 15: else
- Update nearest atom position $m_\star \leftarrow \frac{c_\star}{c_\star + 1}m_\star + \frac{1}{c_\star + 1}e$ Update nearest atom count $c_\star \leftarrow c_\star + 1$ 16:
- 17:
- 18: end if

3. RECODE

In this section we present our method, Robust Exploration via Clustering-based Online Density Estimation (RECODE), to compute intrinsic rewards for exploration. RECODE takes inspiration from the reward of NGU (Badia et al., 2020b), but while NGU stores individual embedded observations in Mand uses periodic resets to limit space complexity, RECODE controls its space complexity by aggregating similar observations in memory. This requires storing a separate counter associated with each element in the memory and new observations need not be directly added to the memory, but will typically be assigned to the nearest existing element whose counter is then incremented. Since the counters are never reset and the merged observations have a better coverage of the embedding space, RECODE's memory is much longer-term than a simple slot-based approach yielding state-of-the-art performance in many hard-exploration environments. It also simplifies the estimation of novelty to only one mechanism vs. two as in NGU. Moreover, the RECODE architecture is highly flexible, allowing it to be easily combined with a variety of RL agents and most importantly different representation learning methods. As we show in the experiments, methods that can better leverage priors from learned representations, such as RECODE, outperform those that need to estimate novelty directly on raw observations, like RND (and in turn NGU). We now present our detailed implementation and an overview of our techniques in Algorithm 1.

Approximating visitation counts. Our estimator is based on a finite slot-based container $M = \{m_j\}_{j=1}^{|M|}$, where |M|

is the memory size. We refer to $m_i \in \mathcal{E}$ as atoms since they need not correspond to a single embedding as in Badia et al. (2020b;a) We also store a separate count vector c such that c_i is an estimate of the visitation count of m_i . In particular, c_i does not only reflect the number of visits to m_i but also captures any previous visit sufficiently close to it.

Given a new embedding e, we estimate its soft-visitation count (Alg. 1:L3-4) as the weighted sum of all atoms close to *e* in the memory, according to a similarity kernel:

$$N_{\mathcal{K}}(M, e) = \sum_{l} (1 + c_l) \mathcal{K}(m_l, e; d_{\text{ema}}).$$
(2)

In particular, we choose our kernel function as:

$$\mathcal{K}(m_l, e) = \frac{1}{1 + \frac{\|e - m_l\|_2^2}{\epsilon d_{\text{ema}}^2}} \mathbb{1}_{\left\{\|e - m_l\|_2^2 < d_{\text{ema}}^2\right\}}, \quad (3)$$

where $\epsilon \in \mathbb{R}_+$ is a fixed parameter. This definition is similar to Badia et al. (2020b), but we replace their sum over e's topk neighbors with a sum over all atoms within a $d_{\rm ema}$ distance from e. This choice prevents a counter-intuitive behaviour that can occur when using the k-NN approach with counts. In particular, it is desirable that the soft-visitation count of a given embedding should increase after adding it to the memory. However, adding atoms to the memory can change the k-NN list. If an atom displaced from this list has a large count, this might actually *reduce* nearby soft-visitation count estimates instead of increasing them. Conversely, our approach is not affected by this issue.

Finally, we return the intrinsic reward r as in equation 1, but add a small constant n_0 to the denominator for numerical stability and normalize r by a running estimate of its standard-deviation as in Burda et al., 2019.

Building the memory. To construct our memory we rely on the same aggregation principle we leveraged to estimate soft-visitation counts. In particular, we will draw a parallel between our atoms m_i and the centroids of a clustering of observations. We take inspiration from classical clustering and density estimation approaches such as k-means or DPmeans (Kulis & Jordan, 2011); and adapt them to deal with the challenges posed by our large scale RL setting: memory size is limited and cannot store all past data, observations arrive sequentially, their distribution is non-stationary, and even the representation used to embed them changes over time. We now describe how RECODE tackles these problems.

At every step we must update the memory M to reflect the impact of seeing e on the soft-visitation counts, while keeping the size |M| fixed. Intuitively, two possible ways come to mind: either replace an existing atom with the new embedding, or update the position and count of an existing atom to be closer to e. Let m_{\star} be the closest atom to e in M. We adopt the following rules (Alg. 1:L8-18) to integrate new

embeddings into the memory, which are closely related to the DP-means clustering algorithm (Kulis & Jordan, 2011):

If e satisfies ||m_{*} - e||² < κd²_{ema}, where d_{ema} is an adaptive threshold and κ > 0 a fixed parameter, it is "assigned" to the cluster encoded by m_{*} and we update m_{*}'s value according to the convex combination of the counts of the existing embedding and the new one:

$$m_{\star} \longleftarrow \frac{c_{\star}}{c_{\star}+1}m_{\star} + \frac{1}{c_{\star}+1}e \tag{4}$$

Its weight c_{\star} is also incremented by 1;

If there is no close-by atom, we randomly decide whether to create a new one by flipping a coin with probability η. If the coin-flip succeeds, we introduce the new embedding as a new atom, and we also remove an existing atom using a procedure described in the next paragraph. If the coin-flip fails, we instead update m_{*} as in equation 4.

The random coin-flip is introduced to increase the stability of the clustering algorithm to noise. In particular, an embedding far away from the memory will be inserted only after it is seen on average $1/\eta$ times, making one-off outliers less of a problem. At the same time, once a far away embedding is observed multiple times and becomes relevant for the soft-visitation counts, there is a high chance that it will be added to improve the coverage of the memory. But to keep memory size finite, an existing atom must be removed. We investigate three different strategies to select an atom m_i for removal based on its cluster count c_i : (a) removing with probability $\propto \frac{1}{c^2}$; (b) removing with probability $\propto \frac{1}{c_1}$; (c) removing the atom with the smallest c_i . An ablation study over removal strategies in App. C.2 (Figures 8 and 9), empirically shows that strategy (a) works best for the settings we consider, but also that results are generally quite robust to the specific choice.

Whenever an atom *i* is removed, its count c_i is redistributed to the count of its nearest neighbor in order to preserves the total count of the memory. The update rule of RECODE can be also interpreted from the theoretical point of view as an approximate inference scheme in a latent probabilistic clustering model. We provide a more detailed connection of our update rule with the DP-means algorithm in App. C.

Dealing with non-stationary distributions. The distance scale between embedded observations can vary considerably between environments and throughout the course of training, as a result of non-stationarity in both the policy and embedding function f_{θ} . To deal with this issue, we include an adaptive bandwidth mechanism as in NGU (Badia et al., 2020b). In particular, we update the kernel parameter d_{ema}^2 whenever a new embedding *e* is received,

based on the mean squared distance of the new embedding to the k-nearest existing atoms (Alg. 1:L5-6). To allow for more rapid adaptation of $d_{\rm ema}$, we replace the running average used in NGU with an exponential moving average with parameter τ .

We note, however, that this mechanism is insufficient to cope with non-stationarity in f_{θ} over long timescales. The original NGU memory is not strongly impacted by this issue since it is reset after every episode, leaving little time for the representation to change significantly. However, in RECODE, these changing representations can end up corrupting the long-term memory if old clusters are not updated frequently. In particular, an atom might achieve a high count under a representation, but become unreachable (and thus useless) under a different representation while still being unlikely to be removed. To counteract this we add a decay constant γ which discounts the counts of all atoms in memory at each step as $c_i \leftarrow \gamma c_i$, with $\gamma < 1$ (Alg. 1:L7). This effectively decreases the counts of stale atoms over time and increases the likelihood of their removal during future insertions: clusters that do not get new observations 'assigned' to them for a long time are eventually replaced. At the same time, relevant clusters are kept alive much longer than previous methods. Fig. 3 reports the histogram of cluster ages for clusters contained in the memory of an agent that has learned how to reach Pitfall!'s end screen. The red line in Fig. 3 denotes the maximum possible number of steps in an single episode, which is enforced by *Pitfall!*'s in-game death timer, and would represent the maximum memory horizon for methods that reset their memory every episode. As we can see, most of the clusters are much older than one episode, with earliest memories reaching back thousands of episodes. We consider the effect of discounting in more detail in App. C.2 (Figures 10 to 12 and 14).

Importantly, we note that unlike NGU where each actor maintains its own copy of the memory, RECODE shares the memory across all actors in a distributed agent, which greatly increases the frequency of updates to each atom resulting in less representation drift between memory updates.

4. Representation Learning Methods

As discussed in Section 2, the choice of the embedding function $f_{\theta} : \mathcal{O} \to \mathcal{E}$ can have a significant impact on the quality of exploration; with many different representation learning techniques being studied in this context (Burda et al., 2018; Guo et al., 2020; 2022; 2021; Erraqabi et al., 2021). In the following, we focus on action prediction embeddings, introducing first the standard 1-step prediction formulation (Pathak et al., 2017; Badia et al., 2020b;a). The embedding function f_{θ} is parameterized as a feed-forward neural network taking o_t , the observation at time t, as input. We define a classifier g_{ϕ} that, given the embeddings of

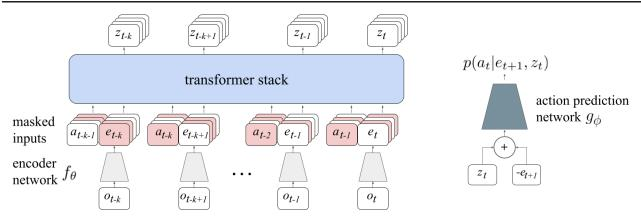


Figure 2: Coupled Action-State Masking (CASM) architecture used for learning representations in partially observable environments. The transformer takes masked sequences of length k consisting of actions a_i and embedded observations $e_i = f_{\theta}(o_i)$ as inputs and tries to reconstruct the missing embeddings in the output. The reconstructed embeddings at time t - 1 and t are then used to build a 1-step action-prediction classifier. The embedding function used as a representation for RECODE is f_{θ} . Masked inputs are shaded in pink, N = 4 masked sequences are sampled during training (indicated by the stacks of a, e and z in the diagram).

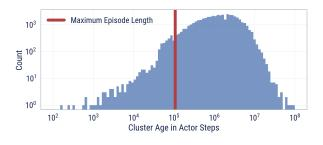


Figure 3: Content of an agent memory when it learns to reach *Pitfall!*'s end screen.

two consecutive observations $f_{\theta}(o_t)$, $f_{\theta}(o_{t+1})$, outputs an estimate $p_{\theta,\phi}(a_t|o_t, o_{t+1}) = g_{\phi}(f_{\theta}(o_t), f_{\theta}(o_{t+1}))$ of the probability of taking an action given two consecutive observations (o_t, o_{t+1}) . Both f_{θ} and g_{ϕ} are then jointly trained by minimizing an expectation of the negative log likelihood:

$$\min_{\theta,\phi} \mathcal{L}(\theta,\phi)(a_t) = -\ln(p_{\theta,\phi}(a_t|o_t,o_{t+1})), \quad (5)$$

where a_t is the true action taken between o_t and o_{t+1} . These embeddings proved to be helpful in environments with many uncontrollable features in the observation (Badia et al., 2020b), such as in Atari's *Pitfall!*, where the observations contain many spurious sources of novelty even when the agent is standing still.

While RECODE can be used with an arbitrary embedding function, e.g. one tailored for the domain of interest, the choice of a meaningful representation is also a key factor for the final performance. A major downside of the standard, 1-step action-prediction method is the simplicity of the prediction task, which can often be solved by learning highly localized and low-level features (e.g. how a single object shifts under a transition), which need not be informative of the global environment structure. In contrast, an ideal embedding should capture higher-level information about the environment, such as the agent's position or relative location of previously observed landmarks; which might not be simultaneously present in the individual observations o_t and o_{t+1} . In order to achieve this, a wider context of time-steps may be needed.

However, the prediction task would become even easier if we simply provided the full trajectory to the predictor. In order to address this limitation, we propose to use a *stochastic* context, h_t , where at each timestep $k \le t$, either $f_{\theta}(o_k)$ or a_{k-1} is provided.¹ The main intuition being that the model can still predict a_t by learning to infer the missing information from $f_{\theta}(o_t)$ given (h_{t-1}, a_{t-1}) . In this way, the action predictor would not solely rely on the information provided by $f_{\theta}(o_t)$, but it would also construct redundant representations within h_t .

From an implementation standpoint, we first build a sequence of observation embeddings and actions, $(f_{\theta}(o_0), a_0, f_{\theta}(o_1), \dots, a_{t-1}, f_{\theta}(o_t))$. Then, inspired by masked language models (Devlin et al., 2018), at each timestep t, we randomly substitute either $f_{\theta}(o_t)$ or a_t with a special token indicating missing information. These masked sequences are then fed to a causally-masked transformer, whose output is then projected down to the size of the embedding (dim $z_t = \dim f_{\theta}(o_t)$), and the difference between

¹We avoid masking both $f_{\theta}(o_k)$ and a_{k-1} simultaneously as this would increase the likelihood that the prediction task is indeterminable.

Unlocking the Power of Representations in Long-term Novelty-based Exploration

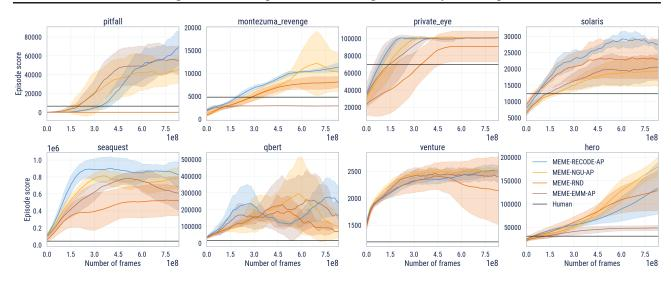


Figure 4: Comparison of RECODE against other exploration bonuses on Atari's hard exploration games. All agents are based on MEME and use the same representation learning mechanism (AP). Note that the high variance in Q^*bert is due to a bug in the game that, when exploited, allows to obtain significantly higher scores (Chrabaszcz et al., 2018).

the two is input into a final MLP classifier g_{ϕ} . As with 1-step action prediction, we train the representation using maximum likelihood. We refer to this approach as Coupled Action-State Masking (CASM) in the following. During training, we randomly sample multiple masked sequences per trajectory (N = 4) to help reduce gradient variance. Note that the final embedding that we provide to RECODE is $e_t = f_{\theta}(o_t)$, i.e. the transformer *inputs*, to avoid leaking information about the agent's trajectory. Figure 2 shows a diagram of the architecture.

5. Experiments

In this section, we experimentally validate the efficacy of our approach on two established benchmarks for exploration in 2D and 3D respectively: a subset of the Atari Learning Environment (ALE, Bellemare et al., 2013) containing eight games such as Pitfall and Montezuma's Revenge which are considered hard exploration problems (Bellemare et al., 2016); and DM-HARD-8 (Gulcehre et al., 2019), a suite of partially observable 3D games. All games pose significant exploration challenges such as very long horizons ($\mathcal{O}(10K)$ steps), the necessity to backtrack, sparse rewards, object interaction and procedural environment generation. Our method achieves state-of-the-art results across both benchmarks and even solves two previously unsolved games: in Atari's Pitfall! our method is the first to reach the end screen and on DM-HARD-8's Push Block we are the first to achieve super-human performance. We also perform a set of ablations to shed more light on the influence of the representation learning mechanism and the robustness w.r.t. noisy observations.

All candidate architectures evaluated in the following experiments (and in App. K), are composed of three main modules: (1) a base agent, responsible for core RL tasks such as collecting observations and updating the policy, (2) an algorithm responsible for generating the exploration bonus, and (3) an embedding mechanism responsible for learning meaningful representations of observations. Our nomenclature reflects the choice of modules as AGENT-EXPLORATION-EMBEDDING. For example, the MEME agent described in Kapturowski et al. (2022) is denoted as MEME-NGU-AP. We use the MEME agent across all experiments, but vary the exploration and representation mechanisms. For exploration we consider EMM (pure episodic memory), NGU and RECODE whereas for representation we experiment with AP and CASM. We provide a full list of hyper-parameters for all agents and baselines in App. E.

5.1. Atari

The hard-exploration subset of Atari as identified by Bellemare et al. (2016) poses a considerable challenge in terms of optimization horizon with episodes lasting up to 27,000 steps using the standard action-repeat of four. Additionally, rewards vary considerably in both scale and density. Across all our experiments in the Atari domain, we set the memory size of our agent to $5 \cdot 10^4$ atoms. We evaluate all agents following the regime established in prior work (Mnih et al., 2015; Van Hasselt et al., 2016) using 30 random noops, no 'sticky actions' (Machado et al., 2018) and average performance over six seeds.

We compare the game scores obtained using our exploration bonus, RECODE, against other methods while keeping agent

Unlocking the Power of Representations in Long-term Novelty-based Exploration

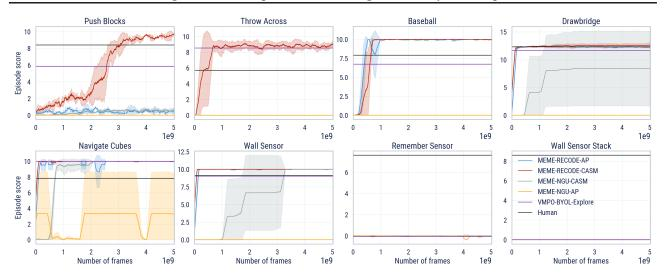


Figure 5: Performance of RECODE compared to NGU and BYOL-Explore on the single-task version of DM-HARD-8. The BYOL-Explore results correspond to the final performance reported in Guo et al. (2022) after 1e10 environment frames. All results have been averaged over 3 seeds.

architecture and representation mechanism fixed. The results presented in Fig. 4 show that our method achieves state-of-the-art, super-human performance across all eight games while using a conceptually simpler exploration bonus compared to MEME-NGU-AP. The MEME-EMM-AP and MEME-RND ablations in Fig. 4 reveal the respective shortcomings of short-term and long-term novelty when used in standalone fashion. EMM on its own cannot solve Montezuma's Revenge because it requires long-term memory. Conversely, RND on its own cannot solve Pitfall! because of the presence of many uncontrollable features in the observations and its inability to leverage the AP embeddings. In contrast, RECODE is able to leverage the AP representation for short-term and long-term novelty due to the clustering-based memory integrating over a long horizon which enables solving both games with a single intrinsic reward.

5.2. DM-HARD-8

DM-HARD-8 (Gulcehre et al., 2019) consist of eight exploration tasks, designed to challenge an RL agent in procedurally-generated 3D worlds with partial observability, continuous control, sparse rewards, and highly variable initial conditions. Each task requires the agent to interact with specific objects in its environment in order to reach a large apple that provides reward (cf. Fig. 16 in the Appendix for an example). The procedural generation randomizes object shapes, colors, and positions at every episode. Across all our experiments in the DM-HARD-8 domain, we set the memory size of our agent to $2 \cdot 10^5$ atoms. We also use the more powerful CASM representation over AP as the default in these experiments but present an ablation on the influence of the representation in Sec. 5.3. All performances reported for

evaluation are averaged across three seeds.

We compare RECODE with NGU and the recently proposed BYOL-Explore (Guo et al., 2022) in this domain. The results presented in Fig. 5 show that our method is able to solve six out of eight tasks with super-human performance which sets a new state-of-the-art on this benchmark and marks the first time that the human baseline has been beaten on Push Blocks. To control for the contribution of the representation, we also run a version of NGU which uses the more powerful CASM representation instead of its default AP one. Switching AP with CASM improves NGU's performance significantly and stresses the importance of incorporating information over longer trajectories in the representation mechanism for this domain to combat the challenge of partial observability. However, only RECODE is able to take full advantage of the representational power afforded by CASM as it is able to leverage it for both short-term and long-term novelty bonuses.

5.3. Ablations

Concluding our experiments, we perform two ablation studies to gauge the sensitivity of our approach to the presence of noisy observations and the choice of the underlying representation mechanism.

Robustness to observation noise. Noise in the observation space is one of the most significant adversarial conditions exploration methods must to overcome to deliver utility for any practical scenario which always features imperfect sensors. The 'noisy TV problem' (Schmidhuber, 2010; Pathak et al., 2017) is a common metaphor which describes a failure mode of exploration methods getting stuck

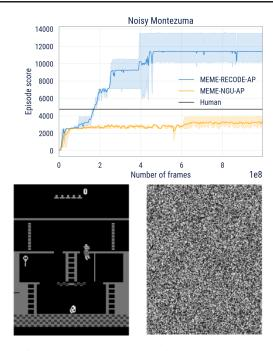


Figure 6: Robustness to observation noise. Top: Performance of RECODE compared to NGU on Noisy Montezuma. Bottom: A frame of Noisy Montezuma where the noise is concatenated to the original frame.

on the prediction of noise as a meaningless signal of novelty. In order to assess our method's robustness w.r.t. observation noise, we construct a noisy version of Montezuma's Revenge by concatenating a frame containing white noise in the range [0, 255] to the game's original 210×160 greyscale observations along the image height dimension. We compare RECODE to NGU in this setting using the same AP backbone to suppress uncontrollable noise on the representation level and assess the sensitivity of the exploration bonus to it. The results of this experiment are presented in Fig. 6. We find that the performance of MEME-NGU-AP deteriorates significantly in the presence of noise. This can be attributed to the fact that NGU relies on RND to compute the long-term exploration bonus, which degenerates to random exploration in the presence of uncontrollable noise (Kapturowski et al., 2018). This effectively restricts the baseline to short-term exploration within one episode. In contrast, RECODE's mean performance is not degraded significantly and achieves a similar score as in Fig. 4, albeit with a higher variance.

Leveraging different representation mechanisms. The experiments on DM-HARD-8 demonstrate the importance of employing more powerful representation learning techniques in more complex, partially observable environments. However, while a richer representation often provides a flat boost to downstream task learning, it cannot solve the exploration problem in itself. In Fig. 7, we compare the contribution of AP and CASM to the aggregated performance

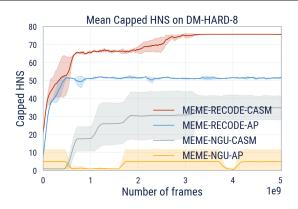


Figure 7: Comparing RECODE and NGU leveraging AP and CASM representations across all DM-HARD-8 tasks using capped human-normalized scores.

of NGU and RECODE on DM-HARD-8. The results consistently demonstrate that CASM is a superior representation to AP in this domain, leading to significant performance gains with both exploration methods. However, RECODE outperforms NGU for both representations, indicating that leveraging the representational power for both short-term and long-term novelty signals is a key benefit of our proposed method.

6. Conclusion

In this paper, we introduce Robust Exploration via Clustering-based Online Density Estimation (RECODE), a principled yet conceptually simple exploration bonus for deep RL agents that allows to perform robust exploration by estimating visitation counts from a slot-based memory. RECODE improves over prior non-parametric exploration methods by increasing the effective memory span by several orders of magnitude using an online clustering mechanism. Our method sets a new state-of-the-art in task performance on two established exploration benchmarks, Atari's hard exploration subset and DM-HARD-8. It is also the first agent to reach the end screen in *Pitfall*! within the time limit which exemplifies RECODE's efficiency of leveraging both long-term (i.e. previous experience) and short-term (i.e. within an episode) novelty signals. Beyond the benchmarks, RECODE's performance also remains unaffected by noisy observations - an adversarial condition which significantly degrades prior approaches such as RND and NGU. Additionally, we show that our method is agnostic to the concrete representation technique chosen for embedding the observations and scales well with increasingly powerful representations, e.g. using multi-step sequence prediction transformers like our proposed CASM architecture. We conclude that RECODE can serve as a simple yet robust drop-in exploration method compatible with any RL agent and representation learning method which directly translates improvements in representation learning to improvements in exploration performance.

References

- Agrawal, S. and Goyal, N. Analysis of thompson sampling for the multi-armed bandit problem. In *Conference on learning theory*, pp. 39–1. JMLR Workshop and Conference Proceedings, 2012.
- Audibert, J.-Y., Bubeck, S., and Munos, R. Best arm identification in multi-armed bandits. In *COLT*, pp. 41–53. Citeseer, 2010.
- Auer, P., Cesa-Bianchi, N., and Fischer, P. Finite-time analysis of the multiarmed bandit problem. *Machine learning*, 47(2):235–256, 2002.
- Azar, M. G., Osband, I., and Munos, R. Minimax regret bounds for reinforcement learning. In *Proceedings of* the 34th International Conference on Machine Learning-Volume 70, pp. 263–272. JMLR. org, 2017.
- Badia, A. P., Piot, B., Kapturowski, S., Sprechmann, P., Vitvitskyi, A., Guo, Z. D., and Blundell, C. Agent57: Outperforming the atari human benchmark. In *International Conference on Machine Learning*, pp. 507–517. PMLR, 2020a.
- Badia, A. P., Sprechmann, P., Vitvitskyi, A., Guo, D., Piot, B., Kapturowski, S., Tieleman, O., Arjovsky, M., Pritzel, A., Bolt, A., and Blundell, C. Never give up: Learning directed exploration strategies. In *International Conference* on Learning Representations, 2020b.
- Barreto, A. M., Precup, D., and Pineau, J. Practical kernelbased reinforcement learning. *The Journal of Machine Learning Research*, 17(1):2372–2441, 2016.
- Bellemare, M., Veness, J., and Talvitie, E. Skip context tree switching. In *International conference on machine learning*, pp. 1458–1466. PMLR, 2014.
- Bellemare, M., Srinivasan, S., Ostrovski, G., Schaul, T., Saxton, D., and Munos, R. Unifying count-based exploration and intrinsic motivation. In *Advances in neural information processing systems*, pp. 1471–1479, 2016.
- Bellemare, M. G., Naddaf, Y., Veness, J., and Bowling, M. The arcade learning environment: An evaluation platform for general agents. *Journal of Artificial Intelligence Research*, 47:253–279, 2013.
- Brafman, R. and Tennenholtz, M. R-max a general polynomial time algorithm for near-optimal reinforcement learning. *Journal of Machine Learning Research*, 3:213– 231, 2003.
- Burda, Y., Edwards, H., Pathak, D., Storkey, A., Darrell, T., and Efros, A. A. Large-scale study of curiosity-driven learning. *arXiv preprint arXiv:1808.04355*, 2018.

- Burda, Y., Edwards, H., Storkey, A., and Klimov, O. Exploration by random network distillation. In *Seventh International Conference on Learning Representations*, pp. 1–17, 2019.
- Chrabaszcz, P., Loshchilov, I., and Hutter, F. Back to basics: Benchmarking canonical evolution strategies for playing atari. *arXiv preprint arXiv:1802.08842*, 2018.
- Daswani, M., Sunehag, P., and Hutter, M. Q-learning for history-based reinforcement learning. In Asian Conference on Machine Learning, pp. 213–228. PMLR, 2013.
- Devlin, J., Chang, M.-W., Lee, K., and Toutanova, K. Bert: Pre-training of deep bidirectional transformers for language understanding. arXiv preprint arXiv:1810.04805, 2018.
- Domingues, O. D., Menard, P., Pirotta, M., Kaufmann, E., and Valko, M. Kernel-based reinforcement learning: A finite-time analysis. In *Proceedings of the 38th International Conference on Machine Learning*, volume 139 of *Proceedings of Machine Learning Research*, pp. 2783– 2792. PMLR, 2021a.
- Domingues, O. D., Tallec, C., Munos, R., and Valko, M. Density-based bonuses on learned representations for reward-free exploration in deep reinforcement learning. In *ICML 2021 Workshop*, 2021b.
- Erraqabi, A., Zhao, M., Machado, M. C., Bengio, Y., Sukhbaatar, S., Denoyer, L., and Lazaric, A. Explorationdriven representation learning in reinforcement learning. In *ICML 2021 Workshop on Unsupervised Reinforcement Learning*, 2021.
- Espeholt, L., Soyer, H., Munos, R., Simonyan, K., Mnih, V., Ward, T., Doron, Y., Firoiu, V., Harley, T., Dunning, I., et al. Impala: Scalable distributed deep-rl with importance weighted actor-learner architectures. In *International conference on machine learning*, pp. 1407–1416. PMLR, 2018.
- Gulcehre, C., Le Paine, T., Shahriari, B., Denil, M., Hoffman, M., Soyer, H., Tanburn, R., Kapturowski, S., Rabinowitz, N., Williams, D., et al. Making efficient use of demonstrations to solve hard exploration problems. In *International conference on learning representations*, 2019.
- Guo, Z. D., Pires, B. A., Piot, B., Grill, J.-B., Altché, F., Munos, R., and Azar, M. G. Bootstrap latent-predictive representations for multitask reinforcement learning. In *International Conference on Machine Learning*, pp. 3875– 3886. PMLR, 2020.

- Guo, Z. D., Azar, M. G., Saade, A., Thakoor, S., Piot, B., Pires, B. A., Valko, M., Mesnard, T., Lattimore, T., and Munos, R. Geometric entropic exploration. *arXiv* preprint arXiv:2101.02055, 2021.
- Guo, Z. D., Thakoor, S., Pîslar, M., Pires, B. A., Altché, F., Tallec, C., Saade, A., Calandriello, D., Grill, J.-B., Tang, Y., et al. Byol-explore: Exploration by bootstrapped prediction. arXiv preprint arXiv:2206.08332, 2022.
- Hazan, E., Kakade, S., Singh, K., and Van Soest, A. Provably efficient maximum entropy exploration. In *International Conference on Machine Learning*, pp. 2681–2691, 2019.
- Hutter, M. Universal artificial intelligence: Sequential decisions based on algorithmic probability. Springer Science & Business Media, 2004.
- Hutter, M. et al. *Feature reinforcement learning: Part I. unstructured MDPs.* De Gruyter Open, 2009.
- Jaksch, T., Ortner, R., and Auer, P. Near-optimal regret bounds for reinforcement learning. *Journal of Machine Learning Research*, 11(Apr):1563–1600, 2010.
- Jin, C., Krishnamurthy, A., Simchowitz, M., and Yu, T. Reward-free exploration for reinforcement learning. In *International Conference on Machine Learning*, pp. 4870– 4879. PMLR, 2020.
- Kaelbling, L. P., Littman, M. L., and Cassandra, A. R. Planning and acting in partially observable stochastic domains. *Artificial Intelligence*, 101:99–134, 5 1998. ISSN 00043702. doi: 10.1016/s0004-3702(98)00023-x.
- Kapturowski, S., Ostrovski, G., Quan, J., Munos, R., and Dabney, W. Recurrent experience replay in distributed reinforcement learning. In *International conference on learning representations*, 2018.
- Kapturowski, S., Campos, V., Jiang, R., Rakićević, N., van Hasselt, H., Blundell, C., and Badia, A. P. Human-level atari 200x faster. arXiv preprint arXiv:2209.07550, 2022.
- Kearns, M. and Singh, S. Near-optimal reinforcement learning in polynomial time. *Machine learning*, 49(2-3):209– 232, 2002.
- Kulis, B. and Jordan, M. I. Revisiting k-means: New algorithms via bayesian nonparametrics. arXiv preprint arXiv:1111.0352, 2011.
- Kveton, B. and Theocharous, G. Kernel-based reinforcement learning on representative states. In *Twenty-Sixth AAAI Conference on Artificial Intelligence*, 2012.
- Lattimore, T. and Szepesvári, C. *Bandit algorithms*. Cambridge University Press, 2020.

- Lee, L., Eysenbach, B., Parisotto, E., Xing, E., Levine, S., and Salakhutdinov, R. Efficient exploration via state marginal matching. arXiv preprint arXiv:1906.05274, 2019.
- Liu, H. and Abbeel, P. Behavior from the void: Unsupervised active pre-training. *Advances in Neural Information Processing Systems*, 34:18459–18473, 2021.
- Machado, M. C., Bellemare, M. G., Talvitie, E., Veness, J., Hausknecht, M., and Bowling, M. Revisiting the arcade learning environment: Evaluation protocols and open problems for general agents. *Journal of Artificial Intelligence Research*, 61:523–562, 2018.
- McCallum, R. A. Instance-based utile distinctions for reinforcement learning with hidden state. In *Machine Learning Proceedings 1995*, pp. 387–395. Elsevier, 1995.
- Mnih, V., Kavukcuoglu, K., Silver, D., Rusu, A. A., Veness, J., Bellemare, M. G., Graves, A., Riedmiller, M., Fidjeland, A. K., Ostrovski, G., et al. Human-level control through deep reinforcement learning. *Nature*, 2015.
- Ormoneit, D. and Sen, Ś. Kernel-based reinforcement learning. *Machine Learning*, 2002.
- Ostrovski, G., Bellemare, M. G., van den Oord, A., and Munos, R. Count-based exploration with neural density models. In *Proceedings of the 34th International Conference on Machine Learning-Volume 70*, pp. 2721–2730. JMLR. org, 2017.
- Parzen, E. On estimation of a probability density function and mode. *The Annals of Mathematical Statistics*, 33, 1962. ISSN 0003-4851. doi: 10.1214/aoms/1177704472.
- Pathak, D., Agrawal, P., Efros, A. A., and Darrell, T. Curiosity-driven exploration by self-supervised prediction. In *Proceedings of the IEEE Conference on Computer Vision and Pattern Recognition Workshops*, pp. 16–17, 2017.
- Pazis, J. and Parr, R. Pac optimal exploration in continuous space markov decision processes. In *Twenty-Seventh AAAI Conference on Artificial Intelligence*, 2013.
- Pong, V. H., Dalal, M., Lin, S., Nair, A., Bahl, S., and Levine, S. Skew-fit: State-covering self-supervised reinforcement learning. arXiv preprint arXiv:1903.03698, 2019.
- Pritzel, A., Uria, B., Srinivasan, S., Puigdomènech, A., Vinyals, O., Hassabis, D., Wierstra, D., and Blundell, C. Neural episodic control. *ICML*, 2017.
- Puterman, M. L. Markov decision processes. *Handbooks in operations research and management science*, 2:331–434, 1990.

- Rosenblatt, M. Remarks on some nonparametric estimates of a density function. *The Annals of Mathematical Statistics*, 27, 1956. ISSN 0003-4851. doi: 10.1214/aoms/1177728190.
- Savinov, N., Raichuk, A., Vincent, D., Marinier, R., Pollefeys, M., Lillicrap, T., and Gelly, S. Episodic curiosity through reachability. In *International Conference on Learning Representations*, 2018.
- Schaul, T., Quan, J., Antonoglou, I., and Silver, D. Prioritized experience replay. CoRR, abs/1511.05952, 2015.
- Schmidhuber, J. Formal theory of creativity, fun, and intrinsic motivation (1990–2010). *IEEE Transactions on Autonomous Mental Development*, 2(3):230–247, 2010.
- Seo, Y., Chen, L., Shin, J., Lee, H., Abbeel, P., and Lee, K. State entropy maximization with random encoders for efficient exploration. In *International Conference on Machine Learning*, pp. 9443–9454. PMLR, 2021.
- Strehl, A. L. and Littman, M. L. An analysis of modelbased interval estimation for markov decision processes. *Journal of Computer and System Sciences*, 74(8):1309– 1331, 2008.
- Sutton, R. S. Learning to predict by the methods of temporal differences. *Machine learning*, 3(1):9–44, 1988.
- Sutton, R. S. and Barto, A. G. Reinforcement learning: An introduction. MIT press, 2018.
- Tang, H., Houthooft, R., Foote, D., Stooke, A., Xi Chen, O., Duan, Y., Schulman, J., DeTurck, F., and Abbeel, P. #Exploration: A study of count-based exploration for deep reinforcement learning. In Advances in Neural Information Processing Systems, 2017. URL https: //proceedings.neurips.cc/paper/2017/file/ 3a20f62a0af1aa152670bab3c602feed-Paper.pdf.
- Tao, R. Y., François-Lavet, V., and Pineau, J. Novelty search in representational space for sample efficient exploration. *Advances in Neural Information Processing Systems*, 33: 8114–8126, 2020.
- Van den Oord, A., Kalchbrenner, N., Espeholt, L., Vinyals, O., Graves, A., et al. Conditional image generation with pixelcnn decoders. *Advances in neural information processing systems*, 29, 2016.
- Van Hasselt, H., Guez, A., and Silver, D. Deep reinforcement learning with double q-learning. In *Proceedings of the AAAI conference on artificial intelligence*, volume 30, 2016.

A. Related Works

In this section, we give a brief and non-exhaustive overview of past works computing visitation counts or estimating densities in RL. We classify them as either parametric or non-parametric.

Parametric methods. Bellemare et al. (2016) and Ostrovski et al. (2017) propose to compute pseudo-visitation counts using density estimators on images such as Context Tree Switching (CTS,Bellemare et al., 2014) or PixelCNN (Van den Oord et al., 2016). On the other hand, Tang et al. (2017) use locality-sensitive hashing to map continuous states to discrete embeddings, where explicit visitation counts are computed. Some methods such as RND (Burda et al., 2019) can be interpreted as estimating implicitly the density of observations by training a neural network to predict the output of a randomly initialized and untrained neural network which operates on the observations. Hazan et al. (2019); Pong et al. (2019); Lee et al. (2019); Guo et al. (2021) propose algorithms that search a policy maximizing the entropy of its induced state-space distribution. In particular, the loss optimized by Guo et al. (2021) allows to compute a density estimate as well as maximizing the entropy. Finally, Domingues et al. (2021b) computes a density estimation on top of learned representations, which are inspired by bonuses used in reward-free finite MDPs.

Non-parametric methods. Non-parametric density estimates that we build on date back to Rosenblatt (1956); Parzen (1962) (Parzen-Rosenblatt window) and are widely used in machine learning as they place very mild assumptions on the data distribution. Non-parametric, kernel-based approaches have been already used in RL and shown to be empirically successful on smaller-scale environments by Kveton & Theocharous (2012) and Barreto et al. (2016) and are theoretically analyzed by Ormoneit & Sen (2002); Pazis & Parr (2013); Domingues et al. (2021a). In NGU (Badia et al., 2020b), Agent57 (Badia et al., 2020a) and MEME (Kapturowski et al., 2022), a non-parametric approach is used to compute a short term reward at the episodic level. Liu & Abbeel (2021) propose an unsupervised pre-training method for reinforcement learning which explores the environment by maximizing a non-parametric entropy computed in an abstract representation space. The authors show improved performance on transfer in Atari games and continous control tasks. See et al. (2021) use random embeddings and a non-parametric approach to estimate the state-visitation entropy, but do not generalize to concurrently learned embeddings. Tao et al. (2020) show that K-NN based exploration can improve exploration and data efficiency in model-based RL. While non-parametric methods are good models for complex data, they come with the challenge of storing and computing densities on the entire data set. We tackle this challenge in Sec. 3 of the main text by proposing a method that estimates visitation counts over a long history of states, allowing our approach to scale to much larger problems than those considered in previous works, and without placing assumptions on the representation, that can be trained concurrently with the exploration process and doesn't need to be fixed a priori.

B. General notation

We consider the usual Reinforcement Learning setting, where an agent interacts with an environment to maximize the sum of discounted rewards, with discount $\gamma \in [0, 1)$, as in Sutton, 1988. In particular, the environment can be described as a Partially-Observable Markov Decision Process (POMDP) (Kaelbling et al., 1998). First, we define a Markov Decision Process (MDP) through a tuple (S, A, T, R), where S is the set of states, A is the set of possible actions, T a transition function, which maps state-actions to distributions over next states, and $R : S \times A \to \mathbb{R}$ is the reward function. In particular, a Markov Decision Process is a discrete-time interaction process (McCallum, 1995; Hutter, 2004; Hutter et al., 2009; Daswani et al., 2013) between an agent and its environment. In a Partially-Observable MDP, the agent does not receive a state from S, but an observation $o \in \Omega$, where \mathcal{O} is the function mapping unobserved states to distributions over observations. An observation o will only contain partial observations about the underlying state $s \in S$. This function can be combined with an intrinsic reward function r_i to enable the exploratory behavior. The environment responds to an agent's action $a \in A$ by performing a transition to a state $s' \sim T(\cdot | s, a)$; the agent receives a new observation $o' \sim \Omega(\cdot | s')$ and a reward $r \sim R(s, a)$. At step t, we can indicate with $h_t = \{o_0, a_1, o_1, \ldots, a_t, o_t\} \in \mathcal{H}_t$ the history of past observations-actions, where $\mathcal{H}_t = \mathcal{H}_{t-1} \times \mathcal{A} \times \mathcal{O}$, $\mathcal{H}_0 = \mathcal{O}$ and the overall history space is $\mathcal{H} = \bigcup_{t \in \mathbb{N}} \mathcal{H}_t$. We consider policies $\pi : \mathcal{H} \to \Delta_A$, that map a history of past observations-actions to a probability distribution over actions.

C. RECODE from a Clustering Point of View

The update rules RECODE's memory structure in Algorithm 1 of the main text can be interpreted as an approximate inference scheme in a latent probabilistic clustering model. We explore this connection here as means to better understand and justify

| 1. | Parameters: |
|-----|--|
| | |
| | Number of clusters $ M $ |
| | Number of nearest cluster centres k |
| | Discounting of counts at each step γ |
| | Distance threshold to propose the creation of a new cluster κ |
| | Probability of accepting the creation of a new cluster η |
| 2: | State: |
| | Threshold to create new cluster (i.e. average cluster distance) $d = 0$ |
| | Cluster centres $m_l = 0 \forall l \in 1 \dots M $ |
| | Cluster counts $c_l = 0 \forall l \in 1 \dots M $ |
| | Indices of k-nearest neighbours of point e: $\text{Neigh}_k(e)$ |
| 3: | Implementation: |
| 4: | for all received embedding $e \in \{e_0, e_1, e_2, \dots\}$ do |
| 5: | Update average inter-cluster distance $d \leftarrow (1-\tau)d + \frac{\tau}{k} \sum_{l \in \text{Neigh}_k(e)} \ m_l - e\ _2^2$ |
| 6: | Discount all cluster-center counts $c_l \leftarrow \gamma c_l \forall l \in 1, \dots, M $ |
| 7: | Find index of nearest cluster center $m_{\star} = \arg \min_{m \in M} \ m_l - e\ _2$ |
| 8: | if $ m_i - e _2^2 > \kappa d$ and with probability η then |
| 9: | Sample index j of cluster center to remove with probability $P(j) \propto 1/c_j^2$ |
| 10: | Find index of nearest cluster center to m_j : $m_{\dagger} = \arg \min_{m \in M, l \neq j} m_l - m_j _2$ |
| 11: | Redistribute the counts of removed cluster center: $c_{\dagger} \leftarrow c_j + c_{\dagger}$ |
| 12: | Replace cluster j with a the new cluster at $e: m_j \leftarrow e, c_j \leftarrow 1$ |
| 13: | else |
| 14: | Update nearest cluster center $m_{\star} \leftarrow \frac{c_{\star}}{c_{\star}+1}\mu_i + \frac{1}{c_{\star}+1}e$ |
| 15: | Update nearest cluster-center count $c_{\star} \leftarrow c_{\star} + 1$ |
| 16: | end if |
| 17: | end for |

the proposed algorithm as a density estimator. The rule has a close connection to the DP-means algorithm of (Kulis & Jordan, 2011), with two key differences:

- the counts of the cluster-centers are discounted at each step, allowing our approach to deal with the non-stationarity of the data due to changes in the policy and the embedding function, effectively reducing the weight of stale cluster-centers in the memory,
- when creating a new cluster-center, we remove an underpopulated one, so as to keep the size of the memory constant.

The adaptations are necessary to accommodate the additional complexities of our setting, which follows a streaming protocol (i.e. data must be explicitly consumed or stored as it arrives, and data that are not stored cannot be accessed again) and is non-stationary (i.e. data are not assumed to be identically distributed as time advances). The clustering algorithm resulting from these adaptations is shown in Algorithm 2. RECODE implements such an algorithm to update the memory, and it also calculates an intrinsic reward for the observed embedding e, as described in Section 3.

C.1. Addressing finite-memory limitations.

We first address the modifications introduced to deal with the memory limitations of the streaming setting: 1) each datum (embedding e_t in our notation) is incorporated into a cluster distribution approximation once, then discarded; 2) the total number of clusters is stochastically projected down onto an upper limit on the number of clusters (otherwise they would grow without bound–albeit progressively more slowly). Both modifications allow our method to maintain constant space

complexity in the face of an infinite stream of data.

The *step-wise* justification of the Algorithm 2 is relative straightforward. At step t, for embedding e_t , we show that the following objective is minimised:

$$\min_{l \in 1, ..., |M|} \|m_l - e_t\|_2^2$$
s.t. $\|m_l - e_t\|_2^2 \le \kappa d$
(6)

Working backwards: updating the cluster center reduces the objective directly and will not violate the constraint (unless it was already in violation; this excluded in the precondition of this branch). This accounts for the "else" branch. The "if" branch introduces a new cluster center precisely at e_t , thus equation 6 is minimised completely: it is zero for this branch. Finally, selecting the index of the nearest cluster center directly minimises placement of the branch according to equation 6, ignoring the constraint (which is latest ensured by the "if/else"). Note that the hard constraint of equation 6 takes the place of the soft cluster penalty of DP-means (Kulis & Jordan, 2011).

The updates to the cluster centers, unlike k-means and DP-means, are done in an exponentially-weighted moving average of the embeddings, rather than as global optimisation step utilising all of the data. Consequently, and importantly, what happens to equation 6 evaluated for e_s , where $s \neq t$, is of significant interest, as objectives for k-means and DP-means account for all data, rather than a single datum.

We tested the qualitative behavior of different removal strategies in Fig. 8. This study suggested that a stochastic removal of a cluster with probability $\propto c^{-2}$ was more stable and better tracked a non-stationary distribution. The intuition we got from these toy examples is also confirmed in ablation experiments ran on the Atari environment, as shown in Fig. 9, where we compare RECODE runs with different removal rules.

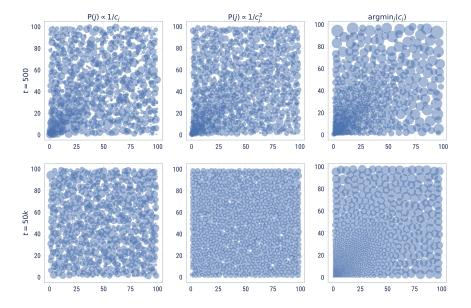


Figure 8: Effect of removal strategy on evolution of cluster centers and counts (with counts corresponding to the size of the marker). At each timestep t we sample a batch of 64 2D-embeddings from a square of side min(100, t). After t = 100 the distribution remains stationary and we would like the distribution of cluster centers and counts to be to become approximately uniform after enough time has passed. For a deterministic removal strategy which selects the clusters with the lowest counts, the cluster centers can remain skewed long after the distribution has stopped changing. For both probabilistic removal strategies, the cluster centers become approximately uniform, but only for the $1/c_j^2$ removal strategy we observe that both cluster centers and counts become uniform. Note that we use a discount of $\gamma = 0.9999$.

Unlocking the Power of Representations in Long-term Novelty-based Exploration

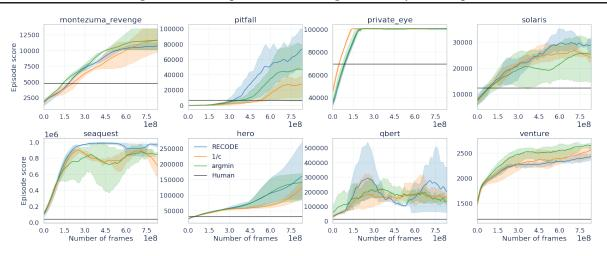


Figure 9: Effect of removal strategy on performance. All choices of removal strategy considered result in a viable algorithm, but there are some environments (most notably *Pitfall*!) where the chosen strategy of $1/c^2$ appears to be more robust.

C.2. Dealing with non-stationary embedding distributions.

We now turn to the question of how to deal with the non-stationarity of the embedding distribution. We introduced the following modifications to deal with the non-stationarity of our data stream:

- 1. the cluster count decays,
- 2. two clusters can be merged to accommodate a new one,
- 3. the use of an exponentially weighted moving average update of cluster centers.

In k-means, all of the data are retained. This makes k-means costly: at each step of fitting the entire data set is examined to update the cluster assignments and update the cluster means. Instead, we take a distributional approximation to the data associated with each cluster, and when re-adjusting cluster assignments according to equation 6, we do so in terms of this distributional approximation.

In particular, each cluster is approximated by a Gaussian distribution with precision 1 and whose mean is unknown but with prior zero and precision 1. Specifically:

$$\mu_l \sim \mathcal{N}(0, c_0)$$
$$e_i | \mu_l \sim \mathcal{N}(\mu_l, 1)$$

where $\mathcal{N}(\mu, \tau)$ denotes a Gaussian (or normal) distribution with mean μ and precision τ (precision is the inverse variance). Since the prior on μ_l is conjugate to the likelihood on e_i , we know that the posterior on m_l will have the form $\mathcal{N}(\mu_l, c_l)$. Updating this posterior with a single embedding e_i has the form:

$$m \leftarrow \frac{c_l}{c_l+1}m + \frac{1}{c_l+1}e_i$$
$$c_l \leftarrow c_l+1$$

This is precisely the update in Algorithm 2.

Note that in this model, the counts c_l are also the precision parameters of the distribution, representing the inverse spread (or the concentration) of each cluster. At each step of Algorithm 2, these counts are decayed. Effectively, this causes the variance of the distribution representing each cluster to spread out: thus at each time step, each cluster becomes less concentrated and more uncertain about which data points belong to it. The hyperparameter γ captures the rate of diffusion of all clusters in this manner. This uncertainty increase applied at each step acts as a "forgetting" mechanism that helps the algorithm to deal with a changing data distribution.

Cluster re-sampling, as already justified for e_t above in terms of equation 6, ensures that the number of clusters is bounded by |M|. There are two details to examine: what is merged, and how it is merged. As $c_j \mapsto 0$, the probability assigned by the Gaussian likelihood of cluster j to any new datum approaches zero also, thus the cluster with the lowest counts is likely to have the least impact on future density estimates (as it is most diffuse). When $c_j \gg 0$, however, it is not so clear which cluster should be removed. Therefore, we stochastically select which cluster to remove with probability inversely proportional to the square of the counts (using the square of the counts emphasizes small differences in counts more than $1/c_j$). The cluster could potentially be removed completely, but we instead choose to re-assign its counts to the nearest cluster as we experimentally found this strategy to be less sensitive to the choice of hyperparameters.

To help build some intuition about the effects of the discount factor, we illustrate its effects on a toy example with a non-stationary embedding distribution in Fig. 10. We find that tuning the discount γ allows to smoothly interpolate between short-term and long-term memory.

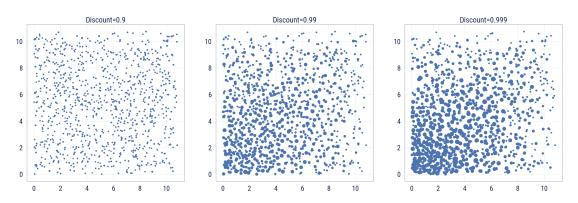


Figure 10: Non-stationary density estimation using RECODE on a toy example. For step t = 0, ..., 100, we sample a batch of 64 2D-embeddings uniformly from the square of side $1 + \sqrt{t}$. The support of the embedding distribution therefore expands over time to simulate a non-stationary distribution similar to the distribution of states visited by an RL agent over the course of exploration. We plot the atoms learned by RECODE with a size proportional to their count. We find that for a small enough discount, RECODE exhibits a short-term memory, accurately approximating the distribution of the final distribution. As we increase the discount, RECODE exhibits a longer-term memory, approximating the historical density of states, as can be seen by the concentration of probability mass in the bottom-left corner.

To confirm the practical necessity of cluster discount, we perform additional ablations on the Atari environment. If we don't train the representation during the exploration, but start with a pretrained one, we see that RECODE can perform reasonably well also without using discount (see Fig. 12). However, as shown in Fig. 11, as soon as we also train the representation at the same time, the ability to forget old observations allows to compensate distribution-shift and achieves quite better performance.

Unlocking the Power of Representations in Long-term Novelty-based Exploration

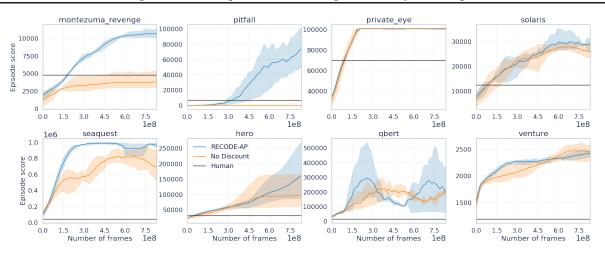


Figure 11: Effect of discount on performance. As embeddings evolve throughout the training it may happen that older clusters stop being meaningful under the current representation. Deactivating the discount (i.e. $\gamma = 1$) results in a significant degradation in performance, especially in hard-exploration settings like *Montezuma's Revenge* and *Pitfall!*.

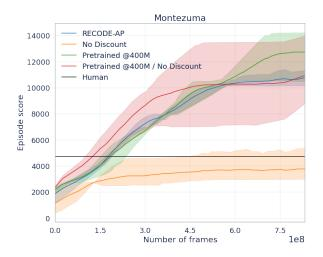


Figure 12: Pretrained vs concurrently-trained embeddings and sensitivity to discount. We take a snapshot of the embeddings at 400M frames and then the agent is trained again from scratch with these frozen embeddings. We find that we can achieve similar performance even with a $\gamma = 1$ (i.e. no discount). Interestingly, we also observe that the agent can achieve much higher scores than those the original agent had achieved at the time the snapshot was taken.

D. Analyzing Exploration with RECODE

In this section, we present a simple example to show a simple example to illustrate how the exploration process unfolds for RECODE. We use a variant of the *Random Disco Maze*: a grid-world environment proposed in Badia et al., 2020b to show the the importance of estimating the exploration bonus using a controllable state representation, depicted in Fig. 13 (left). The agent starts each episode in a fixed position of a fully observable maze of size 21x21. The agent can take four actions {left, right, up, down}. The episode ends if the agent steps into a wall, reaches the goal state or reaches a maximum of 500 steps.

Crucially the environment presents random variation in the color of each wall fragment at every time step. Specifically, the color of each wall fragment is randomly and independently selected from a set of five possible colors. This introduces a great deal of irrelevant variability into the system, which presents a serious challenge to exploration bonus methods based on novelty. The reason for this is that the agent will never see the same exact state twice, as the colors of the wall fragments will always be different each time step.

We ran RECODE for 100 million steps. The agent is able to find the goal after collecting around 50 to 60 million steps. In Fig. 13 (right) shows how the distribution of clusters changes as the agent explore this environment. As the agent always starts in the same position (bottom-left corner of the maze), the distribution is heavily skewed towards over-representing this points. We can see that as time progresses the cluster centers uniformly cover all the maze.




Figure 13: (Left) Random Disco Maze (Right) Evolution of the distribution of the clusters learned by RECODE over time, see text for details.

We investigate how far back the memory of RECODE goes in *Montezuma's Revenge*. The results are shown in Fig. 14. We find that the distribution of the age of the clusters learned by RECODE (i.e. how many steps ago each atom has been inserted in the memory) exhibits a mode around $2 \cdot 10^6$ actor steps, which corresponds to hundreds of episodes, with a significant number of clusters ten times older than that. We remind that NGU's short-term non-parametric novelty estimated at most one episode (red line in the Figure).

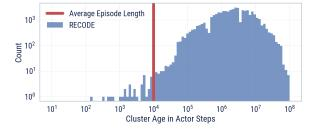


Figure 14: Age distribution of the clusters learned by RECODE on *Montezuma's Revenge*. RECODE's memory horizon spans much more than a single episode. We set $\gamma = 0.999$ as in the experiments of Fig. 4. We indicate in red the average length of an episode, showing that in this setting, RECODE's memory reaches back thousands of episodes.

E. Hyper-parameters

Here we show the precise hyper-parameter values used in our experiment, Table 1 for Atari and Table 2 for DM-HARD-8 We omit hypers which do not differ from the base agent, MEME (Kapturowski et al., 2022).

| Parameter | Value |
|-------------------------------------|------------------------------|
| RECODE memory size | 5×10^4 |
| RECODE discount γ | 0.999 |
| RECODE insertion probability η | 0.05 |
| RECODE relative tolerance κ | 0.2 |
| RECODE reward constant c | 0.01 |
| RECODE decay rate $	au$ | 0.9999 |
| RECODE neighbors k | 20 |
| IM Reward Scale β_{IM} | 1.0 |
| Max Discount | 0.9997 |
| Min Discount | 0.97 |
| Replay Period | 80 |
| Trace Length | 160 |
| Replay Ratio | 6.0 |
| Replay Capacity | 2×10^5 trajectories |
| Batch Size | 64 |
| RL Adam Learning Rate | 3×10^{-4} |
| Emedding Adam Learning Rate | 6×10^{-4} |
| RL Weight Decay | 0.05 |
| Embedding Weight Decay | 0.05 |
| RL Torso initial stride | 4 |
| RL Torso num blocks | (2, 3, 4, 4) |
| RL Torso num channels | (64, 128, 128, 64) |
| RL Torso strides | (1, 2, 2, 2) |

Table 1: Atari Hyper-parameters.

| Parameter | Value |
|-------------------------------------|--------------------|
| RECODE memory size | 2×10^5 |
| RECODE discount γ | 0.997 |
| RECODE insertion probability η | 0.2 |
| RECODE relative tolerance κ | 0.2 |
| RECODE reward constant c | 0.01 |
| RECODE decay rate $	au$ | 0.9999 |
| RECODE neighbors k | 20 |
| IM Reward Scale β_{IM} | 0.1 |
| Max Discount | 0.997 |
| Min Discount | 0.97 |
| Replay Period | 40 |
| Trace Length | 80 |
| Replay Ratio | 2.0 |
| Replay Capacity | 5000 trajectories |
| Batch Size | 128 |
| RL Adam Learning Rate | 1×10^{-4} |
| Embedding Adam Learning Rate | 3×10^{-4} |
| RL Weight Decay | 0.1 |
| Embedding Weight Decay | 0.1 |
| RL Torso initial stride | 2 |
| RL Torso num blocks | (2, 4, 12, 6) |
| RL Torso num channels | (64, 128, 128, 64) |
| RL Torso strides | (1, 2, 2, 2) |

Table 2: DM-HARD-8 Hyper-parameters.

Table 3: CASM Hyper-parameters.

| Parameter | Value |
|--------------------------|--------------------|
| Transformer Type | GatedTransformerXL |
| State Mask Rate | 0.8 |
| Num Masks Per Trajectory | 4 |
| Action Embedding Size | 32 |
| Num Layers | 2 |
| Attention Size | 128 |
| Num Attention Heads | 4 |
| MLP Hidden Sizes | (512,) |
| Predictor Hidden Sizes | (128,) |

F. Architecture of a distributed agent using RECODE

_

We now detail how RECODE can be efficiently integrated in a typical distributed RL agent (Espeholt et al., 2018; Kapturowski et al., 2018) that comprises several processes that run in parallel and interact with each other, allowing for large-scale experiments. Classically, a Learner performs gradient steps to train a policy π_{θ} and an embedding (representation) function f_{θ} , forwarding the parameters θ to an Inference Worker. A collection of independent Actors query the inference worker for actions that they execute in the environment and send the resulting transitions to the Learner, optionally through a

(prioritized) Replay (Mnih et al., 2015; Schaul et al., 2015). When using RECODE, the Actors additionally communicate with a shared Memory implementing Algorithm 1: at each step t, they query from the Inference Server an embedding $f_{\theta}(h_t)$ of their history and send it to the shared Memory which returns an intrinsic reward r_t that is then added to the extrinsic reward to train the policy in the Learner process. A diagram giving an overview of the typical architecture of a distributed agent using RECODE is given in Figure 15.

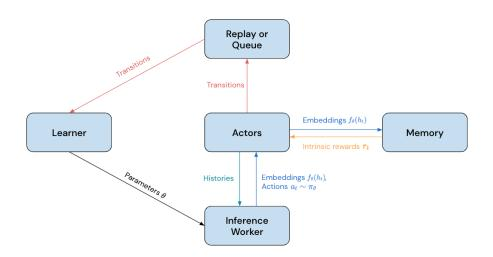


Figure 15: Overview of the architecture of a distributed agent using RECODE.

G. Agent Taxonomy

All methods evaluated in the experiments in the main paper and the extended experiments in App. K are composed by three main components.

- A base agent that oversees the overall RL learning process (e.g., executing actions and collection observations, computing adjusted returns, updating the policy, ...). We focus on MEME (Kapturowski et al., 2022), a recent improvement over Agent57 (Badia et al., 2020a) that achieves much greater sample efficiency and is the current state-of-the-art on Atari, and a VMPO-based agent (Guo et al., 2022) that is the current state-of-the-art on DM-HARD-8.
- A representation learning mechanism to generate observation embeddings which are fed to the intrinsic reward generator. We consider both Action Prediction (AP) and CASM embeddings. Note that some intrinsic reward modules cannot make effective use of the representation learning module (e.g., RND), while others merge both second and third module in a single approach (e.g., BYOL-Explore)
- An algorithm to generate intrinsic rewards. In addition to RECODE, we also consider the recent BYOL-Explore (Guo et al., 2022), NGU (Badia et al., 2020b) and NGU's two building blocks, RND (Burda et al., 2019) and Episodic Memory (EMM) (Pritzel et al., 2017).

For example, in our more detailed taxonomy the original MEME agent described in (Kapturowski et al., 2022) is denoted as the MEME-NGU-AP baseline, and compared against our novel MEME-RECODE-AP agent where the only modifications is the changed exploration reward. Table K reports more details on all combinations available present in our experiments.

| Agent name | | Base agent | Intrinsic reward | Representation learning |
|-------------------|----------------------------|------------|------------------|-------------------------|
| MEME-NGU-AP | (Kapturowski et al., 2022) | MEME | NGU | AP |
| MEME-RND | (ablation) | MEME | RND | N/A ^(a) |
| MEME-EMM-AP | (ablation) | MEME | EMM | AP |
| MEME-RNDonAP | (ablation) | MEME | RND | AP ^(b) |
| MEME-RECODE-AP | (this paper) | MEME | RECODE | AP |
| MEME-RECODE-CASM | (this paper) | MEME | RECODE | CASM |
| MEME-NGU-CASM | (ablation) | MEME | NGU | CASM |
| VMPO-BYOL-Explore | (Guo et al., 2022) | VMPO | BYOL-Explore | BYOL-Explore (c) |

Table 4: Taxonomy of agents used in the experiments.

(a) As in the original paper RND takes as input raw observations.

(b) To test RND's ability to cope with non-stationary representations, we train an AP encoder concurrently with the policy and use it to create embeddings of the observations that are fed in RND (i.e., running RND on top of AP).(c) The BYOL-Explore mechanism internally trains a neural network to predict the dynamical evolution of the observations. This provides the agent with both a reward/novelty signal (prediction error) as well as an embedded representation of the observations (that can be extracted from the last few layers of the network).

H. Exploration in the DM-HARD-8 environment

The three-dimensional tasks in DM-HARD-8 can have an extremely large state space to explore. Consider for example the Baseball task, as shown in Fig. 16: the agent needs to look at the scene, find the bat, pick it up, throw the ball down, pick up the ball and be able to get the apple.




Figure 16: First-person-view snapshots of an agent solving the DM-HARD-8 Baseball task. Images are ordered chronologically from left to right and top to bottom. Each image depicts a specific stage of the task. The agent must interact with specific objects in the environment in order to solve the task.

I. Aggregated Results

In this section, we show the aggregated results over all different environments, both for the Atari suite and for DM-HARD-8. To ensure that no single environment dominates due to larger reward scales we use the Human Normalized Score (Mnih et al., 2015) in each environment, and then cap scores above 100% prior to averaging.

As Fig. 17 shows, (Left), the uncapped score can swing significantly over time, which in this case is simply an artifact the high variance present in Q^*bert . This variance arises due to a bug in Q^*bert , which allows for much larger scores to be obtained if exploited.

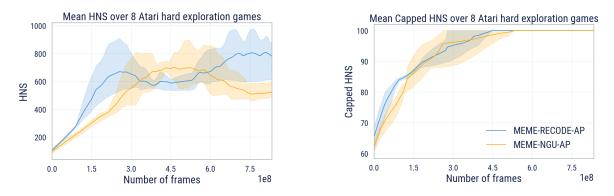


Figure 17: Aggregated results on Atari. (Left): Mean Human-Normalized Scores of MEME-RECODE-AP compared to MEME-NGU-AP on Atari games. (Right): Capped Human-Normalized Scores.

In Fig 18, we present our main results aggregated over all environments in each DM-HARD-8 task suite. Table 5 summarizes the results and compares the performance of the RECODE novelty reward mechanism with that of NGU. We emphasize how effective our approach is when applied to three-dimensional environments like DM-HARD-8, if compared to alternatives like BYOL-Explore.

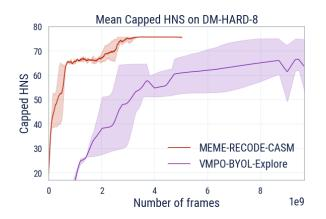


Figure 18: Aggregated results on DM-HARD-8. Mean Capped Human-Normalized Scores of MEME-RECODE-CASM are compared to VMPO-BYOL-Explore.

| Table 5: | : Aggregated results over DM-HARD-8 environment tasks. | |
|----------|--|--|
| | | |

| Game | Human | MEME-NGU-AP | MEME-NGU-CASM | MEME-RECODE-AP | MEME-RECODE-CASM |
|-------------------|-------|---------------|----------------|------------------------------------|------------------------------------|
| Baseball | 7.90 | 0.00 ± 0.00 | 0.00 ± 0.00 | $\textbf{10.00} \pm \textbf{0.00}$ | $\textbf{10.00} \pm \textbf{0.00}$ |
| Drawbridge | 12.30 | 0.00 ± 0.00 | 4.15 ± 6.62 | 12.41 ± 0.07 | $\textbf{12.86} \pm \textbf{0.13}$ |
| Navigate Cubes | 7.80 | 3.33 ± 5.33 | 9.76 ± 0.25 | $\textbf{10.00} \pm \textbf{0.00}$ | $\textbf{10.00} \pm \textbf{0.00}$ |
| Push Blocks | 8.40 | 0.00 ± 0.00 | 0.24 ± 0.24 | 1.07 ± 0.62 | 4.06 ± 2.14 |
| Remember Sensor | 7.60 | 0.00 ± 0.00 | 0.00 ± 0.00 | 0.00 ± 0.00 | 0.00 ± 0.00 |
| Throw Across | 5.70 | 0.00 ± 0.00 | 0.00 ± 0.00 | 0.00 ± 0.00 | $\textbf{9.72} \pm \textbf{0.31}$ |
| Wall Sensor | 9.10 | 0.00 ± 0.00 | 0.00 ± 0.00 | $\textbf{10.00} \pm \textbf{0.00}$ | $\textbf{10.00} \pm \textbf{0.00}$ |
| Wall Sensor Stack | 8.60 | 0.00 ± 0.00 | 0.00 ± 0.00 | 0.00 ± 0.00 | 0.00 ± 0.00 |

J. Multitask Experiments

We also implemented RECODE in a VMPO-based agent similar to the one used with BYOL-Explore (Guo et al., 2022), and compared our performance with BYOL-Explore in the multi-task setting. This experiment serves two different purposes. First, this demonstrates the generality of our exploration bonus, that is shown to be useful in widely different RL agents, be they value-based or policy-based. Second, we can do a direct comparison with the state of the art BYOL-Explore agent in the multi-task settings. However, we note that the representation learning technique used in this experiment, 1-step Action Prediction, is based on a feed-forward embedding that discards past history, and may therefore not be the best fit for exploration in Partially Observable MDPs (POMDPs). Still, Fig. 19 shows that RECODE's performance is competitive with that of BYOL-Explore, with only one level missing to match its performance. Improving this performance using better-suited representations, such as CASM, is left for future work.

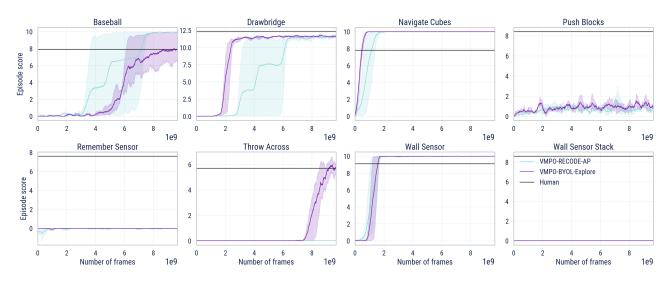


Figure 19: Performance of RECODE compared to BYOL-Explore on the multi-task version of DM-HARD-8. Our RECODE implementation in this experiments is based on VMPO, using a continuous action set.

K. Additional ablation studies

K.1. CASM masking

Here we analyze the performance of our technique when removing the masking strategy in CASM (see main text). For each element of the sequence, instead of providing either the embedded observation or the action, we always provide both, making the classifier upstream task too simple. Masking allows to provide extra context (with respect to action-prediction) while keeping the prediction task hard enough to require the encoding of high-level features in the representation.

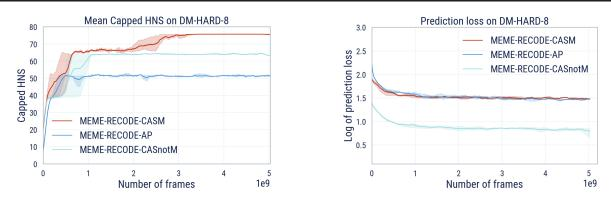


Figure 20: CASM masking ablation. (Left): CASnotM is CASM without any masking applied to the trajectory. Even by itself, the extra context provides a clear advantage over AP, but the masking strategy is essential to solve Push Block. (Right): The loss for CASnotM is much lower than for both AP and CASM suggesting that the additional context without any masking makes the prediction task easier (but leading to a less robust representation).

K.2. RND on top of Action Prediction Embeddings

We adapt RND to leverage trained action-prediction embeddings, which we refer to as RNDonAP. To that effect, we use a randomly initialized Multi-Layer Perceptron (MLP) to perform a random projection of the embedding, and use a second, trained MLP, to reconstruct this random projection. The reconstruction error provides an intrinsic reward for exploration, which we normalize by a running estimate if its standard deviation as in (Burda et al., 2019). We find that the resulting agent is unable to solve some of the hardest exploration games such as Montezuma's Revenge or Pitfall. The results of this ablation is shown in Fig. 21. Experiments with pre-trained embeddings do seem to indicate that RNDonAP can obtain stronger performance in this setting, but the inability to concurrently train the embeddings greatly limits the general applicability of the method.

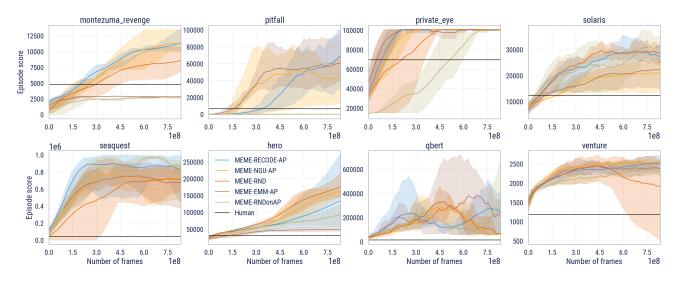


Figure 21: Performance of RECODE compared to MEME and its ablations on 8 hard exploration Atari games. We find that this approach does not allow to solve some of the hardest games such as *Montezuma's Revenge* or *Pitfall!*

One possible explanation of this failure is the fact that a large RND error can be caused by either the observation of a new state, or a drift in the representation of an already observed one. The failure of RND to disentangle these two effects results in poor exploration.

K.3. RECODE on top of BYOL embeddings

To further show RECODE robustness to change of representation, in Fig. 22, we compare the performance of the RECODE embedding on top of an action-prediction representation with respect to a BYOL representation (as in Guo et al. (2022)).

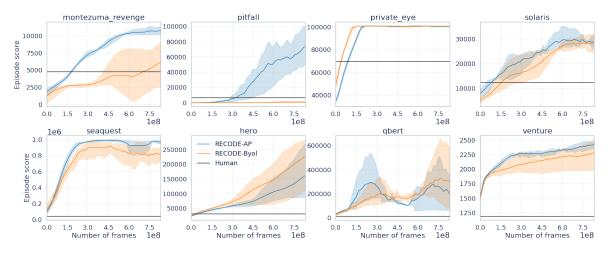


Figure 22: Comparison of RECODE with AP vs BYOL embeddings. We observe that RECODE is able to leverage BYOL embeddings to achieve superhuman performance on *Montezuma's Revenge* and achieve positive scores on *Pitfall!*, though significantly underperforming compared to AP embeddings. For BYOL, we sweeped over embedding sizes of {32, 128, 512} and report the best performing size, 32.