MMViT: Multiscale Multiview Vision Transformers

Yuchen Liu^{1,2}, Natasha Ong¹, Kaiyan Peng¹, Bo Xiong¹, Qifan Wang¹, Rui Hou¹, Madian Khabsa¹, Kaiyue Yang¹, David Liu¹, Donald S. Williamson³, Hanchao Yu¹

¹ Meta Platforms Inc., ² Indiana University Bloomington, ³ The Ohio State University

liu477@iu.edu, natashasaki@meta.com, kaiyanp@meta.com, bxiong@meta.com, wqfcr@meta.com, rayhou@meta.com, mkhabsa@meta.com, kaiyue@meta.com, davidportal@meta.com, williamson.413@osu.edu, hanchaoyu@meta.com

Abstract

We present Multiscale Multiview Vision Transformers (MMViT), which introduces multiscale feature maps and multiview encodings to transformer models. Our model encodes different views of the input signal and builds several channelresolution feature stages to process the multiple views of the input at different resolutions in parallel. At each scale stage, we use a cross-attention block to fuse information across different views. This enables the MMViT model to acquire complex high-dimensional representations of the input at different resolutions. The proposed model can serve as a backbone model in multiple domains. We demonstrate the effectiveness of MMViT on audio and image classification tasks, achieving state-of-theart results.

Index Terms: audio representation learning, audio transformer, vision transformer

1. Introduction

In recent years, convolutional neural networks have been the dominant models for representation learning across multiple domains [1, 2, 3, 4, 5]. However, recent research has demonstrated a significant shift towards transformer-based architectures for representation learning [6, 7, 8, 9, 10]. Transformers, introduced in [11], have shown superior performance and scalability with large-scale data. Transformers utilize self-attention mechanisms to effectively capture long-range dependencies and extract contextual information from the input sequence. Therefore, transformers are more suitable for tasks that require modeling of complex relationships and dependencies among the input features.

The recent shift towards transformer-based architectures for representation learning has been driven by several breakthroughs in the field, such as the success of transformer-based models like Vision-Transformer (ViT) [7] in computer vision. This concept was quickly applied to audio as well [12]. Researchers have built on Vision Transformers by adding several promising upgrades. One class of upgrades is the Multiscale Vision Transformer (MViT) [13], which has been shown to build multiscale feature hierarchies with transformer models. The multiscale pyramid of features employed by MViT enable the model to progressively change the spatio-temporal resolution of the input features, expanding feature complexity while reducing visual resolution. This approach allows MViT models to achieve better performance on both video and image recognition tasks while also reducing the inference cost in terms of FLOPs. Another class of upgrades that researchers have explored is the multiview vision transformer. An example of such a model is the Multiview Transformers for Video Recognition (MTV) [14] model developed by Google. Unlike the pyramidbased approach, the MTV model employs separate encoders to represent different views of the input video, and uses lateral connections to fuse information across views. The different views are generated by tokenizing the video using tubelets of varying sizes. These multiview models have shown promising results in video recognition tasks, demonstrating the potential for transformer-based architectures to handle complex spatiotemporal relationships.

We present a novel transformer-based model called Multiscale Multiview Vision Transformers (MMViT) that combines the strengths of the MViT and MTV models. Unlike the original MViT model, which only applies self-attention on the input, MMViT improves upon it by introducing a cross-attention layer at each scale stage to merge information from multiple views. This enables the MMViT model to acquire multi-resolution temporal context at each scale stage by processing multiple views of the input at different resolutions in parallel. Additionally, the MMViT model uses a hierarchical scaling system to increase channel size and reduce spatial resolution, generating high-dimensional complex features as the network deepens. By employing multiscale and multiview features, the MMViT model enhances its representation learning capability and overall performance.

Our model is a versatile architecture that can be applied to multiple domains. In this paper, we focus on audio and image classification. For audio data, the input can be transformed into a 2D image representation (a spectrogram). On the other hand, images are already naturally represented as 2D images, making them compatible with the MMViT model. We begin by training and testing the MMViT model on image classification tasks using the widely-used ImageNet1K dataset [15]. After achieving competitive performance, we transfer the knowledge learned from the image model to the MMViT model for audio classification tasks using the Audioset dataset [16]. To prevent overfitting in the audio MMViT model, we propose an audio-specific Cut-Mix method. Our results demonstrate that the MMViT model achieves state-of-the-art performance on both audio and image classification tasks, outperforming several baselines. Moreover, the multiscale and multiview features can effectively represent complex input signals in a more interpretable and efficient manner. This makes the proposed MMViT model applicable to other modalities, such as video and text. We believe that the MMViT model presents a new and effective approach to representation learning, which can be widely used in various downstream applications, including video recognition and object detection.

2. Related Work

Representation learning using transformer-based models becomes increasingly popular in various domains, including au-

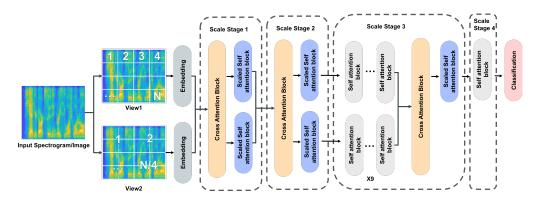


Figure 1: An overview of the 16-block MMViT model. The input spectrogram is first patchified into two views with different resolutions. Both views are then encoded with a learnable spatio-temporal positional encoding layer. The embedded features pass through four scale stages, each with multiple transformer blocks. The second-to-last block of each stage except the last stage is used to fuses the information from both views using cross-attention, while the last block uses scaled self-attention to reduce spatio-temporal resolution and increase feature channels. The other blocks use regular self-attention.

dio and image data. Initially, transformer-based models were mainly used in natural language processing [6, 17, 18, 19]. However, with the advent of Vision Transformer (ViT) [7], transformer-based models have been directly applied to image classification tasks by treating image patches as word embeddings. To further enhance the ViT's effectiveness with smaller datasets, DeiT [20] proposed various training strategies. Similarly, Swin Transformer [21] introduced a hierarchical Transformer architecture that uses shifted windows to further improve the model. The Multiscale Vision Transformers [13] utilized multi-head pooling attention on video and image recognition tasks and achieved similar results. In contrast, Multiview Transformers [14] proposed a separate encoder to represent different views of the input and fuse the information at the same level horizontally through lateral connections, instead of scaling the input throughout the network.

The ViT approach has also been applied to the audio domain. Gong *et al.* were among the first to use ViT for audio data by treating audio spectrograms as images and createt the Audio Spectrogram Transformer (AST) model [12]. The study found that cross-modality transfer learning works well on audio tasks by using pre-trained models from computer vision and overlapping patches from audio spectrograms for fine-tuning. Khaled *et al.* further optimized and regularized the AST model by using Patchout to reduce the computation and memory complexity of training transformers for audio [22]. Another approach, called HTS-AT [23], used a hierarchical structure to decrease the size of the model and shorten the training time required by audio spectrogram transformers.

3. Approach

In this section, we present an overview of the model architecture and experimental methodology used in the proposed MMViT model (see Figure 1).

3.1. Input and Embedding

For both image and audio classification tasks, we represent the input as a two-dimensional image. For audio input, we utilize the log Mel filterbank features as the input image for MMViT. The input image dimension can be expressed in the form of $C \times H \times W$, where C refers to the channel size. Specifically, C = 3 for image input and C = 1 for audio input.

To generate distinct views of the input image at varying res-

olutions, we initially patchify the input images into two views using 2D convolutional operations. The final number of patches for each view is determined by the chosen stride during the convolution process. We double the stride for both height and width for the second view, resulting in the patch number for the second view being a quarter of the first view. For this study, the first view of the input data is convolved using a kernel size of [9,9] and a stride of [2,2]. The second view, on the other hand, uses a kernel size and stride of [13,13] and [4,4], respectively. It's worth noting that, unlike traditional ViT, our patchification process introduces overlap by utilizing a kernel size that is larger than stride. This approach ensures that the resulting patches encompass a greater amount of contextual information from surrounding pixels than traditional ViT. This procedure enables the MMViT model to capture and integrate information in parallel within subsequent transformer blocks, which is crucial for achieving high performance in image and audio classification tasks.

Subsequently, we apply a learnable spatio-temporal cls positional encoding¹ to both generated views, with one positional encoding computed separately for spatial patches and temporal sequences. This positional encoding process helps the model encode positional information and overcome permutation invariance. Similar to other transformer-based embedding models [6], we append a [*CLS*] token solely to the beginning of the first view. This [*CLS*] token serves as the input for the classification head to predict the classification outcome. As a result, the output size for the first view following the embedding layer is $E \times (\frac{H}{2} \times \frac{W}{2} + 1)$, where *E* denotes the embedding size and the addition of +1 accounts for the [*CLS*] token. In contrast, for view 2, the output size after patchification and positional embedding process is $E \times \frac{H}{4} \times \frac{W}{4}$.

3.2. Scale Stage

Similar to MViT, the scale stage in MMViT refers to a group of transformer blocks that function at the same scale and possess identical resolution across space-temporal dimensions and channels. Our proposed MMViT architecture comprises four scale stages and a total of 16 layers of transformer blocks with 2 views processed in each layer. At each scale stage, n self-attention blocks are followed by a cross-attention block and a

¹https://pytorchvideo.readthedocs.io/en/ latest/api/layers/layers.html

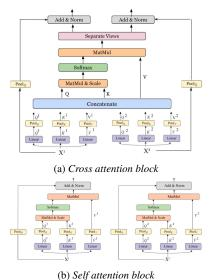


Figure 2: *MMViT blocks structure for a) cross attention block which fuses information between two views at the same stage; b) self-attention layer for two views with multi-head pooling attention equivalent to a MViT block [13].*

scaled self-attention block. The value of n are [0,0,9,1] for each scale stage, respectively. The space-temporal dimensions and channel size are only modified at scaled self-attention blocks. To summarize, the proposed MMViT model is composed of cross-attention blocks located at layers 1, 3, and 14, scaled self-attention blocks located at layers 2, 4, and 15, and self-attention blocks situated at layers 5-13 and 16. A detailed structural breakdown of each block is provided in Figure 2.

3.2.1. Self-attention Block

Each self-attention layer in our architecture generates identical self-attention blocks same as the number of views showed in Figure 2b, which is equivalent to the MViT block described in [13]. Each of these blocks corresponds to a particular view, and each view is processed separately through its own transformer tower using Multi-Head Pooling Attention (MHPA). To begin with, the input view X_i generates its own \hat{Q}_i , \hat{K}_i , \hat{V}_i pair through separate linear layers. The pooling operator is then applied to each pair to produce Q_i , K_i , V_i . The pooling operation $P = (\cdot; \theta)$ is implemented using a convolutional operator with a parameter set of (kernel, stride, padding) and can be expressed as:

$$\begin{aligned} \text{PoolingAttention}(\cdot) &= \\ \text{Softmax} \left(\mathcal{P}\left(Q_i; \theta_{Q_i}\right) \mathcal{P}\left(K_i; \theta_{K_i}\right)^T \sqrt{d} \right) \mathcal{P}\left(V_i; \theta_{V_i}\right) \end{aligned} \tag{1}$$

At the last block of each scale stage except the last stage, the scaled self-attention block uses the $\mathcal{P}(Q_i; \theta_{Q_i})$ operation with a stride of [2, 2] to downsample the spatio-temporal dimension of the feature X_i by a factor of four. Additionally, the channel size is doubled by applying multiple linear layers at the end of the scaled self-attention block.

3.2.2. Cross-attention Block

The cross-attention blocks are utilized to merge information from different views at each scale stage. To take advantage of the most learned information in the views prior to scaling down to lower resolutions, the cross-attention blocks are positioned before the scale self-attention block. The structure of the cross-attention blocks is presented in detail in Figure 2a. Similar to the self-attention block, the input views are first passed through linear layers and pooling attention layer to generate Q_i , K_i , V_i for each view. Subsequently, we concatenate all Q_i , K_i , V_i across spatial and temporal dimensions to form Q, K, V for cross-attention. The cross pooling attention is expressed as:

CrossPoolingAttention(·) =
Softmax
$$\left(\prod_{i=0}^{N} \mathcal{P}(Q_i; \theta_{Q_i}) \prod_{i=0}^{N} \mathcal{P}(K_i; \theta_{K_i})^T \sqrt{d}\right) \prod_{i=0}^{N} \mathcal{P}(V_i; \theta_{V_i})$$
(2)

where $\prod_{i=0}^{N}$ denotes the concatenation operation and N is the number of views. The cross-attention mechanism is utilized to extract global context information and merge the information between each view. Following the attention mechanism, the output feature is separated for each view for future blocks.

4. Experiment Setup

4.1. Datasets

In our audio classification experiment, we utilize both the balanced and unbalanced versions of the AudioSet dataset [16]. AudioSet is a collection of over 2 million 10-second audio clips extracted from YouTube videos and labeled with one or more of 527 sound classes. The balanced version of AudioSet contains over 22k samples with labels that have similar weights, while the unbalanced/full version contains over 2 million samples, and its evaluation set consists of 20k samples.

For our image classification task, we employ the renowned ImageNet 1K dataset [15]. This dataset is a large-scale collection of labeled images that is extensively used to train and evaluate computer vision models. The ImageNet 1K dataset comprises 1.2 million training images and 50,000 validation images, categorized into 1,000 different object classes.

4.2. Training Details

4.2.1. Training Setup

In the audio experiment, the input audio waveform is converted into a sequence of 128-dimensional log Mel fbank features computed using a 25ms Hamming window with a 10ms shift. Similar to Gong *et al.* [12], weighted sampling is used for the full Audioset dataset. The AdamW [24] optimizer is employed with weight decay of 1e-4, and an initial learning rate of 1e-5. The model is trained for 150 epochs on the audioset balanced set and 100 epochs on the audioset full set, with mean average precision (mAP) used as the evaluation metric.

In the image experiment, the AdamW optimizer with weight decay of 1e-2 is used, with an initial learning rate of 5e-5. The model is trained for 400 epochs on the ImageNet 1K dataset, and the evaluation is done using Top1 accuracy metrics.

4.2.2. Data Augmentations

In transformer-based audio representation learning, audio data augmentation is essential as the model is prone to overfitting. Our audio experiments include various augmentation techniques including Mixup [25] and Cutmix [26], which are com-

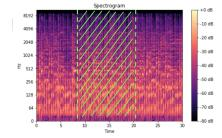


Figure 3: Audio-specific Cutmix which contains only a temporal axis cut.

monly used in audio data augmentation[12, 27]. Additionally, we introduce an audio-specific data augmentation method called audio Cutmix as shown in Figure 3. Audio cutmix is similar to image Cutmix [26], but has an temporal axis cut because the frequency axis contains quantitative information that is not invariant as in images. Throughout the entire experiment training process, including the process for training the baseline models, half of the audio clips are augmented using Mixup and the other half are augmented using our audio Cutmix technique.

We also utilize the Specaugment [28], which involves applying spectrogram masking with a maximum time mask length of 192 frames and a maximum frequency mask length of 48 bins. Another augmentation technique we use is random rolling, which randomly shifts each audio clip in time by a certain number of samples. This random shift causes the entire waveform to appear as if it was played earlier or later in time, which prevents the model from overfitting to the training data.

We adopted the identical data augmentation pipeline as MViT [13] for our image classification experiment, which encompasses Mixup [25], Cutmix [26], Random erasing [29], and Randaugment [30].

4.3. Pre-training

Gong *et al.* [12] demonstrated that leveraging pretrained models on the ImageNet dataset can significantly enhance the performance of audio transformer models on the AudioSet dataset. This is achieved by reducing the need for large amounts of indomain audio data. We adopt the same strategy and use ImageNet1K pretrained models in our audio experiments.

For the patchification step, we average the weights in the 3 image channels to 1 channel for audio. For the learnable positional embedding weights and other MMViT model weights, we simply interpolate the weights from the image MMViT model to the audio MMViT model. We directly reuse the positional embedding for the [CLS] token. Finally, we remove the image classification head and re-initialize it for the audio experiment.

5. Results

5.1. Audio Classification Results

We show audio classification results on both balanced and full Audioset in Table 1. We use two baselines: 1) Audio Spectrogram Transformer [12]²; and 2) the improved Multiscale Vision Transformers (MViTv2) [31]. Note that MViTv2 [31] was in-

Table 1: Audio classification results.

Model	Dataset	mAP
AST [12]	balance	31.8
MViTv2 [31]	balance	32
MMViT	balance	32.2
AST [12]	full	37.2
MViTv2 [31]	full	42.4
MMViT	full	43

Table 2: Image Classification results.

Model	Dataset	Top1 accuracy
MViTv2	ImageNet1K	82.7
MMViT	ImageNet1K	83.2

troduced for image and video classification tasks. We repurpose it as a strong baseline for audio classification.

Our results demonstrate that the proposed 16-blocks with 2 views MMViT model outperforms both the AST and MMViTv2 baseline models, achieving a 32.2% mAP on the balanced Audioset dataset and 43% mAP on the full Audioset dataset. In comparison, our implementation of the AST reached 31.8% on the balanced Audioset dataset and 37.2% on the full Audioset dataset, while the MViTv2 model reached 32% on the balanced Audioset dataset and 42.4% on the full Audioset dataset.

In the paper, we use audio Cutmix mentioned in section 4.2.2 for all experiments, including baseline implementations. In addition, we perform an ablation study to evaluate the impact of audio Cutmix. In this ablation study, we only apply Mixup augmentation to half of the audio clips while leaving the other half unaltered. The findings indicate that without audio Cutmix, our model tends to overfit, resulting in a lower mAP of 39%. Therefore, our audio Cutmix technique plays a vital role in regularizing the model and preventing overfitting.

5.2. Image Classification Results

The results of our image classification experiments demonstrate comparable trends to our audio experiments. Our proposed MMViT model achieved an accuracy of 83.2%, while the MViTv2 baseline model achieved an accuracy of 82.7%.

We also conducted an additional ablation study where we use 3 different views from the input. As a result, the Top-1 accuracy dropped to 82.3%. We hypothesize that redundant information in all three views can negatively impact performance as model size increases. Stronger regularization methods may be needed to train model with more views. We leave this as future work.

6. Conclusions

In this paper, we introduced a novel multiscale Multiview Vision Transformer (MMViT) as a backbone model suitable for multiple modalities. The MMViT model combines the strengths of Multiscale Vision Transformers (MViT) and Multiview Transformers (MTV) by inputting multiple views into a multiscale stage hierarchy model. At each scale stage, a cross-attention layer is used to merge the information from views at different resolutions, thereby enabling the network to capture complex high-dimensional features. Our results demonstrate that the MMViT model outperforms state-of-the-art models in both audio and image classification tasks on public datasets.

²The results presented in the table for these baselines were obtained after retraining them based on the Audio-MAE codebase from Facebook Research at https://github.com/ facebookresearch/AudioMAE. As a result, the final outcomes may differ slightly from those reported in the original paper.

7. References

- K. He, X. Zhang, S. Ren, and J. Sun, "Deep residual learning for image recognition," in *Proceedings of the IEEE conference on computer vision and pattern recognition*, 2016, pp. 770–778.
- [2] K. Simonyan and A. Zisserman, "Very deep convolutional networks for large-scale image recognition," arXiv preprint arXiv:1409.1556, 2014.
- [3] J. Cramer, H.-H. Wu, J. Salamon, and J. P. Bello, "Look, listen, and learn more: Design choices for deep audio embeddings," in *ICASSP 2019-2019 IEEE International Conference on Acoustics*, *Speech and Signal Processing (ICASSP)*. IEEE, 2019, pp. 3852– 3856.
- [4] R. Arandjelovic and A. Zisserman, "Look, listen and learn," in Proceedings of the IEEE international conference on computer vision, 2017, pp. 609–617.
- [5] Y. Gong, Y.-A. Chung, and J. Glass, "Psla: Improving audio tagging with pretraining, sampling, labeling, and aggregation," *IEEE/ACM Transactions on Audio, Speech, and Language Processing*, vol. 29, pp. 3292–3306, 2021.
- [6] J. Devlin, M.-W. Chang, K. Lee, and K. Toutanova, "Bert: Pretraining of deep bidirectional transformers for language understanding," arXiv preprint arXiv:1810.04805, 2018.
- [7] A. Dosovitskiy, L. Beyer, A. Kolesnikov, D. Weissenborn, X. Zhai, T. Unterthiner, M. Dehghani, M. Minderer, G. Heigold, S. Gelly *et al.*, "An image is worth 16x16 words: Transformers for image recognition at scale," *arXiv preprint arXiv:2010.11929*, 2020.
- [8] H. Xu, J. Li, A. Baevski, M. Auli, W. Galuba, F. Metze, C. Feichtenhofer *et al.*, "Masked autoencoders that listen," *arXiv preprint arXiv*:2207.06405, 2022.
- [9] S. Chen, Y. Wu, C. Wang, S. Liu, D. Tompkins, Z. Chen, and F. Wei, "Beats: Audio pre-training with acoustic tokenizers," *arXiv preprint arXiv:2212.09058*, 2022.
- [10] W.-N. Hsu, B. Bolte, Y.-H. H. Tsai, K. Lakhotia, R. Salakhutdinov, and A. Mohamed, "Hubert: Self-supervised speech representation learning by masked prediction of hidden units," *IEEE/ACM Transactions on Audio, Speech, and Language Processing*, vol. 29, pp. 3451–3460, 2021.
- [11] A. Vaswani, N. Shazeer, N. Parmar, J. Uszkoreit, L. Jones, A. N. Gomez, Ł. Kaiser, and I. Polosukhin, "Attention is all you need," *Advances in neural information processing systems*, vol. 30, 2017.
- [12] Y. Gong, Y.-A. Chung, and J. Glass, "Ast: Audio spectrogram transformer," *arXiv preprint arXiv:2104.01778*, 2021.
- [13] H. Fan, B. Xiong, K. Mangalam, Y. Li, Z. Yan, J. Malik, and C. Feichtenhofer, "Multiscale vision transformers," in *Proceed*ings of the IEEE/CVF International Conference on Computer Vision, 2021, pp. 6824–6835.
- [14] S. Yan, X. Xiong, A. Arnab, Z. Lu, M. Zhang, C. Sun, and C. Schmid, "Multiview transformers for video recognition," in *Proceedings of the IEEE/CVF Conference on Computer Vision* and Pattern Recognition, 2022, pp. 3333–3343.
- [15] O. Russakovsky, J. Deng, H. Su, J. Krause, S. Satheesh, S. Ma, Z. Huang, A. Karpathy, A. Khosla, M. Bernstein *et al.*, "Imagenet large scale visual recognition challenge," *International journal of computer vision*, vol. 115, pp. 211–252, 2015.
- [16] J. F. Gemmeke, D. P. Ellis, D. Freedman, A. Jansen, W. Lawrence, R. C. Moore, M. Plakal, and M. Ritter, "Audio set: An ontology and human-labeled dataset for audio events," in 2017 IEEE international conference on acoustics, speech and signal processing (ICASSP). IEEE, 2017, pp. 776–780.
- [17] P. He, X. Liu, J. Gao, and W. Chen, "Deberta: Decodingenhanced bert with disentangled attention," *arXiv preprint arXiv:2006.03654*, 2020.
- [18] Z. Yang, Z. Dai, Y. Yang, J. Carbonell, R. R. Salakhutdinov, and Q. V. Le, "XInet: Generalized autoregressive pretraining for language understanding," *Advances in neural information processing systems*, vol. 32, 2019.

- [19] A. Radford, K. Narasimhan, T. Salimans, and I. Sutskever, "Improving language understanding with unsupervised learning," 2018.
- [20] H. Touvron, M. Cord, M. Douze, F. Massa, A. Sablayrolles, and H. Jégou, "Training data-efficient image transformers & distillation through attention," in *International conference on machine learning*. PMLR, 2021, pp. 10347–10357.
- [21] Z. Liu, Y. Lin, Y. Cao, H. Hu, Y. Wei, Z. Zhang, S. Lin, and B. Guo, "Swin transformer: Hierarchical vision transformer using shifted windows," in *Proceedings of the IEEE/CVF international conference on computer vision*, 2021, pp. 10012–10022.
- [22] K. Koutini, J. Schlüter, H. Eghbal-zadeh, and G. Widmer, "Efficient training of audio transformers with patchout," *arXiv preprint* arXiv:2110.05069, 2021.
- [23] K. Chen, X. Du, B. Zhu, Z. Ma, T. Berg-Kirkpatrick, and S. Dubnov, "Hts-at: A hierarchical token-semantic audio transformer for sound classification and detection," in *ICASSP 2022-2022 IEEE International Conference on Acoustics, Speech and Signal Processing (ICASSP).* IEEE, 2022, pp. 646–650.
- [24] I. Loshchilov and F. Hutter, "Decoupled weight decay regularization," arXiv preprint arXiv:1711.05101, 2017.
- [25] H. Zhang, M. Cisse, Y. N. Dauphin, and D. Lopez-Paz, "mixup: Beyond empirical risk minimization," *International Conference on Learning Representations*, 2018. [Online]. Available: https://openreview.net/forum?id=r1Ddp1-Rb
- [26] S. Yun, D. Han, S. J. Oh, S. Chun, J. Choe, and Y. Yoo, "Cutmix: Regularization strategy to train strong classifiers with localizable features," in *Proceedings of the IEEE/CVF international conference on computer vision*, 2019, pp. 6023–6032.
- [27] K. Koutini, H. Eghbal-zadeh, and G. Widmer, "Receptive field regularization techniques for audio classification and tagging with deep convolutional neural networks," *IEEE/ACM Transactions on Audio, Speech, and Language Processing*, vol. 29, pp. 1987–2000, 2021.
- [28] D. S. Park, W. Chan, Y. Zhang, C.-C. Chiu, B. Zoph, E. D. Cubuk, and Q. V. Le, "SpecAugment: A Simple Data Augmentation Method for Automatic Speech Recognition," in *Proc. Interspeech* 2019, 2019, pp. 2613–2617.
- [29] Z. Zhong, L. Zheng, G. Kang, S. Li, and Y. Yang, "Random erasing data augmentation," in *Proceedings of the AAAI conference on artificial intelligence*, vol. 34, no. 07, 2020, pp. 13 001–13 008.
- [30] E. D. Cubuk, B. Zoph, J. Shlens, and Q. V. Le, "Randaugment: Practical automated data augmentation with a reduced search space," in *Proceedings of the IEEE/CVF conference on computer* vision and pattern recognition workshops, 2020, pp. 702–703.
- [31] Y. Li, C.-Y. Wu, H. Fan, K. Mangalam, B. Xiong, J. Malik, and C. Feichtenhofer, "Mvitv2: Improved multiscale vision transformers for classification and detection," in *Proceedings of the IEEE/CVF Conference on Computer Vision and Pattern Recognition*, 2022, pp. 4804–4814.