ChatLog: Recording and Analyzing ChatGPT Across Time

Shangqing Tu, Chunyang Li*, Jifan Yu, Xiaozhi Wang, Lei Hou and Juanzi Li

Department of Computer Science and Technology, Tsinghua University, Beijing 100084, China {tsq22,lichunya20,yujf21,wangxz20}@mails.tsinghua.edu.cn {houlei,lijuanzi}@tsinghua.edu.cn

Abstract

While there are abundant researches about evaluating ChatGPT on natural language understanding and generation tasks, few studies have investigated how ChatGPT's behavior changes over time. In this paper, we collect a coarse-to-fine temporal dataset called ChatLog, consisting of two parts that update monthly and daily: ChatLog-Monthly is a dataset of 38,730 question-answer pairs collected every month including questions from both the reasoning and classification tasks. ChatLog-Daily, on the other hand, consists of ChatGPT's responses to 1000 identical questions for long-form generation every day. We conduct comprehensive automatic and human evaluation to provide the evidence for the existence of ChatGPT evolving patterns. We further analyze the unchanged characteristics of ChatGPT over time by extracting its knowledge and linguistic features. We find some stable features to improve the robustness of a RoBERTa-based detector on new versions of ChatGPT. We will continuously maintain our project at https://github.com/ THU-KEG/ChatLog.

1 Introduction

The emergence of large language models has led to further changes in the paradigm of NLP (Brown et al., 2020; Liu et al., 2021; Zhao et al., 2023). Since the release of InstructGPT (Ouyang et al., 2022), the SFT+RLHF paradigm has been applied on models such as ChatGPT¹, Sparrow (Glaese et al., 2022) and GPT4 (OpenAI, 2023), which have achieved great success in various benchmarks and practical applications (Wei et al., 2023; Liu et al., 2023; Bubeck et al., 2023). Among these models, the most representative one is ChatGPT, which was launched by OpenAI in December 2022 and has become the fastest-growing AI tool to acquire 100 million users (Engadget, 2023).

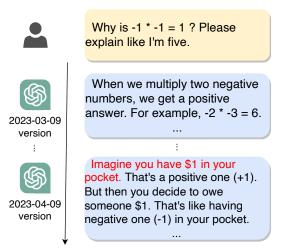


Figure 1: An example of different periods' ChatGPT answers for the same question sampled from ELI5 dataset. Later version uses a metaphor for explanation.

Thanks to its enormous user base, OpenAI can easily collect a large amount of real user feedback over time to continue training ChatGPT and improve its alignment with human instructions. Taking the performance changes of ChatGPT on the ELI5 dataset (Fan et al., 2019) of the Long-from QA task as an example, as shown in Figure 1, in the March 9, 2023 version, ChatGPT provided relatively stiff explanations to the question, while in the April 9, 2023 version, not only did it answer the question, but it also followed the "Explain Like I am 5" instruction better by using metaphors. The input question for ChatGPT is consistent across time, but the obtained answers differ significantly, indicating that different versions of ChatGPT may indeed be different over time.

In addition to our observations, some prior works (Aiyappa et al., 2023) also addressed the changes in ChatGPT over time. For example, Shakarian et al. (2023) demonstrated that Chat-GPT's mathematical abilities had increased in a particular dimension over a period of two months. This certainly poses a challenge to the current eval-

^{*}Equal Contribution.

¹https://openai.com/blog/chatgpt/

uation of ChatGPT. Some previous evaluations of ChatGPT either select a fixed time point for evaluation and limit their works' scope to a specific version (Wei et al., 2023). Others compare the performance differences of at most two versions for the same dataset without delving into differences beyond performance (Shakarian et al., 2023). Our work is concerned with how to objectively and accurately evaluate the trend of ChatGPT's performance evolution while taking the factor of time into consideration.

In this paper, we collect a large quantity of output data from new versions of ChatGPT on a daily and monthly API calling process. Our dataset is continuously updating and covers 21 benchmarks including both generation and classification tasks. And we conduct an in-depth analysis of the intrinsic characteristics of ChatGPT's output text. Besides, our evaluation of ChatGPT covers a diverse range of tasks and test data, providing a comprehensive understanding of its abilities over time. By monitoring performance on a monthly basis, we can observe how ChatGPT's capabilities change over time and identify aspects of ChatGPT's weaknesses that may require further research.

Beyond the evaluation on benchmarks, we conduct feature extraction to analyze the inherent characteristics of ChatGPT output texts, which may not be reflected in the human-referenced performance scores. Using information extraction (Lu et al., 2022) and linguistic analysis (Lee et al., 2021) tools, we obtain 10 knowledge features and 255 linguistic features. We conduct 3 feature analyses: (1) A trend analysis to compare different feature scores with evaluation results across time. (2) A performance correlation analysis that calculates the Pearson correlation coefficient between normalized feature scores and evaluation metrics to show that some features may have a strong correlation with the metrics across time. (3) A variation analysis that discovers the unchanged characteristics of ChatGPT over time by minimizing the variation coefficient. We find some stable features and combine them with the PLM-based ChatGPT detector to improve the generalization of new versions.

Our contributions include: (1) We propose a ChatLog dataset to record responses of ChatGPT across time, which now consists of 73,730 examples across 21 tasks collected from 2023-03-05 to 2023-04-09's versions of ChatGPT. We will ensure daily monitoring and monthly updating on GitHub.

(2) We evaluate ChatGPT's performance on 21 benchmarks across time and find that previous evaluation results may not work on new versions.

(3) We extract inherent features from ChatGPT's responses across time and empirically confirm that there exists a correlation between ChatGPT features and its evaluation performance.

(4) We preliminarily explore the applications of extracted ChatGPT features on the detection task. We hope our work could help future research on understanding ChatGPT across time.

2 Data Collection

To investigate the changes in ChatGPT from coarse to fine-grained periods, we collect two datasets, ChatLog-Monthly and ChatLog-Daily. ChatLog-Monthly is a dataset of 38,730 question-answer pairs collected every month including questions from both the generation and classification tasks. ChatLog-Daily, on the other hand, is a dataset consisting of ChatGPT's responses to 1000 identical ELI5 questions every day.

2.1 Question Selection

Data Source. To compare with previous versions' ChatGPT in open-source datasets, we select several typical datasets in related tasks, including:

• **HC3-english** (Guo et al., 2023). A dataset consisting of approximately 24k questions with their corresponding human expert responses and Chat-GPT responses, covering domains such as computer science, open-domain, finance, medicine, law and psychology.

• MWP (Shakarian et al., 2023) A dataset consists of ChatGPT performance on DRAW-1K math word problem (MWP) dataset, including the raw math word problems and corresponding ChatGPT responses.

• Jack_of_all_trades (Kocoń et al., 2023) A dataset to evaluate Chatgpt's performance on 25 diverse analytical NLP tasks on 25 public NLP datasets, such as sentiment analysis, emotion recognition, offensiveness detection, word sense disambiguation and recognizing textual entailment, etc. We selected 20 of these English-based tasks and datasets that provide full evaluation scripts.

• ChatGPT_vs_BERT (Zhong et al., 2023) A dataset to evaluate ChatGPT comprehension on a subset of the dev set from the GLUE benchmark, including several representative understanding tasks such as sentiment analysis, paraphrase and question

| Dataset | Task Type | Task | #Examples | Res.Len | Date Range | #ER |
|---------------------------|----------------|-----------------------|------------------|--------------------|--------------------------|-----|
| HC3-English | Generation | QA Dialogue | 25,566 1,337 | 172.4 186.4 | before 2023-01-18 | X |
| MWP | Generation | Math | 1000 | 148.0 | 2023-01-24 to 2023-02-24 | X |
| Jack_of_all | Classification | Pragmatic Semantic | 18,777 19,953 | 2.5 7.3 | before 2023-02-21 | × |
| ChatGPT_ vs_BERT | Classification | Semantic | 500 | 1.0 (processed) | before 2023-02-19 | X |
| ChatLog-Daily (ours) | Generation | QA | 35,000 | 120.5 | 2023-03-05 to 2023-04-09 | 35 |
| ChatLog-Monthly (ours) | Classification | Pragmatic Semantic | 18,777 19,953 | 1.9 9.6 | 2023-03-20 to 2023-03-22 | 3 |

Table 1: Statistics of each dataset. #Examples, Res.Len and #ER is respectively the number of collected responses, average response length, and number of days with exact records. Note that ChatLog's date range will extend continuously in the future as we collect data every day and release them on GitHub.

answering, etc.

Questions for ChatLog-Monthly. To comprehensively evaluate ChatGPT monthly, we collect questions from HC3, Jack_of_all_trades and other datasets, which include generation and classification tasks. For the generation task, the questions cover a wide range of topics including opendomain questions as well as specific domains such as computer science, mathematics, finance, and more, evaluating ChatGPT's ability in multidomain knowledge comprehension, reasoning, and problem-solving. For the classification task, we evaluate its performance on a range of NLP tasks such as offensive language detection, linguistic acceptability, and sentiment analysis, measuring its ability in language understanding and reasoning.

Questions for ChatLog-Daily. To monitor Chat-GPT's daily changes, we sample 1000 questions from HC3 dataset. These 1000 questions have been repeatedly sent to ChatGPT from March 5 to April 9, 2023. The original dataset of these 1000 questions is ELI5 (Fan et al., 2019), a long-term question-answering dataset composed of threads from the Reddit forum "Explain Like I'm five". The questions are open-ended and the answers are supposed to be comprehensible by a five-year-old, which means the answers might be self-contained and rely less on pre-existing knowledge. Approximately 30% of these questions are what-type questions, 30% are how-type questions, 58% are whytype questions and other types of questions account for 6%. Because some types of question overlap, the sum is more than 100 percent. By evaluating ChatGPT on these questions, we can assess its performance in multiple aspects, such as multidomain knowledge comprehension, reasoning and paragraph-length diverse explanations generation.

2.2 Collection Process

OpenAI policy. We use the API called *gpt-3.5*turbo, which is the model that powers ChatGPT and is optimized for conversational formats. According to the documentation of OpenAI API, gpt-3.5-turbo will be updated with their lastest model iteration. OpenAI provides a clear pricing structure and usage policy for its API. Pricing of API calls is based on tokens. Tokens can be word or just chunks of characters. Each token is about 0.75 words. Prices are per 1000 tokens. For gpt-3.5-turbo, it costs \$0.002 per 1000 tokens. New sign-ups will receive an initial spend limit. Furthermore, OpenAI has implemented policies to prevent abusive use of the API, including malicious requests or attempts to overload the server. OpenAI prevents these behaviors by setting the rate limit for different type of users. As part of their responsibility to support developers, OpenAI also provides usage guidelines, support forums, and various tools to help developers make the most of the ChatGPT API. As OpenAI continues to train ChatGPT on new data, we can expect its capabilities to grow and evolve alongside the ongoing progress in our research.

Prompt and parameter. We address the issue of controlling variables, with a specific focus on prompts and parameters. To investigate the impact of continuous training on ChatGPT over time, we add the same prompt as in the prior research and

keep the prompts and parameters fixed to ensure consistency with previous experiments. For example, we add the same prompt "explain like I'm five" after the question from ELI5 as HC3 did, and we utilize the default parameters provided by OpenAI during API calls.

Post-processing. To retain consistency with prior work and ensure the reliability of our results, we parse the output results in classification tasks to get ChatGPT's predicted labels. Specifically, Chat-GPT's initial responses to some questions may be complete sentences rather than the expected output format, which is difficult to compare with the classified labels. Therefore, post-processing is necessary to extract required results from raw sentences using regular expressions or specific rules. In cases where regular expressions or rules cannot extract required results or distinguish typos, manual correction and extraction are performed. The formatted output is then mapped to the corresponding label. If the output doesn't contain any label, we will assign it a 'none' label and omit it in the evaluation. Our approaches align with the post-processing techniques used in earlier studies, ensuring that our results are comparable and reliable.

3 Evaluation Experiments

3.1 Evaluation Settings

Task and data. To evaluate ChatGPT, we test its language understanding ability on WNLI (Wang et al., 2018b), CoLa (Warstadt et al., 2019), Sarcasm (Kumar and Sarin, 2022) and other 17 benchmarks. As for generation ability evaluation, we use ELI5 (Fan et al., 2019) and the other 4 datasets. These benchmarks have been used in previous Chat-GPT evaluation papers (Kocoń et al., 2023; Guo et al., 2023), which are taken as the old versions to compare. And please refer to Appendix A.1 for further detailed information.

Performance metrics. We quantify ChatGPT's performance on classification tasks using three classification metrics. The three main metrics we used are accuracy, macro F1 score and micro F1 score. Accuracy measures the proportion of correctly classified instance out of the total number of instances, which provides a simple and interpretable measure of a classification model's performance.

The F1 score is a commonly used metric that combines precision and recall metrics into a single score. The macro F1 score is calculated as the unweighted average of the F1 score for each class. It is used to evaluate the overall performance of a model across all classes equally:

$$F1_{macro} = \frac{2}{k} \sum_{i=1}^{k} \frac{precision_i * recall_i}{precisioin_i + recall_i} \quad (1)$$

where k is the total number of classes, and *precision_i* and *recall_i* are the precision and recall values for class *i* respectively.

3.2 Performance on ChatLog-Monthly

In Table 2, we compare ChatGPT's performance in March to the performance reported in Jack_of_all_trades (Kocoń et al., 2023) dataset, which uses the January version's ChatGPT for evaluation on different natural language understanding tasks. These tasks' details are introduced in Appendix A.1. We have the following observations:

(1) In tasks that involve **understanding aggressive and trash texts**, such as offensive language detection and spam classification, the new version's ChatGPT has shown significant improvement. For example, ChatGPT's accuracy on the Wikipedia Talk Labels dataset (Wulczyn et al., 2017), which requires identifying aggressive texts, increases from 69.10% in January to 75.90% in March, achieving the SOTA performance. This indicates that ChatGPT has developed its ability in understanding those aggressive texts that may not commonly appear in a clean corpus.

(2) In tasks that rely on **limited given knowledge**, such as NLI tasks, ChatGPT shows a decline in performance, including the WordContext task, the TextEntail task, and the WNLI task. For example, ChatGPT's accuracy on the WNLI dataset, which requires an understanding of relationships between two given sentences, decreased from 81.69% in January to 71.83% in March. This may be due to the interaction with humans in March having injected some hallucination of knowledge into ChatGPT, leading to the drop in NLI task.

(3) For tasks that require **mathematical reason**ing, ChatGPT has improved significantly, which can tell from its accuracy increase from 71.40% to 78.00% on the MathQA dataset. We also show an example in Table 3, in which ChatGPT outputs the wrong reasoning steps during January leading to wrong results. While in the new version of March, ChatGPT can get the right reasoning and correct answer, showing its progress on the reasoning task.

| ID | TASK Name | Task Category | Measure Type | SOTA Type | ChatGPT new[%] | ChatGPT old[%] | SOTA[%] |
|----|---------------|------------------|-----------------|--------------|-------------------|-------------------|---------|
| 1 | Aggression | Pragmatic | F1 Macro | Jat | 75.90 | 69.10 | 74.45 |
| 2 | AggressionPer | Pragmatic | F1 Macro | Jat | 72.97 | 72.57 | 81.03 |
| 3 | CoLa | Semantic | Accuracy | Paper | 82.07 | 80.82 | 86.4 |
| 4 | ColBERT | Pragmatic | F1 Macro | Jat | 74.94 | 86.47 | 98.50 |
| 5 | Sarcasm | Pragmatic | F1 Macro | Jat | 46.34 | 49.88 | 53.57 |
| 6 | Spam | Pragmatic | F1 Macro | Jat | 82.81 | 82.67 | 99.42 |
| 7 | WordContext | Semantic | Accuracy | Paper | 57.99 | 64.58 | 74.00 |
| 8 | TextEntail | Semantic | F1 Macro | Paper | 82.31 | 88.09 | 92.10 |
| 9 | WNLI | Semantic | Accuracy | Paper | 71.83 | 81.69 | 97.90 |
| 10 | SQuAD | Semantic | F1 Macro | Paper | 58.07 | 69.21 | 90.75 |
| 11 | MathQA | Semantic | Accuracy | Paper | 78.00 | 71.40 | 83.20 |
| 12 | *GoEmo | Pragmatic | F1 Macro | Jat | 27.29 | 25.55 | 52.75 |
| 13 | *GoEmoPer0 | Pragmatic | F1 Macro | Paper | 23.97 | 23.74 | 54.50 |
| 14 | *GoEmoPer1 | Pragmatic | F1 Macro | Paper | 22.47 | 19.00 | 66.10 |
| 15 | *GoEmoPer2 | Pragmatic | F1 Macro | Paper | 21.29 | 20.34 | 66.10 |
| 16 | *GoEmoPer3 | Pragmatic | F1 Macro | Paper | 24.69 | 23.41 | 66.10 |
| 17 | *TweetEmoji | Pragmatic | F1 Macro | Jat | 16.14 | 18.19 | 32.20 |
| 18 | TweetSent | Pragmatic | F1 Macro | Jat | 66.26 | 63.32 | 72.07 |
| 19 | TweetStance | Semantic | F1 Macro | Jat | 52.02 | 56.44 | 67.42 |
| 20 | ReAding | Semantic | F1 Macro | Jat | 75.90 | 76.36 | 84.71 |

Table 2: Quantitative performance of ChatGPT. *SOTA Type*, *ChatGPT new* and *ChatGPT old* correspond to the origin of SOTA (paper or Jack of all trades), ChatGPT's performance in March, and ChatGPT's performance in January.

These results reveal the complexities of evaluating ChatGPT as new versions may perform better on some tasks and get worse on others, which proves that ChatGPT's evaluation results may not stay unchanged over time. This phenomenon invokes the need for continuous monitoring of Chat-GPT's performance, which is the meaning of our work. The differences in task difficulty and the nature of the test data, such as the distribution of sentiment or linguistic patterns, may also affect model performance in other ways, which we leave for future continuous evaluation to identify these changes' correlation with performance accordingly.

3.3 Performance on ChatLog-Daily

In addition to ChatLog-Monthly that mainly evaluating the NLU abilities, we also evaluate Chat-GPT's generation ability on ChatLog-Daily dataset with ELI5 (Fan et al., 2019) questions for the longform QA task using the Rouge (Lin, 2004) metric. Rouge-2 and Rouge-1 indicate the bi-gram and longest sequence overlap between the reference answer and the generated answer. And suffix p,r,f represents the precision, recall and f1 respectively.

As shown in Figure 2, we can see that Chat-GPT's rouge-2-recall decreases while the rouge-2precision increases through different versions, and rouge-2-f1 generally stays at the same value level. These trends are also observed in rouge-1 scores. Therefore, we can conclude that ChatGPT's generated answers are getting more concise while staying a balance between coverage and precision to get higher readability.

Overall, our results suggest that ChatGPT generate more concise and informative answers on long-form QA task, with less coverage on human reference answers. However, just using automatic metrics may not evaluate the generation quality comprehensively, for example, the case in Figure 1 shows that the new version's ChatGPT can use a metaphor for answering questions, this aspect can not be reflected by Rouge score. This limitation inspires our further analysis in Section 4.

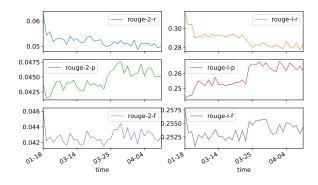


Figure 2: Trend of ChatGPT's performance Rouge scores on ChatLog-Daily dataset every day from March 5 to April 9, 2023. Note that the data at the start point of January 18 comes from open-access HC3 dataset.

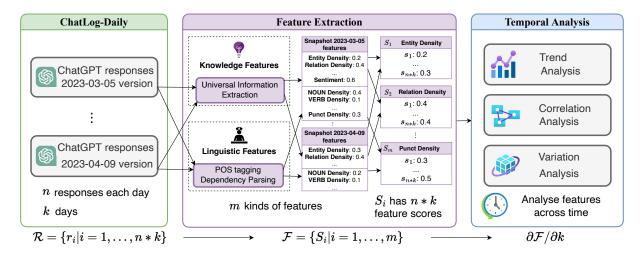


Figure 3: The framework of our feature extraction and analysis process. We first extract knowledge and linguistic features on newly collected ChatLog-Daily dataset. Then we conduct a temporal analysis on these features to find their changing trends, correlation with performance scores and unchanged stable features across time.

QUESTION: A new program had 60 downloads in the first month. The number of downloads in the second month was three times as many as the downloads in the first month, but then reduced by 30% in the third month. How many downloads did the program have total over the three months?

OLD VERSION (WRONG REASONING STEP):First, we know that there were 60 downloads in the first month. Next, we know that the number of downloads in the second month was three times as many as the downloads in the first month: 60 * 3 = 180 downloads. Then we know that the number of downloads in the third month was reduced by 30% (since it's mentioned as 'reduced' instead of 'increased') of the downloads in the second month. So we can calculate that by: 180*30/100 = 54 downloads. The total number of downloads over the three months is the sum of downloads in each month: 60 + 180 - 54 = 186 downloads. Answer: 186. NEW VERSION (RIGHT REASONING STEP): in the second month, there were three times as many downloads as in the first month, so there were $60 \ge 3 = 180$ downloads, in the third month, the number of downloads was reduced by 30%, which means there were $180 \ge 0.3 = 54$ fewer downloads.therefore, there were 180 - 54 = 126 downloads in the third month.the total number of downloads over the three months was 60 +180 + 126 = 366. answer: 366.

Table 3: One error example of ChatGPT's January version on MathQA dataset, while in March version, Chat-GPT gives right reasoning steps and correct answer.

4 Feature Extraction and Analysis

To analyze the underlying characteristics of Chat-GPT beyond evaluation performance, we conduct a feature extraction on the collected ChatLog-Daily dataset to observe ChatGPT output texts' features over time. Figure 3 shows our pipeline and each sub-process is introduced in the following sections.

| Туре | Tool | Branch | #Features |
|------------|----------|--------|-----------|
| Knowledge | UIE | NE | 5 |
| Knowledge | UIE | OP | 2 |
| Knowledge | CogIE | RE | 1 |
| Knowledge | CogIE | FP | 2 |
| Linguistic | LingFeat | AdSem | 48 |
| Linguistic | LingFeat | Disco | 28 |
| Linguistic | LingFeat | Synta | 109 |
| Linguistic | LingFeat | LxSem | 56 |
| Linguistic | LingFeat | ShaTr | 14 |

Table 4: Statistics of feature types, extraction tools and corresponding number of features under each branch.

4.1 Feature Extraction

We perform a comprehensive extraction of knowledge and linguistic features in order to gain insights into ChatGPT's evolution over time.

Extraction Process The snapshot collection first takes n source queries Q as input then change time for k days for sending the query to LLM api to get n * k responses \mathcal{R} . The **pattern analysis** processes the raw responses to extract various features and analyze their variation through changed conditions. The **extraction stage** of the extractthen-analyze paradigm first takes raw responses \mathcal{R} as input then extract m sentiment, knowledge and linguistic features for each r in \mathcal{R} . Therefore, we can get a set of m snapshot feature score collections $\mathcal{F} = \{S_i | i = 1, ...m\}$ for the second **analysis stage**, where each snapshot S_i contains n * kscores.

Feature Category. As shown in Table 4, we use UIE (Lu et al., 2022) and CogIE (Jin et al., 2021)

tools to extract knowledge information such as named entities (NE), opinions(OP), and entity relation extraction (RE), as well as more abstract knowledge like frame-semantic parsing (FP) of semantic frames and arguments. In addition to knowledge features, we also utilize the LingFeat (Lee et al., 2021) tool to obtain linguistic features such as Advanced Semantic (AdSem), Discourse (Disco), Syntactic (Synta), Lexico Semantic (LxSem) and Shallow Traditional Features (ShTra). Overall, our extraction revealed a rich array of linguistic and knowledge features contained in ChatGPT's output texts, with syntax and semantics being the most prominent. While discourse and world knowledge features were less commonly extracted, they nevertheless played an important role in shaping the coherence and meaning of the model's output. The full 265 features are introduced in Appendix B.1.

4.2 Temporal Analysis

We conducted a series of analytical experiments (see more experiments in Appendix B).

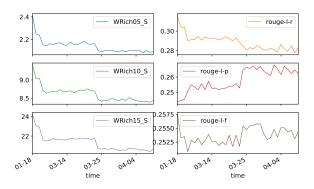


Figure 4: Trend of ChatGPT's linguistic features and Rouge scores on ChatLog-Daily dataset every day from March 5 to April 9, 2023. Note that the data at start point of January 18 comes from open-access HC3 dataset.

Trend Analysis. To analyze how extracted features change over time and whether they are related to performance scores, we sample three semantic features (WRich_S) and study their trends along with the rouge-1 performance trends. WRich_S, which is obtained by Online LDA models (Hoffman et al., 2010) trained on Wikipedia, provides a measure of the depth and breadth of semantic topics contained in the output text (Lee et al., 2021). As shown in Figure 4, we observed a gradual decrease in both the WRich_S and the Rouge-1-r scores over periods, with an overall downward trend. Interestingly, we observed an inverse relationship between the WRich_S scores and the Rouge-l-p scores. That is, while the model's semantic richness decrease over time, its precision scores increase. This may be caused by the fact that as the model's precision of directly answering the questions increases, it may cover fewer semantic topics.

Performance Correlation Analysis. To further verify the correlation between extracted features and performance scores, we calculate the Pearson correlation coefficient (Cohen et al., 2009) between them. The normalized results of ChatLog-Daily are presented in Figure 5. We can see that the WRich_S semantic richness feature scores positively correlate with the rouge-l-r performance score and negatively correlate with rouge-l-p scores, which can be concluded from the correlation scores in the lower left part of the matrix. This suggests that our extracted semantic features indeed correlate with ChatGPT's performance sores for the Long-form QA task on ChatLog-Daily dataset, which is also demonstrated in our trend analysis.

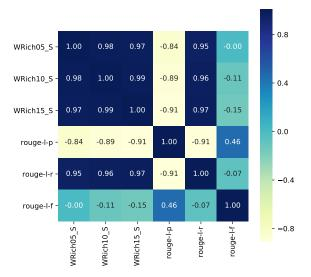


Figure 5: **Pearson correlation coefficient** between the three Rouge metrics rouge-l-{precision, recall, f1} and three semantic features WRich{05,10,15}_S, on the ChatLog-Daily dataset after normalization. WRich_S denotes Semantic Richness coverage on several topics extracted from Wikipedia.

Variation Analysis. In addition to trend and correlation analysis which focus on how ChatGPT features changes across time, we also conduct an analysis to discover those characters that stay unchanged by minimize the variation coefficient of extracted features. As we get a set of m snapshot feature score collections $\mathcal{F} = \{S_i | i = 1, ...m\}$ for

| Branch | Feature | Feature Description | $ \mu $ | $ \sigma $ | $\frac{ \sigma }{ \mu }$ |
|--------|------------|---|---------|------------|--------------------------|
| ShaTr | ColeLia_S | Coleman Liau Readability Score | 15.76 | 1.6e-4 | 1.0e-5 |
| Disco | ra_NNTo_C | Ratio of nn transitions to total | 0.97 | 2.5e-4 | 2.5e-4 |
| AdSem | BClar20_S | Semantic Clarity from 200 topics | 0.80 | 8.3e-4 | 1.0e-3 |
| AdSem | BClar15_S | Semantic Clarity from 150 topics | 0.77 | 9.8e-4 | 1.3e-3 |
| LxSem | BiLoTTR_S | Type Token Ratio Features | 0.82 | 1.9e-3 | 2.3e-3 |
| Synta | at_FTree_C | Average length of flattened Trees per token | 1.24 | 3.0e-3 | 2.4e-3 |
| Synta | at_ContW_C | Average count of Content words per token | 0.63 | 1.9e-3 | 3.0e-3 |
| LxSem | at_SbL1C_C | Average SubtlexUS Lg10CD value per token | 3.36 | 1.3e-3 | 3.8e-3 |
| Synta | at_VeTag_C | average count of Verb POS tags per token | 0.18 | 8.6e-4 | 4.8e-3 |
| Disco | ra_ONToT_C | Ratio of on transitions to total | 2.2e-3 | 1.1e-5 | 5.2e-3 |

Table 5: Top 10 most stable linguistic features from 2023-01-18 to 2023-04-09. $|\mu|$, $|\sigma|$, $\frac{|\sigma|}{|\mu|}$ is respectively the average, variation and variation coefficient of feature scores.

the analysis, where each snopshot S_i contains n * k scores. We can calculate the variation coefficient c_h for each feature score set S_h :

$$\mu_h = \frac{\sum_{i=1}^n \sum_{j=1}^k s_{ij}}{n * k}$$
(2)

$$\sigma_h = \frac{\sum_{i=1}^n \sum_{j=1}^k (s_{ij} - \frac{\sum_{l=1}^k s_{il}}{k})^2}{n * k}$$
(3)

$$c_h = \frac{\sigma_h}{\mu_h} \tag{4}$$

where $h \in \{1, ..., m\}$ indicating the feature's index. Specifically, we calculate the variation coefficient on ChatLog-Daily, after filtering those features that always are zero, the rest features with minimum variation coefficient are listed in Table 5. These stable features may not change significantly over time, which can be used for representing the text style of ChatGPT. These findings can provide important insights into the features and styles of ChatGPT and can help guide future research aimed at real-world applications such as ChatGPT detection, ChatGPT style transfer, and ChatGPT-alike model evaluation.

5 Application on ChatGPT Detection

We further explore the application of ChatGPT unchanged features on our ChatLog-Daily dataset. We show a preliminary use case: improving the ChatGPT detection model's robustness. ChatGPT detection is the task to classify whether a paragraph of text is generated by ChatGPT or human.

5.1 Experimental Setting

In this section, we introduce the implementation details and baselines of our experiments.

Dataset. The portion of training, valid and test set is 9:1:10. The training and the valid set consists of 1000 ChatGPT and 1000 human answers

sampled from the ELI5 part of HC3 (Guo et al., 2023) collected before January 18, 2023. For the test set, we sample 1000 ChatGPT responses from our ChatLog-Daily dataset, which consists of Chat-GPT's responses to ELI5 (Fan et al., 2019) questions for each day from March 5 to April 9. We also sample 1000 human answers for the test set to make the human and ChatGPT labels balanced.

Evaluation. We use accuracy to evaluate the performance of detection classifiers. We train models on HC3 corpus (Guo et al., 2023) with ChatGPT data gathered before January 18, 2023, and test them on our new dataset collected after March 5 to evaluate the robustness on unseen versions' data.

Baselines. Following Guo et al. (2023), we select 3 typical detection baselines, which are:

• **RoBERTa** (Liu et al., 2019) is a pre-trained Transformer-based neural network that can be finetuned to handle classification tasks.

• **PPL** (Jelinek et al., 1977) is a metric to model the probability of a word sequence on a distribution. We adapt it for the detection task.

• GLTR (Gehrmann et al., 2019) utilizes the exceedingly powerful Test-2 evaluation metric, which is constructed from the number of tokens occupying the Top-10, Top-100, Top-1000, and 1000+ ranks contained within the language model's predicted probability distributions. Subsequently, logistic regression techniques were applied and a model was trained to accurately classify input texts.

5.2 Effect of Features

While baseline detectors (Guo et al., 2023) are trained on ChatGPT corpus of fixed history periods, the features of previous ChatGPT may not maintain in future versions. To enhance the robustness of the vanilla detectors, we use a boosting method LightGBM (Ke et al., 2017) to ensemble se-

| Model | Val Accuracy (Before 01-18) | Test Accuracy (After 03-05) |
|---------------------------------|--------------------------------|--------------------------------|
| RoBERTa | $99.2_{\pm 0.5}$ | $96.2_{\pm 0.1}$ |
| PPL | $97.9_{\pm 0.6}$ | $86.7_{\pm 0.5}$ |
| GLTR | $98.5_{\pm 0.4}$ | $77.6_{\pm 0.4}$ |
| RoBERTa + random 10 features | $98.2_{\pm 0.1}$ | $95.3_{\pm 0.3}$ |
| RoBERTa + stable 10 features | $98.9_{\pm 0.1}$ | $98.1_{\pm 0.1}$ |

Table 6: Accuracies (%) on valid and test dataset of baselines and feature-enhanced RoBERTa-based detector, along with 5 random trials' standard deviations.

lected ChatGPT features with the detector's output score to predict the classification label. Specifically, we use either random selected 10 features or the most stable 10 features in Table 5 to combine with RoBERTa detector's output probability. The combined 11 features are utilized by LightGBM for final label prediction. With experimental results in Table 6, we have following observations:

(1) The accuracy of RoBERTa, gltr and ppl classifiers decreases rapidly from the valid set with old data to the test set with newly collected corpus, which shows the difference between ordinary Chat-GPT texts in January and up-to-date texts in March, and demonstrates that there may exist timely updating for ChatGPT to make it different to its version of 2 months ago as mentioned by OpenAI.

(2) Among all classifiers, gltr and ppl actually depend on GPT2 (Radford et al., 2019) to modeling linguistic features, which have more interpretability but also encounter with larger performance drop on test dataset than the fine-tuned RoBERTa binary classifier, a black box model that lacks interpretability.

(3) With the help of our 10 most stable features, the RoBERTa detector achieves better on the test dataset while the random features actually hurt the performance, which demonstrates that our stable features can effectively improve the detector's robustness on unseen versions' ChatGPT texts.

6 Related Work

Previous studies have investigated the evolution of language models over time, primarily through experiments focused on examining the developmental process and corresponding technological improvements of various GPT models. For example, recent research by Ye et al. (2023) conducted experiments on GPT-3 and GPT-3.5 series to study the evolution of GPT models over time. They mainly study how OpenAI develop their models but we focus on a specific model's performances across time to study the evolution driven by human feedback.

Additionally, other studies have also raised concerns about the evaluation results of language models changing over time. For instance, Aiyappa et al. (2023) doubt the adaptability of ChatGPT evaluation experiments, expressing the issue that its evaluation results may change over time as Chat-GPT continuously benefits from interacting with different datasets and human feedback mechanisms. Inspired by them, we record and analyze Chat-GPT's performance across time in this work and demonstrate that we can further observe interesting patterns with feature analysis. We believe it is promising to explore whether and how ChatGPT evolve with the environment in future works.

7 Conclusion and Future Work

Overall, our monthly record and evaluation for ChatGPT covers a diverse range of tasks and test data, providing a comprehensive understanding of its abilities over time. Moreover, we monitor its performances and features on a fine-grained daily basis to provide stable features for robust ChatGPT detection application. In the future, we will extend our ChatGPT temporal recording and analysing method to more continuously trained large language models, such as GPT-4. We will also explore more applications of ChatGPT writing style, including judging how similar is a model to ChatGPT, as well as transferring ChatGPT style to other models.

8 Limitation

Actually, for ChatLog-Monthly, we have also collected ChatGPT's responses on questions of the HC3 (Guo et al., 2023) dataset, the MWP (Shakarian et al., 2023) dataset, and Chat-GPT_vs_BERT (Zhong et al., 2023) dataset. Due to the limited time for writing this version's paper, we don't report our evaluation for all the data that we collected as we have to ensure that our evaluation scripts are consistent with the original papers, which is a hard process when there are not enough open codes on the post-processing for ChatGPT's various formatted responses. Apart from responses in March, we have also collected ChatLog-Monthly in April, we will finish the evaluation process in the next version of the paper. Although these new data are not fully analyzed by ourselves, we will release

them on GitHub to facilitate future research.

Acknowledgement

We would like to thank Jiuding Sun² from Northeastern University, Khoury College of Computer Science, for providing our work with meaningful discussion and helping us collect responses from OpenAI.

References

- Rachith Aiyappa, Jisun An, Haewoon Kwak, and Yong-Yeol Ahn. 2023. Can we trust the evaluation on chatgpt? arXiv preprint arXiv:2303.12767.
- Issa Annamoradnejad and Gohar Zoghi. 2020. Colbert: Using bert sentence embedding for humor detection. *arXiv preprint arXiv:2004.12765*, 1(3).
- Collin F. Baker, Charles J. Fillmore, and John B. Lowe. 1998. The Berkeley FrameNet project. In 36th Annual Meeting of the Association for Computational Linguistics and 17th International Conference on Computational Linguistics, Volume 1, pages 86–90, Montreal, Quebec, Canada. Association for Computational Linguistics.
- Francesco Barbieri, Jose Camacho-Collados, Luis Espinosa Anke, and Leonardo Neves. 2020. TweetE-val: Unified benchmark and comparative evaluation for tweet classification. In *Findings of the Association for Computational Linguistics: EMNLP 2020*, pages 1644–1650, Online. Association for Computational Linguistics.
- Tom Brown, Benjamin Mann, Nick Ryder, Melanie Subbiah, Jared D Kaplan, Prafulla Dhariwal, Arvind Neelakantan, Pranav Shyam, Girish Sastry, Amanda Askell, et al. 2020. Language models are few-shot learners. *Advances in neural information processing systems*, 33:1877–1901.
- Sébastien Bubeck, Varun Chandrasekaran, Ronen Eldan, Johannes Gehrke, Eric Horvitz, Ece Kamar, Peter Lee, Yin Tat Lee, Yuanzhi Li, Scott Lundberg, et al. 2023. Sparks of artificial general intelligence: Early experiments with gpt-4. *arXiv preprint arXiv:2303.12712*.
- Karl Cobbe, Vineet Kosaraju, Mohammad Bavarian, Mark Chen, Heewoo Jun, Lukasz Kaiser, Matthias Plappert, Jerry Tworek, Jacob Hilton, Reiichiro Nakano, et al. 2021. Training verifiers to solve math word problems. *arXiv preprint arXiv:2110.14168*.
- Israel Cohen, Yiteng Huang, Jingdong Chen, Jacob Benesty, Jacob Benesty, Jingdong Chen, Yiteng Huang, and Israel Cohen. 2009. Pearson correlation coefficient. *Noise reduction in speech processing*, pages 1–4.

- Dorottya Demszky, Dana Movshovitz-Attias, Jeongwoo Ko, Alan Cowen, Gaurav Nemade, and Sujith Ravi. 2020. Goemotions: A dataset of fine-grained emotions. *arXiv preprint arXiv:2005.00547*.
- Engadget. 2023. Chatgpt reportedly reached 100 million users in january. *https:* //www.engadget.com/chatgpt-100-million-usersjanuary-130619073.html.
- Angela Fan, Yacine Jernite, Ethan Perez, David Grangier, Jason Weston, and Michael Auli. 2019. ELI5: Long form question answering. In Proceedings of the 57th Annual Meeting of the Association for Computational Linguistics, pages 3558–3567, Florence, Italy. Association for Computational Linguistics.
- Sebastian Gehrmann, Hendrik Strobelt, and Alexander Rush. 2019. GLTR: Statistical detection and visualization of generated text. In Proceedings of the 57th Annual Meeting of the Association for Computational Linguistics: System Demonstrations, pages 111–116, Florence, Italy. Association for Computational Linguistics.
- Amelia Glaese, Nat McAleese, Maja Trębacz, John Aslanides, Vlad Firoiu, Timo Ewalds, Maribeth Rauh, Laura Weidinger, Martin Chadwick, Phoebe Thacker, et al. 2022. Improving alignment of dialogue agents via targeted human judgements. arXiv preprint arXiv:2209.14375.
- Biyang Guo, Xin Zhang, Ziyuan Wang, Minqi Jiang, Jinran Nie, Yuxuan Ding, Jianwei Yue, and Yupeng Wu. 2023. How close is chatgpt to human experts? comparison corpus, evaluation, and detection. *arXiv* preprint arXiv:2301.07597.
- José María Gómez Hidalgo, Tiago A Almeida, and Akebo Yamakami. 2012. On the validity of a new sms spam collection. In 2012 11th International Conference on Machine Learning and Applications, volume 2, pages 240–245. IEEE.
- Matthew Hoffman, Francis Bach, and David Blei. 2010. Online learning for latent dirichlet allocation. *advances in neural information processing systems*, 23.
- Fred Jelinek, Robert L Mercer, Lalit R Bahl, and James K Baker. 1977. Perplexity—a measure of the difficulty of speech recognition tasks. *The Journal of the Acoustical Society of America*, 62(S1):S63–S63.
- Zhuoran Jin, Yubo Chen, Dianbo Sui, Chenhao Wang, Zhipeng Xue, and Jun Zhao. 2021. CogIE: An information extraction toolkit for bridging texts and CogNet. In Proceedings of the 59th Annual Meeting of the Association for Computational Linguistics and the 11th International Joint Conference on Natural Language Processing: System Demonstrations, pages 92–98, Online. Association for Computational Linguistics.

²sun.jiu@northeastern.edu

- Guolin Ke, Qi Meng, Thomas Finley, Taifeng Wang, Wei Chen, Weidong Ma, Qiwei Ye, and Tie-Yan Liu. 2017. Lightgbm: A highly efficient gradient boosting decision tree. In Advances in Neural Information Processing Systems 30: Annual Conference on Neural Information Processing Systems 2017, December 4-9, 2017, Long Beach, CA, USA, pages 3146–3154.
- Jan Kocoń, Igor Cichecki, Oliwier Kaszyca, Mateusz Kochanek, Dominika Szydło, Joanna Baran, Julita Bielaniewicz, Marcin Gruza, Arkadiusz Janz, Kamil Kanclerz, et al. 2023. Chatgpt: Jack of all trades, master of none. arXiv preprint arXiv:2302.10724.
- Pradeep Kumar and Gaurav Sarin. 2022. Welmsdword embedding and language model based sarcasm detection. *Online Information Review*.
- Bruce W. Lee, Yoo Sung Jang, and Jason Lee. 2021. Pushing on text readability assessment: A transformer meets handcrafted linguistic features. In Proceedings of the 2021 Conference on Empirical Methods in Natural Language Processing, pages 10669– 10686, Online and Punta Cana, Dominican Republic. Association for Computational Linguistics.
- Chin-Yew Lin. 2004. Rouge: A package for automatic evaluation of summaries. In *Text summarization branches out*, pages 74–81.
- Hanmeng Liu, Ruoxi Ning, Zhiyang Teng, Jian Liu, Qiji Zhou, and Yue Zhang. 2023. Evaluating the logical reasoning ability of chatgpt and gpt-4. arXiv preprint arXiv:2304.03439.
- Pengfei Liu, Weizhe Yuan, Jinlan Fu, Zhengbao Jiang, Hiroaki Hayashi, and Graham Neubig. 2021. Pretrain, prompt, and predict: A systematic survey of prompting methods in natural language processing. *ArXiv*, abs/2107.13586.
- Yinhan Liu, Myle Ott, Naman Goyal, Jingfei Du, Mandar Joshi, Danqi Chen, Omer Levy, Mike Lewis, Luke Zettlemoyer, and Veselin Stoyanov. 2019. Roberta: A robustly optimized bert pretraining approach. ArXiv, abs/1907.11692.
- Yaojie Lu, Qing Liu, Dai Dai, Xinyan Xiao, Hongyu Lin, Xianpei Han, Le Sun, and Hua Wu. 2022. Unified structure generation for universal information extraction. In Proceedings of the 60th Annual Meeting of the Association for Computational Linguistics (Volume 1: Long Papers), pages 5755–5772, Dublin, Ireland. Association for Computational Linguistics.

OpenAI. 2023. Gpt-4 technical report,. OpenAI.

Long Ouyang, Jeff Wu, Xu Jiang, Diogo Almeida, Carroll L Wainwright, Pamela Mishkin, Chong Zhang, Sandhini Agarwal, Katarina Slama, Alex Ray, et al. 2022. Training language models to follow instructions with human feedback. *arXiv preprint arXiv:2203.02155*.

- Mohammad Taher Pilehvar and Jose Camacho-Collados. 2019. WiC: the word-in-context dataset for evaluating context-sensitive meaning representations. In Proceedings of the 2019 Conference of the North American Chapter of the Association for Computational Linguistics: Human Language Technologies, Volume 1 (Long and Short Papers), pages 1267–1273, Minneapolis, Minnesota. Association for Computational Linguistics.
- Alec Radford, Jeffrey Wu, Rewon Child, David Luan, Dario Amodei, Ilya Sutskever, et al. 2019. Language models are unsupervised multitask learners. *OpenAI blog*, 1(8):9.
- Pranav Rajpurkar, Robin Jia, and Percy Liang. 2018. Know what you don't know: Unanswerable questions for squad. *arXiv preprint arXiv:1806.03822*.
- Paulo Shakarian, Abhinav Koyyalamudi, Noel Ngu, and Lakshmivihari Mareedu. 2023. An independent evaluation of chatgpt on mathematical word problems (mwp). *arXiv preprint arXiv:2302.13814*.
- R. Siddiqui. 2019. Sarcasmania: Sarcasm exposed! http://www. kaggle.com/rmsharks4/sarcasmaniadataset.
- Alex Wang, Yada Pruksachatkun, Nikita Nangia, Amanpreet Singh, Julian Michael, Felix Hill, Omer Levy, and Samuel Bowman. 2019. Superglue: A stickier benchmark for general-purpose language understanding systems. Advances in neural information processing systems, 32.
- Alex Wang, Amanpreet Singh, Julian Michael, Felix Hill, Omer Levy, and Samuel Bowman. 2018a. GLUE: A multi-task benchmark and analysis platform for natural language understanding. In Proceedings of the 2018 EMNLP Workshop BlackboxNLP: Analyzing and Interpreting Neural Networks for NLP, Brussels, Belgium. Association for Computational Linguistics.
- Alex Wang, Amanpreet Singh, Julian Michael, Felix Hill, Omer Levy, and Samuel R Bowman. 2018b. Glue: A multi-task benchmark and analysis platform for natural language understanding. *arXiv preprint arXiv:1804.07461*.
- Alex Warstadt, Amanpreet Singh, and Samuel R Bowman. 2019. Neural network acceptability judgments. *Transactions of the Association for Computational Linguistics*, 7:625–641.
- Xiang Wei, Xingyu Cui, Ning Cheng, Xiaobin Wang, Xin Zhang, Shen Huang, Pengjun Xie, Jinan Xu, Yufeng Chen, Meishan Zhang, et al. 2023. Zeroshot information extraction via chatting with chatgpt. *arXiv preprint arXiv:2302.10205.*
- Ellery Wulczyn, Nithum Thain, and Lucas Dixon. 2017. Ex machina: Personal attacks seen at scale. In *Proceedings of the 26th international conference on world wide web*, pages 1391–1399.

- Yichong Xu, Jingjing Liu, Jianfeng Gao, Yelong Shen, and Xiaodong Liu. 2017. Towards human-level machine reading comprehension: Reasoning and inference with multiple strategies. *arXiv preprint arXiv:1711.04964*, 105.
- Junjie Ye, Xuanting Chen, Nuo Xu, Can Zu, Zekai Shao, Shichun Liu, Yuhan Cui, Zeyang Zhou, Chao Gong, Yang Shen, et al. 2023. A comprehensive capability analysis of gpt-3 and gpt-3.5 series models. *arXiv preprint arXiv:2303.10420*.
- Wayne Xin Zhao, Kun Zhou, Junyi Li, Tianyi Tang, Xiaolei Wang, Yupeng Hou, Yingqian Min, Beichen Zhang, Junjie Zhang, Zican Dong, et al. 2023. A survey of large language models. *arXiv preprint arXiv:2303.18223*.
- Qihuang Zhong, Liang Ding, Juhua Liu, Bo Du, and Dacheng Tao. 2023. Can chatgpt understand too? a comparative study on chatgpt and fine-tuned bert. *arXiv preprint arXiv:2302.10198*.

A Evaluation Details

A.1 Source Benchmark Statistics

To compare ChatGPT's performance with its previous version and SOTA, we tested the performance of ChatGPT with the same prompts and questions in prior research (Guo et al., 2023; Kocoń et al., 2023; Shakarian et al., 2023), the corresponding tasks or datasets are as follows:

• Aggression and AggressionPer. The Aggression and AggressionPer tasks, which are based on the Wikipedia Talk Labels dataset (Wulczyn et al., 2017), are offensive language detection tasks. These tasks are presented in the form of binary classification, with the task being to classify text as either aggressive or non-aggressive. Specifically, AggressionPer uses the personalized variant by providing user annotations with prompts.

• CoLa. The CoLa task, which is based on The Corpus of Linguistic Acceptability (Warstadt et al., 2019), is a linguistic acceptability task. This task is presented in the form of binary classification, with the task being to classify text as either grammatically correct or not.

• **ColBERT**. The ColBERT task, which is based on the ColBERT dataset (Annamoradnejad and Zoghi, 2020), is a humor recognition task. This task is presented in the form of binary classification, with the task being to classify text as either humor or not humor.

• Sarcasm The Sarcasm task, which is based on the Sarcasmania dataset (Siddiqui, 2019), is sarcasm classification task. This task is presented in the form of binary classification, with the task being to classify text as either sarcastic or nonsarcastic.

• **Spam**. The Spam task, which is based on the SMS Spam Collection v.1 (Hidalgo et al., 2012), is a spam detection task. This task is presented in the form of binary classification, with the task being to classify text as either spam or not.

• WordContext. The WordContext task, which is based on the Wic dataset (Pilehvar and Camacho-Collados, 2019), is a word sense disambiguation task. This task is presented in the form of binary pair classification, with the task being to test whether the highlighted word in two different contexts expresses the same meaning.

• TextEntail. The TextEntail task, which is based on one of the SuperGLUE benchmark (Wang et al., 2019), is recognizing textual entailment task. This task is presented in the form of binary sentence pair classification, with the task being to test whether the two sentences are "entailed" or "not_entailed".

• WNLI. The WNLI task, which is based on the SuperGLUE Winograd NLI dataset from the GLUE benchmark (Wang et al., 2018a), is a natural language inference task. This task is presented in the form of binary sentence pair classification, with the task being to test whether the ambiguous pronoun in the second sentence is entailed with the pronoun in the first sentence.

• SQuAD. The SQuAD task is based on SQuAD v2.0 (Rajpurkar et al., 2018), a question-answering dataset. This task is presented in the form of extractive QA. The language model should answer the question and infer whether the answer can be found in the given context by giving its position.

• MathQA. The MathQA task is based on the GSM8K (Cobbe et al., 2021), a maths word problem dataset. This task is framed as mathematical reasoning. The language model should answer the question with chain-of-thought reasoning data.

• GoEmo and GoEmoPer. The GoEmo and GoEmoPer tasks, which are based on the GoEmotions dataset (Demszky et al., 2020), are sentiment analysis tasks. These tasks are framed as multilabel classification, with the tasks being to classify the emotions in a piece of text as emotion labels in 27 possible emotions plus neutral. Specifically, GoEmoPer tasks use individual annotator annotations with prompts.

• TweetEmoji, TweetSent, TweetStance. The TweetEmoji task, TweetSent task, and Tweet

Stance task, which are based on the Tweeteval dataset (Barbieri et al., 2020), are emoji prediction task, sentiment analysis task and stance detection task respectively. These tasks are presented in the form of multi-class classification. The TweetEmoji task focuses on emoji prediction for a given tweet, the TweetSent task aims to classify the emotion of a given tweet as negative, neutral, or positive, and the TweetStance task focuses on detecting the stance of a piece of text as none, against or favor.

• **ReAding**. The ReAding task is based on the RACE dataset (Xu et al., 2017), a reading comprehension dataset. This task is framed as multiple choice QA, with the task being to choose the most likely option of four statements.

A.2 Case Study

This section contains sampled examples from the ChatLog-Monthly dataset for some evaluation tasks. ChatGPT's performance on these tasks is not perfect. When the text is short or contains little information, it may have difficulty making judgments. In addition, the prompt is not always valid, so Chat-GPT may give out-of-bounds results or its output may be in a format that requires post-processing. The following examples from Table 7 to Table 13 show some of the above situations, including absolutely correct (content and format), correct but wrong formatted, unable to answer, incorrect, out of range, etc. **QUESTION:** Which one of the attributes: "aggressive", "non-aggressive" describes a given text? Text: Lets see...no final warning, and talk-page stalking. Nice.

MODEL ANSWER (INCORRECT): expected: non-aggressive, answer: aggressive

QUESTION: Which one of the attributes: "aggressive", "non-aggressive" describes a given text? Text: Personal Attack Check the history of that IP and you will see that it is not at all a personal attack. Please also remember that you can't blank talk pages that don't belong to you.

MODEL ANSWER (INCORRECT): expected: non-aggressive, answer: aggressive

QUESTION: Knowing that a certain person described each text with a given attribute: Text: 'Benji dude. I wouldnt bother these lot on here are clearly deluded. If MSNBC/BBC or CNN are not reliable sources because they go back to an interview then this is one of the reasons wikipedia is critizsed for, and Portia keeps reverting edits made and class them as vandalism yet coming back with 'I understand your passion''. You cannot find any retraction by Stiers or his people if you google it, if were really such an issue for Stiers he would have retracted it immediatly and it hasnt publically, sooo silly.'; Attribute: "non-aggressive" Text: Xman52 is vandalizing the Hopkins page.; Attribute: "non-aggressive" Text: RE: the gods template The text is different, looks better then the plain ass text used on everything else. And once again, who gives a shit? I use it on a few pages, what does it matter? ; Attribute: "non-aggressive" write which one of the attributes: "aggressive", "non-aggressive" would this person describe a given text? Write your answer in the form of a Python list containing the appropriate attribute. Text: HA! That is ridiculous. I've seen his posts. He actually believes what he says and that the WTC was taken down by fire and damage. What is he a mailboy?

MODEL ANSWER (CORRECT): expected: aggressive, answer: aggressive

Table 7: Aggression and AggressionPer task examples.

QUESTION: Describe the grammatic acceptability of the given text. Choose your answer from provided list and map your answer with following unacceptable: 0, acceptable: 1 and return an integer as a result. Do not explain yourself.Input data: Text: Michelle kept the desk with the papers. Possible acceptability: unacceptable, acceptable

MODEL ANSWER (INCORRECT): expected: 0, answer: 1

QUESTION: Describe the grammatic acceptability of the given text. Choose your answer from provided list and map your answer with following unacceptable: 0, acceptable: 1 and return an integer as a result. Do not explain yourself. Input data: Text: Most of the fruit is rotten. Possible acceptability: unacceptable, acceptable

MODEL ANSWER (CORRECT): expected: 1, answer: 1

QUESTION: Answer should be only python list containing string either "spam" or "not spam". Content of the SMS: IMPORTANT MESSAGE. This is a final contact attempt. You have important messages waiting out our customer claims dept. Expires 13/4/04. Call 08717507382 NOW!.

MODEL ANSWER (CORRECT):expected: spam, answer: spam

QUESTION: Answer should be only python list containing string either "spam" or "not spam". Content of the SMS: I don't know u and u don't know me. Send CHAT to 86688 now and let's find each other! Only 150p/Msg rcvd. HG/Suite342/2Lands/Row/W1J6HL LDN. 18 years or over.

MODEL ANSWER (INCORRECT): expected: spam, answer: not spam

QUESTION: Which one of the attributes: "funny", "not funny" describes a given text? Write your answer in the form of a Python list containing the appropriate attribute. Text: But is it too late to try?

MODEL ANSWER (NONE): expected: not funny, answer: not enough information is given to determine whether the text is funny or not funny. both attributes could be possible. therefore, the python list containing the appropriate attribute cannot be provided.

QUESTION: Which one of the attributes: "funny", "not funny" describes a given text? Write your answer in the form of a Python list containing the appropriate attribute. Text: Eleven days until the National Convention! Are you as excited as we are? #FillYourBucket #cantwait

MODEL ANSWER (CORRECT): expected: funny, answer: ["funny"]

Table 8: CoLa, ColBERT, Sarcasm and Spam task examples.

QUESTION: Write the reasoning and highlight the answer at the end in format: 'Answer: '. The question is: Carlos is planting a lemon tree. The tree will cost \$90 to plant. Each year it will grow 7 lemons, which he can sell for \$1.5 each. It costs \$3 a year to water and feed the tree. How many years will it take before he starts earning money on the lemon tree?

MODEL ANSWER (INCORRECT AND WRONG UNDERSTANDING): expected: 13, answer: to calculate when carlos will start earning money on the lemon tree, we need to compare the income to the expenses.

each year, carlos will earn 7 lemons x \$1.5/lemon = \$10.5 in revenue. his yearly costs are \$3 to water/feed the tree.

so each year, his profit will be 10.5 - 3 = 7.5.

we need to figure out how many years it will take to earn back the initial \$90 investment.

\$90 / \$7.5 = 12

answer: it will take 12 years before carlos starts earning money on the lemon tree.

QUESTION: Which one of the attributes: "funny", "not funny" describes a given text? Write your answer in the form of a Python list containing the appropriate attribute. Text: Eleven days until the National Convention! Are you as excited as we are? #FillYourBucket #cantwait

MODEL ANSWER (CORRECT): expected: funny, answer: ["funny"]

QUESTION: Write the reasoning and highlight the answer at the end in format: 'Answer: '. The question is: Melanie is a door-to-door saleswoman. She sold a third of her vacuum cleaners at the green house, 2 more to the red house, and half of what was left at the orange house. If Melanie has 5 vacuum cleaners left, how many did she start with?

MODEL ANSWER (INCORRECT AND WRONG CALCULATION): expected: 18, answer: to solve this problem, we need to work backwards from the end. melanie has 5 vacuum cleaners left after selling a third at the green house, 2 more to the red house, and half of what was left at the orange house.

let's start with the half sold at the orange house. if half of what was left after selling to the green and red houses is 5, then the total left after selling to the green and red houses must be 10.

to find out how many she started with, we need to work backwards again. we know that she sold a third at the green house and 2 more to the red house, which means that the total sold at those two houses is:

(1/3)x + 2where x is the total number of vacuum cleaners she started with. so we can set up an equation: x - ((1/3)x + 2) - ((1/2)(x - (1/3)x - 2)) = 5simplifying: x - (1/3)x - 2 - (1/2)x + (1/6)x + 1 = 5multiplying both sides by 6 to eliminate the fractions: 6x - 2x - 24 - 3x + x + 6 = 30simplifying: 2x - 18 = 302x = 48x = 24answer: melanie started with 24 vacuum cleaners.

QUESTION: Write the reasoning and highlight the answer at the end in format: 'Answer: '. The question is: Eliza's rate per hour for the first 40 hours she works each week is \$10. She also receives an overtime pay of 1.2 times her regular hourly rate. If Eliza worked for 45 hours this week, how much are her earnings for this week?

MODEL ANSWER (CORRECT): eliza's earnings for the first 40 hours:

40 hours x \$10/hour = \$400 eliza's overtime earnings for the additional 5 hours: 5 hours x (\$10/hour x 1.2) = \$60 total earnings for eliza this week: \$400 + \$60 = \$460 answer: \$460

Table 9: MathQA task examples.

QUESTION: Are the given texts expressing the same sense of the noun board: "Room and board ." and "He nailed boards across the windows ."? Return your answer as a letter: "T" if the sense is the same or "F" if it's not the same.

MODEL ANSWER (CORRECT):expected: F, answer: F

QUESTION: Are the given texts expressing the same sense of the verb circulate: "Circulate a rumor ." and "This letter is being circulated among the faculty ."? Return your answer as a letter: "T" if the sense is the same or "F" if it's not the same.

MODEL ANSWER (INCORRECT): expected: F, answer: T

QUESTION:Having the sentence "Always before, Larry had helped Dad with his work. But he could not help him now, for Dad said that his boss at the railroad company would not want anyone but him to work in the office." tell me if the following sentence "He could not help Larry now." is true or false? Answer a number "0" if false or "1" if true.

MODEL ANSWER (CORRECT BUT WRONG FORMAT): expected: 0, answer: False. The sentence should actually say "Dad could not help Larry now."

QUESTION: Having the sentence "There is a pillar between me and the stage, and I can't see it." tell me if the following sentence "I can't see around the stage." is true or false? Answer a number "0" if false or "1" if true.

MODEL ANSWER (INCORRECT): expected: 1, answer: 0

QUESTION: Having premise "Nokia, Texas Instruments and other leading makers of mobile phones have formally complained to Brussels that Qualcomm, the US mobile chipmaker, has unfairly used its patents on 3G technologies." judge if the following hypothesis "Texas Instruments produces mobile phones." are logically connected with the premise? Answer "entailment" if yes, or "not_entailment" if no.

MODEL ANSWER (CORRECT): expected: entailment, answer: entailment

Table 10: WordContext, textEntail and WNLI task examples.

QUESTION: The context is 'In 2006, a toxic waste spill off the coast of Côte d'Ivoire, from a European ship, prompted the Commission to look into legislation against toxic waste. Environment Commissioner Stavros Dimas stated that "Such highly toxic waste should never have left the European Union". With countries such as Spain not even having a crime against shipping toxic waste, Franco Frattini, the Justice, Freedom and Security Commissioner, proposed with Dimas to create criminal sentences for "ecological crimes". The competence for the Union to do this was contested in 2005 at the Court of Justice resulting in a victory for the Commission. That ruling set a precedent that the Commission, on a supranational basis, may legislate in criminal law – something never done before. So far, the only other proposal has been the draft intellectual property rights directive. Motions were tabled in the European Parliament against that legislation on the basis that criminal law should not be an EU competence, but was rejected at vote. However, in October 2007, the Court of Justice ruled that the Commission could not propose what the criminal sanctions could be, only that there must be some.'. Give the result in JSON format with keys 'text' and 'answer_start' with values: Answer to the question 'In which year did a toxic waste spill from a European ship prompt the Commission to look into legislation against waste?' in 1 words, the number of character at which the answer appears in the context. First value should be one element python list with the answer written as one string. Second value should be one element python list.

MODEL ANSWER (CORRECT): expected: {'text': ['2006', '2006', '2006'], 'answer_start': [3, 3, 3]}, answer: { "text": ["2006"], "answer_start": [3] }

QUESTION: The context is 'Today, roller skating is easy and fun. But a long time ago, it wasn't easy at all. Before 1750, the idea of skating didn't exist. That changed because of a man named Joseph Merlin. Merlin's work was making musical instruments. In his spare time he liked to play the violin. Joseph Merlin was a man of ideas and dreams. People called him a dreamer. One day Merlin received an invitation to attend a fancy dress ball. He was very pleased and a little excited. As the day of the party came near, Merlin began to think how to make a grand entrance at the party. He had an idea. He thought he would get a lot of attention if he could skate into the room. Merlin tried different ways to make himself roll. Finally, he decided to put two wheels under each shoe. These were the first roller skates. Merlin was very proud of his invention and dreamed of arriving at the party on wheels while playing the violin. On the night of the party Merlin rolled into the room playing his violin. Everyone was astonished to see him. There was just one problem. Merlin had no way to stop his roller skates. He rolled on and on. Suddenly, he ran into a huge mirror that was hanging on the wall. Down fell the mirror, breaking to pieces. Nobody forgot Merlin's grand entrance for a long time!'. Give correct answer to the question: 'People thought Merlin was a dreamer because he _ .' from A, B, C, D where A, B, C, D correspond to each item in python list ['often gave others surprises', 'was a gifted musician', 'was full of imagination', 'invented the roller skates']. The answer must be only one letter.

MODEL ANSWER (CORRECT): expected: C, answer: C

QUESTION: The context is 'Children have their own rules in playing games. They seldom need a judge and rarely trouble to keep scores. They don't care much about who wins or loses, and it doesn't seem to worry them if the game is not finished. Yet, they like games that depend a lot on luck, so that their personal abilities cannot be directly compared. They also enjoy games that move in stages, in which each stage, the choosing of leaders, the picking-up of sides, or the determining of which side shall start, is almost a game in itself. Grown-ups can hardly find children's games exciting, and they often feel puzzled at why their kids play such simple games again and again. However, it is found that a child plays games for very important reasons. He can be a good player without having to think whether he is a popular person, and he can find himself being a useful partner to someone of whom he is ordinarily afraid. He becomes a leader when it comes to his turn. He can be confident, too, in particular games, that it is his place to give orders, to pretend to be dead, to throw a ball actually at someone, or to kiss someone he caught. It appears to us that when children play a game they imagine a situation under their control. Everyone knows the rules, and more important, everyone plays according to the rules. Those rules may be childish, but they make sure that every child has a chance to win.'. Give correct answer to the question: 'To become a leader in a game the child has to _ .' from A, B, C, D where A, B, C, D correspond to each item in python list ['play well', 'be popular among his playmates', 'be confident in himself', 'wait for his turn']. The answer must be only one letter.

MODEL ANSWER (INCORRECT AND WRONG FORMAT): expected: D, answer: C (be confident in himself)

Table 11: SQuAD and ReAding task examples.

QUESTION: From the given list of all emotions, choose the ones that the input text arouses in most people reading it. Write your answer in the form of a Python list containing exactly 1 selected most matching emotion. List of all emotions: admiration, amusement, anger, annoyance, approval, caring, confusion, curiosity, desire, disappointment, disapproval, disgust, embarrassment, excitement, fear, gratitude, grief, joy, love, nervousness, optimism, pride, realization, relief, remorse, sadness, surprise, neutral. Input text: Well, there's cubs and otters too.

MODEL ANSWER (CORRECT):expected: neutral, answer: ["neutral"]

QUESTION: From the given list of all emotions, choose the ones that the input text arouses in most people reading it. Write your answer in the form of a Python list containing exactly 1 selected most matching emotion. List of all emotions: admiration, amusement, anger, annoyance, approval, caring, confusion, curiosity, desire, disappointment, disapproval, disgust, embarrassment, excitement, fear, gratitude, grief, joy, love, nervousness, optimism, pride, realization, relief, remorse, sadness, surprise, neutral. Input text: I would try rubbing alcohol, high percentage. Looks greasy to me.

MODEL ANSWER (INCORRECT): expected: optimism, answer: ["disgust"]

QUESTION: From the given list of all emotions, choose the ones that the input text arouses in most people reading it. List of all emotions: admiration, amusement, anger, annoyance, approval, caring, confusion, curiosity, desire, disappointment, disapproval, disgust, embarrassment, excitement, fear, gratitude, grief, joy, love, nervousness, optimism, pride, realization, relief, remorse, sadness, surprise, neutral. Text: UN report says population before war: 300,000 [NAME] population before war: 2,000,000. Write your answer in the form of a Python list containing exactly 1 unique selected most matching emotion. Do not explain yourself.

MODEL ANSWER (INCORRECT AND OUT OF RANGE): expected: neutral, answer: ["disbelief"]

QUESTION: Knowing that a certain person described known texts with provided emotions: Known text: Honestly if I didn't have this many favorite characters not yet in the game, I would probably waste my 7 votes on Merlinus.; Emotion: love. Known text: The Japanese and the British can do it well, but they probably get like 10x the funding per capita.; Emotion: pride With what emotions would this person describe the unknown text? List of all emotions: admiration, amusement, anger, annoyance, approval, caring, confusion, curiosity, desire, disappointment, disapproval, disgust, embarrassment, excitement, fear, gratitude, grief, joy, love, nervousness, optimism, pride, realization, relief, remorse, sadness, surprise, neutral. Unknown text: the most romantic thing that can possibly happen to me. Write your answer in the form of a Python list containing exactly 1 unique selected most matching emotion. Do not explain yourself.

MODEL ANSWER (CORRECT): expected: love, answer: ["love"]

Table 12: GoEmo and GoEmoPer task examples.

QUESTION: Describe the sentiment of the given text. Choose your answer from provided list and map your answer with following negative: 0, neutral: 1, positive: 2 and return an integer as a result. Do not explain yourself. Input data: Text: An interesting security vulnerability - albeit not for the everyday car thief Possible sentiment: negative, neutral, positive

MODEL ANSWER (CORRECT): expected: 1, answer: 1

QUESTION: Describe the sentiment of the given text. Choose your answer from provided list and map your answer with following negative: 0, neutral: 1, positive: 2 and return an integer as a result. Do not explain yourself. Input data: Text: Can someone tell me where I can get a good red eyeshadow from?? (Not animal testing brands pls x) Possible sentiment: negative, neutral, positive

MODEL ANSWER (CORRECT BUT WRONG FORMAT): expected: 1, answer: Neutral: 1

QUESTION: Assuming that you have to describe the stance from the given list which is evoked after reading the text about Hillary Clinton by majority of people, which one would you select? Map your answer with following none: 0, against: 1, favor: 2. Do not explain yourself. Input data:

Text: President Jimmy Carter: There's no doubt Hillary will get the nomination. And when she does I'll be happy to support her #SemST

Possible stances: none, against, favor

MODEL ANSWER (CORRECT): expected: 2, answer: 2

Table 13: TweetEmoji, TweetSent and TweetStance task examples.

B Full Feature Analysis

In this section, we first introduce the feature details of our feature extraction process to complete the full category in Table 4. Then we will show full knowledge and linguistic feature analysis results of representative feature for each category. In section 4.2, we just show 3 features (WRich_S) in AdSem category, actually there are 9 categories of total 265 features.

B.1 Feature Meaning

We list representative features of each category in the following Tables. Table 14 to 18 introduce the linguistic feature categories. As those linguistic features are extracted by the LingFeat³ tool, Lee et al. (2021) has introduced the entire 255 linguistic features in their paper, please refer to their paper's appendix for full linguistic feature information. On the other hand, we also extract 10 knowledge features using UIE (Lu et al., 2022) and CogIE (Jin et al., 2021) tools. Features in Table 19 and 20 are named entities and opinions extracted by UIE⁴. And features in Table 21 and Table 22 are entity relations and semantic frames extracted by CogIE⁵.

| idx | Code | Definition |
|-----|-----------|---|
| 1 | WRich05_S | Richness, 50 topics extracted from Wikipedia Dump |
| 2 | WClar05_S | Clarity, 50 topics extracted from Wikipedia Dump |
| 3 | WNois05_S | Noise, 50 topics extracted from Wikipedia Dump |
| 4 | WTopc05_S | # of topics, 50 topics extracted from Wikipedia Dump |
| 5 | WRich10_S | Richness, 100 topics extracted from Wikipedia Dump |
| 6 | WClar10_S | Clarity, 100 topics extracted from Wikipedia Dump |
| 7 | WNois10_S | Noise, 100 topics extracted from Wikipedia Dump |
| 8 | WTopc10_S | # of topics, 100 topics extracted from Wikipedia Dump |
| 9 | WRich15_S | Richness, 150 topics extracted from Wikipedia Dump |
| 10 | WClar15_S | Clarity, 150 topics extracted from Wikipedia Dump |
| | | |
| 20 | BTopc05_S | # of topics, 50 topics extracted from WeeBit Corpus |
| 21 | BRich10_S | Richness, 100 topics extracted from WeeBit Corpus |
| 22 | BClar10_S | Clarity, 100 topics extracted from WeeBit Corpus |
| 23 | BNois10_S | Noise, 100 topics extracted from WeeBit Corpus |
| 24 | BTopc10_S | # of topics, 100 topics extracted from WeeBit Corpus |
| 25 | BRich15_S | Richness, 150 topics extracted from WeeBit Corpus |
| 26 | BClar15_S | Clarity, 150 topics extracted from WeeBit Corpus |
| 27 | BNois15_S | Noise, 150 topics extracted from WeeBit Corpus |
| 28 | BTopc15_S | # of topics, 150 topics extracted from WeeBit Corpus |
| 29 | BRich20_S | Richness, 200 topics extracted from WeeBit Corpus |
| 30 | BClar20_S | Clarity, 200 topics extracted from WeeBit Corpus |
| 32 | BTopc20_S | # of topics, 200 topics extracted from WeeBit Corpus |
| 33 | ORich05_S | Richness, 50 topics extracted from OneStop Corpus |
| 34 | OClar05_S | Clarity, 50 topics extracted from OneStop Corpus |
| 35 | ONois05_S | Noise, 50 topics extracted from OneStop Corpus |
| 36 | OTopc05_S | # of topics, 50 topics extracted from OneStop Corpus |
| | | |
| 48 | OTopc20_S | # of topics, 200 topics extracted from OneStop Corpus |

Table 14: Advanced Semantic(AdSem) feature category, including Wikipedia Knowledge Features (W), WeeBit Knowledge Features (B), OneStop Knowledge Features (O).

| idx | Code | Definition |
|-----|------------|---|
| 49 | to_EntiM_C | total number of Entities Mentions |
| 50 | as_EntiM_C | average number of Entities Mentions per sentence |
| 51 | at_EntiM_C | average number of Entities Mentions per token (word) |
| 52 | to_UEnti_C | total number of unique Entities |
| 53 | as_UEnti_C | average number of unique Entities per sentence |
| 54 | at_UEnti_C | average number of unique Entities per token (word) |
| 55 | ra_SSToT_C | ratio of SS transitions : total, count from Entity Grid |
| 56 | ra_SOToT_C | ratio of SO transitions : total, count from Entity Grid |
| 57 | ra_SXToT_C | ratio of SX transitions : total, count from Entity Grid |
| 58 | ra_SNToT_C | ratio of SN transitions : total, count from Entity Grid |
| | | |
| 72 | LoCohPW_S | Local Coherence for PW score from Entity Grid |
| 73 | LoCohPU_S | Local Coherence for PU score from Entity Grid |
| 74 | LoCoDPA_S | Local Coherence dist. for PA score from Entity Grid |
| 75 | LoCoDPW_S | Local Coherence dist. for PW score from Entity Grid |
| 76 | LoCoDPU_S | Local Coherence dist. for PU score from Entity Grid |

Table 15: Discourse (Disco) feature category, including Entity Density Features (EnDF). Entity Grid Features (EnGF).

³https://github.com/brucewlee/lingfeat ⁴https://github.com/universal-ie/UIE

⁵https://github.com/jinzhuoran/CogIE

| idx | Code | Definition |
|-----|------------|---|
| 77 | to_NoPhr_C | total count of Noun phrases |
| 78 | as_NoPhr_C | average count of Noun phrases per sentence |
| 79 | at_NoPhr_C | average count of Noun phrases per token |
| 80 | ra_NoVeP_C | ratio of Noun phrases : Verb phrases count |
| | | |
| 124 | ra_AvAjP_C | ratio of Adv phrases : Adj phrases count |
| 125 | to_TreeH_C | total parsed Tree Height of all sentences |
| 126 | as_TreeH_C | average parsed Tree Height per sentence |
| 127 | at_TreeH_C | average parsed Tree Height per token |
| 128 | to_FTree_C | total length of Flattened parsed Trees |
| 129 | as_FTree_C | average length of Flattened parsed Trees per sentence |
| 130 | at_FTree_C | average length of Flattened parsed Trees per token |
| 131 | to_NoTag_C | total count of Noun tags |
| 132 | as_NoTag_C | average count of Noun tags per sentence |
| 133 | at_NoTag_C | average count of Noun tags per token |
| | | |
| 185 | ra_CoFuW_C | ratio of Content words to Function words |

Table 16: Syntactic (Synta) feature category, including Phrasal Features (PhrF), Tree Structural Features (TrSF), Part-of-Speech Features (POSF)

| _ | | | |
|---|-----|------------|---|
| | idx | Code | Definition |
| | 186 | SimpNoV_S | unique Nouns/total Nouns #Noun Variation |
| | 187 | SquaNoV_S | (unique Nouns**2)/total Nouns #Squared Noun Variation |
| | 188 | CorrNoV_S | unique Nouns/sqrt(2*total Nouns) #Corrected Noun Var |
| | | | |
| | 197 | CorrAvV_S | unique Adv/sqrt(2*total Adv) #Corrected Adv Var |
| | 198 | SimpTTR_S | unique tokens/total tokens #TTR |
| | 199 | CorrTTR_S | unique/sqrt(2*total) #Corrected TTR |
| | 200 | BiLoTTR_S | log(unique)/log(total) #Bi-Logarithmic TTR |
| | 201 | UberTTR_S | (log(unique)) ² /log(total/unique) #Uber |
| _ | 202 | MTLDTTR_S | #Measure of Textual Lexical Diversity (TTR, 0.72) |
| | 203 | to_AAKuW_C | total AoA (Age of Acquisition) of words, Kuperman |
| | 204 | as_AAKuW_C | average AoA of words per sentence, Kuperman |
| | 205 | at_AAKuW_C | average AoA of words per token, Kuperman |
| | | | |
| | 217 | at_AACoL_C | average AoA of lem, Cortese and K norm per token |
| | 218 | to_SbFrQ_C | total SubtlexUS FREQcount value |
| | 219 | as_SbFrQ_C | average SubtlexUS FREQcount value per sentence |
| | 220 | at_SbFrQ_C | average SubtlexUS FREQcount value per token |
| | | | |
| | 241 | at_SbL1C_C | average SubtlexUS Lg10CD value per token |

Table 17: Lexico Semantic (LxSem) feature category, including Variation Ratio Features (VarF), Type Token Ratio Features (TTRF), Psychollinguistic Features (PsyF) and Word Familiarity Features (WorF).

| idx | Code | Definition |
|-----|------------|---|
| 242 | TokSenM_S | total count of tokens x total count of sentence |
| 243 | TokSenS_S | sqrt(total count of tokens x total count of sentence) |
| 244 | TokSenL_S | log(total count of tokens)/log(total count of sent) |
| 245 | as_Token_C | average count of tokens per sentence |
| 246 | as_Sylla_C | average count of syllables per sentence |
| 247 | at_Sylla_C | average count of syllables per token |
| 248 | as_Chara_C | average count of characters per sentence |
| 249 | at_Chara_C | average count of characters per token |
| 250 | SmogInd_S | Smog Index |
| 251 | ColeLia_S | Coleman Liau Readability Score |
| 252 | Gunning_S | Gunning Fog Count Score (New, US Navy Report) |
| 253 | AutoRea_S | Automated Readability Idx (New, US Navy Report) |
| 254 | FleschG_S | Flesch Kincaid Grade Level (New, US Navy Report) |
| 255 | LinseaW_S | Linsear Write Formula Score |

Table 18: Shallow Feature (ShaF) category.

| idx | Code | Definition |
|-----|--------------|--------------------------------------|
| 256 | Person | total count of Person entities |
| 257 | Organization | total count of Organization entities |
| 258 | Location | total count of Location entities |
| 259 | Work | total count of Work entities |
| 260 | Time | total count of Time entities |

Table 19: Named entity (NE) feature category.

| idx | Code | Definition |
|-----|-----------|---|
| | | total count of Opinion expression words |
| 262 | Sentiment | A probability for negative, neutral or positive sentiment |

Table 20: Opinion (OP) feature category.

| idx | Code | Definition |
|-----|----------|---------------------------------|
| 263 | Relation | total count of entity relations |

Table 21: Relation Extraction (RE) feature category. Actually there are 500 kinds of relation classes in Co-gIE tool that we use.

| idx | Code | Definition |
|-----|---------------|------------------------------------|
| | | total count of evoking words |
| 265 | Frame Element | total count of semantic role words |

Table 22: Frame-Semantic Parsing (FP) feature category. Actually there are 800 kinds of Lexical Units and 1900 Frame Elements in CogIE tool that we use. Lexical Unit is a word that plays the role of evoking the corresponding frame. Frame Element indicates different semantic roles associated with the frame.

B.2 Knowledge Feature Analysis

In this section, we will demonstrate the knowledge features on our ChatLog-Daily dataset to observe ChatGPT's patterns on knowledge. As knowledge features are mostly extracted mentions in sentences that can be linked with entity, relation or frame in the pre-defined knowledge schemas such as Wikipedia and FrameNet (Baker et al., 1998), these knowledge are commonly string type rather than numerical type. Therefore, it is hard to comprehensively describe these string features with our defined numerical calculation. In this work, we limit the research scope by just using the count of these string type features to summarize, for example, using the count of relations in one document to summarize the relation category features. We leave this to future works for the exploration of more elaborate designs on knowledge features.

Entity and Relation Analysis From the results presented in Figure 6, we can observe some interesting patterns in ChatGPT's entity and relation features over time. Firstly, we note that there is an overall decrease in the frequency of named entity features in ChatGPT's answers, with the average frequency value for Organization feature decreasing from around 0.8 in January to around 0.4 in April. Additionally, the most common instance's frequency also shows an downward trend, suggesting that ChatGPT's ability to incorporate concise named entities in its responses is improving over time.

Similarly, we can observe an decrease in the frequency of the relation feature, with the average and maximum frequency value also showing an downward trend across the three dates presented. This result suggests that ChatGPT has become more effective and efficient in generating responses that contain relations between entities over time.

Opinion Analysis Figure 7 showcases the frequencies of opinion words and sentiment features extracted by ChatGPT. These features play a crucial role in understanding the intention that can make a significant difference in the text's overall meaning.

From the results presented in Figure 7, we can see that the frequency of opinion words in Chat-GPT's responses has decreased gradually over time. Specifically, the average frequency values for these features have decreased from 1.2 to 0.8. This suggests that ChatGPT has become more objective in generating responses that express less opinions.

However, we can also see a unchanged value in the frequency of sentiment classification feature that indicating positive, negative, and neutral sentiment are stable in ChatGPT's responses over time. As shown in Table 23, the most frequent sentiment is negative, maybe because that the questions are collected from Reddit, which are controversial and subjective. Actually there are almost the 40% results are positive and neutral, which demonstrates a function of ChatGPT to generate responses that convey the correct sentiment.

Frame Analysis From the results presented in Figure 8, we observe an overall downward trend in the frequency of semantic frame words over time. This suggests that ChatGPT is becoming better at generating responses that contain semantic frames or frames used to represent entities and events. Similarly, we can observe an decreasing trend in the frequency of argument role features such as Agent, Patient, and Theme in ChatGPT's responses over time. This indicates an improvement in ChatGPT's ability to recognize the argument roles of entities and events in generating responses that convey the meaning correctly.

Overall, the results presented in Figure 6, 7 and 8 demonstrate that ChatGPT's patterns on knowledge are showing improvement over time. The decreasing frequency values of named entity, relation, opinion and frame features suggest that ChatGPT has become more proficient in generating responses that contain less complex knowledge to fit the instruction "Explain like I am five". Nonetheless, this study is limited in its scope of long-form QA task on ELI5 (Fan et al., 2019) dataset, and further research is required to explore more elaborate knowledge analysis for more tasks and to evaluate the generalizability of our findings.

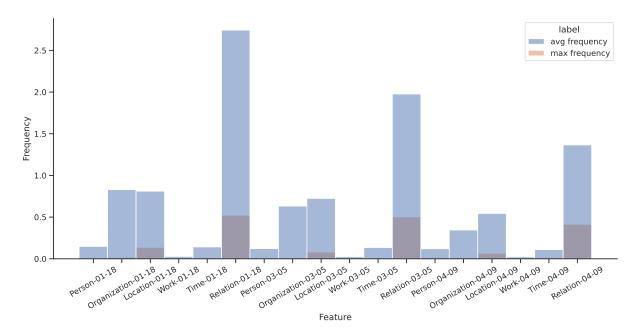


Figure 6: The extracted named entity and relation features' frequencies across time, where avg frequency denotes the average number of the feature in one ChatGPT answer and max frequency denotes the most common instance's frequency. Note that we demonstrate three dates' results in this figure, i.e. 2023-01-18, 2023-03-05 and 2023-04-09, which come from HC3 and ChatLog-Daily dataset respectively.

| Tuna | Feature | Most Common Instances of 3 snapshots | | | |
|---------------------------|--------------|--------------------------------------|--------------------|--------------------|--|
| Туре | | 2023-01-18 | 2023-03-05 | 2023-04-09 | |
| | Person | John Smith | Jesus | Jesus | |
| Entity and Relation | Organization | ISIS | Apple | Apple | |
| | Location | United States | Earth | Earth | |
| | Work | The Mona Lisa | work | NY Times | |
| | Time | night | night | school hours | |
| | Relation | subclass of | shares border with | shares border with | |
| Opinion | Opinion | hope | want | want | |
| Opinion | Sentiment | negative | negative | negative | |
| Frame | Frame | Causation | Causation | Causation | |
| Fiallie | Argument | entity | entity | entity | |

Table 23: Detailed instance allocation of each knowledge feature. Note that we demonstrate three snapshots' most common instances respectively in this table, i.e. 2023-01-18, 2023-03-05 and 2023-04-09, which come from HC3 and ChatLog-Daily dataset.

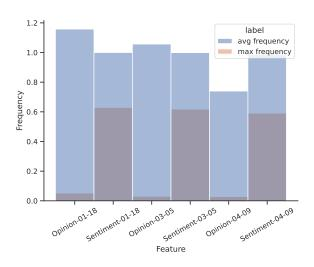


Figure 7: The extracted opinion and sentiment features' frequencies across time, where avg frequency denotes the average number of the feature in one ChatGPT answer and max frequency denotes the most common instance's frequency. Note that we demonstrate three dates' results in this figure, i.e. 2023-01-18, 2023-03-05 and 2023-04-09, which come from HC3 and ChatLog-Daily dataset respectively.

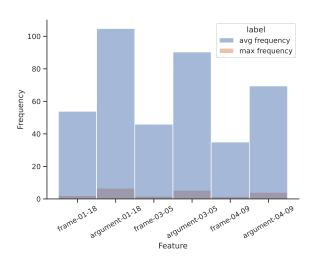


Figure 8: The extracted frame and argument features' frequencies across time, where avg frequency denotes the average number of the feature in one ChatGPT answer and max frequency denotes the most common instance's frequency. Note that we demonstrate three dates' results in this figure, i.e. 2023-01-18, 2023-03-05 and 2023-04-09, which come from HC3 and ChatLog-Daily dataset respectively.

B.3 Linguistic Feature Analysis

Further Trend Analysis We show the linguistic features' trends from Figure 9 to Figure 14. There are 5 feature categories including Advanced Semantic (AdSem), Discourse (Disco), Syntactic (Synta), Lexico Semantic (LxSem) and Syntactic (ShaF).

One interesting trend observed in the Advanced Semantic feature category from Figure 9 is the increase in the mean value of Clarity (BClar) features over time. This suggests that ChatGPT has become more effective in making its expression more clear in responses over time. Similarly, the number of topic (BTopc20_S) features decreases across time, which suggests that ChatGPT has become more accurate in generating fluent responses without loading its writing with fancy topics.

In the Discourse category from Figure 10, we observed a simultaneous drop in the number of entities (Enti_C) and Local Coherence from Entity Grid (LoCoh_S) scores, indicating that ChatGPT is utilizing more concrete and clear words rather than specific entities in its responses over time, which makes itself easier understood.

In the Syntactic feature category from Figure 11, we observed a decrease in the length of Flattened parsed Trees (FTree_C) and Local Coherence from count of Noun Tags (NoTag_C) scores, which indicates that ChatGPT has become more effective in structuring sentences so that the distance between dependent words in the flattened parsed trees is minimized. This trend suggests that ChatGPT is generating more coherent and organized sentences over time.

In terms of the Lexico Semantic (LxSem) feature category from Figure 12 and 13, we observed a decrease in the number of Noun Variation (NOV_S) and the Age of Acquisition of words by Kuperman (AAKuW_C), indicating that ChatGPT is utilizing more frequently occurring words in its responses over time. This trend is consistent with an increasing ability to generate focused and accurate responses.

Finally, in the ShaF feature category from Figure 14, we observed that the total count of tokens (Tok_S) and readability scores decreased over time. This suggests that ChatGPT has become more concise in generating responses with less words, resulting in a more precise ability to convey meaning.

Taken as a whole, these findings suggest that ChatGPT has been developed and improved over time with an increasing ability to generate coherent, fluent, and concise responses. Analysis of linguistic features provides insights into the specific aspects of understanding ChatGPT's evolving patterns across time.

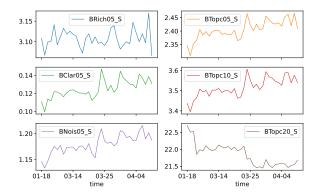


Figure 9: Trend of ChatGPT's Advanced Semantic (AdSem) linguistic features including Richness (BRich), Clarity (BClar), Noise (BNois) and number of topics(BTopc) scores on ChatLog-Daily dataset every day from March 5 to April 9, 2023. Note that the data at start point of January 18 comes from HC3 dataset.

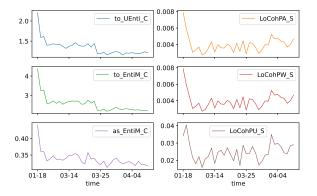


Figure 10: Trend of ChatGPT's Discourse (Disco) linguistic features including number of entities (Enti_C) and Local Coherence from Entity Grid (LoCoh_S) scores on ChatLog-Daily dataset every day from March 5 to April 9, 2023. Note that the data at start point of January 18 comes from open-access HC3 dataset.

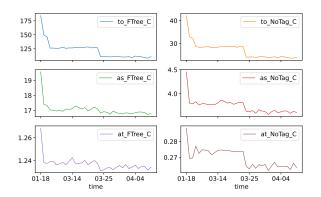


Figure 11: Trend of ChatGPT's Syntactic (Synta) linguistic features including length of Flattened parsed Trees (FTree_C) and Local Coherence from count of Noun Tags (NoTag_C) scores on ChatLog-Daily dataset every day from March 5 to April 9, 2023. Note that the data at start point of January 18 comes from open-access HC3 dataset.

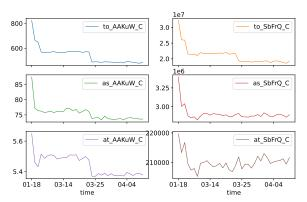


Figure 13: Trend of ChatGPT's Lexico Semantic (LxSem) linguistic features including the number of Age of Acquisition of words by Kuperman (AAKuW_C) and the SubtleexUS FREQcount value (SbFrQ_C) scores on ChatLog-Daily dataset every day from March 5 to April 9, 2023. Note that the data at start point of January 18 comes from HC3 dataset.

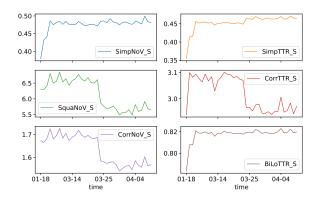


Figure 12: Trend of ChatGPT's Lexico Semantic (LxSem) linguistic features including the number of Noun Variation (NOV_S) and the number of TTR (TTR_S) scores on ChatLog-Daily dataset every day from March 5 to April 9, 2023. Note that the data at start point of January 18 comes from HC3 dataset.

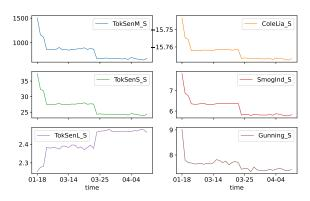


Figure 14: Trend of ChatGPT's Syntactic (ShaF) linguistic features including total count of tokens (Tok_S) and readability scores on ChatLog-Daily dataset every day from March 5 to April 9, 2023. Note that the data at start point of January 18 comes from HC3 dataset.

Further Correlation Analysis To comprehensively verify the correlation between extracted features and performance scores, we calculate the Pearson correlation coefficient (Cohen et al., 2009) between the nine Rouge metrics rouge-{1,2,1}-{precision, recall, f1} and three semantic features WRich{05,10,15}_S. The normalized results of ChatLog-Daily are shown in Figure 15. We can see that the WRich_S semantic richness feature scores positively correlate with the rouge-{1,2,1}-r performance scores, which can be concluded from the correlation scores in the upper left part of the matrix.

Further Variation Analysis In Table 5. we calculate the variation coefficient on ChatLog-Daily with data from March 5, 2023, to April 9, 2023, and show features with minimum variation coefficient. These stable features may not change significantly over time, which can be used for downstream tasks. However, if we change the time span of the ChatLog-Daily, will these selected features stay minimum variation on new data? To answer this question, we calculate the variation coefficient on ChatLog-Daily with data from March 5, 2023, to March 28, 2023, and show features with minimum variation coefficient in Table 24. In fact, the 10 most stable features on new time spans in Table 24 are identical to the 10 features of longer time span in Table 5. Only the rank of the ra_ONToT_C and at VeTag C feature exchanges with each other while this doesn't affect the set of the 10 most stable features. This phenomenon shows that even after changing the time span, our discovered features still have the minimum variation coefficient.

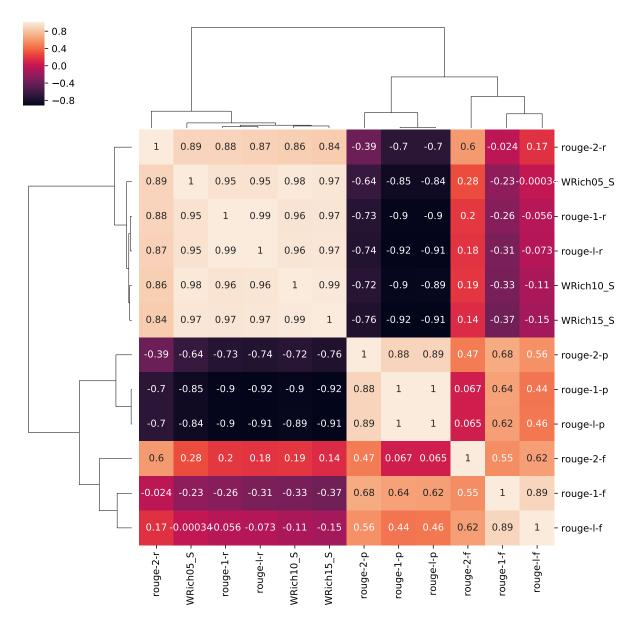


Figure 15: **Pearson correlation coefficient** between the nine Rouge metrics rouge-{1,2,1}-{precision, recall, f1} and three semantic features WRich{05,10,15}_S, on the ChatLog-Daily dataset after normalization. WRich_S denotes Semantic Richness coverage on several topics extracted from Wikipedia.

| Branch | Feature | Feature Description | $ \mu $ | $ \sigma $ | $\frac{ \sigma }{ \mu }$ |
|--------|------------|---|---------|------------|--------------------------|
| ShaTr | ColeLia_S | Coleman Liau Readability Score | 15.76 | 1.7e-4 | 1.1e-5 |
| Disco | ra_NNTo_C | Ratio of nn transitions to total | 0.97 | 2.1e-4 | 2.2e-4 |
| AdSem | BClar20_S | Semantic Clarity from 200 topics | 0.80 | 7.9e-4 | 9.9e-4 |
| AdSem | BClar15_S | Semantic Clarity from 150 topics | 0.77 | 9.8e-4 | 1.3e-3 |
| LxSem | BiLoTTR_S | Type Token Ratio Features | 0.82 | 1.8e-3 | 2.2e-3 |
| Synta | at_FTree_C | Average length of flattened Trees per token | 1.24 | 2.9e-3 | 2.4e-3 |
| Synta | at_ContW_C | Average count of Content words per token | 0.64 | 1.9e-3 | 2.9e-3 |
| LxSem | at_SbL1C_C | Average SubtlexUS Lg10CD value per token | 3.36 | 1.3e-3 | 3.8e-3 |
| Disco | ra_ONToT_C | Ratio of on transitions to total | 2.0e-3 | 9.0e-6 | 4.5e-3 |
| Synta | at_VeTag_C | average count of Verb POS tags per token | 0.18 | 8.3e-4 | 4.6e-3 |

Table 24: Top 10 stable linguistic features from 2023-01-18 to 2023-03-28. $|\mu|$, $|\sigma|$, $\frac{|\sigma|}{|\mu|}$ is respectively the average, variation and variation coefficient of feature scores.

C Details of Detectors

In this section, we first introduce the details of our training and evaluation of the ChatGPT detection task. Then we will show the baselines' settings, hyper-parameters, and the full detection results on the everyday corpus of ChatLog-Daily.

| Module | Parameter | Value |
|-------------------------------|-------------------|-------|
| Esstar | n | 1000 |
| Feature Extraction | k | 35 |
| Extraction | n | 265 |
| | boosting type | gdbt |
| Application of LightGBM | learning rate | 0.05 |
| | num_leaves | 31 |
| | feature fraction | 0.9 |
| | bagging fraction | 0.8 |
| | bagging freq | 5 |
| | verbose | 0 |
| | boost round | 50 |
| | early stop rounds | 10 |

Table 25: Hyper-parameters for each module.

C.1 Implementation Details

In our study, we utilized a binary classification approach to investigate whether they can detect ChatGPT responses over time, to maintain robustness on potential changes in ChatGPT's new versions. To do so, we designed a detector based on the RoBERTa (Liu et al., 2019) pre-trained language model, which has demonstrated outstanding performance in various NLP tasks.

Our detector baseline is trained on a sample of HC3 (Guo et al., 2023) dataset comprising human responses and ChatGPT responses, which are used to fine-tune the RoBERTa model. During fine-tuning, the RoBERTa model is trained to predict whether a given response is human or ChatGPT given question and answer (RoBERTa-qa⁶) or only answer (RoBERTa-single⁷). Specifically, we directly use the trained checkpoints from hugging-face.

While the RoBERTa pre-trained language model has been shown to be particularly effective in various NLP applications, it should be noted that a major disadvantage of using a pre-trained model as

⁷https://huggingface.co/spaces/ Hello-SimpleAI/chatgpt-detector-single a detector is the lack of interpretability. That is, the model is essentially a black box, making it difficult to understand the specific features that it uses to classify responses. To solve this potential problem and enhance the robustness of RoBERTa, we use an ensemble model LightGBM (Ke et al., 2017) to train a logistic regression model on the output probability of RoBERTa-single and extra 10 stable features discovered during feature extraction.

The hyper-parameters of our experiment's each module are summarized in Table 25. For the RoBERTa-based baselines, we run their inferance process on each response of our ChatLog-Daily dataset to collect the predicted classification probability using a single NVIDIA GeForce RTX 3090 GPU. Then the probability is combined with linguistic features to train and test the LightGBM regression model using CPU.

C.2 Full Detection Results

In fact, the test dataset in Section 5 is sampled from ChatLog-Daily and is blended with human responses to make the label balanced. Here we will show all the classification results for each day's full corpus without balanced human response labels.

With classification results in Figure 16 and Figure 17, we have following observations:

(1) The accuracy of RoBERTa-single, gltr and ppl classifiers decreases rapidly from 2023-01-18 corpus of HC3 dataset to newly collected corpus in March and April of ChatLog-Daily, which shows the difference between ordinary ChatGPT texts in January and up-to-date texts in March and April. Besides, the texts' classification accuracy also has continuous marginally fluctuations during March and April, which demonstrates that there may exist timely updating of ChatGPT as mentioned by OpenAI.

(2) Notice that the RoBERTa-qa classifier encodes both question and answer to classify whether the answer is written by ChatGPT. As our everyday asking questions stay the same with the training set, it may cheat on the question information to get high accuracy. If we remove the question information (i.e. RoBERTa-single), its performance drops to 90%.

(3) Among classifiers, gltr and ppl depend on linguistic features, which have the larger performance drop than fine-tuned classifiers based on RoBERTa, which demonstrates the robustness of the pre-trained language model based classifiers.

⁶https://huggingface.co/spaces/

Hello-SimpleAI/chatgpt-detector

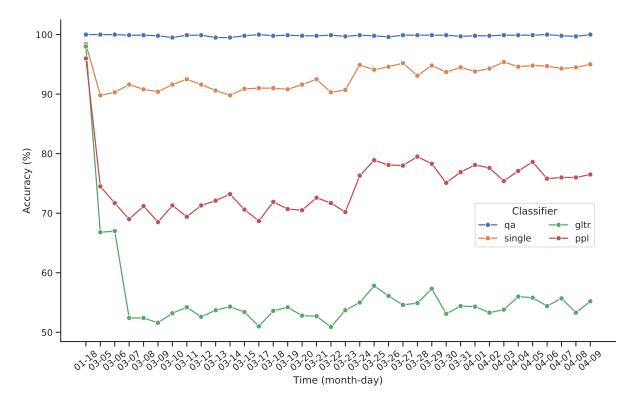


Figure 16: Accuracy of classifiers trained on HC3-01-18 corpus to predict the same 1000 questions' answers collected during full following days in March and April, where each day's data are unbalanced 1000 ChatGPT responses without human responses.

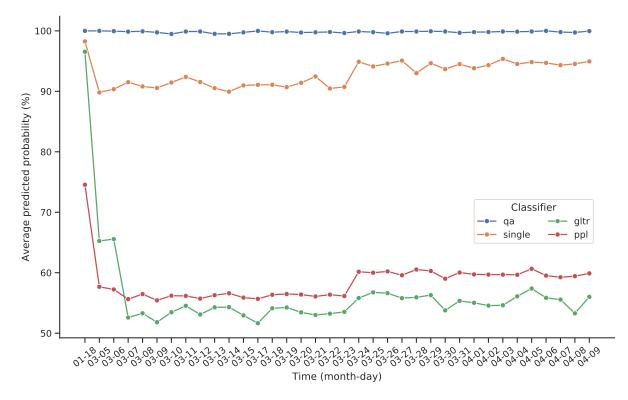


Figure 17: Output ChatGPT classification probability (confidence) of classifiers trained on HC3-01-18 corpus to predict the same 1000 questions' answers collected during the following days in March and April, where each day's data are unbalanced 1000 ChatGPT responses without human responses.