USING IMPLICIT FEEDBACK TO IMPROVE QUESTION GENERATION

Hugo Rodrigues Instituto Superior Técnico, Universidade de Lisboa INESC-ID Language Technologies Institute, Carnegie Mellon University hugo.p.rodrigues@tecnico.ulisboa.pt

Eric Nyberg Language Technologies Institute, Carnegie Mellon University ehn@cs.cmu.edu

Luisa Coheur Instituto Superior Técnico, Universidade de Lisboa INESC-ID luisa.coheur@tecnico.ulisboa.pt

ABSTRACT

Question Generation (QG) is a task of Natural Language Processing (NLP) that aims at automatically generating questions from text. Many applications can benefit from automatically generated questions, but often it is necessary to curate those questions, either by selecting or editing them. This task is informative on its own, but it is typically done post-generation, and, thus, the effort is wasted. In addition, most existing systems cannot incorporate this feedback back into them easily. In this work, we present a system, GEN, that learns from such (implicit) feedback. Following a pattern-based approach, it takes as input a small set of sentence/question pairs and creates patterns which are then applied to new unseen sentences. Each generated question, after being corrected by the user, is used as a new seed in the next iteration, so more patterns are created each time. We also take advantage of the corrections made by the user to score the patterns and therefore rank the generated questions. Results show that GEN is able to improve by learning from both levels of implicit feedback when compared to the version with no learning, considering the top 5, 10, and 20 questions. Improvements go up from 10%, depending on the metric and strategy used.

1 Introduction

QG is the Natural Language Processing task of automatically generating questions from unseen sentences/text. Manually creating questions is a time-consuming task, and many different scenarios could benefit from automatically created questions. Educational settings, in which teachers have to create questions to assess their students, and the creation of a knowledge base for a chatbot that performs, for instance, customer support, are a few examples of how QG can be applied. In a real QG setting, users are likely required to correct at least some of the obtained questions. Typically, these corrections are wasted, although being informative. In other words, they can be seen as implicit feedback to improve the performance of our proposed QG system.

To make use of such data, the system needs to be capable of incorporating it online. Neural networks have recently drawn some attention in the QG field [Serban et al., 2016, Du et al., 2017, Wang et al., 2017], but they can hardly benefit from such small learning increments. The more traditional approaches to QG rely in rules or patterns, which

are used to transform input sentences into new questions [Kalady et al., 2010, Heilman and Smith, 2010, Ali et al., 2010, Varga and Ha, 2010]. However, most of them utilize hand-crafted patterns, which not only requires linguists to create them, but also do not give room to adapting the systems on the long term. In other fields, like relation extraction, some works studied automatic acquisition of patterns [Ravichandran and Hovy, 2002, Velardi et al., 2013], a strategy employed, to the best of our knowledge, by a single work in QG: The Mentor [Curto et al., 2011]. Inspired by it, we designed a pattern-based QG system that automatically learns patterns from question/sentence seeds, which are used to generate questions from new sentences. We expand the original idea by employing multiple matching strategies and semantic features, while including the concept of using implicit feedback as well.

In this paper, we present GEN¹, our QG system, which is able to take advantage of the implicit feedback given by the expert when editing the generated questions, incorporating it back on the system in two ways. First, the edited questions, along with their source sentence, are used as new seeds, thus enlarging the pool of available patterns. Secondly, the corrections made by the expert are used as a tool to score the corresponding patterns, which are used indirectly to rank the generated questions. Contrasting with deep learning methods that typically require larger datasets for training, GEN only needs a small set of question/sentence seeds to be bootstraped. In addition, short loops of human feedback can improve its performance, unlike state of the art counterparts.

The paper is organized as follows: in Section 2 we present related work, and in Section 3 we describe our system, GEN. In Section 4 we detail the experimental setup and in Sections 5 through 8 we report our experiments and results. Finally, we highlight the main conclusions and suggest future work in Section 9.

2 Related Work

In what concerns QG systems, most rely on hand-crafted rules [Ali et al., 2010, Varga and Ha, 2010, Pal et al., 2010] or tree operations on parse trees to transform sentences into questions [Kalady et al., 2010, Heilman and Smith, 2010, 2009, Wyse and Piwek, 2009]. Examples of the former approach include the systems introduced by Mazidi and Nielsen [2015], Mannem et al. [2010], Ali et al. [2010], or Varga and Ha [2010] which take advantage of hand-crafted patterns. For example, a designed rule like NP₁ VB NP₂ \rightarrow Wh-word VB NP₂? transforms a simple subject-verb-object sentence into a question about the subject of that sentence. Most of these systems rely on constituent parsers, but some take a step further. For instance, Mazidi and Nielsen [2015] use lexico-syntactic patterns based in dependency parsers, while Mannem et al. [2010] take advantage of a Semantic Role Labeler (SRL). Approaches based on tree operations are illustrated by the work described by Heilman and Smith [2010], directly operating on the parse trees to transform the sentences into questions. This system also adopts a strategy of over-generation, ranking the generated questions afterwards. Also following in the hand-crafted paradigm, the system presented in Labutov et al. [2015] asks the crowd to create questions that are likely to generalize, regarding entities of type Person and Locations.

A totally different approach was followed by THE-MENTOR [Mendes et al., 2011, Curto et al., 2012] and GEN [Rodrigues et al., 2018], which automatically learn patterns from a set of sentence/question/answer triples (the seeds). In both systems, the pattern is created from the sentences that contain both the question and answer terms, and the shared tokens among the sentence and the question tell how one can be transformed into the other, generating questions of the original type. While THE-MENTOR only uses syntactic cues, GEN allows different types of pattern matching, from syntactic to semantic. This type of approach is based in similar strategies used in other domains, like QA [Ravichandran and Hovy, 2002].

More recently, with the technological advancement of GPUs, and the creation of large datasets (like SQuAD [Rajpurkar et al., 2016]) to help them, neural networks gained popularity in different domains, putting state of the art results. When it comes to QG, it became possible to successfully train large neural networks with the goal of generating questions [Serban et al., 2016, Indurthi et al., 2017, Du et al., 2017, Wang et al., 2017, Zhou et al., 2018, Subramanian et al., 2018, Sun et al., 2018, Murakhovs'ka et al., 2022]. These works apply a sequence-to-sequence approach [Sutskever et al., 2014], with most of them requiring the answer span as an input of the network [Yuan et al., 2017, Zhou et al., 2018, Liu et al., 2019, Subramanian et al., 2018]. Other works use more structured inputs, like ontology triples that describe factual relationships between two entities [Serban et al., 2016, Indurthi et al., 2017, Han et al., 2022]. However, this imposes a limitation on the applicability of the approach, given that such data (ontology triples) is not widely available. Some works take a single sentence or paragraph alone as input. The work of Du et al. [2017] show how to generate questions from unstructured text without requiring the answer span as an input. This approach is more realistic and mimics better what previous QG systems did in the past, as the answer span is typically not available. The authors exploit a sentence- and a paragraph-level model, where the latter encodes context information to better inform the generation process. Kumar et al. [2018] also use a similar approach, with the difference being that the loss function

¹This paper deeply expands our previous work [Rodrigues et al., 2018], where we showed a preliminary architecture and results of GEN.

is adapted to integrate typical evaluation metrics like ROUGE and BLEU. The additional input of the answer is also behind dual strategies, that train a model aimed at solving two tasks jointly. In this case, Question Answering (QA) is the joint problem chosen, given the similarity between the task and QG. Despite their distinct research areas, QG and QA are seen as complementary aspects of the same problem. In fact, QA has a long tradition in NLP research on its own, contributing with widely know systems as Wolfram Alpha², IBM Watson [Ferrucci et al., 2010], and others [Soubbotin, 2001, Mendes, 2013, Fader et al., 2014, Baudiš and Šedivý, 2015], including more recent neural network models, like BERT [Devlin et al., 2018]³. Thus, for instance, Wang et al. [2017] use an encoder-decoder model that is conditioned on a secondary input, either the answer (QG), or the question (QA), which is used to solve both tasks, iteratively. Another example, by Tang et al. [2017], looks at QA as a ranking problem, i.e., it uses the answer selection task only, while the QG part of the model does use the answer as an input, while trying to minimize a common loss function for both tasks.

Attention mechanisms, widely used in typical sequence-to-sequence models, have been used to create Transformers [Vaswani et al., 2017]. This is also a sequence-to-sequence model that discards the recurrent units of the previous models (LSTM [Hochreiter and Schmidhuber, 1997] or GRU [Cho et al., 2014]), implementing a stack of attention mechanisms instead, overcoming some of their limitations, both conceptual (long input sequences) and technical (training resources needed). Transformers established a new standard on neural networks state of the art, being the base for BERT [Devlin et al., 2018], a model that can be successfully fine-tuned for a variety of tasks, and that was recently used in QG Chan and Fan [2019]. Currently, we can find neural QG being applied to a panoply of scenarios, such as education settings [Wang et al., 2022], conversations [Ling et al., 2022] or specific languages [Liu and Zhang, 2022]. Two recent surveys are also available, one focusing in QG in general terms [Zhang et al., 2021], the other targeting neural QG [Dong et al., 2022].

3 GEN

In this section we will describe GEN, our pattern-based QG system that automatically learns patterns from question/sentence seeds. Then, these patterns are used to generate questions from new sentences. Figure 1 depicts the overall idea. In a first step, semantic patterns are created based on the seeds, in the Pattern Acquisition step (B, in the bottom left of Figure 1). This step is detailed in Section 3.1. The top left part of the figure (A) respects to the application of those patterns to new unseen sentences, resulting in new generated questions (Section 3.2). In Figure 1, on the right (C), is also depicted the idea of using the implicit feedback from experts to create new seeds and weigh patterns across multiple iterations. This happens along the generation process, and is discussed in Section 3.3.

3.1 Pattern Acquisition

We define a pattern $\mathcal{P}(Q, A, S)$ as a tuple $\langle Q/A, \mathcal{P}\mathcal{A}(S), align(Q/A, S) \rangle$, where:

- Q, A and S belong to a seed and correspond to the Q/A pair and the answer sentence, respectively;
- $\mathcal{PA}(S)$ is a predicate-argument structure that captures the different information about the answer sentence S;
- align(Q/A, S) is the alignment between the tokens in Q/A and S.

This tuple contains all the needed information to create a new question Q' from a new unseen sentence S', as we will see in next section. In the following subsections we detail how these patterns are generated.

3.1.1 Sentence Annotation and Predicate-Arguments

As for sentence annotation, each sentence is enriched with information from multiple sources. At the token level, each token t is annotated with the following:

- Named Entities: if a word or multi-word expression is detected as a Named Entity (NE) (we used regular expressions to extract dates in addition to the Stanford Named Entity Recognizer [Finkel et al., 2005]), it will be collapsed into a single token, and will be tagged with the NE type (for instance, Person or Location);
- WordNet: GEN identifies the synsets to which each token belongs, given by WordNet [Miller, 1995];

²https://www.wolframalpha.com

³There is also significant research on non-factoid QA [Bilotti et al., 2007, Higashinaka and Isozaki, 2008, Surdeanu et al., 2011], but it is out of the scope of this paper to explore that topic in detail.

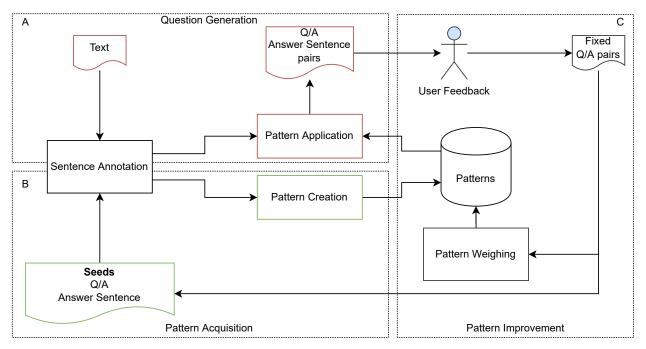


Figure 1: Proposed solution for GEN, depicting all steps of the process: Pattern Acquisition (B), Question Generation (A), and Pattern Improvement (C).

- Verb Sense: if the token is a verb, its frame and/or class is noted, according to FrameNet [Baker et al., 2003] and VerbNet [Kipper et al., 2000], respectively;
- Part of Speech (POS): the token is labeled with its POS tag (parsed by the Stanford parser);
- Word Embedding: the token is associated with its word embedding vector (by using Word2Vec [Mikolov et al., 2013]).

Then, at the sentence level, we use Stanford constituent and dependency parsers [Klein and Manning, 2003, de Marneffe et al., 2006] to create both constituent and dependency trees, and Senna SRL [Collobert et al., 2011] to obtain the semantic roles. The SRL provides us predicate-argument structures that we use to capture the semantic information of the answer sentence. That is, each predicate identified by the SRL in the answer sentence will generate a triple (the "predicate-argument structure") composed of:

- the root of the predicate (a verb);
- a set of arguments (associated to that verb);
- a set of subtrees, extracted from both the constituent and dependency trees, so that each subtree captures the arguments of the predicate.

Consider Figure 2 and the answer sentence *S*, *Alexander Graham Bell is credited with inventing the telephone*. According to the SRL, the predicate *credited* will lead to the predicate-argument:

$$< credited, \{A_1, A_2\}, ST(A_1) \cup ST(A_2) >,$$

where $ST(A_1)$ contains all the subtrees that capture argument A1 (*Alexander Graham Bell*) and $ST(A_2)$ contains the subtrees that capture argument A2 (*with inventing the telephone*). For instance, examples of the latter are the following subtrees:

- (PP (IN with) (S (VP (VBG inventing) (NP (DT the) (NN telephone))))),
- (S (VP (VBG inventing) (NP (DT the) (NN telephone)))),
- inventing $\xrightarrow{\text{dobj}}$ telephone, $\xrightarrow{\text{det}}$ the.

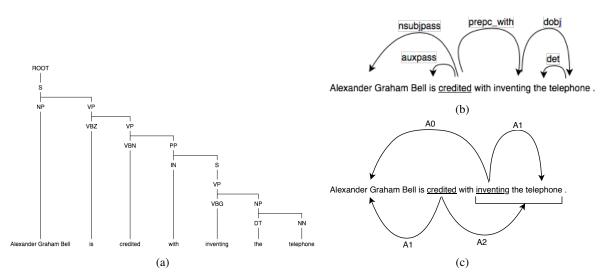


Figure 2: Parse trees for the answer sentence *Alexander Graham Bell is credited with inventing the telephone* obtained with (a) Stanford syntactic parser, (b) Stanford dependency parser, (c) Senna Semantic Role Labeler.




Figure 3: An alignment between the Q/A pair (*Who created the telephone?*/Alexander Graham Bell) and the answer sentence Alexander Graham Bell is credited with inventing the telephone.

3.1.2 Question-Answer Alignment

In what concerns the alignment between the Q/A pair and the answer sentence, Figure 3 depicts this idea, by showing an alignment between the tokens of the Q/A pair with the ones of the answer sentence. Notice that the Wh-word is not aligned with the answer sentence. As we will see, this is why we need the Q/A pair in the pattern, so that the Q/A structure guides the generation of the new question. To perform such alignment, we require that:

- R_1 : the content of one sentence is included into the other. Without loss of generality, consider that the content of the Q/A seed is contained in the answer sentence S;
- R_2 : all tokens in Q/A are aligned with one and only one token in S;
- R_3 : no token in S is associated with more than one token in Q/A.

We find the best alignment between the Q/A pair and the answer sentence S, align(Q/A, S), among all possible alignments, by satisfying Equation 1.

$$\widehat{align(Q/A,S)} = \underset{a \in \mathcal{A}}{\arg\max} \ score(a), \tag{1}$$

where A is the set of all possible alignments between Q/A and S that respect the previous requirements $(R_1 - R_3)$, and score(a) is the score given to alignment a. This score is given by the sum of the scores of each individual alignment, token-wise:

$$score(a) = \sum_{t^i \in T_{Q/A}, t^j \in T_S} score(align(t^i, t^j)),$$
(2)

where $align(t^i, t^j)$ is an alignment between tokens t^i and t^j , and $T_{Q/A}$ and T_S are the set of tokens in Q/A and S, respectively.

The alignment align(Q/A, S) maximizes the alignment between the tokens from Q/A and S. As virtually any token in Q/A could align with a token in S, choosing the best set of token alignments is similar to the assignment problem, in which one is aiming at optimizing an utility function over a set of assignments. So, being M a matrix of dimension $|t_{Q/A}| \times |t_S|$, each position M_{ij} contains the alignment score for $align(t^i, t^j)$.

The Hungarian algorithm [Kuhn, 1955] is a combinatorial optimization algorithm designed to solve the assignment problem. We adapted the Hungarian algorithm to our problem. The original problem tries to minimize the utility function, while we are trying to maximize the value of the overall alignment. To make for this adaptation, we convert the values to have a minimization problem instead, replacing each cell by $max - M_{ij}$, where max is the maximum value present in the whole matrix.

Notice that for both Q/A and S we only consider for alignment tokens that are not stopwords, as the exact stopwords are unlikely to appear in the a new given sentence and are, thus, irrelevant to establish a relationship between them.

3.1.3 Token Matching

The missing piece for the alignment process is how tokens themselves are aligned and scored. We designed a set of functions to this end that compare two tokens and give a score on their similarity based on the different tokens' features, from the annotation process previously mentioned. Generically, these functions are referred to as function equiv, and its outcome is used to score token alignments in $align(t^i, t^j)$. They are defined as follows:

Lexical The first one, $equiv_L$, performs a lexical comparison of the two tokens:

$$equiv_L(t^i, t^j) = \begin{cases} 1 & \text{if } t^i = t^j \\ 0.75 & \text{if } t^i \neq t^j \land lemma(t^i) = lemma(t^j) \\ 0 & \text{otherwise} \end{cases}$$
(3)

Verb sense $equiv_{VB}$ compares the sense of two tokens if they are both verbs and are related according to SemLink⁴. This resource is a mapping between PropBank [Palmer et al., 2005], VerbNet and FrameNet. If the two tokens belong to the same set in any of the resources, they are considered to match.

$$equiv_{VB}(t^{i}, t^{j}) = \begin{cases} 0.75 & \text{if } sense(t^{i}) = sense(t^{j}) \\ 0 & \text{otherwise} \end{cases}$$
(4)

For example, *make* and *build* both belong to the frame Building of FrameNet, which would make the function return 0.75 for those tokens.

Named Entity equiv_{NE} compares the tokens' content, if both tokens are NEs of the same type⁵.

$$equiv_{NE}(t^{i}, t^{j}) = \begin{cases} 1 & \text{if } t^{i} = t^{j} \\ 0.9 & includes(t^{i}, t^{j}) \\ 0 & \text{otherwise} \end{cases}$$
(5)

The function $includes(t^i, t^j)$ uses a set of rules (based on regular expressions) to determine if two tokens are referring to the same entity, or if two tokens represent the same date. For instance, both *Obama* and D01 M01 Y2014 are included in *Barack Obama* and M01 Y2014, respectively.

WordNet $equiv_{WN}$ matches two tokens if their path distance traversing WordNet synsets is below a manually defined threshold. We compute the path distance by traversing the synsets upwards until finding the least common subsumer [Resnik, 1995]. For each node up, a decrement of 0.1 is awarded, starting at 1.0.

$$equiv_{WN}(t^{i}, t^{j}) = \begin{cases} 1 & \text{if } syn(t^{i}) = syn(t^{j}) \\ x & \text{if } syn(hyp(t^{i})) \supset hyp(t^{j}) \\ x & \text{if } hyp(t^{i}) \subset syn(hyp(t^{j})) \\ 0 & \text{otherwise}, \end{cases}$$
(6)

⁴http://verbs.colorado.edu/semlink

⁵At generation time the function is replaced by $type(t^i) = type(t^j)$, as are not trying to align the same entity, but rather to find an entity of the same type.

	Alex Bell	credited	inventing	telephone
created			0.75	
telephone	••			1.0
Alex Bell	1.0	••		

Table 1: Scores obtained during the alignment process between the seed components: Q/A (column) and answer sentence (row). For clarity, only the best scores leading to the alignment are shown.

where syn(t) gives the synset of the token t, hyp(t) gives the hypernyms of t, and $x = 1 - max(n \times 0.1, m \times 0.1)$, with n and m being the number of nodes traversed in the synsets of t^i and t^j respectively. If no concrete common subsumer is found, then 0 is the result returned. For example, *feline* and *cat* have the common synset feline, one node above where *cat* belongs, thus returning 1 - 0.1 = 0.9. *Dog* and *cat* result in 1 - 0.2, as one needs to go up two nodes for both tokens to find the common synset carnivore. We do not go up to generic synsets, like artifact or item.

Word2Vec $equiv_{W2V}$ computes the cosine similarity between the vector embeddings representing the two tokens t^i and t^j :

$$equiv_{W2V}(t^i, t^j) = \cos\left(emb(t^i), emb(t^j)\right),\tag{7}$$

where emb(t) is the vector representing the word embedding for the token t. We use the Google News word2vec models available [Mikolov et al., 2013]⁶. If the token is composed by more than one word (in the case of a NE for example), their vectors are added before computing the cosine similarity. For example, *car* and *vehicle* obtain a cosine similarity of 0.78, while *car* and *New York* result in a score of 0.07.

3.1.4 Full Example

In order to illustrate the whole alignment process, consider again the seed composed of the Q/A pair *Who created the telephone?/Alexander Graham Bell*, and the answer sentence *Alexander Graham Bell is credited with inventing the telephone*. Matrix *M*, in Table 1, contains:

- as rows, the tokens (that are not stopwords) from Q/A;
- in the columns the non-stopword tokens from S.

Each cell contains the similarity score obtained by the equiv functions for that pair of tokens. In the end, the preferred alignment is the one seen in the previously shown Figure 3, chosen by the Hungarian algorithm, consisting on the cells seen in the matrix.

Finally, before creating the pattern, the predicate-arguments of S are checked for two conditions considering the alignment found. First, all tokens in $\mathcal{PA}(S)$ must belong to the alignment found, or the pattern is not created. Then, arguments can only contain tokens from either the question or the answer, but never both. These two are enforced to make sure the arguments only have information about the Q/A pair and to be possible to distinguish the answer chunk from the rest of the question in the answer sentence. If the predicate-argument respects those conditions, then a pattern is created: $\langle Q/A, \mathcal{PA}(S), align(Q/A, S) \rangle$.

Taking our running example, there are two predicate-arguments: one for *credited* and another for *inventing*. The first one contains the token *credited* itself, which is not part of the chosen alignment, so it is discarded. For the other, all tokens in the \mathcal{PA} belong to the alignment, and each argument contains tokens from either only the question or answer. Therefore, a pattern is created.

3.2 Question Generation

In this section we detail how GEN takes the previously learned patterns and applies them to new unseen sentences, generating new questions. In order to apply a pattern to a new sentence, the latter needs to be "similar" to the answer sentence originating the pattern, so that a match occurs and a question is generated. In short, a pattern contains all information necessary to transform a new sentence S' into a new question Q':

⁶https://code.google.com/archive/p/word2vec/

- 1. $\mathcal{PA}(S)$ is used to test how similar the new sentence S' and S are. If a match is found between $\mathcal{PA}(S)$ and a predicate-argument structure taken from S', $\mathcal{PA}(S')$, then S and S' are considered to be similar and the pattern can be applied to S';
- 2. If the pattern can be applied to S', then align(Q/A, S), along with Q, establishes how to transform S' into the new Q-like question Q'.

3.2.1 Predicate-Argument Matching

Let $\mathcal{P}(Q/A, S) = \langle Q/A, \mathcal{P}A(S), align(Q/A, S) \rangle$ be a pattern as previously described, and S' a new unseen sentence⁷. GEN "matches" the two sentences if there is a predicate-argument resulting from S' (from now on $\mathcal{P}A(S')$) that "matches" $\mathcal{P}A(S)$. Following the previous definition of predicate-arguments (predicate's root, set of arguments, and set of subtrees), let these be defined as follows:

$$\mathcal{PA}(S) = \langle p_S, \{A_S^1, ..., A_S^n\}, ST(A_S^1) \cup ... \cup ST(A_S^n) \rangle,$$

and

$$\mathcal{PA}(S') = \langle p_{S'}, \{A_{S'}^1, ..., A_{S'}^m\}, ST(A_{S'}^1) \cup ... \cup ST(A_{S'}^m) \rangle$$

The pattern $\mathcal{P}(Q/A, S)$ can only be applied to S' if the following conditions are verified:

 $C_{1} : equiv(p_{S}, p_{S'}) \neq 0;$ $C_{2} : \{A_{S}^{1}, ..., A_{S}^{n}\} \subseteq \{A_{S'}^{1}, ..., A_{S'}^{m}\};$ $C_{3} : \forall st_{s} \in ST(A_{S}^{i}) \exists st_{s'} \in ST(A_{S'}^{j}) : match(st_{s}, st_{s'}) \neq false.$

In other words, the predicate roots must be equivalent (Condition C_1), all arguments of $\mathcal{PA}(S)$ must be present in $\mathcal{PA}(S')$ (Condition C_2), and for each one of those arguments, the corresponding subtrees must *match* (Condition C_3). If these condition are met, then S' is transformed into a new question Q' by replacing the tokens in Q with the new tokens from S', as we will see below. Function *equiv* is the same introduced in last section for Pattern Acquisition. Function *match* captures the equivalence between two (sub)trees, so that the system decides if a pattern should be applied or not. Two (sub)trees match if they are structurally similar and their tokens match (according to the previous *equiv* function). We created several versions of the *match* function, some more flexible than others. This flexibility is not only associated with the *equiv* function, but also with the match performed over the subtrees representing parts of the sentences.

Strict Tree Matching Algorithm 1 details the matching process, where *n.c* represents the children of node *n* (a subtree or a token). It starts by comparing the roots of the two (sub)trees (Line 5). If the roots are equivalent – using the equiv function – and the number of children is the same, the algorithm is recursively applied to their children (Line 10). If the two trees are successfully matched recursively through their entire structure, an alignment between the two trees is returned, collected during its execution (Lines 8 and 15).

Subtree Matching This version is more relaxed than the previous one, as it accepts that arguments of $\mathcal{PA}(S')$ can have more elements in their subtrees when compared to the ones from S. In other words, instead of looking for a match in the subtree $ST(A_{S'}^m)$, for a given argument A^m , we look for a match in all subtrees of that subtree. For example, if a noun phrase is accompanied by an adjective, and the pattern only expects a noun phrase alone, GEN will be able to ignore the adjective and match the noun phrase subtree.

Subtree Flex Matching Here we are relaxing *match* a step further. While in the above scenario we are still looking for structurally equivalent subtrees, with the Subtree Flex Matching we are looking to find subtrees that are just "similar". To do so, we use Tregrex [Levy and Andrew, 2006] to create a flexible regular expression for tree nodes (for instance, N^* matches NN). Each subtree belonging to a pattern is transformed into a template that is used in the matching process. For instance, in the last section we created a pattern where the predicate-argument in the pattern had its argument A1 represented by two subtrees. Taking NP (DT (the)) (NN (telephone)) as an example, the following expression would be generated: $/N * \ll (/D * \$ /N *)$. This expression finds a subtree that starts with a noun (N*) that contains, as children at any level, a determinant and a noun (D* and N*, respectively). Considering again the recurring example, and a new given sentence *Vasco Da Gama discovered the sea route to India*, the chunk *the sea route* would be matched against *the telephone*.

⁷The same annotation process applied to S in the Pattern Acquisition step is applied here to new sentences S'.

Algorithm 1 Algorithm for tree matching.

1: $match(T_1, T_2)$ 2: $align \leftarrow []$ 3: $n_1 = T_1.root$ 4: $n_2 = T_2.root$ 5: if $equiv(n_1, n_2) \le 0 \lor |n_1.c| \ne |n_2.c|$ then 6: return [] 7: **else** $align \leftarrow align(n_1, n_2)$ 8: 9: end if 10: for all $i \in n_1.c$ do $a \leftarrow match(n_1^i, n_2^i)$ 11: if a = [] then 12: return [] 13: 14: else 15: $align \leftarrow a$ 16: end if 17: end for 18: return align

Argument Matching Finally, we designed a more extreme solution in which the *match* function is true for any subtree. The idea here is that, for each argument in a pattern, the system should try to create a question by replacing the whole argument with the new one, ignoring the structure of the subtrees of either the pattern or the new sentence. Using *Vasco da Gama* example, the whole argument *the sea route to India* would match *the telephone* and, thus, replace it in the original question Q.

In any case, if the argument being tested corresponds to the answer A in the pattern, GEN checks for NEs on both subtrees being matched. If they exist, they need to be of the same type, or the generation process stops. If no NE is found in either, then the generation process proceeds as normal. The idea is to make sure that the new question is appropriately targeting as answer the same kind of data, while not limiting GEN if the Named Entity Recognition (NER) fails to find a NE (or it does not exist).

3.2.2 Token Replacement for new Question

Putting all together, to generate a question, if the predicate-arguments $\mathcal{PA}(S)$ and $\mathcal{PA}(S')$ match, then the new sentence S' can be used to create a question, by following the alignment between S and Q/A. The transformation of S' into a new question Q' (of the type Q) is done with the help of the alignments *align* returned by the previous defined *match* function. Each token aligned between S' and S can then be mapped to Q by following the alignment between S and Q/A in the pattern, replacing the corresponding tokens in Q. In other words, each token $t^k \in S'$ that was aligned with a token $t^j \in S$ that is mapped to a token t^i in the original question Q will take its place in the generated question. This means, thus, that non mapped tokens in Q will remain. For example, Wh-words in questions will not be mapped to tokens in S, being kept in the final new question and providing the same type of question.

This replacement is straightforward for both Strict Tree Matching and Subtree Matching. For the other two, which are more flexible, there might not be a direct alignment between tokens in S and S' (the system can match longer chunks in the new sentence). Therefore, for these two approaches, for each argument matched in the predicate-argument, we replace all tokens from Q which are aligned to tokens in S belonging to that argument.

Finally, we make an exception for the predicate-argument verb, which is the main verb of the question Q as well. Here, we conjugate the auxiliary verb in the question in the same mode of the new matched token (from Condition 1), adjusting the main verb accordingly. This is an attempt to adjust the question formulation to the current sentence S' conjugation used. For instance, if the pattern contains a question regarding a past event but the new sentence regards something yet to happen, it makes sense that the new question does not use the past sentence.

3.2.3 Full Example

Considering again the running example and the new given sentence Vasco Da Gama discovered the sea route to India, because discovered and inventing are related ($equiv_{VB}$ function), and both have two arguments in their sentences, A0 and A1, the sentences will match. Then, what remains to be tested are the subtrees that cover both arguments of

each predicate. The tokens themselves will also match through semantic function *equiv*. For instance, *Vasco Da Gama* and *Alexander Graham Bell* are both NEs of the same type, so they are considered to match. This will result in generating different questions, depending on the tree matching strategy employed. It will not produce results using the Strict Tree Matching, as the subtrees representing each argument A1 are not structurally identical, but will generate questions for the other strategies. For instance, the question *Who discovered the sea route to India?/Vasco Da Gama* is generated with the Argument Matching strategy, by replacing the tokens in the original question with the ones from the new sentence's corresponding arguments.

3.3 Improving Generation with Expert's Feedback

The main contribution of GEN relies in using the implicit feedback of the user, as we previously stated. Often, there is the need for the user to manually curate the generated questions, not only selecting the most appropriate, but also correcting them of any mistake they might contain. As a consequence of this task, every pair constituted by a sentence plus a generated question can be used by the system, after the corrections, as a new seed. This allows the system to enlarge its pool of available patterns, increasing its generation power. Nevertheless, this might also lead to a possible problem of over-generation. If a user needs to parse dozens of questions to find a good one (whatever their evaluation criteria are), then the system's usefulness might not be that interesting. Some QG systems, such as the one described by Heilman [2011], already rank the generated questions, pushing the better ones to the top, although not taking advantage of human feedback. In this section we show how we take advantage of the experts' feedback, not only to create new seeds, but also to indirectly evaluate how well the patterns are behaving. The main idea is to use the corrections made by humans as a mean to evaluate the quality of the pattern that generated the edited question. Questions needing major fixes are probably from worse patterns, while questions not requiring much editing are likely to come from well behaved patterns. Meanwhile, all generated questions with previous patterns can be used to augment the pool of available seeds.

This section is divided into two parts: the first corresponds to the validation of the generated Q/A pairs to be used by the system in a new pattern acquisition step. The second discusses the evaluation of the patterns used by the system. This part of the work borrows ideas from previous works [Pantel and Pennacchiotti, 2006, Mendes, 2013, Shima, 2015], discussed in the Related Work (Section 2).

3.3.1 Learning New Seeds

Although the task of learning new seeds can be done with no quality control at all, it might be useful to guarantee the correctness of the generated Q/A pairs (as well as the answer sentence) before adding them to the new set of seeds to be used. Having a human rating the system's output is costly, but necessary because there is no *right* question to ask about a given text or sentence, but rather multiple questions can be valid. Therefore, the questions and answer sentence are presented to the user, who assesses them. Given this feedback, the system gets to know what questions were correctly generated and, thus, are a good source to be a new seed.

Each pair of new Q/A and answer sentence S can then be used as a new seed pair, feeding the system into a new Pattern Acquisition step. As typically the new sentences are different from the original, and the questions themselves can be edited in such a way they become different from the patterns' questions, this will lead to the creation of new patterns. These might be close to the previous patterns sometimes, but they still introduce variability to the pool of patterns, capturing this way new question formulations and enlarging the pool of available patterns.

3.3.2 Pattern Scoring

Given an expert in the loop we can take their feedback to score the patterns. Let $w(\mathcal{P})$ be a function that returns the score w_t of a pattern \mathcal{P} at moment t. This score starts at 1.0 ($w_0 = 1$) and it is adjusted along the way, in function of the generation task, considering the previous score of the pattern, w_{t-1} , a new generated question Q', and its edited version Q'' to compute a new score. This step requires two things:

- a method that evaluates the difference between the generated question, Q', and its edited version, Q'',
- a way to incorporate that into w^t .

We use lexical metrics to measure how similar both questions are. Then, to update the score, we apply the Weighted Majority Algorithm [Littlestone and Warmuth, 1994], or Exponentially Weighed Average Forecast [Cesa-Bianchi and Lugosi, 2006]. The original concept for these strategies cannot be replicated, but we adapted them to our scenario. We treat each pattern as an expert, and the generated questions as guesses from the experts. The better the guesses (that is, the more successful the generation of questions is), the better rating the expert (the pattern) will have. The

successfulness of a pattern is determined by the similarity between the questions it generates and their corrected versions:

$$successful(Q',Q'') = \begin{cases} 1 & \text{if } sim(Q',Q'') > th \\ 0 & \text{otherwise} \end{cases},$$
(8)

where th is a threshold and sim a similarity function. For sim, we considered Overlap and a normalized version of Levenshtein [1966]. The latter gives an intuitive way to evaluate the editing effort of the human annotator in correcting a question. In specific, it gives us the edit cost considering the following operations at word level: (a) adding a new word; (b) eliminating a word; (c) transforming/replacing a word. We set the same cost for the three operations. We opted to use Levenshtein's normalized version, that takes into consideration the size of the longest question (the Levenshtein value is divided by the size of the longest question), which normalizes the scores into the range [0-1].

The score of a pattern is updated at each step based on its previous score and the technique used, as described below.

Weighted Majority Algorithm This technique penalizes a pattern if it is not successful in the generated questions and rewards it otherwise:

$$w(\mathcal{P})_{(Q',Q'')} = \begin{cases} 1 & \text{if } t = 0\\ w_{t-1}(1-b)^{-1} & \text{if } successful(Q',Q'')\\ w_{t-1}(1-l) & \text{otherwise} \end{cases}$$
(9)

where l is the loss penalty for a non successful generation and b the bonus reward for a successful generation. If b is set to 0, then no bonus is awarded, becoming the score a decaying factor only.

Exponentially Weighed Average Forecast Here the score of a pattern is updated by a decaying factor relative to its successfulness, i.e., the better it performs, the less its score is penalized:

$$w(\mathcal{P})_{(Q',Q'')} = \begin{cases} 1 & \text{if } t = 0\\ w_{t-1} * e^{-l*\frac{1}{sim(Q',Q'')}} & \text{otherwise} \end{cases}$$
(10)

where l is the loss penalty and sim is the similarity function presented before.

This process is applied to each question generated by each pattern at each time.

4 Experimental Setup

In this section we describe our experimental setup, as well as the metrics used in the evaluation process.

4.1 Evaluation

To compare GEN with state of the art systems, before incorporating the implicit feedback and study its impact, we used two QG systems covering two different approaches to the problem. The first one is the work of Heilman and Smith [2009], from now on H&S, and employs a rule based approach. The second one is the work of Du et al. [2017], from now on D&A, and is a neural network system. We set up H&S to prefer Wh-questions and limit questions to 30 tokens (*-prefer-wh -max-length 30*), and retrieved the top questions with a score above 2.5. Considering D&A, we trained the network with the same configuration as the authors. The model generates a question for each input sentence, in both the sentence- and paragraph-level models. We chose the sentence-level model to keep all systems equal, and, also, to mimic the annotators who only had access to the individual sentences. To bootstrap GEN, we used 8 seeds (Table 2), as suggested by Rodrigues et al. [2018]. We also use all tree matching strategies together, reporting overall results only.

As for the evaluation process, we used a publicly available library containing different lexical and semantic metrics. The Maluuba project [Sharma et al., 2017]⁸ contains lexical metrics typically used, like BLEU, METEOR, and ROUGE, and other metrics based on word embeddings: Embedding Average Cosine Similarity (EACS), SkipThought Cosine Similarity (STCS), Vector Extrema Cosine Similarity (VECS), and Greedy Matching Score (GMS):

⁸https://github.com/Maluuba/nlg-eval

Support Sentence	Question					
Leonardo da Vinci was born on April 15, 1452.	When was Leonardo da Vinci born?					
Lee Harvey Oswald was assassinated by Jack Ruby.	Who killed Lee Harvey Oswald?					
Paris is located in France.	Where is Paris located?					
Porto is located 313 km from Lisbon.	How far is Lisbon from Porto?					
Yesterday, Bob took butter from the fridge.	Where did Bob take butter from?					
John baked cookies in the oven.	What did John bake in the oven?					
Cooking is the art, technology, science and craft of preparing food for consumption.	What is cooking?					
Science is a systematic enterprise that builds and organizes knowledge in the form of testable explanations and predictions about the universe.	What is a systematic enterprise that builds and or ganizes knowledge in the form of testable explana tions and predictions about the universe?					

- BLEU [Papineni et al., 2002] is typically used to evaluate machine translation systems and has also been used for QG, as it compares a candidate sentence with a reference of acceptable hypothesis. The BLEU score is computed by calculating a modified precision on the shared *n*-grams between the candidate and the reference. The values employed for *n* are typically between 1 and 4.
- METEOR [Banerjee and Lavie, 2005] is a metric that is supposed to correlate better with human evaluations. It aligns the candidate sentence with a reference sentence by performing token alignment. The precision and recall of those alignments are used to compute a F-score that will lead to the final score.
- ROUGE [Lin, 2004] is another lexical metric that also computes a F-score between the candidate sentence and the reference hypothesis. In the Maluuba library ROUGE_L is used, which is based on the Longest Common Subsequence between the two sentences.
- EACS computes the cosine similarity of two sentence embeddings. The sentence embedding is formed by averaging the word embeddings of each of the sentences' tokens.
- STCS also computes the cosine similarity between two sentence embeddings. However, it is based on the Skip-Thought model [Kiros et al., 2015], a recurrent network trained to predict the next and previous sentence of the input sentence, which is encoded into a sentence embedding. These embeddings showed to have good performance in semantic relatedness, and are used here as an alternative to averaging the sentence's token embeddings.
- VECS [Forgues et al., 2014] also computes the cosine similarity between two sentence embeddings, but in this case each embedding is created by taking the most extreme (maximum) value among all token embeddings, for each dimension.
- GMS is the only embedding-based score that does not use sentence embeddings. Instead, it takes each token embedding in the candidate and maximizes its similarity with a token on the reference, summing all those scores for all tokens. Then it performs the same task inverting the candidate and reference hypothesis roles, and averages both scores [Rus and Lintean, 2012].

4.2 Obtaining Feedback

In order to capture the effects of the implicit feedback over time, we simulate the iteration process of system-user interaction by batching the input source. Therefore, instead of using a single target corpus as a one-time input, we batch it in multiple smaller inputs, allowing the system to evolve over time by using feedback obtained in previous batches. For this purpose, one of the authors, playing the teacher's role, corrected the generated questions, or discarded them if no reasonable fix could be found, for each batch. Questions corrected to a different type would still be used as new seeds, but were considered as discarded for weighing purposes.

Algorithm 2 shows the pseudo-code for the iterative process. Being given an original set of seeds, patterns are created as previously described in Section 3.1 (line 5). The learning materials are divided in batches of sentences to which patterns are applied, resulting in new questions (line 8). Every generated question is presented to the user to be corrected or discarded (line 10). After being corrected by the user, each question is associated with the sentence that originated it and added to the set of seeds, allowing the creation of new patterns (line 12), and also used to score the pattern that generated it (line 14). Finally, the patterns that generated only discarded questions are removed from the pool of patterns, reducing the number of ill questions to be generated in future batches (line 16). The process repeats for all batches (line 4-18).

As each pattern leads to many questions, that might be discarded or not, it is not trivial to illustrate the end-to-end process on how new patterns are generated and the new question's scores are calculated. However, in Table 3, we

Algorithm 2 Iterative loop for online learning with GEN.

```
1: seeds \leftarrow \{(s_1, q_1), ..., (s_n, q_n)\}
 2: Batches \leftarrow \{Batch_1, ..., Batch_m\}
 3: P \leftarrow \{\}
 4: for all b \in Batches do
         P \leftarrow P \cup generatePatterns(seeds)
 5:
 6:
         seeds \leftarrow {}
 7:
         for all s \in B do // s is a single sentence in the batch b
              Q \leftarrow generateQuestions(s, P)
 8:
 9:
              for all q \in Q do
                  q' \leftarrow correctQuestion(q)
10:
                  if q' \neq null then
11:
                       seeds \leftarrow seeds \cup \{(s, q')\}
12:
                  end if
13:
                  P \leftarrow weighPattern(q, q', P)
14:
15:
              end for
16:
              P \leftarrow discardPatterns(P)
17:
         end for
18: end for
```

Table 3: Example of questions' contributions (among many others) to the evolution of pattern scores, from the first to the second iteration of one of the experimental runs.

Score	Question	Sentence	Matching	Original Pattern Q	Result
0.0	What did de Visme build?	The effective acquisition of the property took place in 1863, with the architect James Knowles beginning the work of transforming what remained of the house built by	FLEX_SUBTREE	What did Kafka write?	Question kept New pattern Leading to better score of original pat-
0.0	When was the sur- rounding gardens had?	de Visme. Over the years, the surround- ing gardens have welcomed plant species from all over the world.	FLEX_SUBTREE	When was Leonardo da Vinci born?	tern Question dis- carded No new pattern Leading to lower score of original pat- tern
2.75	What did the Por- tuguese State buy?	The estate and the Palace were bought by the Portuguese State in 1949.	FLEX_SUBTREE	What did Kafka write?	-
0.67	When was The Park Palace Monserrate been?	The Park and Palace of Mon- serrate were classified as a Property of Public Interest in 1993, and were included in the Cultural Landscape of Sintra, which has been classified by UNESCO as World Heritage since 1995.	FLEX_SUBTREE	When was Leonardo da Vinci born?	-

demonstrate a case from the first to the second iteration of one of the experimental runs. In the table we can see on the last column what happened to the generated question and how that influences the pattern's score and, thus, the score of the questions generated in the next iteration, pushing a good question to the top.

4.3 Corpora

We used MONSERRATE in these experiments [Rodrigues et al., 2021], as it is an extensive reference that allows an easier automatic validation of the results. It contains 73 source sentences to generate questions from, and over 2k questions as reference. The batches for Algorithm 2 were created by splitting the corpus in equal parts. We tried three different sizes: 7 (leading to roughly 10 batches), 10 (7 batches), and 12 (6 batches). Note that batches should neither be too large (user's experience), nor too small (many batches lead to smaller learning increments).

Table 4: Parametrization of the different variables in the weighing strategies, WMA and EWAF: function sim, its threshold th, penalties and bonus values.

	sim	th	penalty	bonus
WMA	Overlap, Lev	0.9, 0.8	0.1, 0.2	0.1, 0.3, 0.5
EWAF	Overlap, Lev	-	0.1, 0.2	-

Table 5: Overall scores obtained with automatic metrics on MONSERRATE, for H&S, D&A and GEN.

	ROUGE	METEOR	BLEU1	BLEU4	EACS	GMS	STCS	VECS
H&S	69.00	46.38	83.71	45.56 26.63	92.51	86.11	73.26	77.92
D&A	63.71	37.58	77.40		92.52	85.51	74.47	77.54
GEN SubT	60.60	30.67	95.93	28.45	86.40	80.38	60.28	74.07
GEN FlexSubT	64.66	40.63	86.91	35.25	90.10	84.14	67.09	77.96
GEN Args	65.81	46.44	81.80	40.61	92.25	85.86	71.17	80.89
GEN All	63.13	41.09	77.90	34.33	90.52	83.97	67.60	77.90

To evaluate the generated questions against the reference we use the metrics presented before, but at top N, i.e., N is a cut to the top questions in the list of all questions. In these experiments we use N = 5, N = 10 and N = 20, as if the user would be only presented those top N questions.

4.4 Pattern Scoring and Baselines

From Section 3.3, we mentioned two techniques to update the score of a given pattern: Weighed Majority Algorithm (WMA) and Exponentially Weighed Average Forecast (EWAF). Each has specific values that need to be set, like the loss penalty. In either case, they require successful function to dictate if a pattern was successful, which relies in a similarity function sim. We run different parameterizations for the weighing techniques described. Besides the different sim functions described before (Section 3.3), we also set the *penalties* and *bonus* for both. As both strategies were adapted to our problem, we empirically chose these values. For WMA we set the following weights for *penalty* and *bonus* parameters, respectively, to: 0.1, 0.2, and 0.1, 0.3, 0.5. The threshold th (Equation 8) for sim function was set to 0.9 and 0.8. For EWAF we set the *penalty* to values of 0.1 and 0.2 – the threshold th and *bonus* parameters are not applicable. Table 4 summarizes this information.

We also set two baselines. The first (original patterns) corresponds to the original patterns applied to all batches (i.e., there is no learning of patterns with new batches). Because there is no ranking of the generated questions, and to get a more accurate baseline, we average three different random orderings for this baseline. The second baseline corresponds to the algorithm of learning patterns from new seeds, but with no weighing strategy in place. Again, the generated questions in each batch are not ordered, so all the reported results correspond to the average of three different random orderings as well.

5 Results

In this section we report the results obtained by GEN, comparing first its non-learning version with two state of the art systems, and then how it improves using the strategies and setup discussed in last section.

5.1 Without Using Implicit Feedback

Being given the 73 sentences from the MONSERRATE corpus, H&S system generated 108 questions (after discarding more than 200 questions below the 2.5 score threshold), and GEN 209 questions. As D&A is limited to one question per sentence, 73 questions were generated. Table 5 shows the obtained results.

Results show GEN performs overall better than D&A, but without surpassing H&S, which has the best overall results. Some configurations of GEN surpass H&S in some metrics (highlighted), but all together GEN does not surpass H&S. We can also observe that semantic metrics are less prone to distinguish the systems as lexical ones.

, 0								
@5	ROUGE	METEOR	BLEU1	BLEU4	EACS	GMS	STCS	VECS
Original Patterns	0.74	0.62	0.83	0.48	0.94	0.84	0.76	0.82
Baseline	0.92	0.81	1.00	0.67	0.99	0.91	0.86	1.00
EWAF-Overlap-01	1.00	1.00	0.96	1.00	1.00	1.00	0.96	0.99
WMA-Lev-08-02	0.97	0.82	0.99	0.88	0.99	0.91	0.93	0.99
@10	ROUGE	METEOR	BLEU1	BLEU4	EACS	GMS	STCS	VECS
Original Patterns	0.74	0.68	0.82	0.53	0.95	0.84	0.78	0.83
Baseline	0.94	0.93	1.00	0.83	0.99	0.92	0.90	1.00
EWAF-Overlap-01	1.00	0.99	0.99	1.00	1.00	1.00	0.96	0.99
WMA-Lev-08-02	0.98	1.00	0.98	0.92	0.99	0.92	0.97	1.00
@20	ROUGE	METEOR	BLEU1	BLEU4	EACS	GMS	STCS	VECS
Original Patterns	0.76	0.75	0.81	0.65	0.96	0.85	0.85	0.85
Baseline	0.89	0.93	0.96	0.87	0.98	0.91	0.97	0.95
EWAF-Overlap-01	1.00	1.00	1.00	1.00	1.00	1.00	1.00	1.00
WMA-Lev-08-02	0.90	0.94	0.94	0.83	0.98	0.91	1.00	0.97

Table 6: Comparison of the weighing strategies against the baselines, measured by automatic metrics on MONSERRATE, at top 5, 10, and 20. Scores normalized by the best score obtained in each metric. Overall results for batches of size 10 (7 batches) – averaged on all but first batch.

5.2 Using Implicit Feedback

In this section we study how GEN benefits from incorporating implicit feedback, and use all of GEN's configurations together. The combination of all different parameters from Table 4 leads to a large number of possible combinations. After inspection of the results obtained, we concluded that some configurations tend to perform similarly, if not equally to others. Therefore, we omitted most configurations from the tables and discussion, for sake of readability, presenting the overall best results, analyzed at large, i.e., the configurations that consistently showed the best results across all runs: EWAF-Overlap-01 and WMA-Lev-08-02. The names indicate the configuration following the same order of Table 4. For instance, WMA-Lev-08-02 corresponds to using WMA as weighing strategy, with *sim* function being Levenshtein, the threshold *th* 0.8, and the *penalty* 0.2.

The results are normalized along each column by the best score obtained. We opted to present results this way so it is easier to understand to what degree strategies can improve over others. A score of 1.00 thus represents the best obtained score for that metric among all strategies, including both baselines. Because we omitted many configurations, it is possible that a 1.00 score is not shown in the tables for some metrics, but note that this is an exception, not the norm.

In the following tables, highlighted results correspond to improvements against the baseline for that strategy, but not necessarily the best result attained overall (which will always be 1.00). Italicized values correspond to results worse than the baseline. Finally, non-highlighted results are better than the baseline, but not the best results for that strategy. For instance, in Table 6, the fourth row corresponds to the results obtained using configuration WMA-Lev-08-02 for top 5 questions, and it surpasses the baseline for all metrics except BLEU1 and VECS (in italic), although it does not surpass EWAF-Overlap-01 in any metric, being the best of all WMA configurations (not shown) on METEOR and STCS, reason why those results are highlighted in that row.

The first iteration was run for batches of size 10 (7 batches). Table 6 shows the results for the top N questions ranked, with N equal to 5, 10, and 20, and for the two configurations selected, averaging the results obtained in all but the first batch, as the learning phase only starts after acquiring data from the first batch.

Analyzing the results per strategy for all cuts of N, the first thing to note is that the baseline improves over the original patterns (from 17% up for lexical measures), which means that learning new seeds alone already improves the original GEN. When considering the weighing strategies, results were improved even more, with EWAF-Overlap-01 being the more consistent strategy, improving in different proportions depending on the metric, N, and baselines considered.

@5	ROUGE	METEOR	BLEU1	BLEU4	EACS	GMS	STCS	VECS
Original Patterns	0.85	0.73	0.85	0.52	0.95	0.93	0.87	0.85
Baseline	0.95	0.91	1.00	0.68	1.00	1.00	0.97	0.99
EWAF-Overlap-01	1.00	1.00	1.00	1.00	1.00	1.00	0.98	1.00
WMA-Lev-08-02	0.95	0.97	0.97	0.92	0.99	0.98	1.00	0.96
@10	ROUGE	METEOR	BLEU1	BLEU4	EACS	GMS	STCS	VECS
Original Patterns	0.99	0.87	0.89	1.00	0.97	0.97	0.89	0.91
Baseline	0.91	0.88	0.95	0.71	0.98	0.98	0.95	0.97
EWAF-Overlap-01	1.00	1.00	1.00	0.94	1.00	1.00	0.98	1.00
WMA-Lev-08-02	0.98	0.96	0.99	0.88	1.00	1.00	0.98	0.97
@20	ROUGE	METEOR	BLEU1	BLEU4	EACS	GMS	STCS	VECS
Original Patterns	0.91	0.85	0.86	0.88	0.94	0.91	0.85	0.87
Baseline	0.93	0.92	0.95	0.82	0.99	0.98	0.97	0.97
EWAF-Overlap-01	1.00	1.00	1.00	1.00	1.00	1.00	0.99	1.00
WMA-Lev-08-02	0.99	0.98	0.98	0.91	1.00	1.00	1.00	1.00

Table 7: Comparison of the weighing strategies against the baselines, measured by automatic metrics on MONSERRATE, at top 5, 10, and 20. Scores normalized by the best score obtained in each metric. Overall results for batches of size 7 (10 batches) – averaged on all but first batch.

Table 7 shows the same evaluation procedure for the top 5, 10 and top 20 ranked questions for the same experiment with batches of size 7 (10 batches). For N = 5 results for WMA show few gains compared to the baselines, while the EWAF configuration still surpasses them. For greater values of N, the pattern witnessed in the previous experiment (7 batches) occurs as well: EWAF strategy shows the best improvements, but WMA also shows improvements across all metrics.

Finally, we did the same experiment for larger batches of 12 sentences each, leading to 6 batches. Table 8 shows the results obtained with the two configurations. The trend previously seen also applies here, with the most improvements being witnessed at top 5 and top 10 across all metrics, specially for EWAF configurations. For top 20, improvements are less pronounced, while the baseline still improves over the original patterns.

To summarize, we can see that our approach is successful in two ends. First, learning new patterns leads to improvements compared to using the original patterns, even if not using the implicit feedback of the user to weigh the patterns. Then, by using the implicit feedback to the full extent, we are able to score the patterns to improve the results obtained even further, by ranking the generated questions. However, considering the obtained results, although probable, we cannot claim that questions needing major fixes result from worse patterns, while questions not requiring much editing come from well behaved patterns.

The results obtained improved across all metrics for different cuts of N (5, 10, 20), for the configurations shown. Even with semantic metrics, which are not as discriminative, the strategy showed some improvements. In addition, both ROUGE and METEOR show gains when compared to the two baselines, although at different extents, indicating the effectiveness of this approach.

BLEU, on the other hand, is the metric with more erratic behavior – mostly BLEU1 but also applies to BLEU4. It shows less improvements overall for the weighing strategies when compared to both baselines, sometimes even scoring below the baseline. This could be explained by the nature of the BLEU metric, as it uses the whole reference instead of each of the hypotheses in it alone. For example, the question *What designs the palace?*, generated from *The palace was designed by the architects Thomas James Knowles (father and son) and built in 1858, having been commissioned by Sir Francis Cook, Viscount of Monserrate obtains a high score of 0.75, when the reference is composed of: 1) Who designed the palace? 2) When was the palace built? 3) Who commissioned the construction of the palace? 4) What was Sir Francis Cook noble tittle?*. This means that the baseline is not punished for having ill-formulated questions on the top as much as it should when using BLEU as a metric, contributing to the contradictory results.

,								
@5	ROUGE	METEOR	BLEU1	BLEU4	EACS	GMS	STCS	VECS
Original Patterns	0.84	0.79	0.90	0.66	0.94	0.91	0.80	0.90
Baseline	0.93	0.89	0.93	0.88	0.97	0.95	0.90	0.94
EWAF-Overlap-01	1.00	1.00	0.94	1.00	0.97	0.95	1.00	0.99
WMA-Lev-08-02	0.96	0.90	0.91	0.85	0.96	0.94	0.98	0.96
@10	ROUGE	METEOR	BLEU1	BLEU4	EACS	GMS	STCS	VECS
Original Patterns	0.90	0.86	0.94	0.75	0.96	0.94	0.87	0.92
Baseline	0.94	0.92	0.97	0.81	0.98	0.97	0.95	0.98
EWAF-Overlap-01	0.99	1.00	0.95	1.00	0.98	0.97	1.00	1.00
WMA-Lev-08-02	1.00	0.99	0.95	0.95	0.98	0.98	1.00	1.00
@20	ROUGE	METEOR	BLEU1	BLEU4	EACS	GMS	STCS	VECS
Original Patterns	0.88	0.81	0.90	0.74	0.98	0.94	0.88	0.89
Baseline	0.97	0.93	1.00	0.87	0.99	0.99	1.00	0.98
EWAF-Overlap-01	1.00	0.99	0.98	0.97	1.00	1.00	0.97	1.00
WMA-Lev-08-02	1.00	0.99	0.98	0.97	1.00	1.00	0.97	1.00

Table 8: Comparison of the weighing strategies against the baselines, measured by automatic metrics on MONSERRATE, at top 5, 10, and 20. Scores normalized by the best score obtained in each metric. Overall results for batches of size 12 (6 batches) – averaged on all but first batch.

Table 9: Comparison of results obtained with automatic metrics on MONSERRATE, for H&S, D&A, GEN All, and the batched runs.

	ROUGE	METEOR	BLEU1	BLEU4	EACS	GMS	STCS	VECS
H&S	69.00	46.38	83.71	45.56	92.51	86.11	73.26	77.92
D&A	63.71	37.58	77.40	26.63	92.52	85.51	74.47	77.54
GEN All	63.13	41.09	77.90	34.33	90.52	83.97	67.60	77.90
@5 size 7	65.92	45.20	78.95	44.16	90.01	84.10	72.92	79.82
@10 size 7	63.79	42.04	78.83	34.67	90.23	83.76	72.00	79.21
@20 size 7	61.74	38.91	79.32	31.05	89.96	83.92	69.74	78.28
@5 size 10	65.93	47.97	77.04	47.18	91.28	91.28	75.04	79.56
@10 size 10	66.16	44.14	80.26	40.07	91.28	91.28	72.49	79.79
@20 size 10	66.81	42.47	82.32	35.43	91.60	91.60	70.11	80.67
@5 size 12	61.12	41.53	74.22	33.16	89.86	81.88	75.94	77.42
@10 size 12	58.06	38.26	72.69	32.61	88.98	81.57	69.96	75.77
@20 size 12	57.26	38.34	73.02	28.76	89.42	82.67	65.52	76.51

To finalize, Table 9 compiles the results obtained by GEN All and one of the best parameterizations used in the batches (EWAF-Overlap-01). Note that the batch results: 1. only consider the top N questions; 2. are an average of all batches.

6 Evolution over Batches

As seen before, results show gains in all metrics against the baselines, although to different extents, proving that the technique is effective, even for different batching sizes. However, we must note that there is a clear trade-off between the batches' sizes: if they are too small, there is not enough data to learn new patterns and update the weights; if they are too large, there is more data to learn the weights, but less time to see the impact of that training.

The results presented in the previous section respect to the average results across all but the first batch, but do not show how GEN performs along time. Tables 10 to 12 show the number of patterns and questions per batch for the different runs, along with the number of questions discarded by the expert, and the average normalized Levenshtein distance

Table 10: Number of patterns and questions per batch, along with the number of questions discarded by the expert, and
the average question editing, for batches of size 12 (6 batches), on MONSERRATE.

1	2	3	4	5	6
11	24	33	39	47	42
-	16	10	11	17	8
132	176	266	267	191	503
52	41	54	72	77	111
23	74	55	71	26	31
17.42	42.05	20.68	26.59	13.61	6.16
0.36	0.40	0.40	0.45	0.43	0.44
	132 52 23 17.42	11 24 - 16 132 176 52 41 23 74 17.42 42.05	$\begin{array}{c ccccccccccccccccccccccccccccccccccc$	11 24 33 39 - 16 10 11 132 176 266 267 52 41 54 72 23 74 55 71 17.42 42.05 20.68 26.59	$\begin{array}{c ccccccccccccccccccccccccccccccccccc$

Table 11: Number of patterns and questions per batch, along with the number of questions discarded by the expert, and the average question editing, for batches of size 10 (7 batches), on MONSERRATE.

Size 10	1	2	3	4	5	6	7
Patterns	11	24	22	28	30	36	33
New	-	16	6	9	6	13	7
Questions	121	175	67	215	155	108	379
Unique	50	35	25	54	56	52	95
Discarded	23	74	1	56	27	11	28
%	19.01	42.29	1.49	26.05	17.42	10.19	7.39
Edit Avg	0.35	0.45	0.42	0.37	0.43	0.45	0.44

Table 12: Number of patterns and questions per batch, along with the number of questions discarded by the expert, and the average question editing, for batches of size 7 (10 batches), on MONSERRATE.

1	0,		```							
Size 7	1	2	3	4	5	6	7	8	9	10
Patterns	11	26	21	20	28	31	30	32	32	43
New	-	26	3	1	8	6	2	6	-	16
Questions	210	237	37	46	213	85	120	0	236	369
Unique	50	42	10	14	51	24	37	-	70	90
Discarded	36	108	3	1	62	24	34	-	7	27
%	17.14	45.57	8.11	2.17	29.11	28.24	28.33	-	2.97	7.32
Edit Avg	0.36	0.40	0.36	0.37	0.36	0.44	0.43	-	0.48	0.40

between the generated questions and their corrections. When looking at Table 12, concerning 10 batches of size 7, we can see that the sentences in the batches influence the number of questions generated: it appears that some sentences are better sources of questions than others, which will lead to different outcomes, including not generating any questions or less than 20 questions (highlighted), which means top 20 results are meaningless for those batches.

Nevertheless, results point to a overall increase of patterns and generated questions, with the number of questions discarded increasing at first but then diminishing with time. The edit cost, measured by normalized Levenshtein, seems to be more or less constant across all batches but the first, with tendency to increase over time.

Given that each batch seems to lead to different performances based on its content, it is also interesting to analyze their results individually, instead of looking at the overall average score. As noted before, with semantic metrics it is hard to understand how much the performance changes, so we look at the lexical metrics only (ROUGE, METEOR, BLEU1, BLEU4).

In Figures 4 to 6 it is shown the evolution for EWAF-Overlap-01 and WMA-Lev-08-02 for all 3 runs – batches of size 10, 7, and 12 (7, 10 and 6 batches, respectively). The figures presented depict the difference in score between the baseline scores and the ones obtained with the given strategy, for each of the batches individually, that is, the graph is not a cumulative evolution of the scores. The figures are sequentially in pairs; for instance, for batches of size 10, Figure 4 shows the evolution for EWAF-Overlap-01 and WMA-Lev-08-02 at top and bottom, respectively, for top N 5, 10, and 20, from left to right.

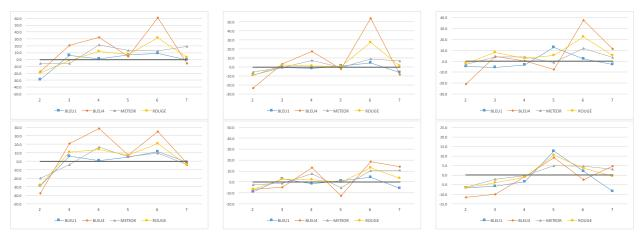


Figure 4: Difference between the baseline score and the score obtained by EWAF-Overlap-01 (top) and WMA-Lev-08-02 (bottom), over all but the first batch. Analysis for batches of size 10 (7 batches), at top 5 (left), 10 (middle), and 20 (right).

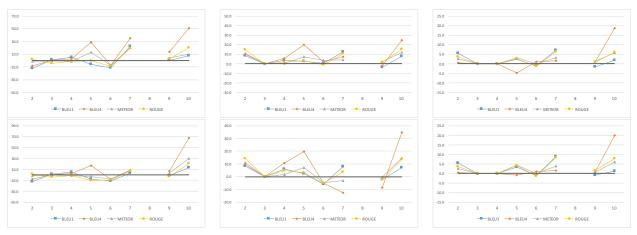


Figure 5: Difference between the baseline score and the score obtained by EWAF-Overlap-01 (top) and WMA-Lev-08-02 (bottom), over all but the first batch. Analysis for batches of size 7 (10 batches), at top 5 (left), 10 (middle), and 20 (right).

In all cases we can see batches that surpass the baseline and others that do not. However, we can see that the gains surpass the losses, seen by how often and by how much the lines stand over the zero axis.

We take a closer look at Figure 5, which depicts the evolution for batches of size 7 (10 batches). We can see, at top 20, that almost no loss is happening (almost all points are positive, i.e., they are above the axis). In one hand, because the batches generate less questions (sometimes close or even less than 20), there is less room to lose points to the baseline. On the other hand, that room still exists and it is being avoided, that is, the system is able to consistently improve the ordering of the questions without committing mistakes. However, this does not happen for smaller values of N. For instance, top 5 shows more losses except for a few batches.

We believe larger batches have greater impact on the performance of these strategies. The sweet spot might not be easy to find but, if the corpus is large (MONSERRATE is large on the reference side, but not in number of sentences), batches of 10 sentences should be good enough to make a difference. Additionally, the contents of the batches can impact the perceived performance of these strategies but, in the end, the gains outweigh the losses, as seen by the overall scores. Therefore, one cannot make conclusions based on a single iteration but should, rather, look to apply these strategies on the long term. In sum, we found out that the batching experiment had a few more variables that make it hard to evaluate our hypothesis, but results still point towards the scores of the patterns being positively impactful, which means our hypothesis holds: patterns with better scores are, by definition, better behaved, and those are used to rank better questions to the top.

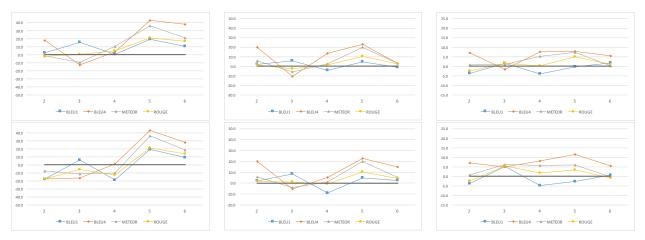


Figure 6: Difference between the baseline score and the score obtained by EWAF-Overlap-01 (top) and WMA-Lev-08-02 (bottom), over all but the first batch. Analysis for batches of size 12 (6 batches), at top 5 (left), 10 (middle), and 20 (right).

Table 13: Number of patterns and questions per batch, along with the number of questions discarded by the expert, and the average question editing, for batches of size 10 (7 batches), on MONSERRATE (shuffled order).

Size 10 (v2)	1	2	3	4	5	6	7
Patterns	11	23	31	35	38	53	41
New	-	13	12	9	9	20	7
Questions	51	130	268	290	432	123	519
Unique	32	52	98	87	111	26	115
Discarded	4	25	74	25	50	41	84
%	7.84	19.23	27.61	8.62	11.57	33.33	16.18
Edit Avg	0.40	0.42	0.46	0.37	0.44	0.49	0.42

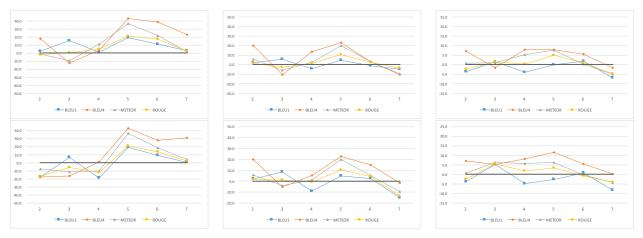


Figure 7: Difference between the baseline score and the score obtained by EWAF-Overlap-01 (top) and WMA-Lev-08-02 (bottom), over all batches but the first. Analysis for 7 batches (shuffled), at top 5 (left), 10 (middle), and 20 (right).

7 Ordering of Input

The experiments presented split the corpus in the same order, which may introduce bias into the equation. It is feasible that a lucky ordering of inputs lead to learning better weights, showing an apparent improvement. In this section we repeat the experiment for batches created from a shuffled version of the corpus. We chose 7 new batches of 10 sentences each for this second version of the experiment.

	υ							
@5	ROUGE	METEOR	BLEU1	BLEU4	EACS	GMS	STCS	VECS
Original Patterns	0.91	0.87	0.91	0.61	1.00	0.98	0.89	0.95
Baseline	0.89	0.79	0.90	0.65	0.99	0.98	0.92	0.94
EWAF-Overlap-01	1.00	1.00	1.00	1.00	1.00	1.00	0.97	1.00
WMA-Lev-08-02	0.89	0.90	0.90	0.86	0.99	0.97	0.95	0.97
@10	ROUGE	METEOR	BLEU1	BLEU4	EACS	GMS	STCS	VECS
Original Patterns	0.96	0.94	0.99	0.79	0.99	0.98	0.89	0.96
Baseline	0.94	0.90	0.97	0.77	0.99	0.99	0.92	0.96
EWAF-Overlap-01	0.97	0.96	0.97	0.91	0.99	0.99	0.97	0.99
WMA-Lev-08-02	0.95	0.97	0.95	0.98	0.99	0.99	0.99	0.99
@20	ROUGE	METEOR	BLEU1	BLEU4	EACS	GMS	STCS	VECS
Original Patterns	1.00	0.97	1.00	0.89	0.99	0.98	0.93	0.97
Baseline	0.97	0.94	0.96	0.83	0.99	0.99	0.96	0.98
EWAF-Overlap-01	0.97	0.98	0.94	0.94	0.99	0.99	0.99	0.99
WMA-Lev-08-02	0.98	0.99	0.93	1.00	1.00	1.00	1.00	1.00

Table 14: Comparison of the weighing strategies against the baselines, measured by automatic metrics on MONSERRATE (shuffled order), at top 5, 10, and 20. Scores normalized by the best score obtained in each metric. Overall results for batches of size 10 (7 batches) – averaged on all but first batch.

Results are presented in Table 14. Although with different gains, we can see that there are gains for all metrics for the same strategies and configurations, for all values of N (with less effectiveness on top 20).

The evolution of the learning process, however, is completely different, as seen in Table 13 and Figure 7. Comparing both runs of 7 batches we can see that the trend is completely different, which means that the performance of the system also depends on the content seen. As suggested before, the ordering impacts the content of the batches and, directly, their outcomes. Thus, these differences are expected. However, in the end, the average results improve when compared to the baselines. Therefore, it is hard to reach a conclusion on how the system evolves over time, and if later batches perform better, as they depend on the previous ones, but we can at least say that the overall performance is improved with these strategies, independently of the ordering.

8 Learning New Seeds on SQuAD

SQuAD Rajpurkar et al. [2016] is a widely used corpus, mainly in QA and QG settings. SQuAD is a large corpus, but as a reference it has a few limitations (only a single reference hypothesis associated to each sentence, for instance), reason why we performed the whole experiment in this work using MONSERRATE, as it becomes easier to use automatic metrics to perform the evaluation. However, to understand how GEN would perform in a different corpus, we decided to repeat the experiment on SQuAD.

Due to the high cost of correcting questions, this time we executed a single attempt using bathes of size 10, showing the results to the two best weighing techniques also resported in the previous sections (EWAF-Overlap-01 and WMA-Lev-08-02). The whole process is identical to the one presented in Section 4. Because SQuAD is a larger corpus, it will lead to many batches of size 10. On MONSERRATE it is possible to do 7 batches, so here we extended to 10 batches in order to explore what happens when more batches are possible. Note that using automatic metrics with SQuAD is suboptimal, because having only one question hypothesis in the reference punishes not generating a similar question to the one expected.

Table 15 shows the results obtained for both weighing strategies (EWAF-Overlap-01 and WMA-Lev-08-02), using the same thresholds for N - top 5, 10, and 20. Table 16 contains the statistics on the evolution of the batches regarding the number of patterns, questions generated and discarded, and the average edit cost measured by normalized Levenshtein. Figure 8 depicts the gains obtained by each of the strategies against the baseline, for each batch but the first.

Table 15: Comparison of the weighing strategies against the baseline, measured by automatic metrics on SQuAD, at top
5, 10, and 20. Scores normalized by the best score obtained in each metric. Overall results for batches of size 10 (10
batches) – averaged on all but first batch.

@5	ROUGE	METEOR	BLEU1	BLEU4	EACS	GMS	STCS	VECS
Baseline	0.87	0.81	0.86	0.26	0.99	0.97	0.88	1.00
EWAF-Overlap-01 WMA-Lev-08-02	0.80 1.00	0.79 1.00	0.82 1.00	0.41 1.00	0.98 1.00	0.95 1.00	0.87 1.00	1.00 0.97
@10	ROUGE	METEOR	BLEU1	BLEU4	EACS	GMS	STCS	VECS
Baseline	0.97	0.87	0.93	0.66	0.98	1.00	0.91	0.94
EWAF-Overlap-01 WMA-Lev-08-02	1.00 0.98	1.00 0.95	1.00 0.95	1.00 0.89	1.00 0.99	1.00 1.00	0.99 1.00	1.00 1.00
@20	ROUGE	METEOR	BLEU1	BLEU4	EACS	GMS	STCS	VECS
Baseline	0.97	0.87	0.91	0.67	0.99	1.00	0.94	0.96
EWAF-Overlap-01 WMA-Lev-08-02	1.00 0.99	1.00 0.92	1.00 0.95	1.00 0.66	1.00 1.00	1.00 1.00	1.00 1.00	1.00 0.99

Table 16: Number of patterns and questions per batch, along with the number of questions discarded by the expert, and the average question editing, for batches of size 10 (10 batches), on SQuAD.

Size 7	1	2	3	4	5	6	7	8	9	10
Patterns	11	21	38	44	66	81	108	116	121	126
Questions	41	142	125	267	394	435	541	265	457	411
Unique	25	82	40	108	107	103	144	49	95	92
Discarded	6	27	10	33	63	40	204	45	51	101
%	14.63	19.01	8.00	12.36	15.99	9.20	37.71	16.98	11.16	24.57
Edit Avg.	0.43	0.49	0.40	0.39	0.39	0.37	0.36	0.47	0.42	0.49

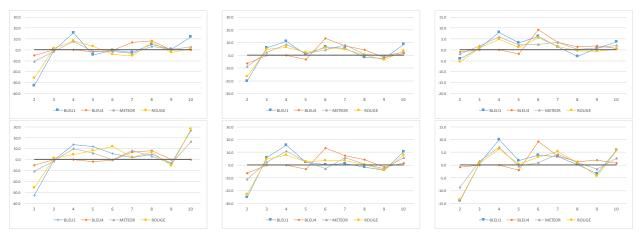


Figure 8: Difference between the baseline score and the score obtained by EWAF-Overlap-01 (top) and WMA-Lev-08-02 (bottom), over all batches but the first. Analysis for 10 batches of size 10 on SQuAD, at top 5 (left), 10 (middle), and 20 (right).

Results show a similar trend to the previous experiment (with exception for EWAF-

Overlap-01 at top 5), both in overall results and per batch, with gains in most batches that overcome those with losses, corroborating the finds in last sections.

9 Conclusions and Future Work

In this work we studied the concept of using implicit feedback as means to improve a QG system. To accomplish that, we proposed GEN, a pattern-based QG system that automatically learns patterns from seeds composed of Q/A pairs and a sentence where the answer can be found. GEN uses a flexible pattern matching strategy based on lexical, syntactic, and semantic cues to create new questions from unseen sentences. Being able to automatically learn patterns from seeds is the reason why it is possible to incorporate feedback that comes directly from the user into the system. Users typically have to correct the generated questions to be used in their application, and this effort is usually wasted. These corrections can be useful, and are used in this work in two ways: first, they are used as trustful sources of new seeds to learn new patterns from; secondly, the correction of the questions themselves are used as a function of how well the generation process performed. This, indirectly, establishes how good the pattern that generated a given question is, and that is used to score the pattern and, therefore, future questions coming from that same pattern.

We studied how GEN evolved over time, by batching MONSERRATE corpus and evaluating the performance of the system as new patterns were learned and past ones were weighed. Results with automatic metrics showed that GEN was able to obtain higher overall scores across all metrics, in different parameterizations for the weighing strategies applied, when compared with the two baselines set: original patterns with no learning, and learning new patterns but not scoring them. The success of this approach was also visible when using SQuAD, although to a different extent due to the nature of that corpus.

We also established that, although overall scores were higher, results for single batches may vary. We showed that sequencing can influence the results obtained on a given batch, and, for that reason, we cannot claim that there is a unique best way to apply these weighing strategies. Rather, results point to overall gains in the long term, independently of the size of the batches and corpora used, with improvements going up from 10%, depending on the metric and strategy used. Moreover, results suggest that batches of at least size 10 are large enough to use these strategies successfully.

As for future work, we would like to extend the impact of the user feedback, by having more fine grained scores and how those are incorporated. For instance, the type of matching used could result in different rewards/penalties, and those could also change throughout time instead of being predefined from start.

Human evaluation could also be conducted to better support our claims. However, we should note that the focus of this work was to evaluate the gains obtained by using the implicit feedback and how that translates on the performance of the system against itself. In addition, MONSERRATE gives more reliability to using automatic metrics in the evaluation procedure, and, thus, more confidence on the results obtained.

Finally, a similar study conducted on another domain could provide a better analysis on the batching schema to be employed.

Aknowledgements

Hugo Rodrigues was supported by the Carnegie Mellon-Portugal program (SFRH/BD/51916/ 2012). This work was also supported by national funds through Fundação para a Ciência e Tecnologia (FCT) with reference UIDB/50021/2020, and by FEDER, Programa Operacional Regional de Lisboa, Agência Nacional de Inovação (ANI), and CMU Portugal, under the project Ref. 045909 (MAIA).

References

- Husam Ali, Yllias Chali, and Sadid A. Hasan. Automation of question generation from sentences. In *Proceedings of QG2010: The Third Workshop on Question Generation*, June 2010.
- Collin F. Baker, Charles J. Fillmore, and Beau Cronin. The structure of the FrameNet database. *International Journal of Lexicography*, 16(3):281–296, 2003.
- Satanjeev Banerjee and Alon Lavie. METEOR: An automatic metric for MT evaluation with improved correlation with human judgments. In *Proceedings of the ACL Workshop on Intrinsic and Extrinsic Evaluation Measures for Machine Translation and/or Summarization*, pages 65–72, Ann Arbor, Michigan, June 2005. Association for Computational Linguistics.
- Petr Baudiš and Jan Šedivý. Modeling of the question answering task in the yodaqa system. In Josanne Mothe, Jacques Savoy, Jaap Kamps, Karen Pinel-Sauvagnat, Gareth Jones, Eric San Juan, Linda Capellato, and Nicola Ferro, editors, *Experimental IR Meets Multilinguality, Multimodality, and Interaction*, pages 222–228, Cham, 2015. Springer International Publishing. ISBN 978-3-319-24027-5.

- Matthew Bilotti, Paul Ogilvie, Jamie Callan, and Eric Nyberg. Structured retrieval for question answering. In *Proceedings of the 30th Annual International ACM SIGIR Conference on Research and Development in Information Retrieval*, SIGIR '07, pages 351–358, New York, NY, USA, 07 2007. Association for Computing Machinery.
- Nicolo Cesa-Bianchi and Gabor Lugosi. *Prediction, Learning, and Games*. Cambridge University Press, USA, 2006. ISBN 0521841089.
- Ying-Hong Chan and Yao-Chung Fan. BERT for question generation. In Proceedings of the 12th International Conference on Natural Language Generation, pages 173–177, Tokyo, Japan, October–November 2019. Association for Computational Linguistics. doi: 10.18653/v1/W19-8624. URL https://aclanthology.org/W19-8624.
- Kyunghyun Cho, Bart van Merrienboer, Caglar Gulcehre, Dzmitry Bahdanau, Fethi Bougares, Holger Schwenk, and Yoshua Bengio. Learning phrase representations using rnn encoder-decoder for statistical machine translation, 2014.
- Ronan Collobert, Jason Weston, Léon Bottou, Michael Karlen, Koray Kavukcuoglu, and Pavel Kuksa. Natural language processing (almost) from scratch. J. Mach. Learn. Res., 12:2493–2537, November 2011.
- Sérgio Curto, Ana Cristina Mendes, and Luísa Coheur. Exploring linguistically-rich patterns for question generation. In Proceedings of the UCNLG+Eval: Language Generation and Evaluation Workshop, UCNLG+EVAL '11, pages 33–38, Stroudsburg, PA, USA, 2011. Association for Computational Linguistics.
- Sérgio Curto, Ana Cristina Mendes, and Luísa Coheur. Question generation based on lexico-syntactic patterns learned from the web. *Dialogue & Discourse*, 3(2):147–175, March 2012.
- Marie-Catherine de Marneffe, Bill MacCartney, and Christopher D. Manning. Generating typed dependency parses from phrase structure parses. In *Proceedings of the International Conference on Language, Resources and Evaluation* (*LREC*), pages 449–454, 2006.
- Jacob Devlin, Ming-Wei Chang, Kenton Lee, and Kristina Toutanova. Bert: Pre-training of deep bidirectional transformers for language understanding, 2018.
- Chenhe Dong, Yinghui Li, Haifan Gong, Miaoxin Chen, Junxin Li, Ying Shen, and Min Yang. A survey of natural language generation. *ACM Comput. Surv.*, jul 2022. ISSN 0360-0300. doi: 10.1145/3554727. URL https://doi.org/10.1145/3554727. Just Accepted.
- X. Du, J. Shao, and C. Cardie. Learning to ask: Neural question generation for reading comprehension. CoRR, 2017.
- Anthony Fader, Luke Zettlemoyer, and Oren Etzioni. Open question answering over curated and extracted knowledge bases. In Proceedings of the 20th ACM SIGKDD International Conference on Knowledge Discovery and Data Mining, KDD '14, page 1156–1165, New York, NY, USA, 2014. Association for Computing Machinery.
- David A. Ferrucci, Eric W. Brown, Jennifer Chu-Carroll, James Fan, David Gondek, Aditya Kalyanpur, Adam Lally, J. William Murdock, Eric Nyberg, John M. Prager, Nico Schlaefer, and Christopher A. Welty. Building watson: An overview of the deepqa project. *AI Magazine*, 31(3):59–79, 2010.
- Jenny Rose Finkel, Trond Grenager, and Christopher Manning. Incorporating non-local information into information extraction systems by gibbs sampling. In *Proceedings of the 43rd Annual Meeting on Association for Computational Linguistics*, ACL '05, page 363–370, USA, 2005. Association for Computational Linguistics. doi: 10.3115/1219840. 1219885.
- Gabriel Forgues, Joelle Pineau, Jean-Marie Larchevêque, and Réal Tremblay. Bootstrapping dialog systems with word embeddings. In *Nips, modern machine learning and natural language processing workshop*, volume 2, 2014.
- Kelvin Han, Thiago Castro Ferreira, and Claire Gardent. Generating questions from wikidata triples. In *Proceedings* of the Language Resources and Evaluation Conference, pages 277–290, Marseille, France, June 2022. European Language Resources Association. URL https://aclanthology.org/2022.lrec-1.29.
- Michael Heilman. Automatic Factual Question Generation from Text. PhD thesis, School of Computer Science, Carnegie Mellon University, Pittsburgh, PA, 2011.
- Michael Heilman and Noah A. Smith. Question generation via overgenerating transformations and ranking. Technical report, School of Computer Science, Carnegie Mellon University, Pittsburgh, PA, 2009.
- Michael Heilman and Noah A. Smith. Good question! statistical ranking for question generation. In *Human Language Technologies: The 2010 Annual Conference of the North American Chapter of the Association for Computational Linguistics*, HLT '10, pages 609–617, Stroudsburg, PA, USA, 2010. Association for Computational Linguistics.

Ryuichiro Higashinaka and Hideki Isozaki. Corpus-based question answering for why-questions. In Proceedings of the Third International Joint Conference on Natural Language Processing: Volume-I, 2008.

Sepp Hochreiter and Jürgen Schmidhuber. Long short-term memory. Neural computation, 9:1735–80, 12 1997.

- Sathish Indurthi, Dinesh Raghu, Mitesh M. Khapra, and Sachindra Joshi. Generating natural language question-answer pairs from a knowledge graph using a RNN based question generation model. In *EACL*, pages 376–385. Association for Computational Linguistics, 2017.
- Saidalavi Kalady, Ajeesh Illikottil, and Rajarshi das. Natural language question generation using syntax and keywords. In *Proceedings of QG2010: The Third Workshop on Question Generation*, June 2010.
- Karin Kipper, Hoa Trang Dang, and Martha Palmer. Class-based construction of a verb lexicon. In *Proceedings of the Seventeenth National Conference on Artificial Intelligence and Twelfth Conference on Innovative Applications of Artificial Intelligence*, pages 691–696. AAAI Press, 2000.
- Ryan Kiros, Yukun Zhu, Ruslan Salakhutdinov, Richard S. Zemel, Antonio Torralba, Raquel Urtasun, and Sanja Fidler. Skip-thought vectors. *CoRR*, abs/1506.06726, 2015.
- Dan Klein and Christopher D. Manning. Fast exact inference with a factored model for natural language parsing. In *In Advances in Neural Information Processing Systems 15 (NIPS*, pages 3–10. MIT Press, 2003.
- H. W. Kuhn. The hungarian method for the assignment problem. *Naval Research Logistics Quarterly*, 2(1-2):83–97, 1955.
- Vishwajeet Kumar, Ganesh Ramakrishnan, and Yuan-Fang Li. A framework for automatic question generation from text using deep reinforcement learning. *ArXiv*, abs/1808.04961, 2018.
- Igor Labutov, Sumit Basu, and Lucy Vanderwende. Deep questions without deep understanding. In *Proceedings of ACL*, July 2015.
- V. I. Levenshtein. Binary Codes Capable of Correcting Deletions, Insertions and Reversals. *Soviet Physics Doklady*, 10: 707–710, February 1966.
- Roger Levy and Galen Andrew. Tregex and tsurgeon: tools for querying and manipulating tree data structures. In *In 5th International Conference on Language Resources and Evaluation*, 2006.
- Chin-Yew Lin. ROUGE: A package for automatic evaluation of summaries. In *Text Summarization Branches Out*, pages 74–81, Barcelona, Spain, July 2004. Association for Computational Linguistics.
- Yanxiang Ling, Fei Cai, Jun Liu, Honghui Chen, and Maarten de Rijke. Generating relevant and informative questions for open-domain conversations. ACM Transactions on Information Systems (TOIS), 2022.
- N. Littlestone and M.K. Warmuth. The weighted majority algorithm. *Information and Computation*, 108(2):212 261, 1994. ISSN 0890-5401.
- Bang Liu, Mingjun Zhao, Di Niu, Kunfeng Lai, Yancheng He, Haojie Wei, and Yu Xu. Learning to generate questions by learning what not to generate. *CoRR*, abs/1902.10418, 2019.
- Ming Liu and Jinxu Zhang. Chinese neural question generation: Augmenting knowledge into multiple neural encoders. *Applied Sciences*, 12(3), 2022. ISSN 2076-3417. doi: 10.3390/app12031032. URL https://www.mdpi.com/ 2076-3417/12/3/1032.
- Prashanth Mannem, Rashmi Prasad, and Aravind Joshi. Question generation from paragraphs at upenn: Qgstec system description. In *Proceedings of QG2010: The Third Workshop on Question Generation*, pages 84–91, 2010.
- Karen Mazidi and Rodney D. Nielsen. Leveraging multiple views of text for automatic question generation. In *Artificial Intelligence in Education 17th International Conference, AIED 2015, Madrid, Spain, June 22-26, 2015. Proceedings*, pages 257–266, 2015.
- Ana Cristina Mendes. *When the Answer comes into Question in Question-Answering*. PhD thesis, Instituto Superior Técnico, Universidade de Lisboa, Lisbon, Portugal, 2013.
- Ana Cristina Mendes, Sérgio Curto, and Luísa Coheur. Bootstrapping multiple-choice tests with the-mentor. In Alexander F. Gelbukh, editor, *Computational Linguistics and Intelligent Text Processing*, pages 451–462, Berlin, Heidelberg, 2011. Springer Berlin Heidelberg. ISBN 978-3-642-19400-9.
- Tomas Mikolov, Kai Chen, Greg Corrado, and Jeffrey Dean. Efficient estimation of word representations in vector space. *CoRR*, abs/1301.3781, 2013.
- George A. Miller. Wordnet: a lexical database for english. Commun. ACM, 38:39-41, November 1995.
- Lidiya Murakhovs'ka, Chien-Sheng Wu, Philippe Laban, Tong Niu, Wenhao Liu, and Caiming Xiong. MixQG: Neural question generation with mixed answer types. In *Findings of the Association for Computational Linguistics:* NAACL 2022, pages 1486–1497, Seattle, United States, July 2022. Association for Computational Linguistics. doi: 10.18653/v1/2022.findings-naacl.111. URL https://aclanthology.org/2022.findings-naacl.111.
- Santanu Pal, Tapabrata Mondal, Partha Pakray, Dipankar Das, and Sivaji Bandyopadhyay. Qgstec system description– juqgg: A rule based approach. *Boyer & Piwek (2010)*, pages 76–79, 2010.

- Martha Palmer, Daniel Gildea, and Paul Kingsbury. The proposition bank: An annotated corpus of semantic roles. *Comput. Linguist.*, 31(1):71–106, March 2005.
- Patrick Pantel and Marco Pennacchiotti. Espresso: Leveraging generic patterns for automatically harvesting semantic relations. In *Proceedings of the 21st International Conference on Computational Linguistics and the 44th Annual Meeting of the Association for Computational Linguistics*, ACL-44, pages 113–120, Stroudsburg, PA, USA, 2006. Association for Computational Linguistics.
- Kishore Papineni, Salim Roukos, Todd Ward, and Wei-Jing Zhu. Bleu: a method for automatic evaluation of machine translation. In *Proceedings of the 40th Annual Meeting of the Association for Computational Linguistics*, pages 311–318, Philadelphia, Pennsylvania, USA, July 2002. Association for Computational Linguistics. doi: 10.3115/1073083.1073135.
- Pranav Rajpurkar, Jian Zhang, Konstantin Lopyrev, and Percy Liang. Squad: 100, 000+ questions for machine comprehension of text. *CoRR*, abs/1606.05250, 2016.
- D. Ravichandran and Eduard Hovy. Learning surface text patterns for a question answering system. In *Proceedings of the 40th ACL conference. Philadelphia, PA.*, 2002.
- Philip Resnik. Using information content to evaluate semantic similarity in a taxonomy. In *Proceedings of the 14th International Joint Conference on Artificial Intelligence - Volume 1*, IJCAI'95, pages 448–453, San Francisco, CA, USA, 1995. Morgan Kaufmann Publishers Inc.
- Hugo Rodrigues, Luísa Coheur, and Eric Nyberg. Improving question generation with the teacher's implicit feedback. In *International Conference on Artificial Intelligence in Education*, pages 301–306. Springer, 2018.
- Hugo Rodrigues, Eric Nyberg, and Luisa Coheur. Towards the benchmarking of question generation: introducing the monserrate corpus. *Language Resources and Evaluation*, 2021. doi: 10.1007/s10579-021-09545-5.
- Vasile Rus and Mihai Lintean. A comparison of greedy and optimal assessment of natural language student input using word-to-word similarity metrics. In *Proceedings of the Seventh Workshop on Building Educational Applications* Using NLP, pages 157–162, Montréal, Canada, June 2012. Association for Computational Linguistics.
- Iulian Vlad Serban, Alberto García-Durán, Caglar Gulcehre, Sungjin Ahn, Sarath Chandar, Aaron Courville, and Yoshua Bengio. Generating factoid questions with recurrent neural networks: The 30M factoid question-answer corpus. In *Proceedings of the 54th Annual Meeting of the Association for Computational Linguistics (Volume 1: Long Papers)*, pages 588–598, Berlin, Germany, August 2016. Association for Computational Linguistics. doi: 10.18653/v1/P16-1056. URL https://aclanthology.org/P16-1056.
- Shikhar Sharma, Layla El Asri, Hannes Schulz, and Jeremie Zumer. Relevance of unsupervised metrics in task-oriented dialogue for evaluating natural language generation. *CoRR*, abs/1706.09799, 2017. URL http://arxiv.org/abs/1706.09799.
- Hideki Shima. Paraphrase Pattern Acquisition by Diversifiable Bootstrapping. PhD thesis, School of Computer Science, Carnegie Mellon University, Pittsburgh, PA, 2015.
- M. M. Soubbotin. Patterns of potential answer expressions as clues to the right answers. In *Text REtrieval Conference*, 2001.
- Sandeep Subramanian, Tong Wang, Xingdi Yuan, Saizheng Zhang, Adam Trischler, and Yoshua Bengio. Neural models for key phrase extraction and question generation. In *QA@ACL*, pages 78–88. Association for Computational Linguistics, 2018.
- Xingwu Sun, Jing Liu, Yajuan Lyu, Wei He, Yanjun Ma, and Shi Wang. Answer-focused and position-aware neural question generation. In *Proceedings of the 2018 Conference on Empirical Methods in Natural Language Processing*, pages 3930–3939, Brussels, Belgium, October-November 2018. Association for Computational Linguistics. doi: 10.18653/v1/D18-1427. URL https://aclanthology.org/D18-1427.
- M. Surdeanu, Massimiliano Ciaramita, and H. Zaragoza. Learning to rank answers to non-factoid questions from web collections. *Computational Linguistics*, 37:351–383, 2011.
- Ilya Sutskever, Oriol Vinyals, and Quoc V Le. Sequence to sequence learning with neural networks. In Z. Ghahramani, M. Welling, C. Cortes, N. D. Lawrence, and K. Q. Weinberger, editors, *Advances in Neural Information Processing Systems 27*, pages 3104–3112. Curran Associates, Inc., 2014.
- Duyu Tang, Nan Duan, Tao Qin, and Ming Zhou. Question answering and question generation as dual tasks. *CoRR*, abs/1706.02027, 2017.
- Andrea Varga and Le An Ha. Wlv: A question generation system for the qgstec 2010 task b. In *Proceedings of QG2010: The Third Workshop on Question Generation*, June 2010.

- Ashish Vaswani, Noam Shazeer, Niki Parmar, Jakob Uszkoreit, Llion Jones, Aidan N. Gomez, Lukasz Kaiser, and Illia Polosukhin. Attention is all you need, 2017.
- Paola Velardi, Stefano Faralli, and Roberto Navigli. Ontolearn reloaded: A graph-based algorithm for taxonomy induction. *Computational Linguistics*, 39(3):665–707, 2013.
- Tong Wang, Xingdi Yuan, and Adam Trischler. A joint model for question answering and question generation. *CoRR*, abs/1706.01450, 2017.
- Zichao Wang, Jakob Valdez, Debshila Basu Mallick, and Richard G. Baraniuk. Towards human-like educational question generation with large language models. In Maria Mercedes Rodrigo, Noburu Matsuda, Alexandra I. Cristea, and Vania Dimitrova, editors, *Artificial Intelligence in Education*, pages 153–166, Cham, 2022. Springer International Publishing. ISBN 978-3-031-11644-5.
- Brendan Wyse and Paul Piwek. Generating questions from openlearn study units. In AIED 2009 Workshop Proceedings Volume 1: The 2nd Workshop on Question Generation, 2009.
- Xingdi Yuan, Tong Wang, Caglar Gulcehre, Alessandro Sordoni, Philip Bachman, Saizheng Zhang, Sandeep Subramanian, and Adam Trischler. Machine comprehension by text-to-text neural question generation. In *Proceedings of the 2nd Workshop on Representation Learning for NLP*, pages 15–25, Vancouver, Canada, August 2017. Association for Computational Linguistics.
- Ruqing Zhang, Jiafeng Guo, Lu Chen, Yixing Fan, and Xueqi Cheng. A review on question generation from natural language text. ACM Trans. Inf. Syst., 40(1), sep 2021. ISSN 1046-8188. doi: 10.1145/3468889. URL https://doi.org/10.1145/3468889.
- Qingyu Zhou, Nan Yang, Furu Wei, Chuanqi Tan, Hangbo Bao, and Ming Zhou. Neural question generation from text: A preliminary study. In Xuanjing Huang, Jing Jiang, Dongyan Zhao, Yansong Feng, and Yu Hong, editors, *Natural Language Processing and Chinese Computing*, pages 662–671, Cham, 2018. Springer International Publishing.