ZACHARY GRANNAN, University of British Columbia, Canada ALEXANDER J. SUMMERS, University of British Columbia, Canada

Specifications for modular program verifiers are expressed as constraints on program states (e.g. preconditions) and relations on program states (e.g. postconditions). For programs whose domain is managing *resources* of any kind (e.g. cryptocurrencies), such state-based specifications must make explicit properties that a human would implicitly understand for free. For example, it's clear that depositing into your bank account will not change other balances, but classically this must be stated as a *frame condition*. As a result, classical specifications for resource-manipulating programs quickly become verbose and difficult to interpret, write and debug.

In this paper, we present a novel methodology that extends a modular program verifier to support *user-defined first-class resources*, allowing resource-related operations and properties to be expressed directly and eliminating the need to reify implicit knowledge in the specifications. We implement our methodology as an extension of the program verifier Prusti, and use it to verify real-world smart contracts and a key part of a blockchain application. Our evaluation demonstrates that specifications written with our methodology are more concise and substantially simpler than specifications written purely in terms of program states.

1 INTRODUCTION

The goal of program verification is to ensure that a program will always operate in accordance with a formal specification. In practice, this requires encoding the desired properties in the specification language of a program verifier that will be used to check conformance to such properties. The difference between our intuitive, human language description of desired properties and their representation in the specification language is called the *semantic gap* [Hein 2010]. The larger this gap is in practice, the more difficult it becomes to write, read, maintain, and debug specifications.

In modular program verifiers, specifications are written and checked for each function separately, with the guarantee that separately verified functions compose to a verified whole. Specification preconditions describe requirements on the program state at function call sites, and postconditions describe the corresponding guarantees about the program state at return sites; the verifier checks that, when the precondition holds, the function's body ensures the postcondition, and reasons about function calls with respect to these specifications rather than the function's implementation. For example, the specification for a function sort() that sorts a list in-place could be written as an expression relating the values of the input list both before and after the call; namely, stating that the latter should be a sorted permutation of the former. This design effectively minimises the semantic gap for properties naturally expressed as relations on program states, such as sortedness.

However, properties about programs that manipulate resources, such as money, are more challenging to specify correctly in this manner. For example, in a banking application, one might consider describing the effect of a function deposit(acct_id, amt), using a postcondition:

1 #[ensures(bank.balance(acct_id) == old(bank.balance(acct_id)) + amt)]

which specifies that after calling bank.deposit() the balance for acct_id will have increased by amt. However, this specification misses an important property: the balance of all *other* accounts in

Authors' addresses: Zachary Grannan, University of British Columbia, Vancouver, Canada; Alexander J. Summers, University of British Columbia, Vancouver, Canada.

2018. 2475-1421/2018/1-ART1 \$15.00 https://doi.org/ the bank must remain *unchanged* after the call¹. To address this, the traditional solution is to extend the specification with a *frame condition* [McCarthy and Hayes 1981]: an assertion that besides the change to balance(acct_id), everything *else* stays the same. This results in the postcondition:

```
1 #[ensures(bank.balance(acct_id) == old(bank.balance(acct_id)) + amt &&
```

```
2 forall(|a_id: AcctId| a_id != acct_id ==>
```

```
3 bank.balance(a_id) == old(bank.balance(a_id))))]
```

This specification is longer and more complicated; most of the complexity stems from describing what's *unchanged* by deposit() (this extra complexity grows rapidly for more complicated functions). But in terms of an intuitive understanding of bank deposits, this property simply does not *need* to be stated: it's obvious to humans that depositing money into one account will not change other balances. This suggests a wide semantic gap between the way we think about resources in the real-world, and what can be expressed in classical techniques for formal specification.

An elegant way to close this gap is to introduce resources into the specification language itself. Various powerful frameworks (e.g. Iris [Jung et al. 2015]) facilitate this via substructural logic (e.g. separation logic [Reynolds 2002]). However, many modern, widely-used program verifiers such as Boogie [Leino 2008], Dafny [Leino 2010], and Why3 [Bobot et al. 2011] use classical logic. Although, in general, such verifiers provide framing guarantees on a per-data-structure level (e.g. the modifies clauses in Boogie), we observe that for fine-grained changes there is still a need to define frame conditions via pointwise assertions on program state, even in state-of-the art program verifiers.

In this paper, we present a novel methodology for extending an existing specification language with custom resources and operations in a lightweight manner. Our approach allows resourcerelated properties to be expressed directly, eliminating the need to reify properties that are implicit in our intuitive understanding of resources, while building in ubiquitous properties by default, e.g. that the amount of a resource should remain constant unless explicitly created or destroyed.

In our methodology, resources used in specifications are abstractions decoupled from the program state. However, our technique allows *coupling invariants* to be defined, specifying once and for all the mapping between abstract resource notions and concrete program states. In contrast to more sophisticated methodologies (e.g. for fine-grained concurrency), our coupling invariants are not required to be reflexive or transitive, and can be desugared via a straightforward syntactic translation. Specifications per function can be written concisely and more simply using resource abstractions, and the coupling invariants automatically and implicitly entail the right proof obligations concerning changes to and constraints on concrete program states.

Our paper makes the following main contributions:

- (1) We demonstrate the typical problems that arise when writing specifications of resourcemanipulating programs in terms of program states (Sec. 2)
- (2) We present a methodology to solve these problems using first-class resources (Sec. 3)
- (3) We implement our methodology, extending the Prusti verifier (Sec. 4)
- (4) As a case study, we apply our methodology and implementation to verify a key component of a real-world Rust implementation of a cross-chain token transfer protocol (Sec. 5)
- (5) We perform a comparative evaluation of our methodology, showing that it enables shorter and simpler specifications for real-world resource-manipulating programs (Sec. 6)

```
1 type AcctId = u32;
2 trait Bank {
3 fn balance(&self, acct_id: AcctId) -> u128;
4 fn deposit(&mut self, acct_id: AcctId, amt: u128);
5 fn withdraw(&mut self, acct_id: AcctId, amt: u128);
6 }
```

Fig. 1. Rust code defining a Bank interface. Monetary values are represented as unsigned 128-bit integers, account identifiers are represented by values of type AcctId (u32).

2 MOTIVATION

To motivate our methodology, we first present the challenges that arise when writing specifications for a resource-manipulating program. Throughout this section, we consider a Rust interface for a multi-account bank that stores (dollar) balances, shown in Fig. 1. Clients interact with a Bank via the functions balance, deposit, and withdraw.

These functions take as first parameter a reference to a Bank instance. The syntax &self indicates a Rust *shared reference*, with which the balance function cannot modify the Bank, while a *mutable reference* such as the &mut self parameter of the other functions allows modifications.

Specifications for the Bank interface play two main roles: defining what it means for an *imple-mentation* of these functions to be correct (e.g. an implementation of withdraw must correctly update the correct balance internally), and defining what *client code* should consider when using this interface. For example, withdrawing more than the current balance should be forbidden, while to specify (and modularly verify) a client function such as transfer below relies on having suitable specifications for withdraw and deposit:

```
1 fn transfer<B: Bank>(bank: &mut B, from: AcctId, to: AcctId, amt: u128) {
2 bank.withdraw(from, amt); bank.deposit(to, amt);
3 }
```

Real-world programs are substantially more complex than our bank example, although we note that the Bank trait itself is derived from similar interfaces found in real-world programs (e.g. the BankKeeper trait described in our case study [Sec. 5]). Nonetheless, even for our simplified example, writing correct specifications in a classical fashion, i.e. via pointwise assertions on the domain of the balance function, can nonetheless be challenging and subtle. We now demonstrate three specific issues that we encounter when trying to specify this kind of code.

2.1 Three Issues of Specifying Resource-Manipulating Programs

A typical specification for our Bank interface would define postconditions for deposit and withdraw in terms of calls to balance. As discussed in the introduction, an intuitive (but ultimately insufficient) postcondition for deposit could be written as follows:

```
1 #[ensures(self.balance(acct_id) == old(self.balance(acct_id) + amt))]
```

2 fn deposit(&mut self, acct_id: AcctId, amt: u128)

Although a correct implementation should satisfy this postcondition, it is not sufficient for (modular) client reasoning: it specifies the change to balance(acct_id) but doesn't say anything about *other* balances (which should be unchanged). The standard solution is to extend the postcondition with a *frame condition*, specifying that the balances of all other accounts remain unchanged. The withdraw function also requires similar frame conditions. A correct such specification for deposit,

¹Strictly speaking, all other aspects of program state (e.g. objects other than bank) should also remain unchanged, however many program verifiers provide some coarse-grained mechanism to facilitate such framing.

```
#[ensures(
1
     forall(|acct_id2: AcctId| if acct_id == acct_id2 {
2
       self.balance(acct_id) == old(self.balance(acct_id)) + amt
3
4
     } else {
       self.balance(acct_id2) == old(self.balance(acct_id2))
5
     })
6
  )]
7
  fn deposit(&mut self, acct_id: AcctId, amt: u128);
8
9
10 #[requires(self.balance(acct_id) >= amt)]
  #[ensures(
11
     forall(|acct_id2: AcctId| if acct_id == acct_id2 {
12
       self.balance(acct_id) == old(self.balance(acct_id)) - amt
13
     } else {
14
       self.balance(acct_id2) == old(self.balance(acct_id2))
15
     })
16
  )]
17
  fn withdraw(&mut self, acct_id: AcctId, amt: u128);
```

Fig. 2. Specifications for the deposit and withdraw functions. Each includes an explicit frame condition; specification lines used to encode the frame condition are highlighted in red.

and the analogous specification for withdraw, are presented in Fig. 2. Adding frame conditions makes the resulting specifications more complex: much of the specification effort is concerned with precisely specifying what does *not* change. Similar frame conditions are also necessary for any function with a mutable reference to a Bank, such as transfer above, whose postcondition must specify overall what has not changed.

Deriving a frame condition for transfer is not simply a matter of, say, conjoining those for the two called functions; instead, one should rethink these specifications as describing *state updates*, mentally compose these updates, and deduce the right end-to-end specification of their composition: the appropriate postcondition of transfer is presented in Fig. 3. Note that the postcondition does not directly use the specification expressions from deposit or withdraw.

```
1 #[requires(from != to && bank.balance(from) >= amt)]
2 #[ensures(forall(|a_id: AcctId|
3 if a_id == from { bank.balance(a_id) == old(bank.balance(a_id)) - amt }
4 else if a_id == to { bank.balance(a_id) == old(bank.balance(a_id)) + amt }
5 else { bank.balance(a_id) == old(bank.balance(a_id)) }))]
6 fn transfer<B: Bank>(bank: &mut B, from: AcctId, to: AcctId, amt: u128) { ... }
```

Fig. 3. A specification for the transfer function, which makes calls to withdraw and then deposit

This demonstrates the first issue with classical specifications in this context:

Issue 1: Specifying resource operations using program states requires frame conditions

Deriving frame conditions for the composition of multiple operations requires syntactic and mental overhead. But similar composition issues can arise even without consideration of frame conditions. For example, consider the function withdraw2 in Fig. 4, which performs two withdrawal operations in sequence. When we consider how to specify the precondition of this function, based on the precondition of the withdraw function (Fig. 2), we might consider using:

Proc. ACM Program. Lang., Vol. 1, No. CONF, Article 1. Publication date: January 2018.

```
1 #[requires(bank.balance(acct_id1) >= 1 && bank.balance(acct_id2) >= 2)]
```

This precondition is not strong enough however: when acct_id1 = acct_id2, the withdraw2 function withdraws \$3 from the account. Therefore, a precise precondition needs to explicitly branch on whether the identifiers are equal. Furthermore, the analogous issue exists with the *postcondition*: the way we represent the change in program state differs depending on whether the parameters are equal. An accurate specification for the withdraw2 function is presented in Fig. 5.

```
1 fn withdraw2<B: Bank>(bank: &mut B, acct_id1: AcctId, acct_id2: AcctId) {
2 bank.withdraw(acct_id1, 1); bank.withdraw(acct_id2, 2);
3 }
```

Fig. 4. A function that performs two withdrawals in sequence. When acct_id1 and acct_id2 are the same, this function performs two operations on the same account.

```
1 #[requires(if(acct_id1 == acct_id2) { bank.balance(acct_id1) >= 3 }
    else { bank.balance(acct_id1) >= 1 && bank.balance(acct_id2) >= 2 })]
3 #[ensures(if(acct_id1 == acct_id2) {
    bank.balance(acct_id1) == old(bank.balance(acct_id1) - 3)
4
5 } else {
    bank.balance(acct_id1) == old(bank.balance(acct_id1) - 1) &&
6
    bank.balance(acct_id2) == old(bank.balance(acct_id2) - 2)
7
  } && forall(|acct_id: AcctId| (acct_id != acct_id1 && acct_id != acct_id2) ==>
8
      bank.balance(acct_id) == old(bank.balance(acct_id))
9
10 ))]
11 fn withdraw2<B: Bank>(bank: &mut B, acct_id1: AcctId, acct_id2: AcctId) { ... }
```

Fig. 5. The specifications for the withdraw2 function in Fig. 4. The conditional in the precondition is necessary to handle the possible aliasing between acct_id1 and acct_id2. The postcondition includes an analogous conditional, as well as a frame condition stating that other account balances remain unchanged.

Again, to systematically derive such a specification requires considering the *updates* described by the specifications of the called functions, mentally composing these side-effects, and mapping the resulting transformation back to a state-based specification, considering separate cases corresponding to the possible (in-)equalities between parameters as needed. The complexity of this process increases significantly as the number of operations increases. For example, the specification for a hypothetical withdraw3 function would need to branch on all equality possibilities between three parameters. This illustrates the second issue:

Issue 2: Specifications of resource operations using program states do not easily compose

The specifications for the Bank should dictate how clients are allowed to interact with it. They prevent e.g. overdrawing an account via the precondition self.balance(acct_id) >= amt on withdraw. But they do not enforce *inherent* properties of how resources should behave. Note that deposit does not have a precondition: the specifications do not restrict calls to deposit.

Fig. 6 shows an alternative (faulty) transfer implementation: it deposits more money in account to than was withdrawn from account from, effectively creating money out of nowhere. The specifications for Bank do not prevent this behaviour: the transfer function verifies. Technically,

```
1 #[requires(bank.balance(from) >= amt)]
2 fn transfer<B: Bank>(bank: &mut B, from: AcctId, to: AcctId, amt: u128) {
3 bank.withdraw(from, amt); bank.deposit(to, amt); bank.deposit(to, amt);
4 }
```

Fig. 6. A buggy transfer function that performs two deposits instead of one. It will be accepted by the verifier, despite creating money out of nowhere.

transfer is underspecified: with the complete functional specification of its intended effect on the to account, the function *would* fail to verify. But the conceptual source of the bug is clear from the code even with a weak specification: it's wrong for a resource acquired once to be spent twice. Intuitively, the money spent by deposit should come from somewhere, but this relies on an understanding of the specific resources the program works with, and of properties *all* resources should have, that is only partially explicit in the program state and its classical specifications.

Issue 3: Specifications using program states cannot easily enforce resource properties

The root cause underlying all three of these issues is that program states are not the ideal abstraction for expressing and reasoning about the behaviour of resource-manipulating programs. Intuitively, we think about such programs in terms of their operations on resources (e.g. spending money), incorporating implicit common-sense understanding of how resources work in reality: for example, resources cannot be duplicated. The key idea behind our work is to make this abstraction directly available in the specification language, reifying this informal intuition and all its benefits in a formal technique. Our technique is presented concretely in the next section, but the basic idea is to allow (possibly multiple) custom resource types to be declared for a given program. The notion of *how much* of each of these resources is currently held is made a (ghost) part of the program state (the *resource state*), and new specification features are provided that define how much resource is *transferred* in and out of function calls.

The default interpretation of these transfers is that if we don't specify that one happens, it *cannot*, allowing specifications to describe local updates without explicit frame conditions (Issue 1). Since resource transfers directly express *changes* to the resource state, they compose easily (Issue 2). Using a custom resource to represent *withdrawn* money prevents the faulty code in Fig. 6, since the attempt to spend a resource which is no-longer held can be made explicit with our first-class resources and the built-in properties that come with our resource model (Issue 3).

In the next section, we demonstrate how our methodology enables this kind of reasoning.

3 METHODOLOGY

The core idea of our approach is to enable program behaviour to be specified directly in terms of notions of resource relevant to the program. *Resources* in our methodology are conceptually a pair of a *resource type* and a *resource amount* (an integer). Resource types are organised into parameterised *resource kinds*: a named *resource constructor* with fixed arity (possibly zero) and corresponding parameter types; each instantiation of these parameters yields a distinct *resource type*. Any value that can be checked for equality and represented in the specification syntax can be used as a parameter to a resource constructor. For example, we might use a resource kind Money with a single parameter of type AcctId to represent currency known to be deposited in the corresponding bank account.

In our Prusti implementation, such a resource kind is declared as a Rust struct annotated with a #[resource_kind] tag, listing its parameter types; resource types are denoted by instantiating

the struct with appropriate (Rust) expressions. For example, we can declare a resource constructor for the amount of money belonging to a particular account as follows:

1 #[resource_kind] struct Money(AcctId);

Resources of the same type are always aggregated to the sum of their amounts, and resources of different types are incomparable. In our example, the fact that for two *different* account IDs id1 and id2, the corresponding resource types Money(id1) and Money(id2) are different encodes the property that money in different accounts should not be fungible; withdrawing money from your account should have a meaning distinct from withdrawing from someone else's!

We use the syntax resource(*rtype*, *amt*) to denote resources, where *rtype* is a resource type, and *amt* is the amount. For example, the expression resource(Money(a_id), amt) refers to an amount amt of money for the account associated with the identifier a_id.

3.1 Resource Operations

```
1 struct BankImpl { map: HashMap<AcctId, u128> };
2 impl Bank for BankImpl {
     fn balance(&self, acct_id: AcctId) -> u128 {
3
       self.map.get(acct_id).unwrap_or(0) // 0 returned if no entry in map
4
     }
5
     fn deposit(&mut self, acct_id: AcctId, amt: u128) {
6
       let bal = self.balance(acct_id); self.map.insert(acct_id, bal + amt);
7
       produce!(resource(Money(acct_id), amt));
8
9
     }
     fn withdraw(&mut self, acct_id: AcctId, amt: u128) {
10
       let bal = self.balance(acct_id); self.map.insert(acct_id, bal - amt);
11
       consume!(resource(Money(acct_id), amt));
12
13
     }
  }
14
```

Fig. 7. Rust code defining a BankImpl struct and implementation of banking operations. Account balances are stored in a HashMap mapping AcctIds to u128 values; deposits and withdrawals update the map entries. The produce! statement in deposit denotes the creation of the resource representing amt units of money for account acct_id, the consume! statement in withdraw denotes its destruction.

Conceptually, each stack frame owns a collection of resources. Our methodology defines three *resource operations*: resources can be *created* (added to a stack frame), *destroyed* (removed from a stack frame), and *transferred* (between stack frames, at call and return sites). We denote creation and destruction by produce! and consume! respectively, they would appear e.g. in an *implementation* of the Bank trait (Fig. 7). In our Bank example, using the resource type Money(acct_id) to represent deposited currency, deposits create this resource and withdrawals destroy it. Intuitively, it is only possible to destroy a resource if it is currently held: our methodology requires that the resource resource(Money(acct_id), amt) is available to destroy at the point of the consume! inside withdraw (otherwise verification will fail).

Each function call performs a transfer of resources based on the callee's specification: conceptually, the resources in a callee's precondition are transferred to it from its caller, and it returns to the caller the resources in its postcondition. The Bank trait would be specified as in Fig. 8: Bank.depositreturns an amount amt of the resource Money(acct_id) to the caller, Bank.withdraw requires the caller to provide it.

```
1 trait Bank {
2 fn balance(&self, acct_id: AcctId) -> u128;
3
4 #[ensures(resource(Money(acct_id), amt))]
5 fn deposit(&mut self, acct_id: AcctId, amt: u128);
6
7 #[requires(resource(Money(acct_id), amt))]
8 fn withdraw(&mut self, acct_id: AcctId, amt: u128);
9 }
```

Fig. 8. The specification of Bank, described in terms of the resource Money.

3.2 Resource State

Our methodology associates every stack frame with a *resource state*, tracking the resources currently held by the function invocation. This is *ghost state*; we use it as a concept for static reasoning about the program only, but it need not (and will not) actually exist at runtime. A resource state is a map from resource types to resource amounts, and resource operations are interpreted with respect to the current resource state. Creation of a resource increases the corresponding map entry, while destruction decreases it. Destruction operations entail a proof obligation: we need to prove that sufficient resource is held before it is destroyed, otherwise a verification error is raised.

Resources are transferred between stack frames at call (and return) sites. The resource state of each frame is initialised with *only* the resources transferred to it from its caller, according to the callee's precondition. Resources in the callee's postcondition are those it transfers back to its caller. Transfers also entail proof obligations: the verifier must prove that the resources transferred away are actually held. This model of resource state is suitable for modular verification: each function's initial resource state is determined purely by its precondition, independently of call site.

3.3 Resource State Expressions

The specifications presented in Fig. 8 suffice to characterise the behaviour of the program in terms of its resource operations. Reifying these resource transfers makes some important properties of the program clearer: e.g. it is impossible to overdraw an account because withdrawals require a resource representing at least part of the current balance (see Fig. 9).

```
1 fn bad<B: Bank>(bank: &mut B, acct_id: AcctId, amt: u128) {
2 bank.deposit(acct_id, amt); bank.withdraw(acct_id, amt);
3 bank.withdraw(acct_id, amt); // ERROR: insufficient permission to resource
4 }
```

Fig. 9. An example program that would not verify after annotating Bank with resource operations. The first withdraw() is permitted, because sufficient resource Money(acct_id) is made available by the preceding deposit() call. A verification error is raised because there is no resource available for the second withdraw().

However, our resource specifications so far are completely independent of the *actual* program state used to track resources. In particular, there is no specified relationship between resource operations and Bank.balance() calls. Working towards this, we introduce *resource state expressions*, which are used inside specifications to introspect on the resource state. These expressions

```
1 #[requires(resource(Money(a), 1))] // holds(Money(a)) == 1 (1)
2 #[requires(resource(Money(a), 1))] // holds(Money(a)) == 2 (2)
3 #[ensures(old(holds(Money(a))) == 2)] (3)
4 #[ensures(holds(Money(a))) == 0)] (4)
5 #[ensures(resource(Money(a), 1))] // holds(Money(a)) == 1 (5)
6 fn take2return1<B: Bank>(bank: &mut B, a:AcctId){ bank.withdraw(a, 1); }
7
8 #[requires(resource(Money(a), 3))]
9 fn client<B: Bank>(bank: &mut B, a: AcctId){ take2return1(bank, a); }
```

Fig. 10. A program demonstrating resource operations and resource state expressions in specifications. The function take2return1 requires 2 units of Money(a) from the caller and returns 1 unit.

are written holds(rtype), and (when used *outside* of function specifications e.g. as inline assertions) denote the amount of resource type rtype held in the current resource state. For example, holds(Money(acct_id)) denotes the amount of acct_id's money in the current state.

When holds is used in function specifications, we define its semantics differently, considering the fact that the caller and callee resource states may differ. In such positions, our technique interprets holds() expressions with respect to the *amount of resource transferred so far* by the corresponding pre-/post-condition; this notion has the same meaning for both caller and callee.

Fig. 10 illustrates this semantics. The first precondition #[requires(resource(Money(a), 1))] at line 1 specifies a resource to be transferred from caller to callee. As that is the only resource transferred so far, the (commented) assertion holds(Money(a)) == 1 holds at (1). The subsequent line specifies the same resource transfer again, resulting in holds(Money(a)) == 2 ((2)).

The first postcondition old(holds(Money(a))) == 2) at (3) concerns (via old) the amount of Money(a) transferred *from the caller* (this refers to the overall transfers made by the preconditions together), while the second ((4)) states that no money has been transferred by the *postconditions* up to this point. At (5), located after the postcondition transferring resource(Money(a), 1) to the caller, the commented assertion holds(Money(a)) == 1 would instead be true.


3.4 Coupling Invariants

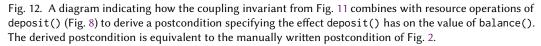
Finally, we use our resource state expressions to define connections between the resource state and the actual program state. In our methodology, users declare *coupling invariants* to define these connections. Coupling invariants are two-state expressions (using old to describe the prior state, as in a postcondition) that relate the program *and resource* states at two points in the program; these invariants are enforced at function return sites. Coupling invariants are expressed using annotations of the form $#[invariant_twostate(t)]$, where t is an expression that can include specification constructs such as holds() and old() expressions. Although declared once per type, a coupling invariant t is interpreted as an additional, implicit postcondition on *every* function taking a mutable reference to this type as a parameter; effectively, it is equivalent to adding the postcondition #[ensures(t)] to all such functions (this happens implicitly).

The expressive power of coupling invariants stems from their ability to refer to the *change* in resource state that occurs within a function (i.e., the difference between the resources it produces and those it consumes), and relate it to a corresponding change in program state. While coupling invariants only consider the function's local resource state, with program state notionally representing the global amount of resources, we observe that the *change* in the amount of a resource is

```
1 #[invariant_twostate(forall(|a_id: AcctId|
2 holds(Money(a_id)) - old(holds(Money(a_id))) ==
3 self.balance(a_id) - old(self.balance(a_id))))]
```

Fig. 11. A coupling invariant for the Bank struct, which is enforced between the beginning (via old) and end of each function involving a mutable reference to a Bank.





the same regardless of whether we consider all of the resources in a program, or just those available locally. Exploiting this property, coupling invariants enable assertions on program states to be derived from (the aggregate of) a function's resource operations.

Fig. 11 shows a suitable coupling invariant for our Bank struct. It states that (across each function it applies to) the change in the value of balance(a_id) should correspond to the change in resource Money(a_id) for all account identifiers a_id. To demonstrate the implications of this invariant, we can consider how it applies to the deposit function (depicted graphically in Fig. 12).

The function's specifications using resource assertions prescribe the resources to be transferred into and out of the function call; in this example, none for the (empty) precondition and resource(Money(acct_id), amt) for the postcondition. This is elaborated (automatically) to a complete pointwise specification of the effects on all resource types, making explicit the cases of *no* transfer via e.g. holds(Money(a_id) == 0) constraints. By conjoining the coupling invariant, this logically implies a precise specification relating the values of balance calls between the pre-state and post-state; exactly the complex postcondition that had to be written manually for deposit in Fig. 2. The combination of our novel resource specifications describing only the effects that *do* happen, our native resource semantics and an appropriate coupling invariant, results implicitly in a logically-equivalent specification expressed much more simply.

Coupling invariants apply to *all* functions that take a (mutable) reference to a Bank (in particular, they cannot be forgotten/ignored for a function; they define a constraint on operations on this type in general). Fig. 13 shows the specifications for the transfer function implemented using

our methodology; unlike the original version in Fig. 3, the specification does not require explicit frame conditions, and (with the exception of the extra precondition from != to) is a simple composition of the corresponding specifications of withdraw and deposit from Fig. 8. Important resource notions such as non-duplicability and a notion of resource amount are built-in: in short, our new methodology addresses the three main specification issues detailed in Sec. 2.

```
1 #[requires(from != to)]
2 #[requires(resource(Money(from), amt))]
3 #[ensures(resource(Money(to), amt))]
4 fn transfer<B: Bank>(bank: &mut B, from: AcctId, to: AcctId, amt: u128) { ... }
```

```
Fig. 13. The specification of transfer(), described in terms of the resource Money.
```

We note that the coupling invariants in our methodology are more lightweight than classical type invariants, or invariants in substructural logics such as Iris [Jung et al. 2015]; they are not required to be transitive or reflexive. Furthermore, they are not required to hold (and cannot be assumed) within a function body. Rather, our invariants are interpreted simply as postconditions on affected functions and can be elaborated via a straightforward syntactic translation.

The coupling invariants in our methodology depend on the function specifications summarising the overall effect of their function's resource operations. Therefore, to extend our methodology to support a concurrency model where resources can be transferred between threads, such transfers would need to be encoded in the function specification. Otherwise, if a resource appeared to be destroyed (when in fact it was transferred), the coupling invariant would require a change to program state that could not be justified. We expect that extending our methodology to support such operations would be straightforward.

4 IMPLEMENTATION

We implemented our verification technique as an extension of the Rust program verifier Prusti. Prusti verifies Rust code by encoding the program and specifications into the intermediate verification language Viper [Müller et al. 2016], which supports permission-based reasoning using a variant of implicit dynamic frames [Smans et al. 2009]. Although Prusti does not allow users to directly access Viper's permission primitives in specifications, it uses Viper permissions to encode the guarantees provided by Rust's ownership model; this enables heap framing without requiring user annotations. Our methodology uses Viper's permission-based reasoning capabilities to extend Prusti with support for our novel resource reasoning technique.

We note that our methodology is not specific to Rust or Viper. In particular, although the Rust borrow-checker enables automatic coarse-grained framing of the heap, our methodology does not assume these properties. Rather, this implementation demonstrates our methodology's ability to layer user-defined resources on top of this existing coarse-grained framing.

Although the usage of Viper's resource primitives simplifies our implementation, our methodology does not require resources to be available in the underlying program logic. Viper tracks resources implicitly and transfers them via proof steps; however, this could also be done in e.g. Dafny by tracking resources explicitly with a mutable map ². These two representations of resources have been shown to be equivalent for traditional separation logics [Parkinson and Summers 2012].

²In fact, the Viper verifier Carbon performs such a translation to Boogie.

4.1 The Viper Intermediate Verification Language

Viper is an imperative intermediate verification language, in the spirit of Boogie [Leino 2008] and Why3 [Bobot et al. 2011]. Program verifiers are built to translate source language (in our case, Rust) verification problems into Viper programs, which can then be checked by a Viper verifier.

A Viper program consists of a set of methods; Viper methods (whose bodies are statements) are similar to functions in an imperative language. Viper statements include variable assignments and method calls, as well as assume and assert statements that are interpreted in the standard way. Viper also includes label statements: the statement label l associates the point in the method where the statement appears with the label l. The labels are used in Viper's old expressions: the expression old[l](e) refers to the value of the expression e at the program point l.

Viper supports separation-logic style reasoning: its language and logic has its own notion of resource state, used to track a variety of *resource assertions* [Müller et al. 2016]. For the purposes of this paper, the only relevant Viper resources are *abstract predicate instances*. Viper allows the declaration of custom *abstract predicates* using the syntax predicate $P(x_1 : T_1, ..., x_n : T_n)$, where *P* is the predicate name, and $x_1 : T_1, ..., x_n : T_n$ are the names and types of its arguments. Each instantiation $P(e_1, ..., e_n)$ of the predicate is treated as a type of resource to be tracked.

Expressions acc(p, amt) denote an amount *amt* of the predicate instantiation *p*. Viper statements inhale *e* and exhale *e* add/remove resources described by acc expressions in *e*; for non-resource expressions they behave as assume/assert statements. Removing (via exhale) resources not in the state causes a verification error. Viper also supports perm() expressions that query an amount of resource: an expression perm(*p*) refers to the amount of the predicate instantiation *p*.

4.2 Encoding of Resources into Viper

An overview of our translation from our resource specifications into Viper is shown in Fig. 14. The (overloaded) syntax [[]] denotes the translation of Prusti declarations, Rust statements, and Rust types into Viper. We omit the translation of types, which is unchanged from the prior Prusti encoding [Astrauskas et al. 2019]. Prusti's encoding of pre-existing features is unchanged, except for adding additional label statements (used for encoding our holds() expressions).

The syntax $\llbracket]] {}^{o}_{c}$ denotes the encoding of a Prusti expression in the context *c*, *o*. The context changes the way that holds() expressions are translated into Viper. The first element, *c*, represents the *current context*: either *no label* ϵ , or a *signed label* -l or +l (denoting whether we are currently removing or adding resources). The second element, *o*, represents the *old context* taking the form of either *old*(*l*) or *cur*(*l*). These contexts prescribe where (with respect to which existing label) generated perm() expressions should be evaluated and how they should be composed. For example, the context +l', *old*(*l*), is used to encode old(holds()) expressions that occur in the postcondition of a called function, and are computed by taking the difference of the perm() expressions taken before and after exhaling the function precondition, corresponding to labels *l* and *l'* respectively.

4.2.1 Resources and Resource Operations. As described previously, resource types (via their Resource constructors) are declared in Prusti as a Rust struct, annotated with the tag #[resource_kind]. We encode resource constructors as abstract predicates in Viper; the fields of the struct are encoded as the arguments to the abstract predicate. We chose this encoding because abstract predicates in Viper are used to model resources in Viper's resource model. Accordingly, we translate resource() expressions directly into acc() expressions in Viper. Our produce! and consume! statements are encoded as inhale and exhale statements in Viper; these provide our desired semantics directly.

holds() expressions in the body of a Rust function are encoded as perm() expressions in Viper. However, as described in Sec. 3.3, our holds() expressions have a different semantics in pre-/post-conditions (while Viper's perm() expressions do not). Encoding our semantics requires a

Declarations

 $[\![# [resource_kind] struct R(T_1, ..., T_n);]\!] \rightsquigarrow predicate R(arg1 : [\![T_1]\!], ..., argn : [\![T_n]\!])$

Statements

 $[\![produce!(t);]\!] \rightsquigarrow inhale [\![t]\!]_{\epsilon}^{cur(pre)} \qquad [\![consume!(t);]\!] \rightsquigarrow exhale [\![t]\!]_{\epsilon}^{cur(pre)}$
$$\begin{split} \left[\!\left[f(t_1,\ldots,t_n);\right]\!\right] & \rightsquigarrow \end{split} \\ \begin{array}{l} \text{label } l_{pre} \text{; exhale } \left[\!\left[f_{pre}[x_1:=t_1,\ldots,x_n:=t_n]\right]\!\right]_{-l_{pre}}^{cur(l_\epsilon)} \\ \text{label } l_{post} \text{; inhale } \left[\!\left[f_{post}[x_1:=t_1,\ldots,x_n:=t_n]\right]\!\right]_{+l_{post}}^{cur(l_{pre})} \end{split} \\ \end{split}$$

Expressions

 $\llbracket \operatorname{old}(t) \rrbracket_{c}^{\operatorname{cur}(l)} \rightsquigarrow \llbracket t \rrbracket_{c}^{\operatorname{old}(l)}$ $\begin{bmatrix} R(t_1, \dots, t_n) \end{bmatrix}_c^o \rightsquigarrow R(\llbracket t_1 \rrbracket_c^o, \dots, \llbracket t_n \rrbracket_c^o) \qquad [[resource(r, t)]]_c^o \rightsquigarrow \operatorname{acc}(\llbracket r \rrbracket_c^o, \llbracket t \rrbracket_c^o) \\ [[holds(r)]]_{\epsilon}^{\operatorname{cur}(l)} \rightsquigarrow \operatorname{perm}(\llbracket r \rrbracket_{\epsilon}^{\operatorname{cur}(l)}) \qquad [[holds(r)]]_{\epsilon}^{\operatorname{old}(l)} \rightsquigarrow \operatorname{old}[l](\operatorname{perm}(\llbracket r \rrbracket_{\epsilon}^{\operatorname{old}(l)}))$
$$\begin{split} & \left[\operatorname{holds}(r) \right]_{+l'}^{\operatorname{cur}(l)} \rightsquigarrow \operatorname{perm}(\left[\!\left[r\right]\!\right]_{\epsilon}^{\operatorname{cur}(l)}) - \operatorname{old}[l'](\operatorname{perm}(\left[\!\left[r\right]\!\right]_{\epsilon}^{\operatorname{cur}(l)})) \\ & \left[\operatorname{holds}(r) \right]_{+l'}^{\operatorname{old}(l)} \rightsquigarrow \operatorname{old}[l](\operatorname{perm}(\left[\!\left[r\right]\!\right]_{\epsilon}^{\operatorname{old}(l)})) - \operatorname{old}[l'](\operatorname{perm}(\left[\!\left[r\right]\!\right]_{\epsilon}^{\operatorname{old}(l)})) \end{split}$$
$$\begin{split} & [[\mathsf{holds}(r)]]_{-l'}^{\mathit{cur}(l)} \rightsquigarrow \mathsf{old}[l'](\mathsf{perm}([\![r]]]_{\epsilon}^{\mathit{cur}(l)})) - \mathsf{perm}([\![r]]]_{\epsilon}^{\mathit{cur}(l)}) \\ & [[\mathsf{holds}(r)]]_{-l'}^{\mathit{old}(l)} \rightsquigarrow \mathsf{old}[l](\mathsf{perm}([\![r]]]_{\epsilon}^{\mathit{old}(l)})) \end{split}$$

Fig. 14. Encoding of Prusti resource constructs into Viper. Labels *l_{pre}* and *l_{post}* are assumed to be fresh. The label l_{ϵ} denotes an arbitrary fresh label that is never referenced, i.e., a placeholder label used where old expressions are not permitted.

more-complex translation, using the contexts on our translation function to calculate the correct differences between perm() expressions at different points in the program.

Coupling Invariants and Reborrowing 4.3

We directly encode coupling invariants (declared with $\#[invariant_twostate(t)]$ annotations on Rust structs) as postconditions on the corresponding translated Viper methods. One restriction of our current methodology is that we do not support Rust functions that *reborrow* mutable references, returning to the caller a live mutable reference to e.g. the internals of the Bank. An example of such a function is shown in Fig. 15, where a mutable references to one of the balances is handed out to the caller. Technically, this requires that the *client code* would become responsible for maintaining the Bank's two-state invariant. For untrusted client code (such as smart contracts running on a blockchain infrastructure), this should not be relied upon, and rejecting such functions (as we currently do) is the right approach. A similar issue and its solution has been discussed in the context of single-state invariants for Prusti [Astrauskas et al. 2022]. However, for trusted client code (e.g. other verified layers of the same software stack), we believe an adaptation of this idea to support reborrowing with our two-state invariants, as future work (it remains to consider exactly which pairs of states we would use to enforce our two-state invariants in a potential extension). This feature has not been needed in practice when applying our methodology to examples

```
struct Bank { balances: HashMap<AcctId, u32> }
impl Bank {
fn get_balance_ref(&mut self, acct_id: AcctId) -> &mut u32 {
self.balances.get_mut(acct_id).unwrap()
}
}
```

Fig. 15. A function that performs a reborrow. The variable self is inaccessible at the end of the function call and the returned reference can modify its internal state; the Bank's two-state invariant cannot yet be re-established.

(likely because this additional reliance on client code for correctness is often not desirable for such programs).

With this encoding in place (and implemented), we can verify Rust code specified in our methodology directly and automatically, as we evaluate in the following sections.

5 CASE STUDY

In this case study, we take the core of a Rust implementation [Informal Systems Inc. and ibc-rs authors 2022] of a cryptocurrency token transfer application running on the Interblockchain Communication Protocol (IBC) [Goes 2020]. The token transfer application enables tokens to be sent from one blockchain to another, without the need for a trusted intermediary; a bug in the application could inadvertently cause tokens to be destroyed or duplicated.

5.1 The Fungible Token Transfer Application

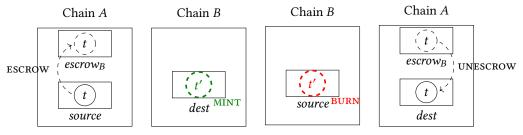
The IBC token transfer specification allows tokens to be sent between blockchains with different implementations and consensus mechanisms. Its design requires that each chain track token ownership for accounts on the chain, but not for those on other chains. The application has access to a ledger on each chain; allowing it to mint and burn tokens for arbitrary accounts on that chain. It "transfers" a token between chains by making ledger updates on both chains.

A naïve token transfer implementation could operate by destroying the tokens on one chain and creating them on another. However, the naïve approach has two issues. First, a chain may not have the capacity to mint some kinds of tokens, i.e., tokens with fixed supply. Second, this approach would allow an exploit allowing unrestricted minting of a token on one compromised chain to allow obtaining an arbitrary amount of that token on any connected chain. In particular, if a chain *A* had a vulnerability allowing malicious arbitrary minting, an attacker could mint on *A* a token that exists on chain *B*, and then transfer it to chain *B*.

Instead, the fungible token transfer application performs a token transfer from chain *A* to chain *B* by first sending the token to a special *escrow account* on chain *A*, and then minting a *voucher token* on chain *B* (shown in Fig. 16a). The denomination of the voucher token is created by prefixing the denomination of *A*'s token with the identifier of the channel connecting the two chains.

Intuitively, the voucher token on *B* corresponds to the escrowed token on *A*. In particular, when the application transfers the voucher token back to *A*, it is burned on chain *B*, and the tokens in the escrow account in chain *A* are sent to the recipient (as shown in Fig. 16b). The advantage of this design is that it does not require the token transfer application to mint or burn *native* (i.e., non-voucher) tokens. Because this design ensures that native tokens are never minted, exploits on one chain cannot use the protocol to inflate the supply of native tokens on other chains.

When a voucher token is transferred to a chain other than its originating chain, it is treated the same as any other token. This enables tokens to be transferred transitively across multiple chains.



(a) Operations performed when sending a native token on A to another chain B. The token is escrowed on A and a voucher is minted on B.

(b) Operations performed when sending a voucher token back to its originating chain. The voucher is burned on B and the native token is unescrowed on A.

Fig. 16. Operations of the Token Transfer Application.

```
1 struct PrefixedDenom {trace_path: TracePath, base_denom: BaseDenom}
2 struct PrefixedCoin {denom: PrefixedDenom, amount: u32}
3 trait BankKeeper {
4 fn send_tokens(&mut self, from: AccountId, to: AccountId, coin: PrefixedCoin);
5 fn burn_tokens(&mut self, from: AccountId, coin: PrefixedCoin);
6 fn mint_tokens(&mut self, to: AccountId, coin: PrefixedCoin);
7 }
```

Fig. 17. The BankKeeper interface

For example, suppose A, B and C are blockchains, and B is connected to both A and C. Then, a token on A can be sent to C by first making a transfer from A to B, and sending the voucher minted on B to C. C ends up with a voucher for the token on B, which itself is a voucher for the token on A.

5.2 Application Architecture

The token transfer application is defined with respect to the BankKeeper trait shown in Fig. 17. The application uses the BankKeeper to manage the ledger on a particular chain; transfers are accomplished by interacting with instances of the BankKeeper trait on both chains.

The struct AccountId identifies an account; within BankKeeper these refer to local accounts (not those on other chains). The struct PrefixedCoin consists of a token denomination and an integer amount; this type is used in the bank interface to specify which token should be minted, burned, or transferred. The struct PrefixedDenom refers to a token denomination: base_denom is the name of the token on the originating chain, and trace_path denotes the sequence of token transfers necessary to exchange a token of this denomination with the one on its original chain.

5.3 Properties of the Fungible Token Transfer Application

For our case study, we focused on verifying two key properties of the token transfer application. We decided on the properties based on suggestions from collaborators at Informal Systems (responsible for the code). The properties are as follows:

- **Two-Way Peg:** After transferring a token from one chain to another, it should be possible to send the token back to the original account. Performing this round-trip token transfer should not result in any balance changes on either chain.
- **Preservation of Supply:** For any given native token, the sum of the native token (excluding tokens in escrow accounts) and all derived voucher tokens should remain constant.

These properties originate from the IBC specification [Goes 2022], although the two-way peg property we consider is stronger than the version in the original specification. To verify the implementation, it was necessary to make some changes to the code in order to workaround limitations of Prusti. For example, the TracePath data structure is implemented using data structures that are not fully supported by Prusti; therefore, we simplified the definitions of such types. However, these changes are orthogonal to our verification methodology.

The token transfer application relies on an implementation of the IBC core standards [IBC Standards Commi 2023] to coordinate communication across chains. We assume the correctness of this implementation, as verification of these aspects would likely not benefit from our resource reasoning methodology.

5.4 Encoding the Specification with Resources

We present our specification by first explaining the resource types that are used to model the resources in the program (Sec. 5.4.1). We then demonstrate the specifications for the BankKeeper (Sec. 5.4.2) and constituent functions of the token-transfer application (Sec. 5.4.3). In Sec. 5.4.4 we present the specifications used to verify the properties.

5.4.1 Representing Tokens with Resource Types. We begin our presentation by identifying appropriate resource types for use in specifications. First, we note that the two properties above refer to different aspects of tokens: the two-way peg property is concerned with the tokens in each account, while the preservation of supply considers the sum of unescrowed tokens across all accounts. The latter property does not distinguish between native and voucher tokens; however, this distinction is relevant for the former. Therefore, we define *two* different resource constructors, each corresponding to a different aspect of the same tokens. We declare the first constructor, which is used to encode the two-way peg property, as follows:

1 #[resource_kind] struct Money(BankID, AccountId, PrefixedDenom)

Resources constructed using the constructor Money have distinct types if they belong to different banks, differ in denomination, or have different owners. We ensure the two-way peg property by showing that round-trip transfers do not change the amount of Money in the resource state.

Proving the second property requires showing that the total amount of all unescrowed tokens of a particular base denomination remain unchanged. For this property, we use a different resource constructor, that treats tokens as having the same type when they are in the same bank and have the same base denomination. We declare the constructor as follows:

1 #[resource_kind] struct UnescrowedCoins(BankID, BaseDenom);

As previously mentioned, each resource constructor corresponds to a different view of the same token. Therefore, operations on real tokens should affect the corresponding resources for each view in a uniform manner. Therefore, we can define a macro to describe these real-world operations in terms of how they affect each view of the resource; this macro simplifies the specification, since it eliminates the need to write resource operations for each view separately.

The resulting macro is presented in Fig. 18. The macro states that a transfer of a token should always move an instance of the Money resource constructor, but should only move the corresponding UnescrowedCoins resource if the account \$to is not an escrow account.

5.4.2 Specifying the BankKeeper. We use the transfer_money()! macro to annotate BankKeeper's associated functions with appropriate resource operations, as presented in Fig. 19.

We then connect the resource operations to properties about the program state by establishing coupling invariants on the BankKeeper function, which describe how changes to Money and

```
1 macro_rules! transfer_money { ($bank_id:expr, $to:expr, $coin:expr) => {
2 resource(Money($bank_id, $to, $coin.denom), $coin.amount) &&
3 if !is_escrow_account($to) {
4 resource(UnescrowedCoins($bank_id, $coin.denom.base_denom), $coin.amount)
5 } else { true }
6 }}
```

Fig. 18. A macro that specifies what Prusti resources are changed (i.e., either created or destroyed) in response to token operations. An operation on tokens will always change the Money resource, and also changes the UnescrowedCoins resource if the target account is not an escrow account.

```
1 trait BankKeeper {
2
    #[requires(transfer_money!(self.id(), from, coin))]
    #[ensures(transfer_money!(self.id(), to, coin))]
3
4
    fn send_tokens(&mut self, from: AccountId, to: AccountId, coin: PrefixedCoin);
5
6
    #[requires(transfer_money!(self.id(), from, coin))]
    fn burn_tokens(&mut self, from: AccountId, coin: PrefixedCoin);
7
8
9
    #[ensures(transfer_money!(self.id(), to, coin))]
    fn mint_tokens(&mut self, to: AccountId, coin: PrefixedCoin);
10
11 }
```

Fig. 19. The BankKeeper trait annotated with the appropriate resource operations.

```
1 #[invariant(forall(|acct_id: AccountId, denom: PrefixedDenom|
```

```
2 holds(Money(self.id(), acct_id, denom)) -
```

```
3 old(holds(Money(self.id(), acct_id, denom))) ==
```

```
4 self.balance(acct_id, denom) - old(self.balance(acct_id, denom))))]
```

```
5 #[invariant(forall(|coin: BaseDenom|
```

```
6 holds(UnescrowedCoins(self.id(), coin)) -
```

```
7 old(holds(UnescrowedCoins(self.id(), coin))) ==
```

```
self.unescrowed_coin_balance(coin) - old(self.unescrowed_coin_balance(coin))))]
```

Fig. 20. Coupling invariants connecting the resources Money and UnescrowedCoins to the methods balance() and unescrowed_coin_balance() respectively.

UnescrowedCoins in the resource state correspond to changes in functions balance and unescrowed_coin_bar respectively. These invariants are shown in Fig. 20.

5.4.3 Verifying the Application Logic. We now focus our attention to the logic of the token-transfer application itself. The application performs a token transfer from a chain *A* to chain *B* in two steps. The first step is performed by calling the function send_fungible_tokens (Fig. 21) on chain *A*, which disposes of the tokens on *A* by either escrowing or burning them. In the second step, it effectively causes the function on_recv_packet to be called on chain *B*, which produces the tokens by either minting or unescrowing tokens as necessary³.

Fig. 21 shows a specification and implementation of the send_fungible_tokens function (we simplify some details for presentation here), which performs the initial step in the cross-chain

³Technically, on_recv_packet in the original version is a callback that is triggered when a relayer sends a message to chain B, however for verification we consider this as a regular function call. The routing of callbacks is implemented as part of the IBC core standard, which we assume to be correct and do not attempt to verify.

```
1 #[requires(transfer_money!(bank.id(), sender, coin))]
2 #[ensures(!coin.denom.trace_path.starts_with(port, channel) ==>
3 transfer_money!(bank.id(), escrow_address(channel), coin))]
4 fn send_fungible_tokens<B: Bank>(bank: &mut B, coin: &PrefixedCoin,
5 sender: AccountId, port: Port, channel: ChannelEnd) {
6 if coin.denom.trace_path.starts_with(port, channel) { bank.burn(sender, coin);}
7 else { bank.send(sender, escrow_address(channel), coin); }
8 }
```

Fig. 21. The first step of the fungible token transfer.

```
1 #[ensures(forall(|acct_id2: AccountId, denom: PrefixedDenom|
2 bank1.balance(acct_id2, denom) == old(bank1).balance(acct_id2, denom)))]
3 #[ensures(forall(|acct_id2: AccountId, denom: PrefixedDenom|
4 bank2.balance(acct_id2, denom) == old(bank2).balance(acct_id2, denom)))]
5 fn round_trip<B: Bank>(bank1: &mut B, bank2: &mut B, coin: &PrefixedCoin,
6 sender: AccountId, receiver: AccountId, ...) { ... }
```

Fig. 22. The relevant specifications for the two-way peg property. The function round_trip() performs a token transfer from account sender to receiver, and then performs the same transfer in the opposite direction.

1 #[ensures(forall(|c: BaseDenom| 2 bank1.unescrowed_coin_balance(c) + bank2.unescrowed_coin_balance(c) == 3 old(bank1.unescrowed_coin_balance(c) + bank2.unescrowed_coin_balance(c)))] 4 fn transfer<B: Bank>(bank1: &mut B, bank2: &mut B, coin: &PrefixedCoin, 5 sender: AccountId, receiver: AccountId, ...) { ... }

Fig. 23. The relevant specifications for the supply preservation property. The function transfer() performs a token transfer from account sender to receiver.

token transfer. The arguments port and channel identify the chain that tokens will be transferred to. The condition on line 6 checks if the token being sent is a voucher for a token on that chain. If so, then the voucher is burned on this chain (and the next step will unlock the corresponding token on the other chain). Otherwise, the token is moved to an escrow account on this chain.

The precondition of send_fungible_tokens specifies that calling the function transfers the token out of the sender's account. The postcondition states that when the token did not originate on the opposite chain (i.e., the chain identified by port and channel), it will be transferred to the escrow account. Due to space constraints, we do not present the specifications of on_recv_packet() here; the relevant specification is available in our supplementary material [Anonymous Authors 2024].

5.4.4 Verifying the Desired Properties. With the above specifications, we can then prove that the token transfer application satisfies the properties described in Sec. 5.3. To prove the two-way peg property, we construct a method that performs a round trip token transfer, and show that the balances of all accounts are unchanged after the transfer. The relevant specifications are presented in Fig. 22 (the body of the method is omitted for brevity). We verify the preservation of supply property by showing that the supply is preserved after an arbitrary transfer; the specifications are presented in Fig. 23. The specifications of both properties are expressed in terms of the functions balance and unescrowed_coin_balance respectively.

In conclusion, we've shown that our methodology can be applied to a real-world resourcemanipulating program. Using our methodology, we were able to prove two important properties about the token-transfer application: that it maintains a two-way peg and preserves total token supply. Our technique allows us to verify the desired properties in a straightforward manner by describing resource operations directly, without having to write frame conditions.

6 EVALUATION

To evaluate our technique, we consider how specifications written using our methodology compare to specifications written in terms of program states. We consider three research questions:

RQ1 (*Conciseness*): Are our specifications *smaller* than the alternative?RQ2 (*Complexity*): Are our specifications (syntactically) *simpler* than the alternative?RQ3 (*Verification Time*): Do our specifications *require more time to verify* than the alternative?

To answer these questions, we compare the specifications we developed in Sec. 5 to alternative specifications for the same implementation, written without using our methodology. In addition, we perform a similar comparative evaluation for three other programs:

IBC Non-Fungible Token (NFT) Transfer. The NFT transfer application [Xi 2022] has a similar architecture to the token transfer application. We wrote the implementation ourselves, based on pseudocode in the specification. A key difference in the application of our methodology between the two protocols is that we use resources to model the *permission* to change ownership of a token, rather than modelling the token itself.

ERC-721 Implementation. We verified a smart contract implementing NFT functionality (satisfying the ERC-721 specification [Entriken et al. 2018]), written using the ink! library [Parity Technologies 2020]. This smart contract was written by the ink! developers, and is presented on the project's homepage as an example application⁴. As in the NFT transfer application, we use resources to model permissions. We also use resources to represent token balances (i.e. the number of tokens owned by an account). In addition, the ERC-721 protocol allows an account to approve other accounts to transfer their tokens on their behalf, and we use resources to represent such approvals as well.

PSP-22 Implementation. Finally, we verified a smart contract, also written with ink!, that implements fungible token functionality on the Aleph Zero blockchain [Aleph Zero Foundation 2018]. As of February 2024, this contract was used by the Panorama Swap decentralised exchange [Panorama Swap D 2021]. Similar to the ERC-721 protocol, PSP-22 allows accounts to grant allowances to other accounts, allowing them to spend their tokens, up to an allowed amount. In addition to using resources to model token balances, we also use them to to model these allowances.

In total, we wrote specifications for (and verified) all 31 resource-related functions across the four applications. We note that it crucial for these functions to be correct: bugs in the functions could result in a loss (or inflation) of the digital assets they manipulate. In fact, in the process of performing the evaluation we identified a bug in the ERC-721 implementation that could incorrectly cause a user's balance to be decremented (this bug caused verification to fail, as expected). We corrected the bug, and submitted a pull request to the developers, which was accepted⁵.

⁴https://use.ink/

⁵<Github PR link redacted for double-blind submission>. We also identified a separate bug unrelated to resources (but necessary for verification) where a panic could occur in this same codebase. The corresponding PR was accepted as well: <Redacted>.

The specifications and implementation for all applications included in our evaluation are included in our supplementary material [Anonymous Authors 2024]. We now consider each research question in order, and discuss our overall results in Sec. 6.4.

6.1 Conciseness

To measure conciseness, we compared the number of lines of code used to specify resource-related operations in both specifications. Specification lines unrelated to resource operations are identical in both versions and therefore are not considered in the comparison. Our results are presented in Table 1. On average, specifications encoded using resource reasoning require 48% fewer lines of code compared to the alternative specification without resources. Of the 31 functions, using resource specifications required fewer lines of code for 25 and the same number of lines for 3.

Resource specifications required more lines of code for the remaining three functions. These functions were part of the NFT transfer application, where resources describe *permission* to modify ownership of an NFT, rather than NFT ownership directly. Therefore, it is also necessary to describe *how* the ownership changes, i.e. specifying which account becomes the new owner of the token. As a result, these tokens must be referred to twice in the specification with resources, but only once in the specification without resources. Because the application allows transferring multiple NFTs at once, specifying the tokens that are transferred by a function requires more complex specifications than in the other specifications. In this case, the overhead of specifying permissions in the resource specification outweighs the increased specification length due to frame conditions in the alternative version.

To use resources in our specifications, we must define the resources themselves, as well as associated coupling invariants. Table 2 shows the lines of code required for resource annotations in the examples we consider consider. We note that they are essentially a one-time cost, as they only need to be written once, regardless of the number of functions in the program.

6.2 Syntactic Complexity

More concise specifications are not necessarily simpler or more desirable. For example, a longer specification may be preferable to a shorter one if the latter involves complex nesting of conditionals, implications, and quantifiers. To evaluate syntactic complexity, we considered the AST nodes of the (parsed) specification expressions. We quantify the complexity of an AST based on the total number of nodes it contains and its maximum depth. As shown in Table 1, the specifications written using our methodology are syntactically simpler in most cases: of the 31 functions, 29 of them have specifications with smaller AST depth in our methodology, 26 have smaller size. On average, the specification ASTs have a 41% smaller size and 38% smaller depth.

6.3 Verification Time

We compared the runtime of specifications written using our methodology to the alternate version. For each version, we performed five runs, all runs were performed a 10-core Apple M1 Max. Our results are presented in Table 3; overall, the specifications using resources were 35% slower than those without. This is most likely due to two reasons. Currently, our encoding into Viper requires type-casting between the types used to represent resource amounts (i.e., rational numbers) and other numeric values in the code (e.g. token balances, which are represented using integers). As future work, we could try to reduce the performance overhead associated with such casts.

Second, in some cases, the postconditions derived from coupling invariants are less efficient to verify compared to specifications that would be written manually. In particular, for methods

Application	Usage	Without Resources			With Resources		
		Size	Depth	# Lines	Size (Diff.)	Depth (Diff.)	# Lines (Diff.)
Token Transfer	burn()	45	8	27	5 (-89%)	3 (-63%)	1 (-96%)
	mint()	37	8	26	5 (-86%)	3 (-63%)	1 (-96%)
	send()	136	11	36	10 (-93%)	3 (-73%)	2 (-94%)
	<pre>send_fungible_tokens()</pre>	34	6	13	20 (-41%)	6 (-0%)	3 (-77%)
	on_recv_packet()	45	6	19	20 (-56%)	5 (-17%)	6 (-68%)
	<pre>send_preserves()</pre>	47	7	16	57 (+21%)	6 (-14%)	16 (-0%)
	round_trip()	53	6	19	44 (-17%)	5 (-17%)	15 (-21%)
NFT Transfer	burn()	31	9	8	14 (-55%)	4 (-56%)	2 (-75%)
	mint()	39	9	9	22 (-44%)	4 (-56%)	3 (-67%)
	transfer()	33	9	8	22 (-33%)	4 (-56%)	3 (-63%)
	<pre>create_or_update_class()</pre>	16	7	4	0 (-100%)	0 (-100%)	0 (-100%)
	send_nft()	108	11	24	115 (+6%)	9 (-18%)	26 (+8%)
	on_recv_packet()	185	13	45	206 (+11%)	11 (-15%)	52 (+16%)
	round_trip()	126	10	35	144 (+14%)	10 (-0%)	37 (+6%)
ERC-721	<pre>set_approval_for_all()</pre>	72	9	10	31 (-57%)	7 (-22%)	3 (-70%)
	approve()	66	9	10	28 (-58%)	5 (-44%)	5 (-50%)
	transfer()	110	12	17	98 (-11%)	9 (-25%)	14 (-18%)
	transfer_from()	104	11	17	98 (-6%)	7 (-36%)	15 (-12%)
	mint()	88	10	13	46 (-48%)	7 (-30%)	5 (-62%)
	burn()	83	10	13	39 (-53%)	8 (-20%)	13 (-0%)
	<pre>transfer_token_from()</pre>	104	11	17	114 (+10%)	8 (-27%)	15 (-12%)
	<pre>remove_token_from()</pre>	76	9	14	28 (-63%)	4 (-56%)	6 (-57%)
	add_token_to()	84	10	13	54 (-36%)	5 (-50%)	7 (-46%)
	approve_for_all()	72	9	10	31 (-57%)	7 (-22%)	3 (-70%)
	approve_for()	66	9	10	34 (-48%)	5 (-44%)	6 (-40%)
	<pre>clear_approval()</pre>	64	8	8	19 (-70%)	5 (-38%)	4 (-50%)
PSP-22	transfer()	86	11	20	42 (-51%)	6 (-45%)	4 (-80%)
	<pre>transfer_from()</pre>	161	11	40	111 (-31%)	8 (-27%)	19 (-53%)
	approve()	49	9	14	43 (-12%)	5 (-44%)	14 (-0%)
	increase_allowance()	51	9	10	20 (-61%)	5 (-44%)	4 (-60%)
	<pre>decrease_allowance()</pre>	60	12	12	20 (-67%)	6 (-50%)	3 (-75%)

Table 1. Comparison between the lines of code and syntactic complexity of specifications written with and without resources. Each column considers the specifications for the function in that row. **Size** refers to the total number of nodes in the ASTs. **Depth** refers to the height of the tallest AST. **# Lines** is the count of lines in the specification. The percentages in the (Diff.) columns is the ratio of the corresponding value for the specification written with resources.

Application	Resource Definitions	Coupling Invariants
Token Transfer	9	25
NFT Transfer	6	10
ERC-721	4	37
PSP-22	2	14

Table 2. The number of lines of code defining resource kinds and coupling invariants for each application.

that do not produce or consume any resources, coupling invariants will introduce postconditions in the form of pointwise assertions on the program state, asserting that everything is unchanged. In contrast, the hand-written postcondition could potentially be simpler. For example,

Application	Without Resources (mean / sd)	With Resources (mean / sd)
Token Transfer	61.83s / 0.27s	78.37s / 0.18s
NFT Transfer	123.05s / 1.70s	140.34s / 0.09s
ERC-721	62.72s / 0.10s	98.16s / 0.19s
PSP-22	36.24s / 0.26s	51.51s / 0.09s

Table 3. Comparison of verification time for the specifications written in the different styles. Results are presented for five runs of the verifier.

in the case where a map balanceMap type tracks account balanceMap in an application, the postcondition balanceMap == old(balanceMap) introduces less verification overhead than the automatically generated invariant postcondition forall(|a: AcctId| balanceMap.get(a) == old(balanceMap.get(a))).

6.4 Analysis / Conclusion

Our evaluation shows that specifications written in our methodology compare favourably to specifications written in terms of program states. Our specifications require fewer lines of code and are syntactically simpler. Although our specifications require more time to verify, the increase in time is a reasonable trade-off to make for the simpler specifications.

We hypothesise that, in additional to being more concise and syntactically simpler, specifications written using our methodology are easier to understand, because they leverage our common-sense notion of resources. Evaluating this claim, e.g. via a user study, is a potential area of future work.

7 RELATED WORK

Effect systems [Lucassen and Gifford 1988] extend a type system to include the side-effects via effect types, which typically over-approximate the side-effects an expression is allowed to perform. Our resource specifications can be seen as similar to a kind of effect, but are *precise*, and apply only to changes to our ghost resource state. This distinction (and indirection via our coupling invariants) is crucial to obtaining strong frame properties while still writing local specifications.

Linear type systems [Wadler 1990] enable values to be treated as resources: values of a linear must be used exactly once. Bounded linear types allows resource amounts to be modelled by a semiring [Ghica and Smith 2014]. Tracking resource usage with linear types requires associating resource amounts with values in the program, tracking resources in this way may require changes to the program (consuming a resource must coincide with the disposal of a linearly-typed value, for example). In contrast, our methodology is more flexible, as resources are tracked via ghost state.

Separation logic [Reynolds 2002] enables verification of heap-manipulating programs using local reasoning: assertions describe only the relevant part of the heap, rather than the heap as a whole. Our resource reasoning technique takes clear inspiration from this idea of local reasoning, although our technique intentionally avoids explicit resource reasoning about the concrete program state. Extensions of separation logic facilitate abstraction with user-defined predicates [Parkinson and Bierman 2005], but we note that an abstraction of our e.g. Bank interface via abstract predicates would typically suffer from the same need for frame conditions about *how* the internals change over a side-effectful function. Our holds construct, which allows introspection on the local resource state, does not have an analogue in separation logic. However, the Viper intermediate language [Müller et al. 2016] supports resource reasoning and resource introspection via the perm() expressions explained in Sec. 4. In contrast to our holds construct, Viper's perm() expressions cannot be used directly in method pre- and postconditions in a generally-sound way; their semantics is not consistent between how a caller and callee interpret their meaning [Müller et al.

2016]. Being an intermediate language, Viper provides features powerful enough to encode our reasoning principles, but places the burden on the user to use these features soundly. In contrast, our holds expressions can be used freely in pre- and post-conditions without fear of unsoundness, and the trickier parts of our encoding (Sec. 4) take care of a correct mapping to Viper automatically.

Iris [Jung et al. 2015] is a concurrent separation logic that allows user to define resources using ghost state, and establish invariants that tie ghost and program state. While Iris is more expressive than our approach (and potentially useful as a tool to prove its soundness), it is not clear how it could be integrated into an existing program verifier. In contrast, extending an existing program verifier with our methodology is straightforward due to our lightweight approach.

There is substantial prior work focused on verification of smart contracts themselves [Ahrendt and Bubel 2020][Bräm et al. 2021][Mohajerani et al. 2022]: while not the specific focus of our work, these are clearly resource-manipulating programs (used to handle cryptocurrency assets). The verification tool 2Vyper [Bräm et al. 2021] is closest to our work: it provides its own resource reasoning via effect clauses for smart contracts in the Vyper language: these can specify possible resource transfers, and users can also define invariants that connect the resource state to the runtime state. However, there are several technical differences with our work: unlike our system, 2Vyper's resource specifications describe approximations (in the style of effect systems) of a function's behaviour, and over representations of the entire resource state; there is no way to partition the resource state into the local part that a function is concerned with, which is what eliminates heavyweight frame conditions in our work.

2Vyper's effect-clauses consist of a multiset of the operations that will occur in their execution, but only refer to resource operations performed directly by the function : because 2Vyper considers interactions with unverified external code, it is impossible to reason in general about external resource operations. In contrast, because we do not allow untrusted external calls, specifications in our methodology effectively summarise the resource operations that occur within a method call. We have not applied our technique to verify interactions with untrusted code; doing so could be interesting future work.

Ahrendt and Bubel verify Solidity contracts with a proof technique centred around two-state invariants [Ahrendt and Bubel 2020]. They show that *differences* between *wei* amounts (the built-in currency) are powerful for expressing such invariants, similar to the encoding of our holds feature into Viper. They address untrusted code and security properties while we do not; on the other hand, their work does not support custom notions of resource, build in resource-like properties, or address data structure framing; their technique is concerned specifically with currency in Solidity.

Other prior work has focused on verification of smart contracts by modelling them as extended finite state machines [Mohajerani et al. 2022]. Our approach is more general, as it is not limited to the domain of smart contracts and does not assume any particular program architecture.

The specification language Chainmail [Drossopoulou et al. 2020] enables user-defined invariants using holistic specifications, which can be used to enforce a wide range of security-related properties, including some related to resources in the program. For example, it is possible to define an invariant that ensures any change in the balance of a particular account is associated with a call to deposit referencing that account. Specifications in Chainmail must still ultimately be phrased in terms of program states; leading to less direct and more-complex specifications. In contrast, our methodology, which treats resources as first class, allows specifications concerning resource operations directly.

Various smart contract languages provide first-class support for resources. The Move language [Blackshear e 2019], originally developed by Facebook for the Diem blockchain, supports first-class resources that are implemented with linear types. Obsidian [Coblenz et al. 2020] uses both linear types and

typestate to prevent bugs related to improper handling of resources. Flint [Schrans et al. 2018] supports asset types that encapsulate unsafe operations and provide a safe interface. None of these support static verification concerning resource quantities, or built-in rules to enforce e.g. that are by-default preserved.

8 CONCLUSION

In this paper, we examined the challenges encountered when writing specifications of resourcemanipulating programs in terms of program state. When using a modular verifier, this approach requires users to explicitly write frame conditions in specifications, and these frame conditions make specifications lengthier and harder to interpret. Furthermore, such specifications do not easily compose, and are not expressive enough to rule out certain kinds of resource-related bugs.

The root cause of these issues is the semantic gap between our expectations of how resources behave, and the language used to write specifications. Therefore, we developed a new methodology to support resource reasoning within specifications, thereby narrowing the semantic gap.

The methodology we developed extends a program verifier with a first-class notion of resources, without requiring support for resources in the source language. Instead, we allow users to define coupling invariants to connect resource operations to program state. These invariants are checked by the verifier, allowing users to describe the behaviour of their program in terms of resource operations rather than as relations on program states.

We implemented our methodology as an extension to the program verifier Prusti, and evaluated it by using our extended version of Prusti to verify real-world resource-manipulating programs. Our evaluation shows that, compared to a standard Prusti specification written in terms of program states, specifications written using our methodology are more concise and syntactically simpler.

For future work, we would like to extend our methodology to facilitate interactions with untrusted or external code, as such interactions are typical in dealing with smart contracts. In particular, enforcing coupling invariants for functions that reborrow could increase the applicability of our technique.

REFERENCES

Wolfgang Ahrendt and Richard Bubel. 2020. Functional Verification of Smart Contracts via Strong Data Integrity. In Leveraging Applications of Formal Methods, Verification and Validation: Applications - 9th International Symposium on Leveraging Applications of Formal Methods, ISoLA 2020, Rhodes, Greece, October 20-30, 2020, Proceedings, Part III (Lecture Notes in Computer Science, Vol. 12478), Tiziana Margaria and Bernhard Steffen (Eds.). Springer, 9-24. https://doi.org/10.1007/978-3-030-61467-6_2

Aleph Zero Foundation. 2018. Aleph Zero. https://alephzero.org. Accessed: 2024-02-27.

- Anonymous Authors. 2024. Supplementary Material. Supplementary material for the paper: Resource Specifications for Resource-Manipulating Programs.
- Vytautas Astrauskas, Aurel Bílý, Jonáš Fiala, Zachary Grannan, Christoph Matheja, Peter Müller, Federico Poli, and Alexander J Summers. 2022. The Prusti Project: Formal Verification for Rust. In NASA Formal Methods: 14th International Symposium, NFM 2022, Pasadena, CA, USA, May 24–27, 2022, Proceedings. Springer, 88–108.
- Vytautas Astrauskas, Peter Müller, Federico Poli, and Alexander J Summers. 2019. Leveraging Rust Types for Modular Specification and Verification. *Proceedings of the ACM on Programming Languages* 3, OOPSLA (2019), 1–30.
- Sam Blackshear, Evan Cheng, David L Dill, Victor Gao, Ben Maurer, Todd Nowacki, Alistair Pott, Shaz Qadeer, Dario Russi Rain, Stephane Sezer, et al. 2019. Move: A Language with Programmable Resources. *Libra Assoc* (2019), 1.
- François Bobot, Jean-Christophe Filliâtre, Claude Marché, and Andrei Paskevich. 2011. Why3: Shepherd Your Herd of Provers. In Boogie 2011: First International Workshop on Intermediate Verification Languages. 53–64.
- Christian Bräm, Marco Eilers, Peter Müller, Robin Sierra, and Alexander J Summers. 2021. Rich Specifications for Ethereum Smart Contract Verification. *Proceedings of the ACM on Programming Languages* 5, OOPSLA (2021), 1–30.
- Michael Coblenz, Reed Oei, Tyler Etzel, Paulette Koronkevich, Miles Baker, Yannick Bloem, Brad A Myers, Joshua Sunshine, and Jonathan Aldrich. 2020. Obsidian: Typestate and Assets for Safer Blockchain Programming. ACM Transactions on Programming Languages and Systems (TOPLAS) 42, 3 (2020), 1–82.

Proc. ACM Program. Lang., Vol. 1, No. CONF, Article 1. Publication date: January 2018.

Sophia Drossopoulou, James Noble, Julian Mackay, and Susan Eisenbach. 2020. Holistic Specifications for Robust Programs.. In *FASE*. 420–440.

- William Entriken, Dieter Shirley, Jacob Evans, and Nastassia Sachs. 2018. ERC-721: Non-Fungible Token Standard. https://eips.ethereum.org/EIPS/eip-721. Ethereum Improvement Proposals, no. 721. [Online serial].
- Dan R Ghica and Alex I Smith. 2014. Bounded linear types in a resource semiring. In *Programming Languages and Systems:* 23rd European Symposium on Programming, ESOP 2014, Held as Part of the European Joint Conferences on Theory and Practice of Software, ETAPS 2014, Grenoble, France, April 5-13, 2014, Proceedings 23. Springer, 331–350.
- Christopher Goes. 2020. The Interblockchain Communication Protocol: An Overview. *arXiv preprint arXiv:2006.15918* (2020).
- Christopher Goes. 2022. ICS-20 Fungible Token Transfer Specification. https://github.com/cosmos/ibc/tree/main/spec/app/ics-020-fungible/
- Andreas M Hein. 2010. Identification and Bridging of Semantic Gaps in the Context of Multi-domain Engineering. In Forum on Philosophy, Engineering & Technology. 58–57.
- IBC Standards Committee. 2023. Interchain Standards. https://github.com/cosmos/ibc
- Informal Systems Inc. and ibc-rs authors. 2022. ibc-rs. https://github.com/cosmos/ibc-rs
- Ralf Jung, David Swasey, Filip Sieczkowski, Kasper Svendsen, Aaron Turon, Lars Birkedal, and Derek Dreyer. 2015. Iris: Monoids and invariants as an orthogonal basis for concurrent reasoning. *ACM SIGPLAN Notices* 50, 1 (2015), 637–650.
- K Rustan M Leino. 2008. This is Boogie 2. manuscript KRML 178, 131 (2008), 9.
- K Rustan M Leino. 2010. Dafny: An automatic program verifier for functional correctness. In *International conference on logic for programming artificial intelligence and reasoning*. Springer, 348–370.
- J. M. Lucassen and D. K. Gifford. 1988. Polymorphic Effect Systems. In Proceedings of the 15th ACM SIGPLAN-SIGACT Symposium on Principles of Programming Languages (San Diego, California, USA) (POPL '88). Association for Computing Machinery, New York, NY, USA, 47–57. https://doi.org/10.1145/73560.73564
- John McCarthy and Patrick J Hayes. 1981. Some Philosophical Problems from the Standpoint of Artificial Intelligence. In *Readings in artificial intelligence*. Elsevier, 431–450.
- Sahar Mohajerani, Wolfgang Ahrendt, and Martin Fabian. 2022. Modeling and Security Verification of State-Based Smart Contracts. *IFAC-PapersOnLine* 55, 28 (2022), 356–362.
- Peter Müller, Malte Schwerhoff, and Alexander J Summers. 2016. Viper: A Verification Infrastructure for Permission-based Reasoning. In Verification, Model Checking, and Abstract Interpretation: 17th International Conference, VMCAI 2016, St. Petersburg, FL, USA, January 17-19, 2016. Proceedings 17. Springer, 41–62.
- Panorama Swap Developers. 2021. Panorama. https://panoramaswap.com. Accessed: 2024-02-27.
- Parity Technologies. 2020. ink documentation. https://use.ink/. Accessed: 2024-02-27.
- Matthew Parkinson and Gavin Bierman. 2005. Separation Logic and Abstraction. In Proceedings of the 32nd ACM SIGPLAN-SIGACT Symposium on Principles of Programming Languages (Long Beach, California, USA) (POPL '05). Association for Computing Machinery, New York, NY, USA, 247–258. https://doi.org/10.1145/1040305.1040326
- M. J. Parkinson and A. J. Summers. 2012. The Relationship Between Separation Logic and Implicit Dynamic Frames. Logical Methods in Computer Science 8, 3:01 (2012), 1–54. https://doi.org/10.1007/978-3-642-35182-2_8
- John C Reynolds. 2002. Separation Logic: A Logic for Shared Mutable Data Structures. In Proceedings 17th Annual IEEE Symposium on Logic in Computer Science. IEEE, 55–74.
- Franklin Schrans, Susan Eisenbach, and Sophia Drossopoulou. 2018. Writing Safe Smart Contracts in Flint. In *Companion Proceedings of the 2nd International Conference on the Art, Science, and Engineering of Programming.* 218–219.
- Jan Smans, Bart Jacobs, and Frank Piessens. 2009. Implicit Dynamic Frames: Combining Dynamic Frames and Separation Logic. In ECOOP 2009–Object-Oriented Programming: 23rd European Conference, Genoa, Italy, July 6-10, 2009. Proceedings 23. Springer, 148–172.
- Philip Wadler. 1990. Linear Types can Change the World!. In *Programming Concepts and Methods*. https://api.semanticscholar.org/CorpusID:58535510

Haifeng Xi. 2022. ICS-721 Non-Fungible Token Transfer Specification. https://github.com/cosmos/ibc/tree/main/spec/app/ics-721-nft-tra