The 2-MAXSAT Problem Can Be Solved in Polynomial Time

Yangjun Chen*

Abstract—By the MAXSAT problem, we are given a set V of m variables and a collection C of n clauses over V. We will seek a truth assignment to maximize the number of satisfied clauses. This problem is NP-hard even for its restricted version, the 2-MAXSAT problem by which every clause contains at most 2 literals. In this paper, we discuss an efficient algorithm to solve this problem. Its worst-case time complexity is bounded by $O(n^3m^3)$. This shows that the 2-MAXSAT problem can be solved in polynomial time.

Index Terms—satisfiability problem, maximum satisfiability problem, NP-hard, NP-complete, conjunctive normal form, disjunctive normal form.

I. INTRODUCTION

THE satisfiability problem is perhaps one of the most wellstudied problems that arise in many areas of discrete optimization, such as artificial intelligence, mathematical logic, and combinatorial optimization, to just name a few. Given a set V of Boolean (true/false) variables and a collection C of clauses over V, or say, a logic formula in CNF (Conjunctive Normal Form), the satisfiability problem is to determine if there is a truth assignment that satisfies all clauses in C[2]. The problem is *NP*-complete even when every clause in C has at most three literals [5]. The maximum satisfiability (MAXSAT) problem is an optimization version of satisfiability that seeks a truth assignment to maximize the number of satisfied clauses [8]. This problem is NP-hard even for its restricted version, the so-called 2-MAXSAT problem, by which every clause in C has at most two literals [6]. Its application can be seen in an extensive biliography [3], [6], [11], [14]–[17], [19].

Over the past several decades, a lot of research on the MAXSAT has been conducted. Almost all of them are the approximation methods [1], [4], [8], [10], [18], [20], such as (1-1/e)-approximation, 3/4-approximation [20], as well as the method based on the integer linear programming [9]. The only algorithms for exact solution are discussed in [21], [22]. The worst-case time complexity of [22] is bounded by $O(b2^m)$, where *b* is the maximum number of the ccurrences of any variable in the clauses of *C*, while the worst-case time complexity of [21] is bounded by $max{O(2^m), O^*(1.2989^n)}$. By both algorithms, the traditional branch-and-bound method is used for solving the satisfiability problem, which will search for a solution by letting a variable (or a literal) be 1 or 0. In

E-mail: see http://www.uwinnipeg.ca/~ychen2

terms of [7], any algorithm based on branch-and-bound runs in $O^*(c^m)$ time with $c \ge 2$.

In this paper, we discuss a polynomial time algorithm to solve the 2-MAXSAT problem. Its worst-case time complexity is bounded by $O(n^3m^3)$, where n and m are the numbers of clauses and the number of variables in C, respectively. Thus, our algorithm is in fact a proof of P = NP.

The main idea behind our algorithm can be summarized as follows.

- 1) Given a collection C of n clauses over a set of variables V with each containing at most 2 literals. Construct a formula D over another set of variables U, but in DNF (Disjunctive Normal Form) containing 2n conjunctions with each of them having at most 2 literals such that there is a truth assignment for V that satisfies at least $n^* \leq n$ clauses in C if and only if there is a truth assignment for U that satisfies at least n.
- 2) For each D_i in D ($i \in \{1, ..., 2n\}$), construct a graph, called a p^* -graph to represent all those truth assignments σ of variables such that under σ D_i evaluates to *true*.
- 3) Organize the p^* -graphs for all D_i 's into a trie-like graph G. Searching G bottom up, we can find a maximum subset of satisfied conjunctions in polynomial time.

The organization of the rest of this paper is as follow. First, in Section II, we restate the definition of the 2-MAXSAT problem and show how to reduce it to a problem that seeks a truth assignment to maximize the number of satisfied conjunctions in a formula in *DNF*. Then, we discuss a basic algorithm in Section III. Next, in Section IV, we discuss how the basic algorithm can be improved. Section V is devoted to the analysis of the time complexity of the algorithm. Finally, a short conclusion is set forth in Section VI.

II. 2-MAXSAT PROBLEM

We will deal solely with Boolean variables (that is, those which are either *true* or *false*), which we will denote by c_1 , c_2 , etc. A literal is defined as either a variable or the negation of a variable (e.g., c_7 , $\neg c_{11}$ are literals). A literal $\neg c_i$ is *true* if the variable c_i is *false*. A clause is defined as the OR of some literals, written as $(l_1 \lor l_2 \lor \dots \lor l_k)$ for some k, where each l_i $(1 \le i \le k)$ is a literal, as illustrated in $\neg c_1 \lor c_{11}$. We say that a Boolean formula is in conjunctive normal form (*CNF*) if it is presented as an AND of clauses: $C_1 \land \dots \land C_n$ $(n \ge$ 1). For example, $(\neg c_1 \lor c_7 \lor \neg c_{11}) \land (c_5 \lor \neg c_2 \lor \neg c_3)$ is in *CNF*. In addition, a disjunctive normal form (*DNF*) is an OR of conjunctions: $D_1 \lor D_2 \lor \dots \lor D_m$ $(m \ge 1)$. For instance, $(c_1 \land c_2) \lor (\neg c_1 \land c_{11})$ is in *DNF*.

^{*}Y. Chen is with the Department of Applied Computer Science, University of Winnpeg, Manitoba, Canada, R3B 2E9.

The article is a modification and extension of a conference paper: Y. Chen, The 2-MAXSAT Problem Can Be Solved in Polynomial Time, in Proc. CSCI2022, IEEE, Dec. 14-16, 2022, Las Vegas, USA, pp. 473-480.

Finally, the MAXSAT problem is to find an assignment to the variables of a Boolean formula in *CNF* such that the maximum number of clauses are set to *true*, or are satisfied. Formally:

2-MAXSAT

- Instance: A finite set V of variables, a Boolean formula $C = C_1 \land ... \land C_n$ in CNF over V such that each C_i has $0 < |C_i| \le 2$ literals (i = 1, ..., n), and a positive integer $n^* \le n$.
- Question: Is there a truth assignment for V that satisfies at least n* clauses?

In terms of [6], 2-MAXSAT is NP-complete.

To find a truth assignment σ such that the number of clauses set to *true* is maximized under σ , we can try all the possible assignments, and count the satisfied clauses as discussed in [16], by which bounds are set up to cut short branches. We may also use a heuristic method to find an approximate solution to the problem as described in [8].

In this paper, we propose a quite different method, by which for $C = C_1 \land ... \land C_n$, we will consider another formula D in DNF constructed as follows.

Let $C_i = c_{i1} \lor c_{i2}$ be a clause in C, where c_{i1} and c_{i2} denote either variables in V or their negations. For C_i , define a variable x_i , and a pair of conjunctions: D_{i1} , D_{i2} , where

$$D_{i1} = c_{i1} \wedge x_i,$$
$$D_{i2} = c_{i2} \wedge \neg x_i$$

Let $D = D_{11} \vee D_{12} \vee D_{21} \vee D_{22} \vee ... \vee D_{n1} \vee D_{n2}$. Then, given an instance of the 2-MAXSAT problem defined over a variable set V and a collection C of n clauses, we can construct a logic formula D in DNF over the set $V \cup X$ in polynomial time, where $X = \{x_1, ..., x_n\}$. D has m = 2nconjunctions.

Concerning the relationship of C and D, we have the following proposition.

Proposition 1. Let C and D be a formula in CNF and a formula in DNF defined above, respectively. No less than n^* clauses in C can be satisfied by a truth assignment for V if and only if no less than n^* conjunctions in D can be satisfied by some truth assignment for $V \cup X$.

Proof. Consider every pair of conjunctions in $D: D_{i1} = c_{i1} \land x_i$ and $D_{i2} = c_{i2} \land \neg x_i$ $(i \in \{1, ..., n\})$. Clearly, under any truth assignment for the variables in $V \cup X$, at most one of D_{i1} and D_{i2} can be satisfied. If $x_i = true$, we have $D_{i1} = c_{i1}$ and $D_{i2} = false$. If $x_i = false$, we have $D_{i2} = c_{i2}$ and $D_{i1} = false$.

" \Rightarrow " Suppose there exists a truth assignment σ for C that satisfies $p \ge n^*$ clauses in C. Without loss of generality, assume that the p clauses are $C_1, C_2, ..., C_p$.

Then, similar to Theorem 1 of [11], we can find a truth assignment $\tilde{\sigma}$ for *D*, satisfying the following condition:

For each $C_j = c_{i1} \lor c_{i2}$ (j = 1, ..., p), if c_{j1} is *true* and c_{j2} is *false* under σ , (1) set both c_{j1} and x_j to *true* for $\tilde{\sigma}$. If c_{j1} is *false* and c_{j2} is *true* under σ , (2) set c_{j2} to *true*, but

 x_j to *false* for $\tilde{\sigma}$. If both c_{i1} and c_{i2} are *true*, do (1) or (2) arbitrarily.

Obviously, we have at least n^* conjunctions in D satisfied under $\tilde{\sigma}$.

" \Leftarrow " We now suppose that a truth assignment $\tilde{\sigma}$ for D with $q \ge n^*$ conjunctions in D satisfied. Again, assume that those q conjunctions are D_{1b_1} , D_{2b_2} , ..., D_{qb_q} , where each b_j (j = 1, ..., q) is 1 or 2.

Then, we can find a truth assignment σ for C, satisfying the following condition:

For each D_{jb_j} (j = 1, ..., q), if $b_j = 1$, set c_{j1} to true for σ ; if $b_j = 2$, set c_{j2} to true for σ .

Clearly, under σ , we have at lease n^* clauses in C satisfied. The above discussion shows that the proposition holds.

Proposition 1 demonstrates that the 2-MAXSAT problem can be transformed, in polynomial time, to a problem to find a maximum number of conjunctions in a logic formula in *DNF*.

As an example, consider the following logic formula in *CNF*:

$$C = C_1 \wedge C_2 \wedge C_3$$

= $(c_1 \vee c_2) \wedge (c_2 \vee \neg c_3) \wedge (c_3 \vee \neg c_1)$ (1)

Under the truth assignment $\sigma = \{c_1 = 1, c_2 = 1, c_3 = 1\}, C$ evaluates to *true*, i.e., $C_i = 1$ for i = 1, 2, 3. Thus, $n^* = 3$.

For C, we will generate another formula D, but in DNF, according to the above discussion:

$$D = D_{11} \lor D_{12} \lor D_{21} \lor D_{22} \lor D_{31} \lor D_{32} = (c_1 \land c_4) \lor (c_2 \land \neg c_4) \lor (c_2 \land c_5) \lor (\neg c_3 \land \neg c_5) \lor (c_3 \land c_6) \lor (\neg c_1 \land \neg c_6).$$
(2)

According to Proposition 1, D should also have at least $n^* = 3$ conjunctions which evaluates to *true* under some truth assignment. In the opposite, if D has at least 3 satisfied conjunctions under a truth assignment, then C should have at least three clauses satisfied by some truth assignment, too. In fact, it can be seen that under the truth assignment $\tilde{\sigma} = \{c_1 = 1, c_2 = 1, c_3 = 1, c_4 = 1, c_5 = 1, c_6 = 1\}$, D has three satisfied conjunctions: D_{11} , D_{21} , and D_{31} , from which the three satisfied clauses in C can be immediately determined.

In the following, we will discuss a polynomial time algorithm to find a maximum set of satisfied conjunctions in any logic formular in *DNF*, not only restricted to the case that each conjunction contains up to 2 conjuncts.

III. ALGORITHM DESCRIPTION

In this section, we discuss our algorithm. First, we present the main idea in Section III-A. Then, in Section III-B, a basic algorithm for solving the problem will be described in great detail. The further improvement of the basic algorithm will be discussed in the next section.

A. Main idea

To develop an efficient algorithm to find a truth assignment that maximizes the number of satisfied conjunctions in formula $D = D_1 \lor ..., \lor D_n$, where each D_i (i = 1, ..., n) is a conjunction of variables $c (\in V)$, we need to represent each D_i as a variable sequence. For this purpose, we introduce a new notation:

$$(c_j, *) = c_j \lor \neg c_j = true_j$$

which will be inserted into D_i to represent any missing variable $c_j \in D_i$ (i.e., $c_j \in V$, but not appearing in D_i). Obviously, the truth value of each D_i remains unchanged.

In this way, the above D can be rewritten as a new formula in DNF as follows:

$$D = D_{1} \lor D_{2} \lor D_{3} \lor D_{4} \lor D_{5} \lor D_{6}$$

= $(c_{1} \land (c_{2}, *) \land (c_{3}, *) \land c_{4} \land (c_{5}, *) \land (c_{6}, *)) \lor$
 $((c_{1}, *) \land c_{2} \land (c_{3}, *) \land \neg c_{4} \land (c_{5}, *) \land (c_{6}, *)) \lor$
 $((c_{1}, *) \land c_{2} \land (c_{3}, *) \land (c_{4}, *) \land c_{5} \land (c_{6}, *)) \lor$
 $((c_{1}, *) \land (c_{2}, *) \land \neg c_{3} \land (c_{4}, *) \land \neg c_{5} \land (c_{6}, *)) \lor$
 $((c_{1}, *) \land (c_{2}, *) \land c_{3} \land (c_{4}, *) \land \neg c_{5} \land (c_{6}, *)) \lor$
 $((c_{1}, *) \land (c_{2}, *) \land c_{3} \land (c_{4}, *) \land (c_{5}, *) \land c_{6}) \lor$
 $(\neg c_{1} \land (c_{2}, *) \land (c_{3}, *) \land (c_{4}, *) \land (c_{5}, *) \land \neg c_{6})$
(3)

Doing this enables us to represent each D_i as a variable sequence, but with all the negative literals being removed. It is because if the variable in a negative literal is set to *true*, the corresponding conjunction must be *false*. See Table I for illustration.

First, we pay attention to the variable sequence for D_2 (the second sequence in the second column of Table I), in which the negative literal $\neg c_4$ (in D_2) is elimilated. In the same way, you can check all the other variable sequences.

Now it is easy for us to compute the appearance frequencies of different variables in the variable sequences, by which each (c, *) is counted as a single appearance of c while any negative literals are not considered, as illustrated in Table II, in which we show the appearance frequencies of all the variables in the above D.

According to the variable appearance frequencies, we will impose a global ordering over all variables in D such that the most frequent variables appear first, but with ties broken arbitrarily. For instance, for the D shown above, we can specify a global ordering like this: $c_2 \rightarrow c_3 \rightarrow c_1 \rightarrow c_4 \rightarrow c_5$ $\rightarrow c_6$.

Following this general ordering, each conjunction D_i in D can be represented as a sorted variable sequence as illustrated in the third column of Table I, where the variables in a sequence are ordered in terms of their appearance frequencies such that more frequent variables appear before less frequent ones. In addition, a start symbol # and an end symbol \$ are used as *sentinels* for technical convenience. In fact, any global ordering of variables works well (i.e., you can specify any global ordering of variables), based on which a graph representation of assignments can be established. However, ordering variables according to their appearance frequencies

can greatly improve the efficiency when searching the trie (to be defined in the next subsection) constructed over all the variable sequences for conjunctions in D.

Later on, by a variable sequence, we always mean a sorted variable sequence. Also, we will use D_i and the variable sequence for D_i interchangeably without causing any confusion.

In addition, for our algorithm, we need to introduce a graph structure to represent all those truth assignments for each D_i (i = 1, ..., n) (called a p^* -graph), under which D_i evaluates to *true*. In the following, however, we first define a simple concept of p-graphs for ease of explanation.

Definition 1. (*p*-graph) Let $\alpha = c_0c_1 \dots c_kc_{k+1}$ be an variable sequence representing a D_i in D as described above (with $c_0 = \#$ and $c_{k+1} = \$$). A *p*-graph over α is a directed graph, in which there is a node for each c_j ($j = 0, \dots, k + 1$); and an edge for (c_j, c_{j+1}) for each $j \in \{0, 1, \dots, k\}$. In addition, there may be an edge from c_j to c_{j+2} for each $j \in \{0, \dots, k - 1\}$ if c_{j+1} is a pair of the form (c, *), where c is a variable name.

In Fig. 1(a), we show such a *p*-graph for $D_1 = \#.(c_2, *).(c_3, *)$ *). $c_1.c_4.(c_5, *).(c_6, *)$. Beside a main path p going from #to \$, and through all the variables in D_1 , there are four offpath edges (edges not on the main path), referred to as spans attached to p, corresponding to $(c_2, *)$, $(c_3, *)$, $(c_5, *)$, and $(c_6, *)$, respectively. Each span is represented by the subpath covered by it. For example, we will use the subpath $\langle v_0,$ $v_1, v_2 >$ (subpath going three nodes: v_0, v_1, v_2) to stand for the span connecting v_0 and v_2 ; $\langle v_1, v_2, v_3 \rangle$ for the span connecting v_2 and v_3 ; $\langle v_4, v_5, v_6 \rangle$ for the span connecting v_4 and v_6 , and $\langle v_5, v_6, v_7 \rangle$ for the span connecting v_6 and v_7 . By using spans, the meaning of '*'s (it is either 0 or 1) is appropriately represented since along a span we can bypass the corresponding variable (then its value is set to 0) while along an edge on the main path we go through the corresponding variable (then its value is set to 1).

In fact, what we want is to represent all those truth assignments for each D_i (i = 1, ..., n) in an efficient way, under which D_i evaluates to *true*. However, *p*-graphs fail to do so since when we go through from a node v to another node u through a span, u must be selected. If u represents a (c, *) for some variable name c, the meaning of this '*' is not properly rendered. It is because (c, *) indicates that c is optional, but going through a span from v to (c, *) makes c always selected. So, the intention of (c, *) is not well implemented.

For this reason, we introduce the concept of p^* -graphs, described as below.

Let $s_1 = \langle v_1, ..., v_k \rangle$ and $s_2 = \langle u_1, ..., u_l \rangle$ be two spans attached on a same path. We say, s_1 and s_2 are overlapped, if $u_1 = v_j$ for some $j \in \{1, ..., k - 1\}$, or if $v_1 = u_{j'}$ for some $j' \in \{1, ..., l - 1\}$. For example, in Fig. 1(a), $\langle v_0, v_1, v_2 \rangle$ and $\langle v_1, v_2, v_3 \rangle$ are overlapped. $\langle v_4 v_5, v_6 \rangle$ and $\langle v_5, v_6, v_7 \rangle$ are also overlapped.

Here, we notice that if we had one more span, $\langle v_3, v_4, v_5 \rangle$, for example, it would be connected to $\langle v_1, v_2, v_3 \rangle$, but not overlapped with $\langle v_1, v_2, v_3 \rangle$. Being aware of this difference is important since the overlapped spans imply the consecutive

TABLE I: Conjunctions represented as sorted variable sequences with start symbol # and end symbol \$ being used as sentinels.

variable sequences	sorted variable sequences
$c_1.(c_2, *).(c_3, *).c_4.(c_5, *).(c_6, *)$	$#.(c_2, *).(c_3, *).c_1.c_4.(c_5, *).(c_6, *).$
$(c_1, *).c_2.(c_3, *).(c_5, *).(c_6, *)$ $(c_1, *).c_2.(c_3, *).(c_4, *).c_5.(c_6, *)$	$#.c_2.(c_3, *).(c_1, *).(c_5, *).(c_6, *).$#.c_2.(c_3, *).(c_1, *).(c_4, *).c_5.(c_6, *).$$
$(c_1, *).(c_2, *).(c_4, *).(c_6, *)$	$#.(c_2, *).(c_1, *).(c_4, *).(c_6, *).$
	$ #.(c_2, *).c_3.(c_1, *).(c_4, *).(c_5, *).c_6.$ #.(c_2, *).(c_3, *).(c_4, *).(c_5, *).$$
	$\begin{array}{c} c_1.(c_2,*).(c_3,*).c_4.(c_5,*).(c_6,*)\\ (c_1,*).c_2.(c_3,*).(c_5,*).(c_6,*)\\ (c_1,*).c_2.(c_3,*).(c_4,*).c_5.(c_6,*) \end{array}$

TABLE II: Appearance frequencies of variables.

variables	c_1	c_2	c_3	c_4	c_5	c_6
appearance frequencies	5/6	6/6	5/6	5/6	5/6	5/6

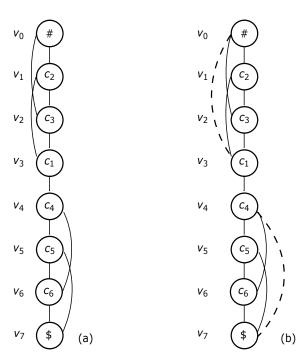


FIG. 1: A *p*-path and a *p**-path.

'*'s, just like $\langle v_1, v_1, v_2 \rangle$ and $\langle v_1, v_2, v_3 \rangle$, which correspond to two consecutive '*'s: $(c_2, *)$ and $(c_3, *)$. Therefore, the overlapped spans exhibit some kind of *transitivity*. That is, if s_1 and s_2 are two overlapped spans, the $s_1 \cup s_2$ must be a new, but bigger span. Applying this operation to all the spans over a *p*-path, we will get a '*transitive closure*' of overlapped spans. Based on this observation, we give the following definition.

Definition 2. $(p^*$ -graph) Let P be a p-graph. Let p be its main path and S be the set of all spans over p. Denote by S^* the 'transitive closure' of S. Then, the p^* -graph with respect to P is the union of p and S^* , denoted as $P^* = p \cup S^*$.

In Fig. 1(b), we show the p^* -graph with respect to the p-graph shown in Fig. 1(a). Concerning p^* -graphs, we have the following lemma.

Lemma 1. Let P^* be a p^* -graph for a conjunction D_i (represented as a variable sequence) in D. Then, each path from # to \$ in P^* represents a truth assignment, under which

D_i evaluate to true.

Proof. (1) Corresponding to any truth assignment σ , under which D_i evaluates to *true*, there is definitely a path from # to \$ in p^* -path. First, we note that under such a truth assignment each variable in a positive literal must be set to 1, but with some '*'s set to 1 or 0. Especially, we may have more than one consecutive '*'s that are set 0, which are represented by a span that is the union of the corresponding overlapped spans. Therefore, for σ we must have a path representing it.

(2) Each path from # to \$ represents a truth assignment, under which D_i evaluate to *true*. To see this, we observe that each path consists of several edges on the main path and several spans. Especially, any such path must go through every variable in a positive literal since for each of them there is no span covering it. But each span stands for a '*' or more than one successive '*'s.

B. Basic algorithm

To find a truth assignment to maximize the number of satisfied D'_{j} s in D, we will first construct a *trie-like* structure G over D, and then search G bottom-up to find answers.

Let P_1^* , P_2^* , ..., P_n^* be all the p^* -graphs constructed for all D_j 's in D, respectively. Let p_j and S_j^* (j = 1, ..., n) be the main path of P_j^* and the transitive closure over its spans, respectively. We will construct G in two steps. In the first step, we will establish a *trie* [13], denoted as T = trie(R) over R= $\{p_1, ..., p_n\}$ as follows.

If |R| = 0, trie(R) is, of course, empty. For |R| = 1, trie(R) is a single node. If |R| > 1, R is split into m (possibly empty) subsets R_1, R_2, \ldots, R_m so that each R_i $(i = 1, \ldots, m)$ contains all those sequences with the same first variable name. The tries: $trie(R_1)$, $trie(R_2)$, ..., $trie(R_m)$ are constructed in the same way except that at the kth step, the splitting of sets is based on the kth variable name (along the global ordering of variables). They are then connected from their respective roots to a single node to create trie(R).

In Fig. 2, we show the trie constructed for the variable sequences shown in the third column of Table I. In such a trie, special attention should be paid to all the leaf nodes each labeled with \$, representing a conjunction (or a subset of conjunctions, which can be satisfied under the truth assignment represented by the corresponding main path.)

The advantage of tries is to cluster common parts of variable sequences together to avoid possible repeated checking. (Then, this is the main reason why we sort variable sequences according to their appearance frequencies.) Especially, this idea can also be applied to the variable subsequences (as will be seen in Section IV-B), over which some dynamical tries can be recursively constructed, leading to a polynomial time algorithm for solving the problem.

Each edge in the trie is referred to as a tree edge. In addition, the variable c associated with a node v is referred to as the label of v, denoted as l(v) = c. Also, we will associate each node v in the trie T a pair of numbers (*pre*, *post*) to speed up recognizing ancestor/descendant relationships of nodes in T, where *pre* is the order number of v when searching T in preorder and *post* is the order number of v when searching Tin postorder.

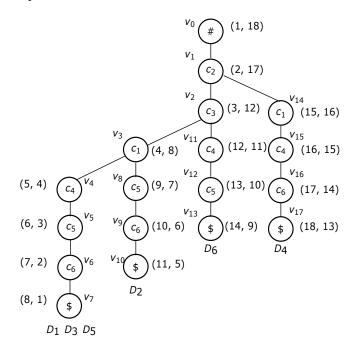


FIG. 2: A trie and tree encoding.

These two numbers can be used to characterize the ancestordescendant relationships in T as follows.

- Let v and v' be two nodes in T. Then, v' is a descendant of v iff pre(v') > pre(v) and post(v') < post(v).

For the proof of this property of any tree, see Exercise 2.3.2-20 in [12].

For instance, by checking the label associated with v_2 against the label for v_9 in Fig. 2, we see that v_2 is an ancestor of v_9 in terms of this property. We note that v_2 's label is (3, 12) and v_9 's label is (10, 6), and we have 3 < 10 and 12 > 6. We also see that since the pairs associated with v_{14} and v_6 do not satisfy the property, v_{14} must not be an ancestor of v_6 and *vice versa*.

In the second step, we will add all S_i^* (i = 1, ..., n) to the trie T to construct a trie-like graph G, as illustrated in Fig. 3. This trie-like graph is constructed for all the variable sequences given in Table I, in which each span is associated with a set of numbers used to indicate what variable sequences the span belongs to. For example, the span $\langle v_0, v_1, v_2 \rangle$ (in Fig. 3) is associated with three numbers: 1, 5, 6, indicating that the span belongs to 3 conjunctions: D_1 , D_5 , and D_6 . But no numbers are associated with any tree edges.

In addition, each p^* -graph itself is considered to be a simple trie-like graph.

From Fig. 3, we can see that although the number of truth assignments for D is exponential, they can be represented by a graph with polynomial numbers of nodes and edges. In fact, in a single p^* -graph, the number of edges is bounded by $O(n^2)$. Thus, a trie-like graph over $m p^*$ -graphs has at most $O(n^2m)$ edges.

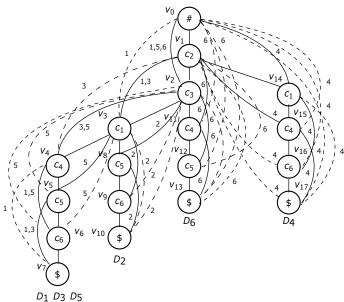


FIG. 3: A trie-like graph G.

In a next step, to find the answer, we will search G bottomup level by level. First of all, for each leaf node, we will figure out all its parents. Then, all such parent nodes will be categorized into different groups such that the nodes in the same group will have the same label (variable name), which enables us to recognizes all those conjunctions which can be satisfied by a same assignment efficiently. All the groups containing only a single node will not be further explored. (That is, if a group contains only one node v, the parent of v will not be checked.) Next, all the nodes with more than one node will be explored. We repeat this process until we reach a level at which each group contains only one node. In this way, we will find a set of subgraphs, each rooted at a certain node v, in which the nodes at the same level must be labeled with the same variable name. Then, the path in the trie from the *root* to v and any path from v to a leaf node in the subgraph correspond to an assignment satisfying all the conjunctions labeling a leaf node in it.

See Fig. 4 for illustration.

In Fig. 4, we show part of the bottom-up process of searching the trie-like graph G shown in Fig. 3.

step 1: The leaf nodes of G are v₇, v₁₀, v₁₃, v₁₇ (see level 1), representing the 6 variable sequences in D shown in

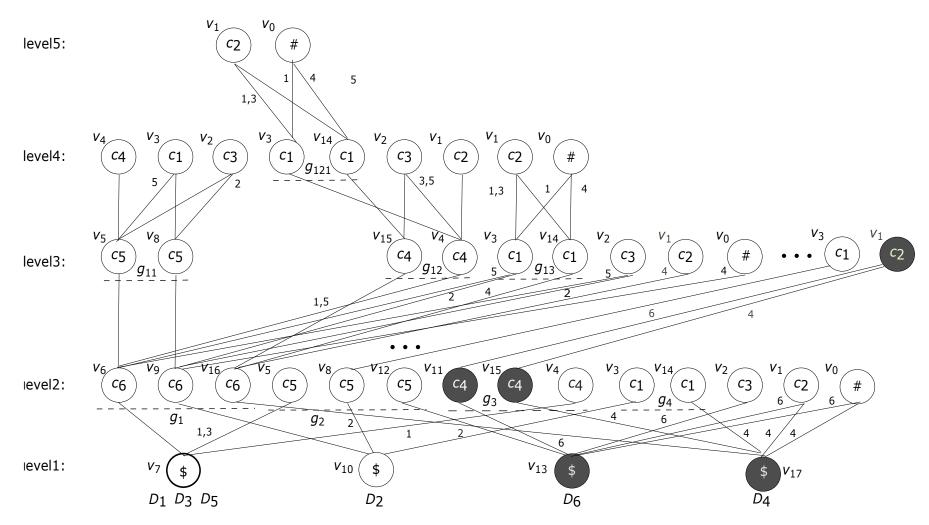


FIG. 4: Illustration for the layered representation G' of G.

Table I, respectively. (Especially, node v_7 alone represents three of them: D_1 , D_3 , D_5 .) Their parents are all the remaining nodes in G (see level 2 in Fig. 4). Among them, v_6 , v_9 , v_{16} are all labeled with the same variable name ' c_6 ' and will be put in a group g_1 . The nodes v_5 , v_8 , and v_{15} are labeled with ' c_5 ' and will be put in a second group g_2 . The nodes v_4 , v_{11} , and v_{15} are labeled with ' c_4 ' and will be put in the third group g_3 . Finally, the nodes v_3 and v_{14} are labeled with ' c_1 ' and are put in group g_4 . All the other nodes: v_0 , v_1 , v_2 each are differently labeled and therefore will not be further explored.

- step 2: The parents of the nodes in all groups g_1 , g_2 , g_3 , and g_4 will be explored. We first check g_1 . The parents of the nodes in g_1 are shown at level 3 in Fig. 4. Among them, the nodes v_5 and v_8 are labeled with ' c_5 ' and will be put in a same group g_{11} ; the nodes v_4 and v_{15} are labeled with ' c_4 ' and put in another group g_{12} ; the nodes v_3 and v_{14} are labeled with ' c_1 ' and put in group g_{13} . Again, all the remaining nodes are differently labeled and will not be further considered. The parents of g_2 , g_3 , and g_4 will be handled in a similar way.
- step 3: The parents of the nodes in g_{11} , g_{12} , g_{13} , as well as the parents of the the nodes in any other group whose size is larger than 1 will be checked. The parents of the nodes in g_{11} are v_2 , v_3 , and v_4 . They are differently labeled and will not be further explored. However, among the parents of the nodes in group g_{12} , v_4 and v_{15} are labeled with ' c_1 ' and will be put in a group g_{121} . The parents of the nodes in g_{13} are also differently labeled and will not be searched. Again, the parents of all the other groups at level 3 in Fig. 4 will be checked similarly.
- step 4: The parents of the nodes in g_{121} and in any other groups at level 4 in Fig. 4 will be explored. Since the parents of the nodes in g_{121} are differently labeled the whole working process terminates if the parents of the nodes in any other other groups at this level are also differently labeled.

We call the graph illustrated in Fig. 4 a layered representation G' of G. From this, a maximum subset of conjunctions satisfied by a certain truth assignment represented by a subset of variables that are set to 1 (while all the remaining variables are set to 0) can be efficiently calculated. As mentioned above, each node which is the unique node in a group will have no parents. We refer to such a node as a *s*-*root*, and the subgraph made up of all nodes reachable from the *s*-*root* as a rooted subgraph. For example, the subgraph made up of the blackened nodes in Fig. 4 is one of such subgraphs.

Denote a rooted subgraph rooted at node v by G_v . In G_v , the path labels from v to a leaf node are all the same. Then, any conjunction D_i associated with a leaf node u is satisfied by a same truth assignment σ :

 $\sigma = \{ \text{the lables on the path } P \text{ from } v \text{ to } u \} \cup \{ \text{the labels on the path from the the root of the whole trie to } v \},$

if any edge on P is a tree edge or the set of numbers assiciated with it contains i. We call this condition the

assignment condition.

For instance, in the rooted subgraph mentioned above (represented by the blackened nodes in Fig. 4), we have two root-to-leaf paths: $v_1 \stackrel{6}{\rightarrow} v_{11} \stackrel{6}{\rightarrow} v_{13}, v_1 \stackrel{4}{\rightarrow} v_{15} \stackrel{4}{\rightarrow} v_{17}$, with the same path label; and both satisfy the *assignment condition*. Then, this rooted subgraph represents a subset: $\{D_4, c_6\}$, which are satisfied by a truth assignment: $\{c_2, c_4\} \cup \{c_2\} = \{c_2, c_4\}$ (i.e., $\{c_2 = 1, c_4 = 1, c_1 = 0, c_3 = 0, c_5 = 0, c_6 = 0\}$)

Now we consider the node v_4 at level 4 in Fig. 4. The rooted subgraph rooted at it contains only one path $v_4 \rightarrow v_5$ $\rightarrow v_6$, where each edge is a tree edge and v_6 represents $\{D_1, D_3, c_5\}$. This path corresponds to a truth assignment $\sigma = \{c_4, c_5, c_6\} \cup \{c_1, c_2, c_3\} = \{c_1, c_2, c_3, c_4, c_5, c_6\}$ (i.e., $\sigma = \{c_1 = 1, c_2 = 1, c_3 = 1, c_4 = 1, c_5 = 1, c_6 = 1\}$), showing that under σ : D_1 , D_3 , D_5 evaluate to *true*, which are in fact a maximum subset of satisfied conjunctions in D. From this, we can deduce that in the formula C we must also have a maximum set of three satisfied clauses. Also, according to σ , we can quickly find those three satisfied clauses in C.

In terms of the above discussion, we give the following algorithm. In the algorithm, a *stack* S is used to explore G to form the layered graph G'. In S, each entry is a subset of nodes labeled with a same variable name. Initially, $S = \emptyset$.

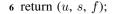
Algorithm 1: SEARCH(G)				
Input : a trie-like graph G.				
Output: a largest subset of conjunctions satisfying a				
certain truth assignment.				
1 $G' := \{ all leaf nodes of G \}; g := \{ all leaf nodes of G \}; $				
2 push(S, g); (* find the layered graph G' of G *)				
3 while S is not empty do				
$4 \qquad g := \operatorname{pop}(S);$				
5 find the parents of each node in g ; add them to G' ;				
6 divide all such parent nodes into several groups:				
$g_1, g_2,, g_k$ such that all the nodes in a group				
with the same label;				
7 for each $j \in \{1,, k\}$ do				
8 if $ g_j > 1$ then				
9 push (S, g_j) ;				
10 return $findSubset(G')$;				

The algorithm can be divided into two parts. In the first part (lines 2 - 12), we will find the layered representation G' of G. In the second part (line 13), we call subprocedure *findSubset*(), by which we check all the rooted subgraphs to find a truth assignment such that the satisfied conjunctions are maximized. This is represented by a triplet (u, s, f), corresponding to a rooted subgraph G_u rooted at u in G'. Then, the variable names represented by the path from the root of the whole trie to u and the variable names represented by any path in G' make up a truth assignment that satisfies a largest subset of conjunctions stored in f, whose size is s.

Concerning the correctness of the algorithm, we have the following proposition.

Algorithm 2: findSubset(G')

Input : a layered graph G'.Output: a largest subset of conjunctions satisfying a
certain truth assignment.1 $(u, s, f) := (null, 0, \emptyset);$ (* find a truth assignment
satisfying a maximum subset of conjunctions. \emptyset
represents an empty set.*)2 for each rooted subgraph G_v do3determine the subset D' of satisfied conjunctions
in $G_v;$ 4if |D'| > s then
55 $\lfloor u := v; s := |D'|; f := D';$



Proposition 2. Let D be a formula in DNF. Let G be a trie-like graph created for D. Then, the result produced by SEARCH(G) must be a truth assignment satisfying a maximum subset of conjunctions in D.

Proof. By the execution of SEARCH(G), we will first generate the layered reprentation G' of G. Then, all the rooted subgraphs in G' will be checked. By each of them, we will find a truth assignment satisfying a subset of conjunctions, which will be compared with the largest subset of conjunctions found up to now. Only the larger between them is kept. Therefore, the result produced by SEARCH(G) must be correct.

IV. IMPROVEMENTS

A. Redundancy analysis

The working process of constructing the layered representation G' of G does a lot of redundant work, but can be effectively removed by interleaving the process of *SEARCH* and *findSubset* in some way. We will recognize any rooted subgraph as early as possible, and remove the relevant nodes to avoid any possible redundancy. To see this, let us have a look at Fig. 5, in which we illustrate part of a possible layered graph, and assume that from group g_1 we generate another two groups g_2 and g_3 . From them a same node v_3 will be accessed. This shows that the number of the nodes at a layer in G' can be larger than O(nm) (since a node may appear more than once.)

Fortunately, such kind of repeated appearance of a node can be avoided by applying the *findSubset* procedure multiple times during the execution of *SEARCH()* with each time applied to a subgraph of G', which represents a certain truth assignment satisfying a subset of conjunctions that cannot be involved in any larger subset of satisfiable conjunctions.

For this purpose, we need first to recognize what kinds of subgraphs in a trie-like graph G will lead to the repeated appearances of a node at a layer in G'.

In general, we distingush among three cases, by which we assume two nodes u and v respectively appearing in g_2 and g_3 (in Fig. 5), with $v_3 \rightarrow u$, $v_3 \rightarrow v \in G$.

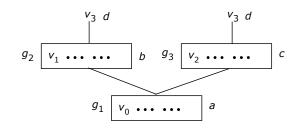


FIG. 5: A possible part in a layered graph G'.

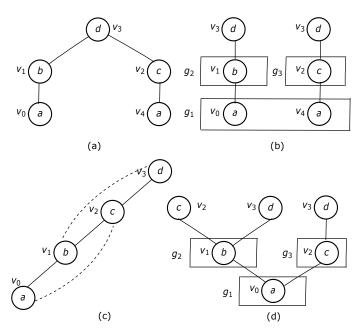


FIG. 6: Two reasons for repeated appearances of nodes at a level in G'.

- Case 1: u and v appear on different paths in G, as illustrated in Fig. 6(a)), in which nodes v_1 and v_2 are differently labelled. Thus, when we create the corresponding layered representation, they will belong to different groups, as shown in Fig. 6(b), matching the pattern shown in Fig. 5.
- Case 2: u and v appear on a same path in G, as illustrated in Fig. 6(c)), in which two nodes v_1 and v_2 appear on a same path (and then must be differently labelled.) Hence, when we create the corresponding layered representation, they definitely belong to different groups, as illustrated in Fig. 6(d), also matching the pattern shown in Fig. 5.
- Case 3: The combination of Case 1 and Case 2. To know what it means, assume that in g₁ (in Fig. 5) we have two nodes u and u' with u → v₃ and u' → v₃. Thus, if u and v appear on different paths, but u' and v on a same path in T, then we have Case 3, by which Case 1 and Case 2 occur simuteneously by a repeated node at a certain layer in G'.

Case 1 and Case 2 can be efficiently differentiated from each other by using the tree encoding, as illuatrated in Fig. 2. In Case 1 (as illustrate in Fig. 6(a) and (b)), a node v which appears more than once at a level in G' must be a *branching* node (i.e., a node with more than one child) in T. Thus, each subset of conjunctions represented by all those substrees repectively rooted at the same-labelled children of v must be a largest subset of conjunctions that can be satisfied by a truth assignment with v (or say, the variable represented by v) being set to *true*. Therefore, we can merge all the repeated nodes to a single one and call *findSubset*() immediatly to find all such subsets for all the children of v.

In Case 2 (as illustrated in Fig. 6(c) and (d)), some more effort should be made. In this case, the multiple appearances of a node v at a level in G' correspond to more than one descendants of v on a same path in $T: v_1, v_2, ..., v_k$ for some k > 1. (As demonstrated in Fig. 6(c), both v_1 and v_2 are v_3 's descendants.) Without loss of generality, assume that $v_1 \leftarrow v_2 \leftarrow ... \leftarrow v_k$, where $v_i \leftarrow v_{i+1}$ represents that v_i is a descendant of v_{i+1} ($1 \le i \le k - 1$).

In this case, we will merge the multiple appearances of v to a single appearance of v and connect v_k to v. Any other v_i $(i \in \{1, 2, ..., k-1\})$ will be simply connected to v if the following condition is satisfied.

- v_i appears in a group which contains at least another node u such that u's parent is different from v, but with the same label as v.

Otherwise, v_i $(i \in \{1, 2, ..., k-1\})$ will not be connected to v. It is because if the condition is not met the truth assignment represented by the path in G, which contains the span (v, v_i) , cannot satisfy any two or more conjunctions. But the single satisfied conjunction is already figured out when we create the trie at the very beginning. However, we should know that this checking is only for efficiency. Whether doing this or not will not impact the correctness of the algorithm or the worst-case running time analysis.

Based on Case 1 and Case 2, Case 3 is easy to handle. We only need to check all the children of the repeated nodes and carefully distinguish between Case 1 and Case 2 and handle them differently.

See Fig. 4 and 7 for illustration.

First, we pay attention to g_1 and g_2 at level 2 in Fig. 4, especially nodes v_6 and v_9 in g_1 , and v_8 in g_2 , which match the pattern shown in Fig. 5. As we can see, v_6 and v_8 are on different paths in T and then we have Case 1. But v_9 and v_8 are on a same path, which is Case 2. To handle Case 1, we will search along two paths in $G': v_3 \xrightarrow{1,5} v_6 \rightarrow v_7$ (labeled with $\{D_1, D_3, D_5\}$), $v_3 \rightarrow v_8 \rightarrow v_{10}$ (labeled with $\{D_2\}$), and find a subset of three conjunctions $\{D_1, D_5, D_2\}$, satisfied by a truth assignment: $\{c_1 = 1, c_2 = 1, c_3 = 1, c_4 = 0, c_5 = 0, c_6 = 1\}$. To handle Case 2, we simply connect v_8 to the first appearance of v_3 as illustrated in Fig. 7 and then eliminate second appearance of v_3 from G'.

B. Improved algorithm

In terms of the above discussion, the method to generate G' should be changed. We will now generate G' level by level.

After a level is created, the repeated appearances of nodes will be checked and then eliminated. In this way, the number of nodes at each layer can be kept $\leq O(nm)$.

However, to facilitate the recognition of truth assignments for the corresponding satisfied conjunctions, we need a new concept, the so-called *reachable subsets* of a node v through spans, denoted as RS_v .

Definition 3. (reachable subsets through spans) Let v be a repeated node of Case 1. Let u be a node on the tree path from *root* to v in G (not including v itself). A reachable subset of u through spans are all those nodes with a same label c in different subgraphs in G[v] (subgraph rooted at v) and reachable from u through a span, denoted as $RS_u[c]$.

For instance, for node v_2 in Fig. 3 (which is on the tree path from *root* to v_3 (a repeated node of Case 1), we have two *RSs*:

$$- RS_{v_2}[c_5] = \{v_5, v_8\},\$$

- $RS_{v_2}[c_6] = \{v_6, v_9\}.$

We have $RS_{v_2}[c_5]$ due to two spans $v_2 \xrightarrow{5} v_5$ and $v_2 \xrightarrow{2} v_8$ going out of v_2 , respectively reaching v_5 and v_8 on two different p^* -graphs in $G[v_3]$ with $l(v_5) = l(v_8) = c_5$. We have $RS_{v_2}[c_6]$ due to another two spans going out of $v_2: v_2 \xrightarrow{5} v_6$ and $v_2 \xrightarrow{2} v_9$ with $l(v_6) = l(v_9) = c_6$.

In general, we are interested only in RS_v 's with $|RS_v| \ge 2$. So, in the subsequent discussion, by an RS_v , we mean an RS_v with $|RS_v| \ge 2$.

The definition of this concept for a repeated node v of Case 1 is a little bit different from any other node on the tree path (from *root* to v). Specifically, each of its *RS*s is defined to be a subset of nodes reachable from a span or from a tree edge. So for v_3 we have:

$$- RS_{v_3}[c_5] = \{v_5, v_8\},\$$

$$- RS_{v_3}[c_6] = \{v_6, v_9\},\$$

respectively due to $v_3 \xrightarrow{5} v_5$ and $v_3 \rightarrow v_8$ going out of v_3 with $l(v_6) = l(v_8) = c_5$; and $v_3 \xrightarrow{5} v_6$ and $v_3 \xrightarrow{2} v_9$ going out of v_3 with $l(v_6) = l(v_8) = c_6$.

Based on the concept of reachable subsets through spans, we are able to define another more important concept, upper boundaries, given below.

Definition 4. (upper boundaries) Let v be a repeated node of Case 1. Let $G_1, G_2, ..., G_k$ be all the subgraphs rooted at a child of v in G. Let $RS_{v_i}[c_j]$ (i = 1, ..., l; j = 1, ..., q for some l, q) be all the reachable subsets through spans. An upper boundary (denoted as *upBound*) with respect to v is a subset of nodes $\{u_1, u_2, ..., u_f\}$ with the following properties:

- 1) Each u_i $(1 \le i \le l)$ appears in some G_j $(1 \le j \le k)$.
- 2) For each pair u_i , u_j $(i \neq j)$ they are not related by the ancestor/descendant relationship.
- 3) Each u_i (i = 1, ..., l) is in some $RS_q[c_r]$. But there is no any other $RS_{q'}[c_{r'}]$, containing a node at a higher position than u_i (or say, a node closer to the *root* than u_i) in the same subgraph.

Fig. 8 gives an intuitive illustration of this concept.

As a concrete example, consider v_5 and v_8 in Fig. 3. They make up an upBound with respect to v_3 (repeated

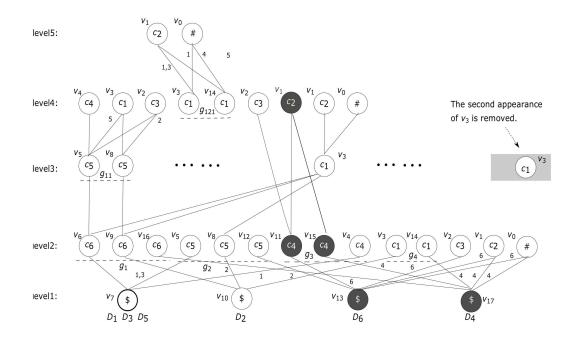


FIG. 7: Illustration for removing repeated nodes.

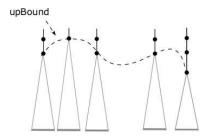


FIG. 8: Illustration for upBounds.

node of Case 1). Then, we will construct a trie-like graph over two subgraphs, rooted at v_5 and v_8 , respectively. Then, we make a recursive call of the algorithm over such a newly constructed trie-like subgraph to recognize some more subsets of conjunctions which can be satisfied by a same truth assignment. Here, however, v_4 is not included since the truth assignment with v_4 being set to *true* satisfies only the conjunctions associated with leaf node v_{10} . This has already been determined when the initial trie is built up. In fact, the purpose of upper boundaries is to take away the nodes like v_4 from the subsequent computation.

Specifically, the following operations will be carried out when encounteing a repeated node v of Case 1.

- Calculate all RSs with respect v.
- Calculate the upBound in terms of RSs.
- Make a recursive call of the algorithm over all the p*subgraphs each starting from a node on the corresponding

upBound.

• Merge the repeated nodes of Case 1 to a single one at the corresponding layer in G'.

See the following example for illustration.

Example 1. When checking the repeated node v_3 in the bottom-up search process, we will calculate all the reachable subsets through spans with respect to v_3 as described above: $RS_{v_2}[c_5]$, $RS_{v_2}[c_6]$, $RS_{v_3}[c_5]$, and $RS_{v_3}[c_6]$. In terms of these reachable subsets through spans, we will get the corresponding upBound $\{v_5, v_8\}$. Node v_4 (above the upBound) will not be involved by the recursive execution of the algorithm.

Concretely, when we make a recursive call of the algorithm, applied to two subgraphs: G_1 - rooted at v_5 , and G_2 - rooted at v_8 (see Fig. 9(a)), we will first construct a trie-like graph as shown in Fig. 9(b). Here, we notice that the subset associated with its unique leaf node is $\{D_2, D_5\}$, instead of $\{D_1, D_2, D_3, D_5\}$. It is because the number associated with span $v_2 \xrightarrow{5} v_5$ is 5 while the number associated with span $v_2 \xrightarrow{2} v_8$ is 2.

By searching the trie-like graph shown in Fig. 9(b), we will find the truth assignment satisfying $\{D_2, D_5\}$. This truth assignment is represented by a path consisting three parts: the tree path from *root* to v_2 , the span $v_2 \xrightarrow{5} v_5$, the subpath v_5 to v_7 . So the truth assignment is $\{c_1 = 0, c_2 = 1, c_3 = 1, c_4 = 0, c_5 = 1, c_6 = 1\}$.

We remember that when generating the trie T over the main paths of the p^* -graphs over the variable sequences shown in Table I, we have already found a subset of conjunctions $\{D_1, D_3, D_5\}$, which can be satisfied by a truth assignment

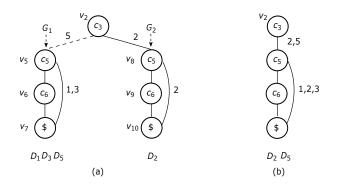


FIG. 9: Illustration for recursive call of the algorithm.

represented by the corresponding main path. This is larger than $\{D_2, D_5\}$. Therefore, $\{D_2, D_5\}$ should not be kept around and this part of computation is futile. However, this kind of useless work can be avoided by performing a pre-checking: if the number of p^* -subgraphs, over which the recursive call of the algorithm will be invoked, is smaller than the size of the partial answer already obtained, the recursive call of the algorithm should not be conducted.

In terms of the above discussion, we change *SEARCH*() to a recursive algorithm shown below.

Algorithm 3: SEARCH(G)				
Input : a trie-like subgraphs G.				
Output: a largest subset of conjunctions satisfying a				
certain truth assignment.				
1 assume that the height of G is m ;				
2 let $L_1 = \{ all the leaf nodes of G \};$				
3 for $i = 1$ to $m - 1$ do				
4 generate L_{i+1} from L_i ; (*each node in L_{i+1} is a				
parent of some nodes in L_i^*)				
5 for each repeated node v in L_{i+1} do				
6 Case 1: calculate RSs with respect to v and the				
corresponding upBound; let D be the set of				
all the subgraphs each rooted at a node on				
upBound; generate a trie-like subgraph D'				
over D ; $D' = \{v\} \cup D'$; call SEARCH(D');				
Merge all the appearances of v to a single				
one;				
7 Case 2: merge all the multiple appearances of				
v to a single node;				
8 Case 3: distinguish between the nodes of Case				
1 and the nodes of Case 2; and handle them				
differently;				
9 denote by G' the generated layered graph;				
9 denote by G the generated layered graph, 10 return $findSubset(G')$;				

The improved algorithm (Algorithm 3) works in a quite different way from Algorithm 1. Concretely, G' will be created level by level (see line 4), and for each created level all the multiple appearances of nodes v will be recognized and

handled according to the three cases described in the previous subsection (see lines 5 - 8). Especially, in Case 1, we will first create the corresponding upBound L with respect to v, and then generate a trie-like graph D' over all those trie-like subgraphs each rooted at a node on L. Next, v will be added to D' as its root. Finally, a recursive call to the algorithm on D' will be invoked.

In Case 2, all the repeated nodes will be simply merged together while in Case 3 the repeated nodes will be handled according to both Case 1 and Case 2.

Besides, $D' = \{v\} \cup D'$ in line 6 is a simplified representation of an operation, by which we add not only node v, but also the corresponding edges to D'.

The sample trace given in the following example helps for illustration.

Example 2. When applying SEARCH() to the p^* -graphs shown in Fig. 3, we will encounter three repeated nodes of Case 1: v_3 , v_2 , and v_1 .

- Checking v_3 . As shown in Example 1, by this checking, we will find a subset of two conjunctions $\{D_2, D_5\}$ satisfied by a truth assignment $\{c_1 = 0, c_2 = 1, c_3 = 1, c_4 = 0, c_5 = 1, c_6 = 1\}$. However, when creating *T* at the very beginning, a subset of conjunctions $\{D_1, D_2, D_5\}$ has already been found (see node v_7 in Fig. 2), which can be satisfied by a same truth assignment: $c_1 = 1, c_2$ $= 1, c_3 = 1, c_4 = 1, c_5 = 1, c_6 = 1$. (See the path from the root to v_7 in Fig. 2.) Since $\{D_1, D_2, D_5\}$ is larger than than $\{D_2, D_5\}$, the result obtained by this checking should not be kept around.
- Checking v_2 . When we encounter this repeated node of Case 1 during the generation of G', we will find two subgraphs in $G[v_2]$, respectively rooted at v_3 and v_{11} , as shown in Fig. 10.

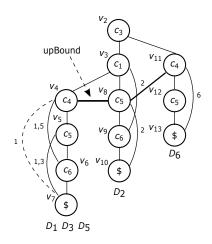


FIG. 10: Two subgraphs in $G[v_2]$ and a upBound.

With respect to v_2 , we will first calculate all the relevant reachable subsets through spans for all the nodes on the tree path from *root* to v_2 in G. Altogether we can figure out five reachable subsets through spans shown below. Among them, associated with v_1 (on the tree path from *root* to v_2 in Fig. 3), we have

$$-RS_{v_1}[c_4] = \{v_4, v_{11}\},\$$

due to the following two spans (see Fig. 3):

$$- \{ v_1 \xrightarrow{3} v_4, v_1 \xrightarrow{6} v_{11} \}.$$

Associated with v_2 (the repeated node itself) have we the following four reachable subsets through spans:

$$\begin{array}{l} - RS_{v_2}[c_4] = \{v_4, v_{11}\}, \\ - RS_{v_2}[c_5] = \{v_5, v_8, v_{12}\}, \\ - RS_{v_2}[c_6] = \{v_6, v_9\}, \\ - RS_{v_2}[\$] = \{v_{10}, v_{13}\}, \end{array}$$

due to four groups of spans shown below:

In terms of these reachable subsets through spans, we can establish the corresponding upper boundary $\{v_4, v_8, v_{11}\}$ (which is illustrated as a thick line in Fig. 10). Then, we can determine over what subgraphs a trie-like graph will be established, on which the algorithm will be recursively executed.

In Fig. 11(a), we show the trie-like graph built over the three p^* -subgraphs (starting respectively from v_4 , v_8 , v_{11} on the upBound shown in Fig. 10), in which v_{4-11} stands for the merging of v_4 and v_{11} , and v_{5-12} for the merging of v_5 and v_{12} . Especially, v_2 is involved as a braching node, working as a bridge between the newly contructed trie-like graph and the rest part of G. (See operation $D' = \{v\} \cup D'$ in line 6 of Alrorithm 3.)

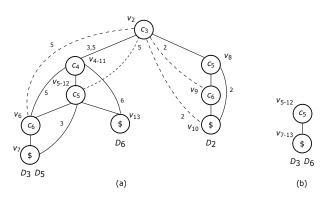


FIG. 11: A trie-like graph and a path.

By a recursive call of *SEARCH*(), we will create its layed graph as shown in Fig. 12. At level 2 in Fig. 12, we can see

a repeated nodes of Case 1: node v_{5-12} . Then, we will make a recursive call of the algorithm, generating an upBound $\{v_7, v_{13}\}$. Accordingly, we will find a single path as shown in Fig. 11(b), by which we can figure out another largest subset of conjunctions $\{D_3, D_6\}$, which can be satisfied by a certain truth assignment. We notice that the subset associated with this path is $\{D_3, D_6\}$, instead of $\{D_3, D_5, D_6\}$. It is because the span from v_{5-12} to v_7 (in Fig. 11(a)) is labeled with 3 and D_5 should be removed.

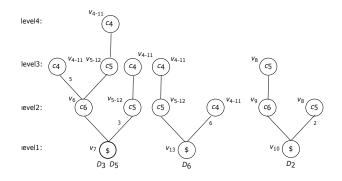


FIG. 12: A naive bottom-up search of G.

When we encounter the second repeated node v_2 , we will create a set of *RS*'s shown below:

- $RS_{v_1} = \emptyset$, (Note that any RS with |RS| < 2 will not be considered.)
- $RS_{v_2}[c_5] = \{v_{5-12}, v_8\}$, (due to the span $v_2 \xrightarrow{5} v_{5-12}$ and the tree edge $v_2 \rightarrow v_8$.)
- $RS_{v_2}[c_6] = \{v_6, v_9\}$, (due to the spans $v_2 \xrightarrow{5} v_6$ and $v_2 \xrightarrow{2} v_9$.)

In terms of these *RSs*, we construct the corresponding upBound $\{v_{5-12}, v_8\}$, and create a trie-like graph as shown in Fig. 13(a). The only branching node in this graph is v_{5-12-8} . Checking this node, we will finally get a single path as shown in Fig. 13(b), indicating a new subset of conjunctions which can be satisfied by a certain truth assignment.

 V_2 (3) V_5-12-8 (5) V_{5-12-8} (5) V_{5-12-8} (5) V_{5-12-8} (5) V_{5-12-8} (5) V_{6-9} (6) V_{7-10} (5) D_2 (b) D_2 (b)

FIG. 13: Illustration for the recursive execution of the algorithm.

In the whole working process, a simple but very powerful heuristics can be used to improve efficiency. Let α be the

size of the largest subset of conjunctions found up to now, which can be satisfied by a certain truth assignment. Then, any recursive call of the algorithm over a smaller than α subset of p^* -subgraphs will be surpressed.

After v_2 is removed from the corresponding levels in G', the next repeated node v_1 of Case 1 will be checked in a way similar to v_3 and v_2 .

Concerning the correctness of Algorithm 3, we have the following proposition.

Proposition 3. Let G be a trie-like graph established over a logic formula in DNF. Applying Algorithm 3 to G, we will get a maximum subset of conjunctions satisfying a certain truth assignment.

Proof. To prove the proposition, we first show that any subset of conjunctions found by the algorithm must be satisfied by a same truth assignment. This can be observed by the definition of *RS*s and the corresponding upBounds.

Then, we need to show that any subset of conjunctions, which can be satisfied by a certain truth assignment, can be found by the algorithm. For this purpose, consider a subset of conjunctions D' which can be satisfied by a truth assignment represented by a path

 $v_1 \rightarrow v_2 \dots v_{i-1} \rightarrow v_i \rightarrow v_j \dots \rightarrow v_m,$

in which $v_i \rightarrow v_j$ corresponds to a span. According to the definition of *RSs*, the algorithm will find this path. This analysis can be extended to general cases that a path contains one or more spans.

V. TIME COMPLEXITY ANALYSIS

The total running time of the algorithm consists of three parts.

The first part τ_1 is the time for computing the frequencies of variable appearances in *D*. Since in this process each variable in a D_i is accessed only once, $\tau_1 = O(nm)$.

The second part τ_2 is the time for constructing a trie-like graph G for D. This part of time can be further partitioned into three portions.

- τ₂₁: The time for sorting variable sequences for D_i's. It is obviously bounded by O(nmlog₂ m).
- τ₂₂: The time for constructing p*-graphs for each D_i (i = 1, ..., n). Since for each variable sequence a transitive closure over its spans should be first created and needs O(m²) time, this part of cost is bounded by O(nm²).
- τ_{23} : The time for merging all p^* -graphs to form a trie-like graph G, which is also bounded by $O(nm^2)$.

The third part τ_3 is the time for searching G to find a maximum subset of conjunctions satisfied by a certain truth assignment. It is a recursive procedure. To analyze its running time, therefore, a recursive equation should established. Let l = nm (the upper bound on the number of nodes in T). Assume that the average outdegree of a node in T is d. Then the average time complexity of τ_3 can be characterized by the following recurrence based on an observation that for each branching node a recursive call of the algorithm will be performed:

$$\Gamma(l) = \begin{cases} O(1), & \text{if } l \leq \text{a constant,} \\ \\ \sum_{i=1}^{\lceil \log_d l \rceil} d^i \Gamma(\frac{l}{d^i}) + O(l^2 m), & \text{otherwise.} \end{cases}$$
(4)

Here, in the above recursive equation, $O(l^2m)$ is the cost for generating all the reachable subsets of a node through spans and upper boundries, together with the cost for generating all the trie-like subgraphs for each recursive call of the algorithm. We notice that the size of all the *RSs* together is bounded by the number of spans in *G*, which cannot ne larger than O(lm).

From (4), we can get the following inequality:

$$\Gamma(l) \le d \cdot \log_d l \cdot \Gamma(\frac{l}{d}) + O(l^2 m).$$
⁽⁵⁾

Solving this inequality, we will get

$$\begin{split} \Gamma(l) &\leq d \cdot \log_{d} l \cdot \Gamma(\frac{l}{d}) + O(l^{2}m) \\ &\leq d^{2}(\log_{d} l)(\log_{d} \frac{l}{d})\Gamma(\frac{l}{d^{2}}) + (\log_{d} l) l^{2}m + l^{2}m \\ &\leq \dots \dots \\ &\leq d^{\lceil \log_{d}^{l} \rceil}(\log_{d} l) (\log_{d}(\frac{l}{d})) \dots (\log_{d} \frac{l}{d^{\lceil \log_{d}^{l} \rceil}}) \\ &+ l^{2}m((\log_{d} l)(\log_{d}(\frac{l}{d})) \dots (\log_{d} \frac{l}{d^{\lceil \log_{d}^{l} \rceil}}) + \dots + \log_{d} l + 1) \\ &\leq O(l(\log_{d} l)^{\log_{d} l} + O(l^{2}m(\log_{d} l)^{\log_{d} l}) \\ &\sim O(l^{2}m (\log_{d} l)^{\log_{d} l}). \end{split}$$

$$\end{split}$$

$$\tag{6}$$

Thus, the value for τ_3 is $\Gamma(l) \sim O(l^2 m (\log_d l)^{\log_d l})$.

From the above analysis, we have the following proposition.

Proposition 4. *The average running time of our algorithm is bounded by*

$$\Sigma_{i=1}^{3} \tau_{i} = O(nm) + (O(nm \log_{2} m) + 2 \times O(nm^{2})) + O(l^{2}m (\log_{d} l)^{\log_{d} l})$$
(7)
= $O(n^{2}m^{3}(\log_{d} nm)^{\log_{d} nm}).$

But we remark that if d = 1, we can immediately determine the maximum subset of satisfied conjunctions. It is just the set of conjunctions associated with the leaf node of the unique p^* graph.

Thus, it is reasonable to assume that we have d > 1 in (7). The upper bound given above is much larger than the actual running time and cannot properly exhibit the quality of the algorithm. In the following, we give a worst-case time analysis which shows a much better running time complexity.

First, we notice that in all the generated trie-like subgraphs, the number of all the branching nodes is bounded by O(nm).

But each branching node may be involved in at most O(n) recursive calls (see the analysis given below) and for each recursive call at most $O(nm^2)$ time can be required to create the corresponding trie-like subgraph. Thus, the worst-case time complexity of the algorithm is bounded by $O(n^3m^3)$.

We need to make clear that each branching node can be involved at most in O(n) recursive calls. For this, we have the following analysis. Let v be a top branching node, which does not have any ancestor branching node. Let P be a longest path from *root* through v to a leaf node in G. Then, corresponding to each descendant u of v on P, we may have a recursive call on a set of subgraphs each rooted at a node on the upBound with respect to v (see line 6 of Algorithm 3). Thus, in the worst case, v can be involved in n - 1 recursive calls. We call all such recursive calls a v-recursion. Now, we consider another branching node v', which is a descendant of v. But between v and v' there is not any other branching node. For the same reason, v' can be involved in n - 2 recursive calls. But it could also be involved in a v-recursion. So, v' can be involved at most in n - 2 + 1 = n - 1 recursive calls. Further, let v'' be a descedant branching node of v'. Then, v'' can also be involved in n - 1 recursive calls according to the above analysis. It is because besides n - 3 recursive calls involving v'', v'' can also be involved in a v-recursion and a v'-recursion.

In a similar way, we can analyze all the other branching nodes.

VI. CONCLUSIONS

In this paper, we have presented a new method to solve the 2-MAXSAT problem. The worst-case time complexity of the algorithm is bounded by $O(n^3m^3)$, where n and m are respectively the numbers of clauses and variables of a logic formula C (over a set V of variables) in CNF. The main idea behind this is to construct a different formula D (over a set Uof variables) in DNF, according to C, with the property that for a given integer $n^* \leq n C$ has at least n^* clauses satisfied by a truth assignment for V if and only if D has least n^* conjunctions satisfied by a truth assignment for U. To find a truth assignment that maximizes the number of satisfied conjunctions in D, a graph structure, called p^* -graph, is introduced to represent each conjunction in D. In this way, all the conjunctions in D can be represented as a trie-like graph. Searching G bottom up, we can find the answer efficiently.

REFERENCES

- J. Argelich, et. al., *MinSAT versus MaxSAT for Optimization Problems*, International Conference on Principles and Practice of Constraint Programming, 2013, pp. 133-142.
- [2] S. A. Cook, *The complexity of theorem-proving procedures*, in: Proc. of the 3rd Annual ACM Symposium on the Theory of Computing, 1971, pp. 151-158.
- [3] Y. Djenouri, Z. Habbas, D. Djenouri, *Data Mining-Based Decomposition for Solving the MAXSAT Problem: Toward a New Approach*, IEEE Intelligent Systems, Vol. No. 4, 2017, pp. 48-58.
- [4] C. Dumitrescu, An algorithm for MAX2SAT, International Journal of Scientific and Research Publications, Volume 6, Issue 12, December 2016.
- [5] Y. Even, A. Itai, and A. Shamir, On the complexity of timetable and multicommodity flow problems,, SIAM J. Comput., 5 (1976), pp. 691-703.

- [6] M. R. Garey, D. S. Johnson, and L. Stockmeyer, Some simplified NPcomplete graph problems, Theoret. Comput. Sci., (1976), pp. 237-267.
- [7] R. Impagliazzo and R. Paturi, On the complexity of k-sat. J. Comput., Syst. Sci., 62(2):367–375, 2001.
- [8] M.S. Johnson, Approximation Algorithm for Combinatorial Problems, J. Computer System Sci., 9(1974), pp. 256-278.
- [9] E. Kemppainen, Incomplete Massat Solving by Linear Programming Relaxation and Rounding, Master thesis, University of Helsinki, 2020.
- [10] M. Krentel, *The Complexity of Optimization Problems*, J. Computer and System Sci., 36(1988), pp. 490-509.
- [11] R. Kohli, R. Krishnamurti, and P. Mirchandani, *The Minimum Satisfia-bility Problem*, SIAM J. Discrete Math., Vol. 7, No. 2, June 1994, pp. 275-283.
- [12] D.E. Knuth, *The Art of Computer Programming*, Vol.1, Addison-Wesley, Reading, 1969.
- [13] D.E. Knuth, *The Art of Computer Programming*, Vol.3, Addison-Wesley, Reading, 1975.
- [14] A. Kügel, Natural Max-SAT Encoding of Min-SAT, in: Proc. of the Learning and Intelligence Optimization Conf., LION 6, Paris, France, 2012.
- [15] C.M. Li, Z. Zhu, F. Manya and L. Simon, *Exact MINSAT Solving*, in: Proc. of 13th Intl. Conf. Theory and Application of Satisfiability Testing, Edinburgh, UK, 2010, PP. 363-368.
- [16] C.M. Li, Z. Zhu, F. Manya and L. Simon, *Optimizing with minimum satisfiability*, Artificial Intelligence, 190 (2012) 32-44.
- [17] A. Richard, A graph-theoretic definition of a sociometric clique, J. Mathematical Sociology, 3(1), 1974, pp. 113-126.
- [18] C. Papadimitriou, Computational Complexity, Addison-Wesley, 1994.
- [19] Y. Shang, *Resilient consensus in multi-agent systems with state constraints*, Automatica, Vol. 122, Dec., 2001, 109288.
- [20] V. Vazirani, Approximaton Algorithms, Springer Verlag, 2001.
- [21] M. Xiao, An Exact MaxSAT Algorithm: Further Observations and Further Improvements, Proc. of the Thirty-First International Joint Conference on Artificial Intelligence (IJCAI-22).
- [22] H. Zhang, H. Shen, and F. Manyà, *Exact Algorithms for MAX-SAT*, Electronic Notes in Theoretical Computer Science 86(1):190-203, May 2003.

This figure "fig1.png" is available in "png" format from:

http://arxiv.org/ps/2304.12517v16