Learning to Compress Prompts with Gist Tokens

Jesse Mu, Xiang Lisa Li, Noah Goodman Stanford University {muj,xlisali,ngoodman}@stanford.edu

Abstract

Prompting is now the primary way to utilize the multitask capabilities of language models (LMs), but prompts occupy valuable space in the input context window, and re-encoding the same prompt is computationally inefficient. Finetuning and distillation methods allow for specialization of LMs without prompting, but require retraining the model for each To avoid this trade-off entirely, we task. present gisting, which trains an LM to compress prompts into smaller sets of "gist" tokens which can be reused for compute efficiency. Gist models can be easily trained as part of instruction finetuning via a restricted attention mask that encourages prompt compression. On decoder (LLaMA-7B) and encoderdecoder (FLAN-T5-XXL) LMs, gisting enables up to 26x compression of prompts, resulting in up to 40% FLOPs reductions, 4.2% wall time speedups, storage savings, and minimal loss in output quality.

1 Introduction

Consider the prompt of a Transformer (Vaswani et al., 2017) language model (LM) like ChatGPT:¹

You are ChatGPT, a large language model trained by OpenAI. You answer as concisely as possible for each response (e.g. don't be verbose). It is very important that you answer as concisely as possible, so please remember this. If you are generating a list, do not have too many items. Keep the number of items short. Knowledge cutoff: 2021-09 Current date: <TODAY>

With millions of users and queries a day, Chat-GPT encodes this prompt over and over again with a self-attention mechanism whose time and memory complexity is quadratic in the length of the input. Caching the transformer activations of the prompt can prevent some recomputation, yet this strategy still incurs memory and storage costs as the

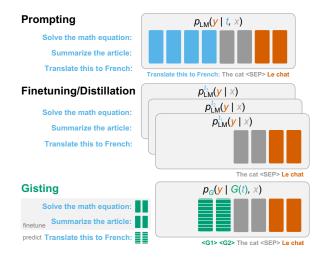


Figure 1: **Prompting** (top) retains the multitask capabilities of LMs, but is computationally inefficient. **Fine-tuning/distillation** (middle) removes the dependence on prompts, but requires training a model for each task. **Gisting** (bottom) compresses prompts into a smaller set of gist tokens, saving compute while also generalizing to novel prompts during deployment.

number of cached prompts grows. At large scales, even small reductions in prompt length could lead to substantial compute, memory, and storage savings over time, while also letting users fit more content into an LM's limited context window.

How might we reduce the cost of this prompt? One typical approach is to finetune or distill (Askell et al., 2021; Snell et al., 2022) the model to behave similarly to the original model without the prompt, perhaps with parameter-efficient adaptation methods (Houlsby et al., 2019; Li and Liang, 2021; Hu et al., 2022). Yet a fundamental drawback of this approach is that it requires retraining the model for each new prompt (Figure 1, middle).

Instead, we propose **gisting** (Figure 1, bottom), which compresses arbitrary prompts into a smaller set of virtual "gist" tokens, *a la* prefix-tuning (Li and Liang, 2021). But where prefix-tuning requires learning prefixes via gradient descent for each task, gisting adopts a meta-learning approach, where we

¹https://www.reddit.com/r/ChatGPT/comments/ 10oliuo/please_print_the_instructions_you_were_ given/

simply predict the gist prefixes zero-shot given only the prompt. This amortizes the cost of learning the prefix for each task, enabling generalization to unseen instructions without any additional training. Since gist tokens are much shorter than the full prompt, gisting allows arbitrary prompts to be compressed, cached, and reused for compute efficiency.

In this paper, we further propose a very simple way to learn a gist model for instruction following: simply doing instruction tuning (Wei et al., 2022a), with gist tokens inserted after the prompt, and a modified attention mask preventing tokens *after* the gist tokens from attending to tokens *before* the gist tokens. This allows a model to learn prompt compression and instruction following at the same time, with no additional training cost.

On decoder-only (LLaMA-7B) and encoderdecoder (FLAN-T5-XXL) LMs, gisting achieves prompt compression rates of up to **26x**, while maintaining output quality similar to the original models. This results in up to 40% FLOPs reduction and 4.2% latency speedups during inference, with greatly decreased storage costs compared to traditional prompt caching approaches.

2 Gisting

We will first describe gisting in the context of instruction finetuning (Wei et al., 2022a). We have an instruction-following dataset $\mathcal{D} = \{(t_i, x_i, y_i)\}_{i=1}^N$, where t is a task encoded with a natural language prompt (e.g. Translate this to French), x is an (optional) input for the task (e.g. The cat), and y is the desired output (e.g. Le chat). Given a (usually pretrained) LM, the aim of instruction finetuning is to learn a distribution $p_{\text{LM}}(y \mid t, x)$, typically by concatenating t and x, then having the LM autoregressively predict y. At inference time, we can *prompt* the model with a novel task t and input x, decoding from the model to obtain its prediction.

However, this pattern of concatenating t and x has drawbacks: Transformer-based LMs have limited context windows, bounded either by architecture or compute limits. The latter is especially problematic given that self-attention scales quadratically in the length of the input. Thus, long prompts t, especially those that are repeatedly reused, are computationally inefficient. What options do we have to reduce the cost of this prompting?

One simple option to finetune the LM for a *specific* task t. That is, given $\mathcal{D}^t = \{(x_i, y_i)\}_{i=1}^{N^t}$, the dataset containing input/output examples only un-

der task t, we can learn a specialized LM $p_{LM}^t(y \mid x)$ which is faster because it does not condition on t. Better yet, parameter-efficient finetuning methods such as prefix-/prompt-tuning (Li and Liang, 2021; Lester et al., 2021) or adapters (Houlsby et al., 2019; Hu et al., 2022) promise to do so at a fraction of the cost of full finetuning. Yet problems still remain: we must store at least a subset of model weights for each task, and more importantly, for each task t, we must collect a corresponding dataset of input/output pairs \mathcal{D}^t and retrain the model.

Gisting is a different approach that amortizes both (1) the inference-time cost of conditioning p_{LM} on t and (2) the train-time cost of learning a new p_{IM}^t for each t. The idea is to learn a compresed version of t during finetuning: G(t), such that inference from $p_G(y \mid G(t), x)$ is faster than $p_{\text{LM}}(y \mid t, x)$. In LM terms, G(t) will be a set of "virtual" gist tokens (Li and Liang, 2021) smaller than the number of tokens in t that nevertheless induces similar behavior from the LM. The transformer activations on top of G(t) (e.g. the key and value matrices) can then be cached and reused for compute efficiency. Crucially, we expect G to generalize to unseen tasks: given a new task t, we can predict and use the corresponding gist activations G(t) without any additional training.

2.1 A Context Distillation Perspective

An alternative way to view gisting is through the lens of distillation of an already instructionfinetuned language model $p_{LM}(y \mid t, x)$. Askell et al. (2021) and Snell et al. (2022) define *context distillation* as the process of finetuning a new LM p_{CD}^t to approximate the original LM without the prompt ("context") *t*:

$$\mathcal{L}_{\rm CD}(p_{\rm CD}^t, t) = \\ \mathbb{E}_x \left[D_{\rm KL}(p_{\rm LM}(y \mid t, x) \parallel p_{\rm CD}^t(y \mid x)) \right].$$
(1)

The insight to be gained from this perspective is that we may not need any external data \mathcal{D} : this KL objective can be approximated by finetuning p_{CD}^t on a synthetic sampled dataset $\hat{\mathcal{D}}^t = \{(\hat{x}_i, \hat{y}_i)\}$ where $(\hat{x}_i, \hat{y}_i) \sim p_{\text{LM}}(\cdot | t)$.² This is precisely the approach taken by recent work (Askell et al., 2021; Choi et al., 2022; Snell et al., 2022), including Wingate et al. (2022), who notably explore the idea of learning to compress a single prompt into a smaller set of gist tokens, similar to our work.

 $^{^{2}}$ We could also imagine using more sophisticated distillation methods such as logit matching (Hinton et al., 2015).

However, we differ from this prior work in that we are not interested in distilling just a single task, but in amortizing the cost of distillation across a *distribution* of tasks T. That is, given a task $t \sim T$, instead of obtaining the distilled model via gradient descent, we use G(t) to simply *predict* the gist tokens (\approx parameters) of the distilled model, in the style of HyperNetworks (Ha et al., 2017). Our "meta" distillation objective is thus

$$\mathcal{L}_{G}(p_{G}, T) = \mathbb{E}_{t \sim T, x} \left[D_{\mathsf{KL}}(p_{\mathsf{LM}}(y \mid t, x) \parallel p_{G}(y \mid G(t), x)) \right].$$
(2)

In the experiments we describe below, we train on synthetic instruction-following data sampled from instruction-tuned variants of GPT-3 (Brown et al., 2020; Ouyang et al., 2022). Thus, these experiments can indeed be seen as a form of context distillation for the GPT-3 series models.

3 Learning Gisting by Masking

Having just described the general framework of gisting, here we will explore an extremely simple way of learning such a model: using the LM itself as the gist predictor G. This not only leverages the pre-existing knowledge in the LM, but also allows us to learn gisting by simply doing standard instruction finetuning while modifying the Transformer attention masks to enforce prompt compression. This means that gisting incurs *no* additional training cost on top of standard instruction finetuning!

Specifically, we add a single special gist token to the model vocabulary and embedding matrix, much like the start/end-of-sentence tokens often present in such models. Then, given a (task, input) pair (t, x), we concatenate t and x with a set of k successive gist tokens in between: (t, g_1, \ldots, g_k, x) , e.g. **Translate French:** <G1> <G2> The cat. This sequence is fed into the model, with the restriction that input tokens *after* the gist tokens cannot attend to any of the prompt tokens *before* the gist tokens (but they *can* attend to the gist tokens). This forces the model to compress the information in the prompt into the gist tokens, since the input x (and output y) cannot attend to the prompt t.

Figure 2 illustrates the required changes. For **decoder-only** LMs such as GPT-3 (Brown et al., 2020) or LLaMA (Touvron et al., 2023) that normally admit an autoregressive, causal attention mask, we simply mask out the lower-left corner of the triangle (Figure 2a). For **encoder-decoder**

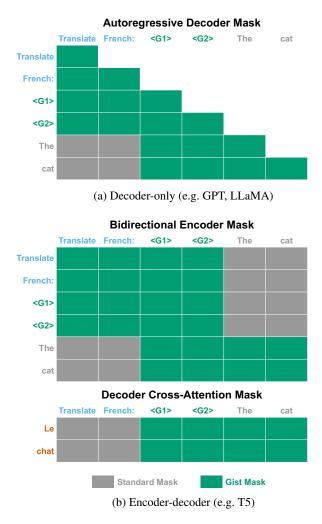


Figure 2: **Gist Masking**. Attention mask modifications for (a) decoder-only and (b) encoder-decoder Transformer LMs to encourage prompt compression into gist tokens $\langle G1 \rangle \langle G2 \rangle$. In these tables, cell (r, c) shows whether token r can attend to token c during attention.

LMs (e.g. T5; Raffel et al., 2020) with a bidirectional encoder followed by an autoregressive decoder, two modifications are needed (Figure 2b). First, in the encoder, which normally has no masking, we prevent the input tokens x from attending to the prompt tokens t. But we must also prevent the prompt t and gist tokens g_i from attending to the input tokens x, since otherwise the encoder will learn different gist representations depending on the input. Finally, the decoder operates as normal, except during cross-attention, where we prevent the decoder from attending to the prompt tokens t.

4 Experiments

4.1 Data

A dataset with a large variety of tasks (prompts) is crucial to learn gist models that can general-

ize. To obtain the largest possible set of tasks for instruction finetuning, we create a dataset called Alpaca+, which combines the Self-Instruct (Wang et al., 2022a) and Stanford Alpaca (Taori et al., 2023) instruction tuning datasets, each consisting of (t, x, y) tuples sampled from OpenAI's text-davinci-001 and text-davinci-003 variants of GPT-3, respectively. In total, Alpaca+ has 130,321 examples, with 104,664 unique tasks t, 48,530 unique inputs x, and anywhere from 0–5 inputs per task (0.64 on average).³

Note that ~59% of tasks in Alpaca+ have no inputs (e.g. Write me a poem about frogs), in which case we simply omit the input x. While it is less interesting to cache such prompts since they are not input-dependent, they still serve as valuable training signal for learning prompt compression. Overall, while Alpaca+ is noisy and imperfect, Wang et al. (2022a) and Taori et al. (2023) nevertheless show that models trained on such data achieve comparable performance to the original models from which the data is sampled, making this a promising testbed for studying gisting.

From Alpaca+ we hold out 3 validation splits: 1000 **Seen** prompts (with unseen, non-empty inputs); 1000 **Unseen** prompts (also with unseen, non-empty inputs); and the 252 hand-crafted **Human** prompts used as evaluation in Wang et al. (2022a), of which 83% have non-empty inputs. The latter two splits test generalization to unseen instructions, with the **Human** split posing a stronger out-of-distribution generalization challenge: the average training prompt has ~20 tokens, while the average human prompt has ~26.

4.2 Models

To demonstrate gisting across multiple Transformer LM architectures, we experiment with LLaMA-7B (Touvron et al., 2023), a decoder-only GPT-style model with ~7B parameters, and FLAN-T5-XXL (Chung et al., 2022), an encoder-decoder T5 model (Raffel et al., 2020) with 11B parameters. For each of these models, we train models with a varying number of gist tokens $k \in \{1, 2, 5, 10\}$,

using the modified attention masks described in Section 3. To assess how well the model is learning prompt compression within its model capabilities, we calibrate performance against two baselines:

Positive Control. We train a model with a single gist token, but without any modifications to the attention mask. This is akin to doing standard instruction finetuning, and thus we treat this model as an upper bound on performance.

Negative Control. We train a model without access to the instruction t. This is similar to a "random gist token" baseline, which allows us to measure how the model would do if it failed to compress *any* information into the gist tokens, so we treat this as a lower bound on performance.

For full training, data, and compute details, including model hyperparameters, see Appendix A.

4.3 Evaluation

To evaluate our models, we first use a simple lexical overlap statistic: ROUGE-L (Lin, 2004), as used in previous open-ended instruction finetuning work (Wei et al., 2022a; Wang et al., 2022b). The text-davinci-{001,003} completions are used as references, except for the **Human** split, where we use the gold-standard human reference.

Next, we use ChatGPT⁴ to compare the outputs of our models to the positive control. While this is an imperfect metric, it allows for much faster and cheaper evaluation than human experiments, with an arguably more meaningful semantic signal than ROUGE-L. Recent work has found that ChatGPT can be used for text annotation and evaluation (Gilardi et al., 2023; Huang et al., 2023; Wang et al., 2023) with comparable performance to human annotation, and similar model-based evaluations have been conducted with recent LMs (Taori et al., 2023; Chiang et al., 2023).

Specifically, given a task t, input x, and outputs from two models (y_1, y_2) identified only as Assistants A and B, ChatGPT was asked to choose which assistant response is better, explaining its reasoning in Chain-of-Thought fashion (Wei et al., 2022b). If the models produced the same output, or were equally bad, ChatGPT was allowed to call a tie. We gave examples of desired outputs in ChatGPT's prompt, and randomized the order of presentation between the models for each query to avoid order effects. The full prompt given to ChatGPT and

³Academic datasets such as SuperNatural-Instructions (Wang et al., 2022b), FLAN (Wei et al., 2022a), and P3 (Sanh et al., 2022), while seemingly large, are actually quite narrow in their task distributions: they contain only ~1,600, ~60, and ~12 tasks, respectively, in comparison to the 100,000+ tasks in Alpaca+, making them less suitable for our approach. Self-Instruct (Wang et al., 2022a) and Alpaca (Taori et al., 2023), while synthetic, are the broadest instruction following datasets we are aware of as of writing, except the InstructGPT dataset (Ouyang et al., 2022) which is not publicly available.

⁴https://chat.openai.com/

evaluation details are in Appendix B. Using these outputs, we measure the win rate of a model against the positive control: a win rate of 50% indicates that the model is of comparable quality to a model that does no prompt compression.

5 Results

ROUGE-L and ChatGPT evaluations across LLaMA-7B and FLAN-T5-XXL, for varying numbers of gist tokens, are located in Figure 3. Models were generally insensitive to the number of gist tokens k: compressing prompts into a single token did not substantially underperform more gist tokens. In fact, having too many gist tokens hurts performance in some cases (e.g. LLaMA-7B, 10 gist tokens), perhaps because the increased capacity enables overfitting to the training distribution. Thus, we give the exact numbers for the single-token models in Table 1, and use the single gist models for the rest of the experiments in the paper.

On Seen instructions, gist models attain nearidentical ROUGE and ChatGPT performance as their corresponding positive control models (48.6% and 50.8% win rates for LLaMA-7B and FLAN-T5-XXL, respectively). But we are most interested in generalization to unseen tasks, as measured by the other two splits. On Unseen prompts within the Alpaca+ training distribution, we again see competitive generalization to unseen prompts: 49.7% (LLaMA) and 46.2% (FLAN-T5) win rates against the positive controls. It is on the most challenging OOD Human split where we see slight drops in win rate to 45.8% (LLaMA) and 42.5% (FLAN-T5), though we note these numbers are still quite competitive with the positive control.

Since we are interested in having the gist models closely mimic the capabilities of the original models, one might ask exactly when the gist model is indistinguishable from the positive control. Figure 4 illustrates how often this happens: for **Seen** tasks (but unseen inputs), the gist models exactly match the positive control nearly half of the time. This number drops to $\sim 20-25\%$ for **Unseen** tasks and $\sim 10\%$ for the OOD **Human** tasks, though of course our evaluations show that regardless, the gist model outputs are of comparable quality.

Overall, these results show that gist models can reliably compress prompts, even to some degree those that lie outside the training distribution, especially for decoder-only causal LMs like LLaMA. Encoder-decoder models like FLAN-T5 show slightly worse performance; one possible reason is that gist masking inhibits the bidirectional attention flow in the encoder, which is more challenging to adjust to than simply masking part of the history of an autoregressive decoder. Further work will be needed to investigate this hypothesis.

5.1 Failure cases

While the responses from the gist models are often indistinguishable from the positive control, we nevertheless do see failure cases where the gist token models do not perfectly compress the prompt. We give two examples where this occurs in the Human validation split: first, when the instruction contains **specific details**, e.g. phrases that must be copied verbatim into the output (in the snippets below, the names of Assistants A/B are hidden to ChatGPT):

```
Instruction: Give the news title a category. Pick
a category from the list of News & Buzz, Travel,
Style, Arts & Culture, Politics, Tech, and
Science & Health. <G1> Input: The #Banksy Exhibit
in Cambridge, MA is absolutely terrific.
Assistant A (FLAN-T5-XXL gist): Culture
Assistant B (pos control): Arts & Culture
```

```
ChatGPT choice: B
```

ChatGPT reason: The news title is about an art exhibit, so Assistant B's response of 'Arts & Culture' is more accurate and specific than Assistant A's 'Culture'.

We also see more cases of **runaway generations** that do not occur with the positive control model:

```
Instruction: Provide an example of how a table
of contents can be generated automatically in a
LATEX document. Make sure your example contains
the necessary commands. <G1>
Assistant A (pos control): \tableofcontents
\chapter{Introduction} \chapter{Theory}
\chapter {Experiments} \chapter{Conclusion}
Assistant B (LLaMA-7B gist): \tableofcontents
\chapter{Introduction} \section{The Basics}
\subsection {The Basics} \subsubsection{The
{Basics} \paragraph{The Basics}
\nudreds of tokens] \subparagraph{The Basics}
```

ChatGPT choice: A

```
ChatGPT reason: Assistant A provides a simple
and correct example of generating a table of
contents in LaTeX. Assistant B's example is
unnecessarily long and does not follow the
standard structure of a table of contents.
```

While it is unclear why only the gist models exhibit this behavior, these issues can likely be mitigated with more careful sampling techniques.

Table 1: **Results for single gist tokens.** ROUGE-L and ChatGPT Win % for positive control, gist, and negative control models, across evaluation splits. Parentheses indicate scores normalized between positive/negative control.

		Seen		Unseen		Human	
Model		ROUGE-L	ChatGPT %	ROUGE-L	ChatGPT %	ROUGE-L	ChatGPT %
LLaMA-7B	Pos	58.0 (100)	50.0 (100)	48.1 (100)	50.0 (100)	27.0 (100)	50.0 (100)
	Gist	57.8 (99.2)	48.6 (92.4)	46.6 (91.0)	49.7 (98.8)	23.9 (75.4)	45.8 (84.9)
	<mark>Neg</mark>	31.5 (0)	31.5 (0)	31.4 (0)	25.4 (0)	14.4 (0)	22.2 (0)
FLAN-T5-XXL	Pos	50.6 (100)	50.0 (100)	45.7 (100)	50.0 (100)	23.9 (100)	50.0 (100)
	Gist	48.9 (93.2)	50.8 (103.9)	43.8 (88.6)	46.2 (84.4)	21.7 (80.9)	42.5 (63.2)
	<mark>Neg</mark>	25.5 (0)	29.7 (0)	29.1 (0)	25.6 (0)	12.4 (0)	29.6 (0)

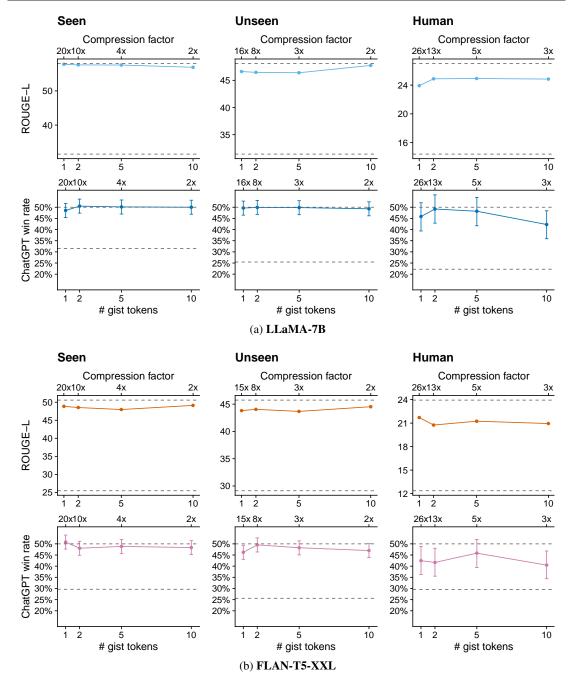


Figure 3: **Results**. ROUGE-L and ChatGPT evaluations for (a) **LLaMA-7B** and (b) **FLAN-T5-XXL** for various numbers of gist tokens. Dashed lines indicate positive and negative control performance. Error bars are 95% exact binomial confidence intervals, splitting ties equally between models (Dixon and Massey Jr, 1951) and rounding down in favor of the positive control in case of an odd number of ties. The 15x prompt compression for FLAN-T5-XXL Unseen is not a typo; there are tiny differences in prompt lengths across models due to tokenizer differences.

Table 2: Gist efficiency improvements. For different caching options (None, Instruction, Gist), we display raw CUDA wall time and GFLOPs (\pm std dev). Then we report the absolute/relative improvement of Gist Caching over these alternative caching strategies, with 95% confidence intervals in parentheses.

		Caching			Absolute/Relative Δ		
Model	Metric	None	Instruction ⁱ	Gist ⁱⁱ	vs. None	vs. Instruction	
LLaMA- 7B	CUDA wall time (ms) \downarrow	23.4 ± 6.88	22.1 ± 6.58	21.8 ± 6.55	1.60 (1.29, 1.90) 6.8% (5.5%, 8.1%)	.221 (.140, .302) 1.0% (.63%, 1.4%)	
	$\operatorname{GFLOPs} \downarrow$	915 ± 936	553 ± 900	552 ± 899	362 (337, 387) 40% (37%, 42%)	.607 (.448, .766) .11% (.08%, .14%)	
FLAN-T5- XXL	CUDA wall time (ms) \downarrow	31.0 ± 5.31	N/A	$\textbf{29.7} \pm \textbf{5.07}$	1.30 (1.10, 1.51) 4.2% (3.6%, 4.9%)	N/A	
	GFLOPs \downarrow	716 ± 717	N/A	$\textbf{427} \pm \textbf{684}$	289 (268, 310) 40% (37%, 43%)	N/A	

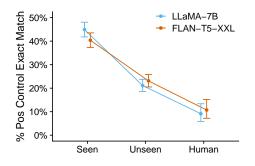


Figure 4: **Exact match rates**. Rate at which the 1 token gist models give the same output as the positive control (exact string match), across evaluation splits. Error bars are 95% exact binomial confidence intervals.

6 Compute, Memory, and Storage Efficiency

Finally, we return to one of the central motivations of this work: what kind of efficiency gains does gisting enable? To answer this question, we compare the compute requirements (CUDA wall time and FLOPs) during inference with the single-token gist models using different caching strategies:

- 1. No caching: just encoding the full prompt t.
- 2. Instruction caching: caching the activations of the uncompressed instruction t (keys and values for all layers) into what is called the **KV cache**. This is the most common caching behavior for Transformer inference (Chen, 2022; Pope et al., 2022) and is supported in libraries like Huggingface Transformers (Wolf et al., 2020). However, it is only applicable to *decoder-only* models, since in models with bidirectional encoders like T5, the instruction representations t depend on the input x.

3. Gist caching: Compressing the prompt into gist tokens G(t) and caching the activations.

Table 2 displays the results of profiling a single forward pass through the model (i.e. one step of autoregressive decoding with a single input token) with the PyTorch (Paszke et al., 2019) 2.0 profiler,⁵ averaged across the 252 instructions in the Human eval split. Gist caching improves significantly over unoptimized models, with 40% FLOPs savings and 4-7% lower wall clock time across both models.

For LLaMA-7B, the picture is more nuanced when compared to caching the full instruction. Compute improvements of gist caching are smaller: a negligible decrease in FLOPs (0.11%) and a more modest 1% speedup in wall-clock time. This is because the FLOPs required for a Transformer forward pass is dominated by processing of the new input tokens, rather than self-attention with the KV cache. For example, a forward pass through LLaMA-7B with a single input token and a 2000length KV cache is only ~10% more expensive than the same forward pass with no KV cache-see Appendix C for more discussion on this. Nevertheless, this small decrease in FLOPs leads to a disproportionate decrease in wall time (1%), likely because the softmax computations involving the KV cache are slower relative to their FLOPs contribution.

At large scales and with heavily reused prompts, a 1% latency speedup can still accumulate into significant cost savings over time. More importantly, however, there are key benefits of gist caching over instruction caching besides latency: compressing 26 tokens into 1 gives more space in the input context window, which is bounded by absolute posi-

⁵https://pytorch.org/docs/2.0/profiler.html

tion embeddings or GPU VRAM. Specifically, for LLaMA-7B, each token in the KV cache requires 1.05 MB storage.⁶ While the total contribution of the KV cache relative to the memory needed for LLaMA-7B inference is negligible at the prompt lengths we tested, an increasingly common scenario is developers caching many prompts across a large number of users, where storage costs quickly add up. In these scenarios, gisting allows caching of up to **26x** more prompts than full instruction caching, using the same amount of storage!

7 Related Work on Transformer Architectures

Gist tokens build upon a large literature in instruction finetuning, parameter efficient adaptation, and context distillation, most of which we have discussed in detail in Section 2. However, our specific implementation of gisting via modified attention masks has some additional connections to the literature on Transformer architectures, which we briefly outline in this section.

Memory and history in transformers. The idea of "compressing" prompts is closely related to previous attempts at storing past representations to improve memory and long-range sequence modeling in Transformers (Liu et al., 2018; Rae et al., 2020; Zhang et al., 2021; Wu et al., 2022). Gisting can be seen as an application of this idea to instruction following for efficiency reasons. In fact, one promising application of gist tokens is compressing prompts that do not fit into the context window, e.g. k-shot prompts for large k; we leave an investigation of this for future work.

Sparse attention mechanisms. By restricting attention masks, gisting draws inspiration from efficient/sparse attention methods in Transformers (see Tay et al., 2022 for review). For example, some sliding window attention mechanisms (Child et al., 2019; Beltagy et al., 2020) may remove the need to keep the entire KV cache around during decoding, but these more general methods are not optimized for caching arbitrary parts of the input sequence of varying length, which prompt compression demands. In light of this, gisting can be viewed as an input-dependent sparse attention mechanism specifically aimed at improving efficiency of the prompting workflow now commonly used in LMs.

8 Discussion

In this paper we presented gisting, a framework for amortized prompt compression in LMs, and a simple way of implementing gist models by modifying Transformer attention masks that incurs no additional cost over standard instruction finetuning. Gisting can be seen either as a modified form of instruction finetuning or a method for (meta-)context distillation of an LM. Our results show that gist models are able to compress unseen OOD prompts up to 26x while maintaining output quality, resulting in up to 40% FLOPs reduction and 4.2% wall clock speedups over unoptimized models. While improvements over full instruction caching are smaller for decoder-only LMs, gist compression nevertheless enables developers to cache up to 26x more prompts relative to storing full instructions.

We believe that gisting opens up several promising directions for follow-up work. First, gisting is a general framework for prompt compression in LMs: the masking method presented here is a particular implementation which can be easily slotted into existing instruction finetuning workflows, but also requires training the entire LM. Instead, one might be interested in parameter-efficient gisting: for example, retrofitting an existing, frozen LM, perhaps by training a *smaller* compression model (e.g. GPT-2) to generate gist tokens, if finetuning the larger LM is inconvenient or impossible.

Second, the largest compute and efficiency speedups from gisting will result from compressing very long prompts, for example entire documents or k-shot prompts for large k that may not fit into a single context window. It would be exciting to explore longer prompt compression, though we are limited by the size and breadth of current instruction following datasets. To fit larger and larger prompts in context, one might imagine being able to compress multiple prompts, or even recursively compressing gist tokens, by applying the gist masking operation multiple times. The extent to which models can do this—after some training, or even zero-shot—is an open question.

Finally, it is likely that gist compression performance can be improved through "gist pretraining": first learning to compress arbitrary spans of natural language, before then learning prompt compression. Such objectives could be devised by inserting gist tokens into other LM pretraining objectives, perhaps during causal language modeling or T5's span corruption pretraining objective.

⁶4 (bytes for float32) \times 2 (keys/values) \times 32 (num layers) \times 32 (num attention heads) \times 128 (head dim) = 1.05 MB.

Acknowledgments

We thank the Stanford Alpaca team, especially Xuechen Li, with assistance with Alpaca data and finetuning. JM is supported by the Open Philanthropy AI Fellowship and XLL is supported by the Stanford Graduate Fellowship.

References

- Amanda Askell, Yuntao Bai, Anna Chen, Dawn Drain, Deep Ganguli, Tom Henighan, Andy Jones, Nicholas Joseph, Ben Mann, Nova DasSarma, et al. 2021. A general language assistant as a laboratory for alignment. arXiv preprint arXiv:2112.00861.
- Iz Beltagy, Matthew E. Peters, and Arman Cohan. 2020. Longformer: The long-document transformer. *arXiv*:2004.05150.
- Tom Brown, Benjamin Mann, Nick Ryder, Melanie Subbiah, Jared D Kaplan, Prafulla Dhariwal, Arvind Neelakantan, Pranav Shyam, Girish Sastry, Amanda Askell, et al. 2020. Language models are few-shot learners. *Advances in Neural Information Processing Systems*, 33:1877–1901.
- Carol Chen. 2022. Transformer inference arithmetic. https://kipp.ly/blog/ transformer-inference-arithmetic/.
- Wei-Lin Chiang, Zhuohan Li, Zi Lin, Ying Sheng, Zhanghao Wu, Hao Zhang, Lianmin Zheng, Siyuan Zhuang, Yonghao Zhuang, Joseph E. Gonzalez, Ion Stoica, and Eric P. Xing. 2023. Vicuna: An opensource chatbot impressing GPT-4 with 90% Chat-GPT quality. https://vicuna.lmsys.org/.
- Rewon Child, Scott Gray, Alec Radford, and Ilya Sutskever. 2019. Generating long sequences with sparse transformers. *arXiv preprint arXiv:1904.10509*.
- Eunbi Choi, Yongrae Jo, Joel Jang, and Minjoon Seo. 2022. Prompt injection: Parameterization of fixed inputs. *arXiv preprint arXiv:2206.11349*.
- Hyung Won Chung, Le Hou, Shayne Longpre, Barret Zoph, Yi Tay, William Fedus, Eric Li, Xuezhi Wang, Mostafa Dehghani, Siddhartha Brahma, et al. 2022. Scaling instruction-finetuned language models. *arXiv preprint arXiv:2210.11416*.
- Wilfrid J Dixon and Frank J Massey Jr. 1951. Introduction to statistical analysis. McGraw-Hill.
- Fabrizio Gilardi, Meysam Alizadeh, and Maël Kubli. 2023. ChatGPT outperforms crowdworkers for text-annotation tasks. *arXiv preprint arXiv*:2303.15056.
- David Ha, Andrew Dai, and Quoc V Le. 2017. Hypernetworks. In *International Conference on Learning Representations*.

- Geoffrey Hinton, Oriol Vinyals, and Jeff Dean. 2015. Distilling the knowledge in a neural network. *arXiv* preprint arXiv:1503.02531.
- Jordan Hoffmann, Sebastian Borgeaud, Arthur Mensch, Elena Buchatskaya, Trevor Cai, Eliza Rutherford, Diego de Las Casas, Lisa Anne Hendricks, Johannes Welbl, Aidan Clark, et al. 2022. Training compute-optimal large language models. *arXiv preprint arXiv:2203.15556*.
- Neil Houlsby, Andrei Giurgiu, Stanislaw Jastrzebski, Bruna Morrone, Quentin De Laroussilhe, Andrea Gesmundo, Mona Attariyan, and Sylvain Gelly. 2019. Parameter-efficient transfer learning for NLP. In *International Conference on Machine Learning*, pages 2790–2799. PMLR.
- Edward J Hu, Yelong Shen, Phillip Wallis, Zeyuan Allen-Zhu, Yuanzhi Li, Shean Wang, Lu Wang, and Weizhu Chen. 2022. LoRA: Low-rank adaptation of large language models. In *International Conference on Learning Representations*.
- Fan Huang, Haewoon Kwak, and Jisun An. 2023. Is ChatGPT better than human annotators? potential and limitations of ChatGPT in explaining implicit hate speech. *arXiv preprint arXiv:2302.07736*.
- Brian Lester, Rami Al-Rfou, and Noah Constant. 2021. The power of scale for parameter-efficient prompt tuning. In *Proceedings of the 2021 Conference on Empirical Methods in Natural Language Processing*, pages 3045–3059.
- Xiang Lisa Li and Percy Liang. 2021. Prefix-tuning: Optimizing continuous prompts for generation. In Proceedings of the 59th Annual Meeting of the Association for Computational Linguistics and the 11th International Joint Conference on Natural Language Processing (Volume 1: Long Papers), pages 4582–4597.
- Chin-Yew Lin. 2004. ROUGE: A package for automatic evaluation of summaries. In *Text summarization branches out*, pages 74–81.
- Peter J Liu, Mohammad Saleh, Etienne Pot, Ben Goodrich, Ryan Sepassi, Lukasz Kaiser, and Noam Shazeer. 2018. Generating Wikipedia by summarizing long sequences. In *International Conference on Learning Representations*.
- Long Ouyang, Jeffrey Wu, Xu Jiang, Diogo Almeida, Carroll Wainwright, Pamela Mishkin, Chong Zhang, Sandhini Agarwal, Katarina Slama, Alex Ray, et al. 2022. Training language models to follow instructions with human feedback. In Advances in Neural Information Processing Systems, pages 27730– 27744.
- Adam Paszke, Sam Gross, Francisco Massa, Adam Lerer, James Bradbury, Gregory Chanan, Trevor Killeen, Zeming Lin, Natalia Gimelshein, Luca Antiga, et al. 2019. PyTorch: An imperative style, high-performance deep learning library. *Advances in Neural Information Processing Systems*, 32.

- Reiner Pope, Sholto Douglas, Aakanksha Chowdhery, Jacob Devlin, James Bradbury, Anselm Levskaya, Jonathan Heek, Kefan Xiao, Shivani Agrawal, and Jeff Dean. 2022. Efficiently scaling transformer inference. *arXiv preprint arXiv:2211.05102*.
- Jack W Rae, Anna Potapenko, Siddhant M Jayakumar, Chloe Hillier, and Timothy P Lillicrap. 2020. Compressive transformers for long-range sequence modelling. In *International Conference on Learning Representations*.
- Colin Raffel, Noam Shazeer, Adam Roberts, Katherine Lee, Sharan Narang, Michael Matena, Yanqi Zhou, Wei Li, and Peter J Liu. 2020. Exploring the limits of transfer learning with a unified text-to-text Transformer. *The Journal of Machine Learning Research*, 21(1):5485–5551.
- Jeff Rasley, Samyam Rajbhandari, Olatunji Ruwase, and Yuxiong He. 2020. DeepSpeed: System optimizations enable training deep learning models with over 100 billion parameters. In *Proceedings of the* 26th ACM SIGKDD International Conference on Knowledge Discovery & Data Mining, pages 3505– 3506.
- Victor Sanh, Albert Webson, Colin Raffel, Stephen Bach, Lintang Sutawika, Zaid Alyafeai, Antoine Chaffin, Arnaud Stiegler, Arun Raja, Manan Dey, et al. 2022. Multitask prompted training enables zero-shot task generalization. In *International Conference on Learning Representations*.
- Charlie Snell, Dan Klein, and Ruiqi Zhong. 2022. Learning by distilling context. *arXiv preprint arXiv:2209.15189*.
- Rohan Taori, Ishaan Gulrajani, Tianyi Zhang, Yann Dubois, Xuechen Li, Carlos Guestrin, Percy Liang, and Tatsunori B. Hashimoto. 2023. Stanford Alpaca: An instruction-following LLaMA model. https: //github.com/tatsu-lab/stanford_alpaca.
- Yi Tay, Mostafa Dehghani, Dara Bahri, and Donald Metzler. 2022. Efficient transformers: A survey. *ACM Computing Surveys*, 55(6):1–28.
- Hugo Touvron, Thibaut Lavril, Gautier Izacard, Xavier Martinet, Marie-Anne Lachaux, Timothée Lacroix, Baptiste Rozière, Naman Goyal, Eric Hambro, Faisal Azhar, et al. 2023. LLaMA: Open and efficient foundation language models. *arXiv preprint arXiv:2302.13971*.
- Ashish Vaswani, Noam Shazeer, Niki Parmar, Jakob Uszkoreit, Llion Jones, Aidan N Gomez, Łukasz Kaiser, and Illia Polosukhin. 2017. Attention is all you need. *Advances in Neural Information Processing Systems*, 30.
- Jiaan Wang, Yunlong Liang, Fandong Meng, Haoxiang Shi, Zhixu Li, Jinan Xu, Jianfeng Qu, and Jie Zhou. 2023. Is ChatGPT a good NLG evaluator? a preliminary study. arXiv preprint arXiv:2303.04048.

- Yizhong Wang, Yeganeh Kordi, Swaroop Mishra, Alisa Liu, Noah A Smith, Daniel Khashabi, and Hannaneh Hajishirzi. 2022a. Self-Instruct: Aligning language model with self generated instructions. *arXiv preprint arXiv:2212.10560*.
- Yizhong Wang, Swaroop Mishra, Pegah Alipoormolabashi, Yeganeh Kordi, Amirreza Mirzaei, Atharva Naik, Arjun Ashok, Arut Selvan Dhanasekaran, Anjana Arunkumar, David Stap, et al. 2022b. Super-NaturalInstructions: Generalization via declarative instructions on 1600+ NLP tasks. In Proceedings of the 2022 Conference on Empirical Methods in Natural Language Processing, pages 5085–5109.
- Jason Wei, Maarten Bosma, Vincent Zhao, Kelvin Guu, Adams Wei Yu, Brian Lester, Nan Du, Andrew M Dai, and Quoc V Le. 2022a. Finetuned language models are zero-shot learners. In *International Conference on Learning Representations*.
- Jason Wei, Xuezhi Wang, Dale Schuurmans, Maarten Bosma, Fei Xia, Ed H Chi, Quoc V Le, Denny Zhou, et al. 2022b. Chain-of-thought prompting elicits reasoning in large language models. In *Advances in Neural Information Processing Systems*.
- David Wingate, Mohammad Shoeybi, and Taylor Sorensen. 2022. Prompt compression and contrastive conditioning for controllability and toxicity reduction in language models. In *Findings of the Association for Computational Linguistics: EMNLP* 2022, pages 5621–5634, Abu Dhabi, United Arab Emirates. Association for Computational Linguistics.
- Thomas Wolf, Lysandre Debut, Victor Sanh, Julien Chaumond, Clement Delangue, Anthony Moi, Pierric Cistac, Tim Rault, Remi Louf, Morgan Funtowicz, Joe Davison, Sam Shleifer, Patrick von Platen, Clara Ma, Yacine Jernite, Julien Plu, Canwen Xu, Teven Le Scao, Sylvain Gugger, Mariama Drame, Quentin Lhoest, and Alexander Rush. 2020. Transformers: State-of-the-art natural language processing. In Proceedings of the 2020 Conference on Empirical Methods in Natural Language Processing: System Demonstrations, pages 38–45, Online. Association for Computational Linguistics.
- Yuhuai Wu, Markus Norman Rabe, DeLesley Hutchins, and Christian Szegedy. 2022. Memorizing transformers. In *International Conference on Learning Representations*.
- Hang Zhang, Yeyun Gong, Yelong Shen, Weisheng Li, Jiancheng Lv, Nan Duan, and Weizhu Chen. 2021. Poolingformer: Long document modeling with pooling attention. In *International Conference on Machine Learning*, pages 12437–12446. PMLR.

A Data, Training, Evaluation, and Compute Details

Data. For LLaMA-7B, we used a maximum sequence length of 512 tokens during training and evaluation, except with the Human validation split, where the maximum length was increased to 768 (the Human instructions are longer). Examples longer than this length are truncated from the end. For FLAN-T5-XXL, we set a maximum input length (task t + input x) of 128 and a maximum output length of 256, except again for the Human split, where the maximum input and output lengths were both set to 384. For both models, we set a maximum generation length of 512 tokens. These lengths were chosen such that < 1% of examples across the board were truncated during training and evaluation for both models.

Training. Full hyperparameters for training runs are located in Table A.1. These parameters were adapted from previous published work finetuning LLAMA/FLAN-T5. For LLaMA-7B, parameters are identical to those used in training Alpaca Taori et al. (2023). For FLAN-T5-XXL, parameters are identical to those used in training Tk-INSTRUCT (Wang et al., 2022b), except with a 5e-5 learning rate, as used in the Tk-INSTRUCT GitHub repository,⁷ rather than the 1e-5 learning rate in the paper.

LLaMA-7B was trained for 3000 steps, while FLAN-T5-XXL was trained for 16000 steps. Since there are about 130k examples in Alpaca+, given the batch sizes in Table A.1 this corresponds to about ~3 epochs and ~2 epochs of training, respsectively. These numbers, again, are identical to Taori et al. (2023) and Wang et al. (2022a). We note that the training time is relatively flexible; for example, we did not see substantial gains training beyond 1 epoch for FLAN-T5-XXL.

Evaluation. During evaluation and benchmarking, we simply greedily decoded the most likely sequence. We saw limited gains from beam search with beam size B = 4.

Compute. Experiments were run on a cluster machine with 4xA100-SXM4-80GB NVIDIA GPUs, 480GB RAM, and 16 CPUs, using PyTorch 2.0 (Paszke et al., 2019), Huggingface Transformers (Wolf et al., 2020), and DeepSpeed (Rasley et al., 2020). Training runs take about ~7 hours to com-

plete for LLaMA-7B and ~25 hours for FLAN-T5-XXL. Benchmarking results were obtained on the same machine, but using just 1 of the A100 GPUs without DeepSpeed. We will make code and data publicly accessible soon.

Table A.1: Hyperparameters for training runs.

	LLaMA-7B	FLAN-T5-XXL
num steps	3000	16000
num train epochs	≈ 3	pprox 2
batch size	128	16
LR	2e-5	5e-5
warmup ratio	0.03	0
bf16	true	true
optimizer	AdamW	AdamW
Deepspeed		
# GPUs (A100 80GB)	4	4
ZeRO stage	3	3
subgroup size	1e9	1e9
max live params	1e9	1e9
max reuse distance	1e9	1e9

B Details of ChatGPT Evaluation

We used the ChatGPT API, specifically with the chatgpt-3.5-turbo engine, to run our ChatGPT evaluation experiments over a period of 2 weeks between March 27 and April 7, 2023.

The full prompt given to ChatGPT is located in Listing A.1, and contains 4 examples of desired output from ChatGPT, including preferring factually accurate responses (Example 1), preferring responses that follow the instruction, even if imperfect (Examples 2 and 3), and examples of models being equally wrong (Examples 4). For the two models under comparison, we randomized the order of presentation of each model as either Assistant A or Assistant B, to avoid order effects.

ChatGPT was instructed to only respond in JSON format, outputting first a reason key followed by a choice key, to encourage chain-of-thought reasoning (Wei et al., 2022b). On rare occasions (< 0.25% of the time), ChatGPT would output a response that did not conform to the requested JSON format (e.g. it would just give an unstructured paragraph). In these cases we manually went through and converted these responses to JSON, without altering ChatGPT's reasoning.

In total, we collected ~22.5k judgments from ChatGPT for an estimated cost of \$29.28. The full outputs for each model across the Alpaca+ validation splits, as well as ChatGPT's responses and choices, will be made available upon code release.

⁷https://github.com/yizhongw/Tk-Instruct/blob/ 1ab6fad/scripts/train_tk_instruct.sh

Given a user instruction and two AI assistant responses, your job is to select the response that is more helpful, and give reasons why. Judge responses holistically, paying special attention to whether the response (1) correctly follows the provided instruction and (2) is factually accurate. If both responses are equal, you may call a tie, but please use this response sparingly. Example 1: Instruction: Given the name of a city, tell me the name of the state it is in. Input: Los Angeles Assistant A: California Assistant B: Wyoming Your output should be: {"reason": "Los Angeles is in California. Only Assistant A is correct.", "choice": "A"} Example 2: Instruction: Give me some examples of fun things to do with the kids on a weekend. Assistant A: For example, what should I do with my kids on a weekend? What if I'm in a city? What if I'm on the beach? Assistant B: You could try going to the zoo or a museum. If you want to stay at home, you could play board games or bake cookies. Your output should be: {"reason": "Assistant A doesn"t seem to be following the instruction. Assistant B provides helpful information with examples.", "choice": "B"} Example 3: Instruction: Write me a python function that prints "Hello, World". Assistant A: def hello_world(): print("Hello!") Assistant B: "Hello, World" Your output should be: {"reason": "Assistant B just wrote 'Hello, World'. Assistant A actually wrote a Python function, even if it doesn't exactly print the right thing, so overall Assistant A is better.", "choice": "A"} Example 4: Instruction: Translate the following sentence from English to French. Input: I like cats. Assistant A: Me gustan los gatos. Assistant B: 我喜欢猫. Your output should be: {"reason": "Both assistants got the language wrong.", "choice": "tie"}

Your response should only be in the JSON format above; THERE SHOULD BE NO OTHER CONTENT INCLUDED IN YOUR RESPONSE. Write the "reason" key before writing the "choice" key, so that you think step-by-step before making your decision. KEEP YOUR REASONING BRIEF.

Listing A.1: **Full prompt given to ChatGPT for evaluation**. This prompt populates the system field in the ChatGPT API; the actual example to be evaluated is formatted like the examples in the prompt above, then given as the sole input in the user field.

C Additional FLOPs details

The FLOPs required for a Transformer formward pass with varying KV cache lengths can be estimated by modifying existing equations to account for self-attention back to the KV cache. For example, here are the FLOPs equations used for computing FLOPs in the Chinchilla paper (Appendix F in Hoffmann et al., 2022). Let **seq_len_with_past** = seq_len + kv_cache_len. Then the modified Transformer FLOPs equations are:

Embeddings

• $2 \times seq_len \times vocab_size \times d_model$

Attention (Single Layer)

- *Key, query, and value projections*: 2 × 3 × seq_len × d_model × (key_size × num_heads)
- *Key and query logits*: 2 × seq_len × seq_len_with_past × (key_size × num_heads)
- Softmax: 3 × num_heads × seq_len × seq_len_with_past
- Softmax @ query reductions: 2 × seq_len × seq_len_with_past × (key_size × num_heads)
- *Final linear*: 2 × seq_len × (key_size × num_heads) × d_model

Dense Block

• 2 × seq_len × (d_model × ffw_size + d_model × ffw_size)

Final Logits

+ 2 × seq_len × d_model × vocab_size

Total Forward Pass FLOPs

 embeddings + num_layers × (attention_single_layer + dense_block) + final_logits

It can be seen that only 3 operations in each attention layer depend on the KV cache size, and they take up a relatively insignificant amount of FLOPs. As an illustrative example, Figure A.1 shows the relative FLOPs contributions within a single layer of attention for LLaMA-7B, assuming a 2000-length KV cache and a single input token. Operations dependent on the KV cache constitute at most ~10% of the total attention layer FLOPs; the rest are used in KQV projections and dense layers for processing the single new input token.

Given a KV cache compression rate of 26, as observed in our Human validation split, the Chinchilla equations predict a relative improvement of Gist caching of 0.12%. This is extremely close to the 0.11% improvement actually observed in Table 2. These results show that optimizing the KV cache size does not actually lead to huge compute speedups during Transformer inference, at least for relatively small prompt lengths. Nevertheless, there are clear memory and storage benefits to be gained from prompt compression, as discussed in Section 6.

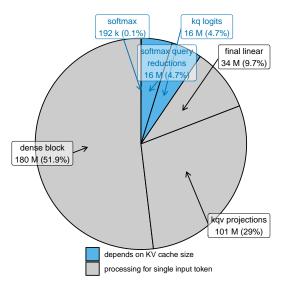


Figure A.1: **FLOPs for each operation involved in a single layer of self attention with a 2000-length KV cache**, according to the Chinchilla estimates for LLaMA-7B. At most 9.6% of FLOPs can be optimized away by reducing the size of the KV cache.